Regional Biosecurity Plan for Micronesia and Hawaii

Volume IV

Prepared by: University of Guam and the Secretariat of the Pacific Community 2014

This plan was prepared in conjunction with representatives from various countries at various levels including federal/national, state/territory/commonwealth, industry, and non-governmental organizations and was generously funded and supported by the Commander, Navy Installations Command (CNIC) and Headquarters, Marine Corps.

Terrestrial Risk Assessment of Alien Invasive Species for Micronesia and Hawai'i

Edited version of an original document produced by USDA

2013

The original document, from which this edited version was produced, was prepared by United States Department of Agriculture (USDA), Animal and Plant Health Inspection Service (APHIS). A team from the USDA APHIS Plant Protection and Quarantine (PPQ), Plant Health Programs–Quarantine Policy Analysis and Support staff and Veterinary Regulatory Support staff compiled this document from Terrestrial Risk Assessments that were prepared by risk assessment teams from the USDA-APHIS Plant Protection and Quarantine, Center for Plant Health and Technology, Raleigh, North Carolina, the USDA-APHIS Wildlife Services, National Wildlife Research Center, Hilo, Hawai'i, the USDA-APHIS Wildlife Services, National Wildlife Research Center, Fort Collins, Colorado, the USDA-APHIS Veterinary Services Centers for Epidemiology and Animal Health, Fort Collins, Colorado, and the USDA-APHIS Veterinary Services, National Center for Import and Export, Raleigh, North Carolina. Chapter 8, Terrestrial Vertebrate Species was prepared separately by the USDA-APHIS Wildlife Services, National Wildlife Research Center, Hilo, Hawai'i. The final document was edited by Kenneth Werner, USDA APHIS PPQ, Honolulu, Hawai'i.

The compilers of that original document would like to express their appreciation to the many federal, state and local officials in the Micronesia Region and the United States for their help and assistance throughout this project. The compilers wish to express their appreciation for the contributions to the Terrestrial Risk Assessment from the risk assessment teams from the USDA-APHIS Plant Protection and Quarantine, Center for Plant Health and Technology, Raleigh, North Carolina, the USDA-APHIS Wildlife Services, National Wildlife Research Center, Hilo, Hawai'i, the USDA-APHIS Wildlife Services, National Wildlife Research Center, Hilo, Hawai'i, the USDA-APHIS Veterinary Services Centers for Epidemiology and Animal Health, Fort Collins, Colorado, and the USDA-APHIS Veterinary Services, National Center for Import and Export, Raleigh, North Carolina.

TABLE OF CONTENTS

1	Intr	oduct	tion	1-1
	1.1	Asse	essment Design	1-1
	1.2	Obje	ectives of the Terrestrial Risk Assessment	1-2
	1.3	Curr	ent Risk Assessments	1-2
	1.4	Scop	De	1-2
	1.5	Cave	eats	1-3
2	Mil	itary	relocation to the Marianas Islands	2-1
	2.1	Mea	suring Impacts from the Military Relocation	2-1
	2.2	Path	ways and Risk Species	2-3
	2.2.	1	Aircraft	2-4
	2.2.	2	Maritime Vessels	2-6
	2.2.	3	Cargo	2-7
	2.2.	4	Wood Packing Material	2-8
	2.2.	5	Construction Equipment and Materials	2-9
	2.2.	6	Mail	2-11
	2.2.	7	Regulated Garbage	2-13
	2.2.	8	Plant Propagative Material	2-15
	2.2.	9	Plant Products	2-17
	2.2.	10	Soil	2-18
	2.2.	11	Livestock Imports	2-19
	2.2.	12	Poultry Imports	2-20
	2.2.	13	Pet Bird Imports	2-22
	2.2.	14	Importation of Dogs and Cats	2-24
	2.2.	15	Importation of Exotic Animals	2-26
	2.2.	16	Animal Product Importation	2-27
	2.2.	17	Other Activities on Guam	2-28
	2.3	APH	IS Risk Ratings	2-29
	2.4	High	-Risk Species and Vulnerable Micronesian Locations	2-31
3	Exis	ting N	Vitigation	3-1
	3.1	Intro	oduction to Mitigation and Prevention Strategy	

	3.2	Orga	anizations involved in Phytosanitary and Sanitary Protections for Guam	3-1			
	3.3	Proc	cedures	3-3			
	3.3.	.1	Safeguarding Standard Operating Procedures	3-3			
	3.3	.2	Port Infrastructure	3-4			
	3.3.	.3	Port Operations (inspection, permit/certificate enforcement, and treatment)	3-4			
	3.3.	.4	Interdiction Procedures	3-5			
	3.3.	.5	Aircraft Inspection	3-6			
	3.3	.6	Maritime Vessel Inspection	3-7			
	3.3.	.7	Passengers and Baggage	3-8			
	3.3.	.8	Cargo	3-8			
	3.3.	.9	Plant Products	. 3-10			
	3.3.	.10	Garbage	. 3-10			
	3.3.	.11	Mail	. 3-12			
	3.3.	.12	Wood Packing Materials	. 3-13			
	3.3.	.13	Livestock, Poultry, and Non-poultry Birds	. 3-13			
	3.3.	.14	Wildlife	. 3-17			
	3.3.	.15	Military Mitigation	. 3-17			
4	Rec	omm	endations	4-1			
	4.1	Gen	eral Recommendations	4-1			
	4.1.	.1	Infrastructure	4-1			
	4.1.	.2	Offshore Mitigations	4-5			
	4.1.	.3	Point-of-entry Activities	4-5			
	4.2	Carg	30	4-7			
	4.2.	.1	Live Animals	4-8			
	4.2.	.2	Animal Products and By-products	4-8			
	4.2.	.3	Plant Products	4-8			
	4.2.	.4	Propagative Plants	4-8			
	4.2	.5	Wood Packing Material	4-8			
	4.3	Mai	l	4-8			
	4.4	Reg	ulated Garbage	4-9			
	4.5	Expo	ort	. 4-10			
	4.6	Reg	ulations, Guidelines, and Compliance	. 4-11			

4.7	Trair	ning 2	4-12
4.8	Educ	cation and Outreach	4-12
4.9	Mon	nitoring, Surveillance, and Additional Safeguarding Practices	4-13
4.10	Over	rsight	1-14
4.11	Eme	rgency Response	4-14
4.12	Cond	clusions	4-14
Outi	reach	۱	.5-1
5.1.1	1	General Outreach Program	. 5-1
5.1.2	2	Strategic Plan	. 5-1
5.1.3	3	Target Groups	. 5-1
5.1.4	1	Program Components	. 5-1
5.1.5	5	Measures of Program Efficacy	. 5-2
5.2	Orga	anizations and Roles	. 5-2
5.3	Fund	ding Resources	. 5-2
5.4	Micr	ronesian Region Awareness Training and Outreach	. 5-3
5.6	Outr	reach Methods	. 5-4
5.6.2	1	Training	. 5-4
5.6.2	2	Educational Materials	. 5-4
5.6.3	3	Outlets and Media	. 5-4
5.6.4	1	Monitoring	. 5-4
5.6.5	5	Incentives	. 5-4
Mor	nitori	ng and Surveillance	.6-1
6.1	Intro	oduction to Monitoring and Surveillance	. 6-1
6.2	Obje	ectives	. 6-1
6.3	Com	imunications System	. 6-2
6.4	Mon	nitoring and Surveillance Plan	. 6-2
6.4.2	1	Regulations	. 6-2
6.4.2	2	Scope	. 6-2
6.4.3	3	Organization/Roles and Responsibilities	. 6-2
6.4.4	1	Identification of Target Species and Pathways	. 6-3
6.4.5	5	Monitoring Methods	. 6-3
6.4.6	5	Locations/Schedules	. 6-3
	4.8 4.9 4.10 4.11 4.12 Out 5.1.2 5	4.8 Educe 4.9 More 4.10 Ove 4.11 Emere 4.12 Come $5.1.1$ $5.1.2$ $5.1.3$ $5.1.4$ $5.1.5$ Orga 5.4 Micro $5.6.1$ $5.6.2$ $5.6.3$ $5.6.4$ $5.6.5$ $More$ 6.1 Intro 6.2 Obje 6.3 Come	4.8 Education and Outreach 4 4.9 Monitoring, Surveillance, and Additional Safeguarding Practices 4 4.10 Oversight 4 4.11 Emergency Response 4 4.12 Conclusions 4 6 Outreach 4 7 Strategic Plan 5 5.1.1 General Outreach Program 5 5.1.2 Strategic Plan 5 5.1.3 Target Groups 5 5.1.4 Program Components 5 5.1.5 Measures of Program Efficacy 5 5.2 Organizations and Roles 5 5.3 Funding Resources 5 5.4 Micronesian Region Awareness Training and Outreach 5 5.6 Outreach Methods 5 5.6.1 Training 5 5.6.2 Educational Materials 5 5.6.3 Outlets and Media 5 5.6.4 Monitoring 5 6.5 Incentives 6 Monitoring and Surveillance 6 6.1

	6.4.	7	Resources	6-3
	6.4.8	8	Reporting	6-3
	6.5	Cur	rent APHIS and Guam Monitoring and Surveillance Programs	6-3
	6.6	Nat	ional Monitoring Programs	6-4
7	Rapi	id Re	esponse	7-1
	7.1	Rap	id Response Objectives	7-1
	7.2	Reg	ulations	7-2
	7.3	Inci	dent Command	7-2
	7.4	Res	ources	7-3
	7.5	Exis	ting Micronesian Region Response Programs	7-3
	7.6	Rap	id Response Team	7-4
	7.7	Det	ection-Eradication Team	7-4
	7.8	Lead	d APHIS Program Unit	7-4
	7.9	Plar	nt Emergency Response–Plant, Protection and Quarantine	7-5
	7.9.2	1	National Identification Services	7-6
	7.9.2	2	National Plant Diagnostic Network	7-6
	7.9.3	3	APHIS-PPQ Incident Command System	7-7
	7.9.4	4	Standards for Plant Health Emergency Management Systems	7-7
	7.9.	5	Specific Plant Emergency Programs	7-7
	7.10	Aniı	mal Emergency Response–Veterinary Services	7-8
	7.10).1	National Veterinary Stockpile	7-8
	7.10).2	Emergency Management Response System	7-9
	7.11	Aniı	mal Emergency Response–WS	7-9
	7.11	1	Surveillance and Emergency Response System	7-10
8	Terr	estri	al Vertebrate Species	8-1
	8.1	Exe	cutive Summary	8-1
	8.2	Intr	oduction	8-2
	8.3	Bios	security Strategy for the Micronesia Region	8-3
	8.3.3	1	Purpose	8-3
	8.3.2	2	Scope	8-3
	8.3.3	3	Proposed Military Activity	8-4
	8.4	Mili	tary Operations, Trainings, Missions	8-4

	8.4.1	Military Relocation	8-4
	8.4.2	Post Relocation	8-9
	8.5 Path	iways	8-11
	8.5.1	Description	8-11
	8.5.2	Air Transportation	8-11
	8.5.3	Water Transportation	8-12
	8.5.4	Cargo	8-13
	8.5.5	People and Baggage	8-15
	8.6 Spec	cies of Concern	8-16
	8.6.1	Reptiles	8-17
	8.6.2	Mammals	8-20
	8.6.3	Birds	8-24
	8.7 Bios	ecurity Recommendations	8-25
	8.7.1	Three-tiered Perspective	8-25
	8.7.2	Key Issues Regarding General Recommendations	8-26
	8.7.3	General Recommendations	8-29
	8.7.4	Unintentional Pathway Recommendations	8-32
	8.7.5	Intentional Pathway Recommendations	8-70
	8.8 Con	clusion	8-83
9	Port-Patl	nway Mitigation Analysis	9-1
	9.1 Gua	m Mitigation Capabilities and Infrastructure	9-1
	9.2 Gua	m Critical Infrastructure Profiles	9-1
	9.2.1	A.B. Won Pat International Airport-Guam	9-1
	9.2.2	Andersen Air Force Base-Guam	9-4
	9.2.3	Apra Harbor	9-6
	9.2.4	Apra Harbor Commercial Seaport-Guam	9-9
	9.2.5	Guam Marinas	9-12
	9.2.6	Guam Postal Station	9-12
	9.2.7	Guam Plant Inspection Station	9-13
	9.3 Mici	ronesia Location Profiles	9-14
	9.3.1	Commonwealth of the Northern Mariana Islands	9-14
	9.3.2	Federated States of Micronesia	9-19

9.	3.3	Republic of the Marshall Islands	9-21
9.	3.4	Palau	9-22
9.4	Air	port Operational Statistics for Guam and CNMI International Airports	9-23
9.5	Mi	cronesian Region Air Transports	9-24
9.6	Mil	itary Relocation Estimated Impact on Pathways	9-24
9.7	Mit	tigation Requirements by Pathway	9-26
9.8	Pat	hway Impacts and Mitigation Procedures	9-28
9.9	API	HIS-Veterinary Services Risk Ratings	9-32
9.10	API	HIS-WS Terrestrial Vertebrates Risk Ratings	9-34
9.11	API	HIS-WS Wildlife Diseases Risk Ratings	9-35
10 Q	uality	Assurance and Improvement	10-1
10.1	Inti	roduction to TERRESTRIAL RISK ASSESSMENT Improvement Planning Program	
10.2	Cor	ncept of Operations	
10.3	TEF	RESTRIAL RISK ASSESSMENT Improvement Planning Development Events	10-2
10).3.1	Training Seminars	
10).3.2	Improvement Planning Conferences	
10).3.3	TT&E Workshops	10-3
10.4	TT8	&E Program Planning Process	10-5
10.5	Rol	es and Responsibilities	10-7
10.6	TT8	&E Event Planning	10-8
10.7	Tes	t Exercise Documentation	10-8
10.8	Cor	rective Action Plans	10-9
11 Lit	teratu	re Cited	11-1
Append	dix A: /	APHIS Terrestrial Risk Assessment Details	A-1

List of Tables

Table 5-1:	Mitigation Measures for Risk Pathways	5-4
Table 5-2:	APHIS-VS Risk Ratings	5-29
Table 5-3:	USDA-APHIS-WS Terrestrial Vertebrates Risk Ratings	5-30
Table 5-4:	USDA-APHIS-WS Wildlife Diseases Risk Ratings	5-30
Table 6-1:	Biosecurity Organizations	6-1
Table 6-2:	Biosecurity Regulations and Requirements	6-19
Table 6-3:	Other Biosecurity Guidance	6-20
Table 6-4:	Military Biosecurity Regulations and Requirements	6-20
Table 10-1:	Key PPQ Offices and U.S. Plant Health Non-Government Organizations	10-6
Table 12-1:	Mitigation Measures for Guam Airports and Maritime Ports	
Table 12-2:	A.B. Won Pat International Airport-Guam	
Table 12-3:	Andersen Air Force Base-Guam	
Table 12-4:	Apra Harbor-Military Seaport-Guam	
Table 12-5:	Apra Harbor-Commercial Seaport-Guam	12-9
Table 12-6:	Guam Marinas	
Table 12-7:	Guam Postal Station	
Table 12-8:	Guam Plant Inspection Station	12-13
Table 12-9:	Francisco C. Ada Saipan International Airport	
Table 12-10:	Tinian Air Transports	12-15
Table 12-11:	Rota Air Transports	12-17
Table 12-12:	Federated States of Micronesia	12-19
Table 12-13:	Republic of the Marshall Islands	
Table 12-14:	Palau	12-22
Table 12-15:	Aircraft Operational Statistics for Guam and CNMI International Airports	
Table 12-16:	Micronesia Region Air Transports	
Table 12-17:	Pathway Impact Factors Related to Military Relocation	
Table 12-18:	Mitigation Requirement by Pathway	12-26
Table 12-19:	Pathway Impacts and Mitigation Procedures	12-28
Table 12-20:	APHIS-VS Risk Ratings	12-32
Table 12-21:	APHIS-WS Terrestrial Vertebrates Risk Rating	
Table 12-22:	APHIS-WS Terrestrial Vertebrates Risk Rating	
Table 12-23:	APHIS-WS Wildlife Diseases	12-35
Table 13-1:	Improvement Planning Events	
Table 13-2:	Improvement Program Planning Events	
Table 13-3:	Improvement Planning Roles and Responsibilities	
Table 13-4:	Test Exercise Documentation	

LIST OF FIGURES

Figures 11-2a and 11-2b:	Vehicle Transported as Airfreight Cargo Through Chartered Service	
	Company	11-15
Figures 11-3a to 11-3c:	Types of Amphibious Vessels and Vehicles	11-45
Figures 11-4a to 11-4d:	Landing Craft Utility Vessels With Direct Access to Hull From Beach	11-46
Figures 11-5a to 11-5d:	High Speed Transport Vessels	11-47
Figure 13-1:	Types of TT & TT&E Formats	13-6

EXECUTIVE SUMMARY

As a result of the Defense Policy Review Initiative conducted by the United States (U.S.) Secretary of State, the Secretary of Defense, the Japanese Minister of Foreign Affairs, and the Minister of Defense, the U.S. Department of Defense (DoD) has proposed relocation of U.S. military forces to the U.S. Territory of Guam and the island of Tinian within the U.S. Commonwealth of the Northern Mariana Islands (CNMI). The purpose of the relocation is to meet international agreement (Alliance Transformation and Realignment Agreement) and treaty (*U.S.-Japan Roadmap for Realignment Implementation*) requirements, and to fulfill U.S. national security policy requirements in the Western Pacific Region. Proposed actions include components of the U.S. Marine Corps, the U.S. Navy, and the U.S. Army.

To comply with the National Environmental Policy Act of 1969, 42 United States Code §§ 4321 et seq., as amended, DoD and other federal agencies must examine the environmental effects of the DoD's proposed actions for the relocation process. Council on Environmental Quality (CEQ) regulations (40 Code of Federal Regulations (CFR) §§ 1502.09 and 1502.20) govern supplemental and tiered environmental impact analyses. On behalf of DoD, the Department of the Navy prepared an Environmental Impact Statement (EIS) (Final EIS [FEIS] delivered July 2010) to inform decision makers of potential environmental consequences of the proposed Guam and CNMI military relocation actions so all parties can take measures to protect, restore, and enhance the environment.

According to the DoD FEIS, the military relocation beginning in 2011 and expected to peak by 2014¹ will have substantial impact on the population, economy, and environment on Guam. Other Micronesian Region islands and the state of Hawai'i will be impacted as well. DoD expects as many as 79,000 new residents on Guam by the peak year of the military relocation. Imports are expected to increase substantially with the increase in population during the military relocation and build-up, and may increase the risk of pests and diseases entering the Micronesia Region. Areas of U.S. jurisdiction under United States Department of Agriculture (USDA), Animal and Plant Health Inspection Service (APHIS) regulations 7 CFR § 318.13-1 and 9 CFR § 1-146 (under the Definitions subsection) include Guam, Hawai'i and CNMI (Saipan, Tinian, and Rota). These areas are defined the same as states (along with Puerto Rico, the U.S. Virgin Islands, and the District of Columbia) in regards to APHIS jurisdiction.

The primary objective of this terrestrial risk assessment is to propose detailed recommendations sufficient to prevent and mitigate risks to human health and safety, animal and plant health, the economy, and the ecology of the Micronesia Region from the intentional or unintentional introduction, spread, or establishment of terrestrial alien and potentially invasive animal, plants, and diseases. These recommendations are based on risk assessments by APHIS, APHIS regulations, and established policies

¹The National Defense Authorization Act (NDAA) for Fiscal Year 2012 (FY 2012), signed into U.S. law on December 31, 2011, by President Barack Obama, imposed restrictions on the Secretary of Defense's usage of funds to develop infrastructure associated with the USMC relocation to Guam. Additionally, Congress did not authorize or appropriate funding for the Guam realignment in FY 2012. As the pace of construction is subject to the availability of funds, it is anticipated that the realignment will proceed at a slower rate than originally anticipated (NDAA for FY2012).

to determine the risks of introduction of invasive species or pathogens from the transport of passengers, baggage, cargo, commodities, and construction materials to Guam.

The recommendations are based on the risk assessments of APHIS-Plant Protection and Quarantine (PPQ) personnel with extensive on-the-ground experience. These recommendations and suggested best management practices should help prevent invasive species damage to the region from the military relocation on Guam and the CNMI. While the recommendations vary in specificity, they do not provide a comprehensive blueprint for implementation. How these recommendations are implemented will determine their effectiveness.

In determining biosecurity recommendations, risk assessors identified pathways which could be carriers for the introduction of invasive species and pathogens. Risk assessors evaluated current literature, visited sites, and conferred with local subject matter experts to evaluate potential risks for the introduction of invasive species and studied these risks as predicted impacts from the military relocation and build-up on Guam.

Each group of APHIS risk assessors developed a specific methodology to determine risks and recommendations for biosecurity enhancements. For many pathways and species, information for making determinative rankings for risks was limited; therefore, risk rankings for most pathways and species in the APHIS risk assessments are qualitative.

Risks were determined for a wide range of animal and plant species and pathogens. Plant propagative material may present phytosanitary risks in the Micronesia Region as either a pathway for introduction of exotic plant pests or as propagated invasive species. The introduction of many livestock, poultry, and wildlife diseases could have severe consequences to animal and human health throughout the Micronesia Region and far-reaching impacts on trade for the rest of the United States. More smuggling could mean more health and ecological risks from exotic pets and recreational animals. The potential for importation of zoonoses that pose a major public health threat warrants increased surveillance for imported wildlife.

To determine biosecurity recommendations, the assessors reviewed U.S. and Guam statutes, regulations, and procedures for prevention and mitigation of biosecurity risks for general mitigation practices for all pathways (commercial, military, and private).

While federal, territorial, and military regulations may prevent and mitigate the introduction of invasive species and pathogens, the estimated increase in population and goods with the military relocation will strain current capacity for inspection and interdiction of illegal goods, and increase the likelihood of invasive species transported throughout the region. Already mitigation resources are stretched at airand seaports in the Micronesia Region. Ports and diagnostic laboratories do not have sufficient detection and identification equipment. Surveillance for the detection of plant pests and the brown treesnake (*Boiga irregularis*) (BTS) is routine. Rapid response capabilities are limited to BTS and lacking for even BTS in many areas.

With its broad scope and complex risks, the challenge of protecting Hawai'i and the Micronesia Region from the multitude of threats requires an overarching framework for a successfully sustained biosecurity process. This Micronesian Biosecurity Plan includes components designed to reduce biosecurity risks through prevention with educational outreach programs and through risk mitigation measures including inspection, quarantine, monitoring, surveillance, rapid response, control, and eradication.

A comprehensive biosecurity plan requires an integrated process for regular reassessment and improvement as situations change and new risks become known. An improvement planning approach from the Department of Homeland Security (DHS), *Homeland Security Exercise Evaluation Plan*, will serve as an informative reference for continual improvement in biosecurity planning. Templates are available for scheduling and conducting improvement planning events and building successful prevention and mitigation programs and can be found at https://hseep.dhs.gov/pages/1002 Exerc0.aspx.

The challenges, risks, and costs of long-term control and eradication of an established invasive species are significant. The most cost-effective approach to protecting regional human health and agricultural resources is prevention and early detection. Success in preventing the transport, introduction, and establishment of invasive species in the region will require a coordinated and comprehensive approach based on information-sharing, funding of well-planned resources, and coordinated prevention and protection programs among all biosecurity partners and stakeholders. A regionally inclusive process will engage appropriate experts and decision makers fully, build consensus and commitments, and take advantage of expertise and resources within Micronesia.

1 INTRODUCTION

In compliance with EO 12114 and according to proposed events and anticipated impacts described in the FEIS, USDA-APHIS has developed this regional terrestrial risk assessment (RA) to assist in the protection of Guam, Hawai'i, CNMI, Federated States of Micronesia (FSM), Palau and the Republic of the Marshall Islands (RMI) as well as the broader Pacific from invasion by unwanted pests and disease agents during the increased U.S. military activity (EO 12114).

The terrestrial RA provides recommendations for protecting Hawai'i, Guam and other Micronesian Region locations based on USDA-APHIS Pest Risk Assessments (PRA), USDA-APHIS regulations, and established USDA mitigation procedures. Species life histories and current biosecurity practices have identified potential means of transport of invasive species into the Micronesia Region and Hawai'i. While the primary geographic focus is Guam, the terrestrial RA considered the CNMI, the Republic of Palau, FSM, RMI, and Hawai'i with particular focus on CNMI due to proposed military training activities with trans-shipment of relocation cargo through CNMI.

The APHIS assessment task was divided among four APHIS teams based on program expertise. The Plant Health Programs of APHIS-Plant Protection and Quarantine (PPQ) provided regulatory and risk mitigation guidance. APHIS-Veterinary Services (VS) analyzed risks to livestock from disease vectors. APHIS–Wildlife Services (WS) analyzed risks to wild terrestrial vertebrate animals from wildlife disease vectors and wildlife. The Center for Plant Health Science and Technology (CPHST) of APHIS-PPQ analyzed risks from invasive plants, plant pests, and plant diseases.

1.1 ASSESSMENT DESIGN

Chapter 1: Introduction, provides an overview of the objectives, scope, design, and caveats of the terrestrial RA.

Chapter 2: Military Relocation to the Mariana Islands.

Chapter 3: Existing Mitigations, describes current policies, requirements, and methods developed by Guam, APHIS, DoD, and other authorities for phytosanitary and general sanitary practices at all Guam ports. Ports for other jurisdictions were not detailed here and therefore will be covered in the implementation plan component of the Micronesia Biosecurity Plan.

Chapter 4: Recommendations, lists APHIS recommendations for enhancing biosecurity measures and programs during and after the military relocation.

Chapter 5: Outreach Plan, describes an approach to educate local populations and organizations about potential risks from invasive species and methods to prevent, report, and control their introduction.

Chapter 6: Monitoring and Surveillance, describes strategies and methods for a coordinated monitoring and surveillance process to detect and report high-risk species rapidly.

Chapter 1: Introduction

Chapter 7: Rapid Response, describes strategies, methods, and organizations involved with control and eradication of invasive species.

Chapter 8: Terrestrial Vertebrate Species, describes the unique biosecurity requirements for terrestrial vertebrate species.

The remaining chapters include compilations of APHIS risk assessments, pathway risk analyses, quality assurance measures, and references.

1.2 OBJECTIVES OF THE TERRESTRIAL RA

- Prevention of the introduction and spread of IAS to the jurisdictions of Micronesia and Hawai'i.
- Evaluation and integration of APHIS PRA information, risk ratings, and recommendations along with appropriate APHIS regulations and policies into a comprehensive strategy for biosecurity protection and response during and after the military relocation to Guam.
- Development of an outreach and education plan to increase awareness of risks from invasive species, encourage the adoption of practices to prevent the transport of invasive species, and describe mechanisms for reporting suspected introductions.
- Development of monitoring and surveillance risk-mitigation strategies for rapid detection of high-risk species and diseases.

1.3 CURRENT RISK ASSESSMENTS

This terrestrial RA integrates the APHIS risk assessments and recommendations developed by the CPHST, PPQ, VS, and WS risk assessment teams showing potential impacts to agriculture, ecosystems, and economies throughout the Micronesia Region from the introduction of invasive species during the planned military relocation on Guam and Tinian. For the purposes of this RA, references to "invasive species" include live animal and plant species, animal pests, vectors, and infectious agents. APHIS Terrestrial Risk Assessments are included in Appendix A.

1.4 SCOPE

This RA is framed by a closely defined scope on three levels: geographic, temporal, and operational. The geographic scope describes the locations of Micronesian Region islands and Hawai'i as well as foreign ports from which personnel and supplies originate. The temporal scope describes timing and duration of all plan requirements to be completed.

The basis for understanding risks of the military relocation phase is the evaluation of all military relocation activities as described in the FEIS issued in July 2010 (U.S. Navy 2010a); identification of all potential enhanced risk due to the unintentional introduction of invasive species associated with the relocation; and the integration of the risk profile and required protection enhancements into this RA. Any changes to the military relocation plan after delivery of the final draft of this RA may not be considered in the RA document.

The operational scope analyzes potential direct and indirect impacts from military relocation activities in movement of personnel and belongings, construction, commercial development, shipping and service industries, tourism, resource utilization, resource planning, etc. The operational scope also includes prevention and protection programs; education; awareness training on Guam and throughout Micronesia for military and civilian populations; and mitigation programs of inspections, monitoring, surveillance, and emergency response.

1.5 CAVEATS

The development of risk assessments and biosecurity planning recommendations for the military relocation to Guam and Tinian and potential impacts throughout the Micronesia Region depends on processes outside the control of RA developers, and therefore, certain caveats apply. The RA presents recommendations based on methodology for assessing mitigation capabilities and determining potential impacts. The caveats are addressed in Chapter 5: USDA-APHIS Risk Assessments.

2 MILITARY RELOCATION TO THE MARIANA ISLANDS

2.1 MEASURING IMPACTS FROM THE MILITARY RELOCATION

The proposed complex military relocation includes components of the Marine Corps, Navy, and Army as well as Air Force assets already on Guam. To accommodate the three major elements of the proposed actions, a substantial increase in construction and improvements (Marine and Army base residence, aviation maintenance facilities, etc.) as well as more frequent ship berthing would be necessary. According to the DoD FEIS (U.S. Navy 2010a), implementation of the proposed military actions would result in:

- Temporarily increased population related to the construction work force
- Permanently increased number of military and civilian personnel and dependents on Guam
- Increased transient presence on Guam and Tinian
- Increased numbers and types of major equipment assets to support military personnel and operations (e.g., aircraft, ships, amphibious watercraft)
- Increased numbers and types of training activities
- Construction of new facilities
- Improvements to existing facilities
- Improvements to infrastructure (including roads and utilities)
- Acquisition of additional land (required for three of the Marine Corps Relocation-Guam actions)

The risks from invasive species to Hawai'i, Guam and other Micronesia Region islands are linked most closely with the conveyance pathways that could transport the plant and animal species. Pathways are any means that allow the entry or spread of pests. A pathway risk assessment systematically evaluates the likely ways by which exotic pests or pathogens might enter an area and become established. A number of physical animal and plant pathways may move invasive species and diseases; however, most introductions to Hawai'i, Guam and other Micronesia Region locations are likely to be by commercial and military aircraft and maritime vessels.

Military relocation activities can impact multiple pathways in diverse ways. While data may be limited, interrelationships uncertain, and future events unpredictable, estimated numbers of personnel and contract workers are available and can be used to estimate potential impacts and necessary protections required to mitigate these impacts. Estimates are also available for the increase in construction materials needed to add or improve new military and residential housing, roads, and other infrastructure.

Planning and the allocation of funds will need to be part of any military relocation to the Mariana Islands. Even a scaled back version of the build up will be overwhelming in terms of the impacts it will have on the limited infrastructure, especially inspection capabilities for contraband and invasive species. **Military relocation will increase air transportation volume to and from Guam**. Most military personnel and temporary workers will travel to Guam by commercial aircraft, increasing passenger volume on air transports substantially. Related pathways to this conveyance:

- Military and civilian passengers capable of transporting infectious diseases, disease vectors, and hitchhikers (species unintentionally transported in cargo, packing material, or containers)
- Baggage of passengers and all potential risk species that could be transported therein
- Commercial air cargo
- Garbage on board aircraft and from items confiscated at port
- Imported plants, plant products, animals, and animal products
- Smuggled biological items
- Unintentional transport of terrestrial vertebrates

New Guam residents and increased military activity on Guam and Tinian will require transport of equipment and materials and other cargo by maritime vessels for infrastructure and services.

- Construction equipment and materials shipped to Guam as containerized, break bulk, and bulk cargo
- Additional homes and buildings constructed to meet the demands of new residents and businesses
- Expansion of commercial and military port infrastructure
- Garbage generated on vessels
- Imported plants, plant products, animals, and animal products

New Guam and Tinian residents will conduct activities for business or pleasure, which could impact biosecurity.

- Mail and shipments to new residents on Guam and Tinian
- Landscaping
- Cultural activities (food preferences, religious ceremonies, aesthetic pursuits, hunting, fishing, boating, and other water water and terrestrial based activities)
- Scientific activities (zoological exhibitions and scientific research)

Leisure and business travel throughout the region and beyond by new residence and/or by visitors to residents

Military Impact Estimates

According to the DoD FEIS, Guam's current population of 177,718 (World Bank, World Development Indicators 2009) will increase by about 79,178 new residents, approximately 45%, at the peak of the military relocation. The post-relocation steady state will result in 33,608 new residents, an approximately 19% increase (U.S. Navy 2010a). DoD planning as of 2013 anticipates these numbers to be lower.

The DoD FEIS estimates shipments of containerized cargo to increase and then stabilize to a postmilitary relocation steady state (U.S. Navy 2010a).

It should be clear that these estimates are based on information which was current in 2010 but is no longer likely to occur. Changes will take place in regards to the buildup but exactly what these changes and associated impacts will be and at what levels was still undetermined as of August 2013.

2.2 PATHWAYS AND RISK SPECIES

Invasive species and disease agents threatening biosecurity on Hawai'i, Guam and other Micronesian Region islands are linked through their life cycles to specific pathways of transport. In most cases, these animals, plants, pests, and diseases move through more than one pathway. APHIS risk assessments have evaluated each of these relationships. Table 5-1 illustrates the range of mitigation measures employed at airport and maritime port facilities. Each of the following mitigations may be applied at both the air-and seaports: 1) inspection, 2) commodity identification, 3) control, 4) quarantine, 5) treatment or disinfection, 6) review of documents (permits, health or phytosanitary certificates, etc.), 7) training, and 8) approval to handle regulated garbage.

The pathway and risk profiles described in this section are designed as snapshots of the primary risk types, risk levels, mitigation measures, and recommended mitigation upgrades based upon APHIS risk assessments. Greater detail for biosecurity mitigation measures is in Chapter 6, *Existing Mitigation*. A more detailed, comprehensive description of the biosecurity recommendations for plants and plant products, livestock and poultry, and wildlife diseases is in Chapter 7, *Recommendations*. Specific recommendations for terrestrial vertebrates are in Chapter 11, *Terrestrial Vertebrates Biosecurity Plan*.

Pathway	Pre-test/ certify	Permit or License	Monitor	Inspect	Identify	Quarantine	Treat-disinfect- decontaminate- dispose
Cargo	Х	Х		Х	Х	Х	Х
Wood Packing Material	x			Х	х	х	Х
Construction		Х		Х		Х	Х
Mail				Xa			
Regulated garbage	Х	Х	Х	Х		Х	Х
Plant propagative materials	х	х		х		х	Xp
Plant products	Х	Xc					Х
Soil		Х		Х			Х
Livestock	Х	Х		Х	Х	Xd	X ^e
Poultry	Xf	Х		Х		Х	
Pet birds	Х	Х		Х	Х	Х	
Dogs and cats	X ^g			Х		Х	X ^h
Other animals	Х	Х		Х	Х	Х	
Animal products	Х	Х		Х			Х

Table 5-1: Mitigation Measures for Risk Pathways

^a Only international mail may be inspected without a warrant.

^b Plants from Hawai'i.

^c Fruits and vegetables.

^d All foreign livestock destined to Guam and associated territories would be quarantined on Hawai'i or in the continental United States.

^e Domesticated livestock imported to the United States is subject to inspection or treatment procedures; an inspector may require disinfection of livestock and equipment as a precaution against the introduction of animal diseases.

^f All imported hatching eggs from Exotic Newcastle's Disease-free regions must be accompanied by a veterinary health certificate as well as a USDA import permit.

^g Dogs imported to the United States, with limited exceptions, must be accompanied by a certificate for rabies vaccination; the entry of pets from areas affected by screwworms requires a health certificate; dogs must have a rabies vaccination certificate (Guam Administrative Rules and Regulations or GARR); cats must have a certificate of immunization (GARR).

^h Administration of two doses of rabies vaccine (GARR).

2.2.1 Aircraft

A.B. Won Pat International Airport manages hundreds of flights weekly of national and international cargo and passenger transport, with numerous flights originating or passing through major Asian and Pacific metropolitian areas. All flights are considered "foreign" for agricultural inspection purposes. During FY 2008-2009, flights into the international airport averaged 1,610/month (approximately 400/week) (Guam Airport 2009).

All aircraft pathways are considered high-risk due to their ability to transport Brown Treesnakes (BTS) and other IAS in stores, baggage, or cargo.

For military aircraft, risks were higher for conveyances departing on urgent missions, which are not delayed for BTS (or other terrestrial vertebrate) inspections.

Chapter 2: Military relocation to the Marianas

Other factors mitigate the risk of introductions through the air transportation pathway. Most of the military personnel relocating to Guam probably will move from the United States including Hawai'i, origins with greater enforcement resources for intercepting potentially invasive species in transport. Much of Micronesia appears to be free from many high-consequence animal pathogens that affect other regions of the world (APHIS Terrestrial Risk Assessment, Appendix A), although it is difficult to substantiate this appearance without sufficient veterinary infrastructure and surveillance.

Risks from livestock are mitigated by a lack of exposure to suitable agricultural hosts. For example, mosquitoes carrying agricultural disease agents are commonly transported in conveyances, but inspection procedures and lack of susceptible hosts near ports make release of the vectors less likely. Air cargo inspection at the airline facility at the airport allows for better inspection conditions. Ticks often found in luggage or carried by humans are from countries of origin not of high risk for tick-borne exotic livestock disease to Guam.

2.2.1.1 *Impact of the Military Relocation:* it should be noted that the estimates expressed in this section are basic on 2010 planning projects which are no longer current.

The military relocation will cause a substantial increase in conveyance and passenger traffic to Hawai'i and the Micronesia Region. Passengers will be military personnel, temporary contract workers from foreign ports in the Philippines and China, and military and construction worker families. An estimated 9,000 permanent military personnel with 10,000 dependents will be transported to Guam by 2014 (U.S. Navy 2010a).² Approximately 20,000 construction workers will arrive in Guam, resulting in about 17,000 direct or induced jobs for needed services. Approximately 20,000 dependents will relocate to Guam, at least temporarily. Military families will transport baggage, household items, vehicles, and outdoor equipment. Each family is permitted up to 8,164 kg (18,000) pounds of household goods depending on rank (U.S. Navy 2010a).

The influx of the 59,000 workers and their families is likely to increase the demand for specialty ethnic items and impact the amount of plants and plant pests smuggled into the Micronesia Region.

Airport phytosanitary and general sanitary mitigation measures include inspection, permit review, control, quarantine, treatment, disinfection, and personnel training. According to military estimates, demand for airport services may increase as much as 51% during the peak of the military relocation (U.S. Navy 2010a). Therefore, these mitigation capacities may need to be evaluated to determine whether they can meet the increased demand or will require appropriate enhancements in resources and funding.

Current mitigation measures are not sufficient to protect Guam from invasive species introduction, and therefore also do not protect the rest of Micronesia nor the state of Hawai'i adequately. Recommendations that follow for improving mitigation practices should provide a suitable baseline of protection. The increased air traffic will stress the already strained inspection process on Guam. Additional resources and infrastructure improvements should be made to permit inspectors to protect

² Ibid, p. 2-1.

ports adequately from species introduction. Infrastructure and resources for inspection of arriving and departing aircraft should be increased to meet the expected increase in conveyance traffic to manage the influx.

2.2.2 Maritime Vessels

2.2.2.1 Pathways and Risk Species

Historically both commercial and military vessels have transported invasive species to new locations. Invasive species can be found in vessel passenger and crew cabins, food and garbage storage areas, and cargo holds. Cruise ships and smaller vessels like fishing and recreational craft are also potential pathways.

2.2.2.1.1 Hitchhikers

Maritime vessels often transport invasive species in ship interior cabins, food and garbage storage areas, and cargo holds. Passengers and crew can carry invasive species on their clothing and in baggage. Highrisk species transported as hitchhikers include live plants and propagative materials, arthropods (ants, mosquitoes, ticks, bees, Khapra beetles), plant pests and diseases, small mammals (rodents and bats), reptiles (snakes), and amphibians. Historically rodents have presented substantial risks in their high populations in port cities, access to ships through mooring lines and cargo, and viability during long transports (WSTV PRA 2010).

2.2.2.2 Garbage

Disease-causing vectors for plants and animals could be transported in garbage stores aboard ships. Large stores of garbage also attract invasive wildlife and birds (MARPOL 2006). Vessels needs to have SOPs for safe keeping of garbage and vessels when calling to port need to be inspected by biosecurity officers to make sure garbage is in an enclosed bin and secured. How garbage is handled when removed from vessels also needs to be described in SOPs to insure that disposal methods are adequate to prevent introductions.

2.2.2.3 Current Mitigation Measures

Ships entering Guam waters are inspected at Guam ports; GCQA, and the GDOA Biosecurity Division and Division of Aquatic and Wildlife Resources seize products, hold animals in quarantine, and prevent illegal imports.

Vessels may need decontamination if a source of contamination or infection is found or suspected on board. Vessels may require disinfection if restricted items were not transported in leak-proof containers. Decontamination of ships may also include de-ratting under Centers for Disease Control and Prevention (CDC) regulations.

The Defense Transportation Regulation 4500.9-R, Part V (DTR 5) establishes requirements for agricultural cleaning and inspection for the military.

Current mitigation measures are not sufficient to protect Guam from invasive species. Likewise, the planning for upgrading Guam capabilities has not been adequate.

2.2.2.4 Risk Rationale

Contraband items, drugs, and weapons may be much higher inspection priorities for GCQA. Limited time and insufficient staffing levels prevent GCQA from inspecting all ships adequately. Most maritime cargo is allowed to proceed for inspection from the seaport to the importer's premises. This practice increases the risk of pest dissemination.

Ship rodent protections may not prevent rodent infestation adequately, and therefore ships may depart from a port with rodents aboard. Inspection for rodents and other pest species needs to be conducted for all ship arrivals.

2.2.3 Cargo

2.2.3.1 Pathway and Risk Species

Invasive plant propagules, seeds, plant pests, insects, amphibians, reptiles, and small mammals may be spread in cargo through inadvertent transport of contaminated or infested household items, handicrafts, or agricultural products. Other invasive species incursions occur at shipping staging and loading areas (Frank and McCoy 1995; Hawley et al. 2006; Norman and Strandberg 1997; Smith and Moore 2008; USDA-APHIS-PPQ 2010a; Whinam et al. 2005).

Invasive species can be moved in shipping containers which may be infested prior to or during loading. Movement of pest species within containers is probably less common than with break bulk items which are open to the environment throughout the loading and transportation process.

Deliberate or accidental release of imported caged birds exposes livestock and poultry to disease agent hazards and disseminates vector hazards for establishment in suitable habitats.

2.2.3.2 Steady State Mitigation Measures

GDAWR and the GDOA PPQ Division identify confiscated products, hold animals in quarantine, and prevent illegal imports. Any importer or exporter of wildlife must obtain a permit from the USFWS and in some instances a permit from USDA-APHIS.

Chapter 511 of the DTR 5 requires GCQA inspection of all military cargo entering Guam, regardless of origin (DTR 4500.9-R, Part V, Chapter 511). The APHIS-PPQ Manual for Agricultural Clearance (USDA-APHIS-PPQ 2013) instructs inspectors to inspect cargo of agricultural interest. Cargo inspections are conducted at designated ports unless otherwise authorized by the Director of GCQA; however, inadequate maritime port inspection facilities often cause cargo to be moved off port for inspection at the importer's premises.

GCQA requires that all DoD cargo be available for inspection upon entry to prevent the introduction of plant and animal pests or diseases. DTR 5 establishes requirements for agricultural cleaning and inspection for all military cargoes. The U.S. military is responsible for meeting all regulations for foreign

Chapter 2: Military relocation to the Marianas

host nations. Micronesian sovereign governments can insist on military compliance with appropriate regulations.

2.2.3.3 Risk Rationale

Because of the volume of traffic, not all containers are selected for inspection. The limited military training in invasive species can be particularly consequential for the cargo pathway. Smuggling may also become an bigger issue as the population of the region grows.

2.2.3.4 Impact of the Military Relocation

The risks from the re-deployment of military personnel are mitigated by the fact that most military personnel relocating to Guam probably will move from the United States, including Hawai'i. However, a large number of personal shipments of household goods would be transported.

2.2.4 Wood Packing Material

2.2.4.1 Pathway and Risk Species

Wood packing material (WPM) has been implicated in significant plant pest introductions worldwide. Historical interceptions include 80 families of insects from seven different orders, seven families of mollusks, and seeds of 27 plant families. Particular risks may be the introductions of ants, terrestrial mollusks, wood-boring beetles, nematodes, and fungi. Wood may contain plant propagules, seeds, soil, or a range of hitchhiking organisms (USDA-APHIS-PPQ 2010a).

2.2.4.2 Current Mitigation Measures

U.S. regulations and International Standard of Phytosanitary Measures (ISPM) No. 15 require either fumigation with methyl bromide or heat treatment according to specific schedules for all WPM entering the United States. Treated WPM must display a specified ISPM No. 15 stamp in a visible location to facilitate compliance checks at ports of entry. These regulations apply to WPM imported from foreign origins into Guam, Hawai'i, and the CNMI (ISPM). Movement of WPM between these U.S. jurisdictions is domestic and thus not subject to these regulations (ISPM No. 15 2009).

The USDA-APHIS MAC (USDA-APHIS-PPQ 2013) directs inspectors to check whether regulated WPM is compliant. The APHIS Miscellaneous and Processed Products Manual instructs inspectors to look specifically for timber pests, other insects, and unspecified hitchhikers (USDA-APHIS-PPQ 2012). This guidance is used by U.S. territories but may also serve as standards for other countries in the Micronesia Region.

DoD stipulates that all new WPM under DoD contracts or acquired by DoD must meet ISPM No.15 requirements for shipments both inside and outside of the United States (DSCC 2008).

2.2.4.3 Risk Rationale

Many species associated with WPM, if introduced, could cause severe damage to Micronesian native flora and agricultural production.

There are many challenges to measuring the risk from WPM. The diverse range of species limits the ability to predict the species that may be found on WPM.

Pests may be present in the WPM because the prescribed treatments are not completely effective against all pests, especially plant pathogens, and because WPM may be re-infested after treatment (Haack 2006; Biosecurity Australia 2006). Treatments may be applied incorrectly, and the ISPM No. 15 seal may be administered fraudulently.

Very little information is available to estimate the amount of WPM moved in trade. The quantity of WPM entering Guam and the Micronesia Region or what quantity will enter during the military relocation cannot be determined. Estimates range between 50 to 75% of maritime cargo and up to 33% of air cargo (NZ MAF 2003; Meissner et al. 2009). No data are available on the average amount of WPM present per shipment because not all containers are inspected.

Because WPM is a circulating product and routinely re-imported, its origin is not always the same as the origin of the commodity with which it is moved. Palau and the RMI are not signatories of ISPM No. 15. A percentage of military and commercial shipments containing WPM will always bypass existing regulations and guidelines (random USDA inspections revealed that about 1% of maritime shipment WPM and about 5% of the air shipment WPM arrive without the required stamp).

2.2.4.4 Impact of the Military Relocation

The lack of adequate inspection is expected to worsen during the military relocation. Unavailable data on the volume of WPM in cargo shipments make estimates of the increase due to the military relocation guided only by the increased volume of cargo shipments.

2.2.5 Construction Equipment and Materials

2.2.5.1 Pathway and Risk Species

Construction materials presenting a common pathway for the introduction of invasive species could consist of trucks, tractors, cranes, earthmovers, forklifts, and barriers, as well as packaged items and loose timber, gravel, sand, and soil. Many of the risks and recommendations for construction equipment are described in Section 5.2.3, *Cargo*. Imported construction materials are likely to be shipped in containerized, break bulk, or bulk cargo.

The source for the majority of construction materials will be the U.S. mainland, although significant portions will originate in China and Japan (Berthoud, personal communication). Some materials will be imported from the Philippines and Indonesia (Jimenez et al. 2009). Palau has been a source for wood imports (GovGuam 1995), and blocks of cement and concrete have originated in FSM (Berthoud, personal communication).

Significant introductions of invasive species may have occurred through the import of construction material. Construction projects in Micronesian island nations have been implicated as pathways of introduction for invasive snails, plants, coconut rhinoceros beetles, cogon grass seeds, and highly invasive giant African snails (Hawley et al. 2006; USDA-APHIS-PPQ 2010a).

Chapter 2: Military relocation to the Marianas

More than 130 different species were found at U.S. ports in 394 total interceptions on quarry products and steel shipments from Asia between 2003 and 2009 (USDA-APHIS-PPQ 2010a). More than 271 interceptions occurred on general equipment, machinery, and vehicles arriving at U.S. ports of entry from 2003 through 2009 from Asia. Many of these interceptions were reportable pests, including insects, mollusks, beetles, weeds, and grasses (USDA-APHIS-PPQ 2010a).

Some invasive species may colonize environments more easily when altered by construction activities (e.g., invasive plants giant foxtail [*Setaria faberi*], redroot pigweed [*Amaranthus retroflexus*], and the highly invasive Argentine ant [*Linepithema humile*]) (Mulugeta and Stoltenberg 1997; Kennedy 1998).

2.2.5.2 Current Mitigation Measures

Following inspection by the GDOA PPQ Division, imports of construction equipment to Guam found to be contaminated with soil must be washed in designated areas. Those contaminated with pests must be treated or re-exported.

Saw logs with bark are prohibited from entering Guam, and debarked saw logs and lumber must be determined through inspection to be free of termites and wood-boring insects. Foreign timber must have an import permit detailing required treatment. Other Guam regulations apply to all commodities, allowing the GDOA to quarantine, inspect, fumigate, disinfect, destroy, or exclude any commodities infested with pests (GARR Title 8, Food and Agriculture).

All regulations and requirements listed for cargo apply to the import of construction material.

2.2.5.3 Risk Rationale

Similar to WPM, it is difficult to quantify the risk of hitchhiker pests by construction pathway. Precise information on the types and amounts of construction material and equipment entering or expected to enter Guam in the future is not available. Construction at Andersen Air Force Base (AFB) alone is estimated to require more than 1,361 metric tons (3 million pounds) of steel (PB International 2008). Overall, it is clear that imports of construction material and equipment will increase significantly as a result of the relocation and then level off after construction is complete. At this time, there is no information on whether materials will be imported from additional countries during the relocation.

On Guam, it remains unclear how consistently mitigation measures for timber, sand, and gravel are applied and how efficaciously they prevent pest entry. There are no entry requirements for other construction materials. In general, Guam inspections for construction material cargo may be inconsistent, ineffective, or non-existent. Timber may be particularly problematic for invasive species. Detection of hidden insects inside large volumes of timber is difficult, and prescribed quarantine treatments are not completely effective against all pests. These challenges and the diversity of pests with timber cause a significant risk of pest introduction to Guam through this pathway. Because construction materials may be imported from other nations, biosecurity in those origins is important. No processes are in place for educating off-island workers about biosecurity and the potential impacts of introducing plant pests.

Construction activities disturb environments, making them more susceptible to establishment of exotic pests. Some pests preferentially invade disturbed sites (Mulugeta and Stoltenberg 1997;Kennedy 1998).

2.2.5.4 Impact of the Military Relocation

New housing, new utilities, municipal buildings, and roads will be constructed on Guam, and port infrastructure will be enhanced.

2.2.6 Mail

2.2.6.1 Pathway and Risk Species

Invasive species have been transported in domestic and international mail. Historical interceptions of mail packages sent from the Micronesia Region to Hawai'i demonstrate the possibility that pests introduced into the Micronesia Region could make their way to Hawai'i via the mail pathway (USDA-APHIS-PPQ 2010a). APHIS-PPQ has reported interceptions of various plants, high risk animal products and by-products, insects, and other invertebrate species from mail at U.S. ports, including seeds, fresh fruits and vegetables, propagative plant parts, nuts, live insects, and soil. Specific pests include a wasp parasite, bee and bumblebee colonies, nonnative nematodes, mites, disease agents, parasites, larvae of the Mediterranean fruit fly, the melon fly, the Oriental fruit fly, and the Malaysian fruit fly. Seeds are the most common type of intercepted material, demonstrating the potential for invasive plant species to be mailed into the Micronesia Region from anywhere in the world. Mailed propagative material carries the risk of introducing Huanglongbing, a serious citrus disease that has not yet reached the Micronesia Region (Gottwald et al. 2007). The impact on subsistence farmers may be significant if Huanglongbing is introduced. Betel nut pests may be of special concern, as betel nuts are frequently sent by mail.

Huanglongbing (CGD) is not currently present on Guam, Saipan, Tinian or Rota although its vector, the Asian citrus psyllid has recently been collected from Guam, Saipan and Tinian. Rota appears to be psyllid free at the moment. Most citrus in the Mariana islands is grown in residential areas, with relatively little grown by farmers. The impact of CGD would be the destruction of myriad backyard citrus trees, and the gradual decline of the few citrus orchards there are and of course the increased threat to the rest of the region. Betel nut in the Marianas is currently beset by pathogens that restrict its transport, hence the booming betel nut trade from disease free areas such as Yap to the Mariana islands.

All mail originating in the United States and most international packages destined for the Micronesia Region are processed in Honolulu, Hawai'i. Guam's Main Post Office in Barrigada processes domestic and international mail for the Micronesia Region (Murphy 1983; Jimenez et al. 2009). CNMI, RMI, Palau, and FSM receive mail processed on Guam.

2.2.6.2 Current Mitigation Measures

All mail originating in the United States and most international packages destined for the Micronesia Region are processed in Honolulu, Hawai'i. These parcels enter Guam as parts of the U.S. domestic first-class mail system. First-class mail in Guam and CNMI cannot be delayed or opened without either a search warrant or permission from the addressee.

While GCQA has a designated x-ray inspection area inside the post office, it is not fully functional, and the local postmaster does not always grant GCQA officers permission to access this area. Foreign origin mail cannot be opened and inspected by GCQA unless the addressee is present.

The Guam Post Office displays educational posters describing prohibited mail items, and post office clerks ask customers whether outgoing packages contain perishable items. Arriving packages stamped "perishable" are inspected by GCQA officers and sent to the Guam Plant Inspection Station when additional information or diagnostic assistance is necessary.

Military mail is handled by the Military Postal Service Agency (MPSA), the single DoD point of contact with the U.S. Postal Service (USPS), and is required to adhere to USPS rules, federal laws, and various international laws and agreements for movement of military mail. The MPSA also instructs military personnel about items prohibited in mailed packages.

2.2.6.3 Risk Rationale

Using interception data and mail approach rates, it is estimated that 300 plant quarantine materials along with an unknown number of animal products and byproducts arrive on Guam each week through public mail. However, specific information about the significance of the mail pathway in Guam and the Micronesia Region is scarce.

The lack of information may be due partially to the protection of mail by the U.S. Constitution (Fourth Amendment), which makes it illegal to delay mail or open it without either a search warrant or permission from the addressee (DoD 2002; USPS 2007). These protections apply in Guam and the CNMI. GCQA officers open and inspect the mail, but the addressee must be present in the facility for the parcel to be opened and inspected. The postal facility is not permitted to slow down the flow of domestic mail (USPS regulation). This restriction limits the number of packages that can be inspected with the available workforce.

Detector dogs have proved successful in establishing probable cause to obtain a search warrant for inspecting domestic mail. The USPS allows GCQA to use detector dogs in the facility after official permission has been granted to enter the facilities with canines. The permission to enter the premises for inspections is not based on processing schedules, but is granted only on a case-by-case basis. Requests from GCQA must be submitted every time canine officers want to enter the postal facilities. Many times the requests are denied. The lack of cooperation between agencies inhibits canine use in the postal facility and is recognized as a weakness in the safeguarding structure.

The increase in mail order purchases over the last several decades increases the risk of introduction by mail. Consumers are generally not aware of this risk.

All domestic mail for Micronesia is received and processed first in Hawai'i, then again in Guam, so biosecurity at Hawai'i mail processing centers is important for Guam and the entire Micronesia Region, and biosecurity at Guam's mail processing facility is important for the rest of Micronesia. It is unclear to what degree domestic mail entering Hawai'i is inspected in Honolulu because the Hawai'i Department of Agriculture recently experienced a drastic decrease in agricultural inspectors due to budget cuts.

2.2.6.4 Impact of the Military Relocation

The pathway traffic volume in mail cargo is expected to increase as a result of the military relocation due to demands for consumer goods by a larger population.

After the military relocation, an additional 207 plant quarantine materials are estimated to arrive in Guam through public mail each week. This is in addition to the estimated 300 plant quarantine materials arriving on Guam each week through public mail.

2.2.7 Regulated Garbage

2.2.7.1 Pathway and Risk Species

Garbage of agricultural concern is waste material derived in whole or in part from fruits, vegetables, meats, or other plant or animal material. Any other refuse associated with such materials is also garbage. Garbage is regulated if it has been aboard a conveyance that has been outside the United States and Canada within the previous 2-year period or if the means of conveyance has traveled within the previous 1 year between the continental United States and a U.S. territory, U.S. possession, or Hawai'i, or either directly or indirectly, to any U.S. territory or U.S. possession from any other U.S. territory or U.S. possession or from Hawai'i, or to Hawai'i from any U.S. territory or U.S. possession. Non-regulated garbage comingled with regulated garbage is also regulated. Regulated garbage must be either destroyed by incineration to ash, ground, and discharged into an approved sewage system or sterilized (heated to an internal temperature of 212 degrees Fahrenheit [°F] for 30 minutes) (7 CFR § 330.440-330.403; 9 CFR § 94.5).

Garbage as a pathway can carry diverse populations of plants, animals, and insects and other invertebrate species. Military, commercial, fishing vessels, and cruise ships generate refuse. Rejected cargo and prohibited items removed from passenger baggage at commercial and military airports and maritime ports of entry are treated as regulated garbage. Cargo shipments of garbage are common throughout Micronesia, although the importation of garbage into Guam and the CNMI is prohibited (9 CFR § 95 and 7 CFR § 330.400-403).

A wide range of potentially invasive insects, reptiles, amphibians, plant materials for plant propagation, and human and animal pathogens can be transported in garbage. Agricultural disease agents African swine fever (ASF), classical swine fever (CSF), foot and mouth disease (FMD), and swine vesicular disease

(SVD) viruses spread to swine readily through ingestion of contaminated meat, typically through garbage feeding (VS PRA 2010).

The food source and shelter of garbage attract a variety of invasive species, particularly rats and mice that could carry human and animal diseases throughout the Micronesia Region. How long disease agents remain infectious varies by agent and environmental conditions but many remain viable for weeks to months under the right conditions (e.g., *Brucella abortus*, avian influenza viruses, *Echinococcus* virus, and Exotic Newcastle's Disease [END]) (VS PRA 2010). Mice and rats are also prey items for predators such as Brown Treesnakes and the presence of such prey items in and around garbage likely increases the potential for accidently transportation of these predators.

2.2.7.2 Current Mitigation Measures

APHIS-PPQ and its cooperators have responsibility for monitoring regulated garbage handling at airports, caterers, cleaners, cruise ships, fixed-base operators, hauling/cartage firms, marinas, military facilities, storage facilities, and transfer stations. There are insufficient governmental resources to monitor regulated garbage activities on Guam and CNMI. Adequate on-island disposal methods for garbage, either regulated and non-regulated, do not currently exist on Tinian, the proposed site for increased military training.

The APHIS-PPQ MAC (USDA-APHIS-PPQ 2013) guides monitoring of the handling of foreign regulated garbage within U.S. territory. Entities that handle regulated garbage must be approved by USDA-APHIS and either have a compliance agreement with or be supervised directly by APHIS or APHIS cooperators. Regulated garbage must be moved by entities approved by USDA-APHIS to handle regulated garbage under the direction of an inspector to an approved garbage-handling facility. There are nine companies on Guam and Saipan authorized to handle regulated garbage under compliance agreements with USDA-APHIS. Regulated garbage is monitored to prevent the movement and dissemination of pests and plant and animal diseases. Tightly covered, leak-proof containers must be used to store regulated garbage while inside U.S. territory, which includes Guam and other locations in Micronesia. This territory extends 12 nm off the coast. Regulated garbage must be stored in the proper container to move it from a conveyance for disposal.

Regulated garbage from commercial and military aircraft must be unloaded at an airport or military base approved to handle regulated garbage. On Guam, NAVFAC Marianas at the Apra Harbor Naval Station and Pacific Environmental Resources Incorporated at Andersen AFB are approved to handle garbage. Private companies handle the off-loading of regulated garbage at A.B. Won Pat International Airport including rejected cargo from maritime vessels.

2.2.7.3 Risk Rationale

Non-compliant (non-containerized) regulated garbage makes this pathway prone to incursion by numerous invasive species. There is a risk of regulated garbage entering at the airport or seaport without transport to an approved processor. Private aircraft arriving at A.B. Won Pat International

Airport, military aircraft entering at Andersen AFB, and private/commercial vessels arriving at commercial seaports represent the greatest risks because of the lack of oversight.

2.2.7.4 Impact of the Military Relocation

The relocation is expected to bring additional people, aircraft, cargo, and commercial and military ships from foreign countries (U.S. Navy 2010a). Therefore, the military relocation is expected to increase volume of all imports proportional to the population increase, including rejected cargo and prohibited items seized from passenger baggage.

2.2.7.5 Additional Mitigation Measures Recommended for the Military Relocation

To mitigate the risk presented by regulated garbage, it must undergo one of three processes: 1) incineration, defined as reducing garbage to ash by burning (with policy exemptions for glass and metal); 2) sterilization, cooking at an internal temperature of 212°F for 30 minutes; or 3) grinding and discharge into an EPA- and APHIS-approved sewage system.

To handle the immediate increase in garbage generated and regulated garbage off-loaded in Guam, building a waste-to-energy processing facility to reduce the amount of debris transported to a landfill and to increase the electrical capacity of the island should be considered. Tinian government and the U.S. military should collaborate to ensure adequate facilities and resources are available to properly dispose of regulated, as well as non-regulated, garbage on-island prior to the commencement of military training. Refer to Section 6.3.10, *Garbage*, for additional information.

2.2.8 Plant Propagative Material

2.2.8.1 Pathway and Risk Species

Whole plants, buds, bulbs, tubers, seeds and other propagative parts present phytosanitary risks in the Micronesia Region either as pathways for the introduction of exotic plant pests or as invaders.

The movement of plant propagative material is a primary means by which plant pests and small animals invade new areas. Plant propagative material can be transported in the baggage and cargo of planes and maritime vessels, in WPM and construction materials, in soil attached to military and construction equipment, and in garbage.

Plant material hitchhikers include insects, mollusks (snails, slugs), mites, and weeds; pathogens include viruses, fungi, bacteria, and nematodes. Potential hitchhikers include the Red palm mite, *Raoiella indica* (Acari: Tenuipalpidae). At U.S. ports of entry from March 2009 to March 2010, there were 5,600 interceptions of more than 16,000 pest specimens including insects (86 families), mollusks (16 families), mites (5 families), weeds (13 families) as well as viruses, fungi, bacteria, and nematodes (USDA-APHIS-PPQ 2010a). Potential plant pathogens include banana bunchy top virus, a disease of *Musa* (banana plants) for which there is no effective treatment (Thomas et al. 1994), and the bacterium *Candidatus Liberibacter*, which causes Huanglongbing in *Citrus* species (Wang 2009). It is worth noting that banana

bunchy top virus is already present in the region, specifically on Guam since at least the 1970s and was first detected in Hawai'i by University of Guam extension agent Frank Cruz.

The deliberate or accidental introduction of invasive plant propagative material may present phytosanitary risks in the Micronesia Region and Hawai'i. Examples are noxious weeds that pose ecological and economic threats, exhibit aggressive growth, and interfere with watershed functions. For example, *Miconia calvescens* (Melastomataceae), introduced to Hawai'i as an ornamental tree, is listed as a noxious weed (Loope 1997).

2.2.8.2 Current Mitigation Measures

For Guam the regulations for the import of foreign and domestic materials rest with APHIS and GDOA, respectively. All propagative plant materials imported into Guam, including trans-shipments to the CNMI, Palau, and FSM, are inspected at the GDOA Plant Inspection Station under agreement with USDA-APHIS-PPQ. Flowers and cut flowers are examined intensively for import violations. GDOA requires all plants entering Guam from Hawai'i to be treated with a hot water or citric acid solution drench prior to shipment and to be inspected for pests of concern to Guam.

Guam prohibits the entry of specific propagative plant materials from specified locations to prevent the introduction of pests of concern: citrus, coconut, banana, taro, and sweet potato planting materials are prohibited. Certain plants from areas infested with the European Corn Borer, *Ostrinia nubilalis* (Lepidoptera: Pyralidae) are restricted. However, the number of regulated pests is a small percentage of all pest organisms from propagative materials. Imports of plant material for landscaping on Guam are imported mainly from the United States, but other sources include Thailand, Taiwan, Philippines, Costa Rica, Ecuador, and Puerto Rico (McConnell 2010; Campbell personal communication).

2.2.8.3 Risk Rationale

Several factors influence risks from plant propagative materials as either hosts or carriers in Guam and the Micronesia Region. The DoD does not place restrictions on military personnel moving plants into Guam, increasing the risk of the unintentional introduction of invasive species. The current DoD landscape plan may facilitate the spread of potentially invasive plants; therefore, plants known to be invasive or to have a high invasive potential are common in Guam landscapes.

Some plant pests carried by plant propagative materials are unlikely to be detected by visual inspection because of their small size (e.g. mites). There is evidence that these pests often go undetected. Improper disposal of plants often increases the spread of plant pests from propagative materials.

There are no appropriate diagnostic tools for most plant disease pathogens feasible for plant quarantine purposes; thus, plant pathogens often are not detected unless the infected plant material expresses noticeable symptoms, often not the case. As an example, *Candidatus Liberibacter*, causative agent of Huanglongbing in *Citrus* species, can spread through infected propagative material without symptoms (Wang 2009).

No treatment requirements are in place for plants from the Caribbean and Florida, heightening the risk of introduction of plant pests from these locations.

The invasive potential of the propagative material itself is not considered in any regulation.

2.2.8.4 Impact of the Military Relocation

The military construction and the relocation of commerce will increase imports of plant propagative material, particularly landscape species, and may increase the risk of pests entering the Micronesia Region. These increases may well be in both volume and range of species imported.

Additionally, garden centers may increase their supply of ornamental plants to meet demands from a larger consumer base (homeowners, hotels, and commercial businesses). Garden centers may increase their supply of ornamentals, including plants that could become invasive.

Residents could demand imported home furnishings. Some plant propagative materials may also be intended as ethnic food products for foreign temporary workers on Guam.

2.2.9 Plant Products

2.2.9.1 Pathway and Risk Species

Plant products are commodities, foods, or other articles moved for trade or other purposes. Cut flowers and branches are fresh parts of plants intended for decorative use and not for planting. A variety of plant pests, plant disease vectors, and small exotic animals can be carried in plant products. Plant products can be transported by import in the baggage and cargo of planes and maritime vessels and through smuggling.

Christmas trees are of significant concern as potential vectors for non-native pests species. There are numerous records of non-native organisms hitchhiking to Guam and other ports as accidental passengers in Christmas tree shipments. Anticipated increases in U.S. mainland residence moving to the region will likely only increase the interest in shipping Christmas Trees and hence will also likely increase the potential for accident transport of pest species unless appropriate measures are installed throughout the region to address this pathway for invasive species.

Plant products can carry hitchhiking insects and mites and can be infected hosts for plant pathogens. Two potential plant pathogens include banana bunchy top virus, a nontreatable disease of *Musa*, and the bacterium *Candidatus Liberibacter*, which causes Huanglongbing in *Citrus* species (Thomas et al. 1994, Wang 2009).

2.2.9.2 Current Mitigation Measures

For Guam U.S. Federal regulations require an APHIS permit for the importation of fruits and vegetables. The APHIS-PPQ Fruits and Vegetables Import Manual guides PPQ and APHIS cooperators on fresh fruit and vegetable shipments (USDA-APHIS-PPQ 2010b). Chapter 5 of the APHIS-PPQ Treatment Manual shows the treatment schedule for fruit, nuts, and vegetables (USDA-APHIS-PPQ Treatment Manual 2008).

Cargo manifests are reviewed to determine whether cargo contains fruits and vegetables of agricultural interest. Cargo of agricultural interest must be held until cleared by PPQ or its cooperators. Clearance of fruits and vegetables may be done by an inspection of the paperwork, an inspection of the commodities, or both. Inspections may be random, routine, or targeted. Guidance for inspections is from the APHIS– PPQ Fruits and Vegetables Import Manual (APHIS Manuals).

USDA-APHIS-PPQ regulations require phytosanitary certificates for the importation of plants and certain plant products from foreign sources. GDOA may require such certificates from other parts of the United States. Risk Rationale

Of particular concern are exotic plant products imported by temporary workers relocating from origins with plant pests and diseases not found on Guam. Often these products are marketed by roadside stands outside the realm of inspection and compliance.

2.2.9.3 Impact of the Military Relocation

The military construction and the relocation of commerce will increase imports for plant products.

2.2.10 Soil

Movement of soil, whether intentional or unintentional, is a well-known pathway for a wide variety of potentially dangerous organisms. Soil imported for landscaping and plant propagation can be moved unintentionally on construction equipment, military equipment, other construction materials, cargo, and shoe soles.

2.2.10.1 Current Mitigation Measures

For U.S. jurisdictions APHIS regulations (7 CFR § 318 State of Hawai'i and Territories, Quarantine Notice, Sub-Part-Sand, Soil, or Earth, with Plants from Territories and Districts; 7 CFR § 318.60 Notice of Quarantine) describe requirements for inspecting and, if necessary, treating imported soil (7 CFR § 318, 318.60).

Guam law prohibits importation of raw soil except in small quantities for research or testing at certified soil testing laboratories (Guam Administrative Rules and Regulations 1986, USDA-APHIS-PPQ Rules and Regulations). Guam's

hardware stores and plant nurseries import large quantities of packaged potting soil and soil amendments including compost, mulch, manure, peat, and sphagnum moss from the mainland U.S. These

imported packages are a potential pathway for invasive species entering Guam. Most imported potting soil and other processed soil amendments from the U.S. Mainland are currently not inspected on arrival in Guam.

2.2.10.2 Risk Rationale

Movement of soil (e.g. landscaping, plant propagation, construction, military equipment, construction materials, cargo, and shoe soles) is a common pathway for a wide variety of invasive organisms.

2.2.10.3 Impact of the Military Relocation

Military construction and increased commerce may increase the need for plant propagative materials, particularly of landscape species. Increased sales of commercial potting soil may introduce and facilitate the spread of pests on Guam (Berringer 2010). In general, each of these increases represents an increased risk from this pathway.

2.2.11 Livestock Imports

2.2.11.1 Pathway and Risk Species

The livestock pathway is determined by the risk assessment to be primarily legal import of domesticated equids (horses, mules, and asses). Domestic equids can be infected hosts, contaminated with disease agents, or serve as hosts to tick vectors of disease agents. Infected domesticated equids are primary sources for the etiologic agents of African horse sickness (AHS), contagious equine metritis (CEM), dourine, equine infectious anemia (EIA), equine piroplasmosis (EP), and glanders. Through infection or as an infected host, fomite, or host to vectors, equids can transport nipah, rabies, VEE, Vesicular Stomatitis (VS) viruses, screwworms, *Echinococcus* spp., *Leishmania* spp. parasites, *M. bovis*, eastern equine encephalitis (EEE), Japanese encephalitis (JE), western equine encephalitis (WEE), West Nile viruses, ASF, CSF, and FMD viruses. Domesticated equids are hosts frequently for tick species as competent vectors for EP and less frequently for tick species as competent vectors for heartwater (VS PRA 2010; Estrada-Peña et al. 2004).

2.2.11.2 Current Mitigation Measures

Horses for import to Guam first must enter through ports in the continental United States for quarantine until negative results to specified tests, depending upon the country of origin, are obtained, and the horses are certified by the port veterinarian to be free from clinical evidence of disease.

Domesticated equids for import to the United States from regions affected by screwworm, CEM, and VEE are subject to inspection or treatment. Imported domesticated equids, with limited exceptions for those originating in certain countries, cannot enter the United States until they have been tested for EIA, EP, dourine, and glanders by an official test with negative results. Before a horse imported from any part of the world is released from the U.S. port of entry an inspector may require the horse and its equipment to be disinfected as a precautionary measure against the introduction of FMD or any other disease dangerous to livestock (9 CFR § 93.314).

According to GARR Title 9, Division 1, Chapter 1, no animals affected with or exposed to an infectious, contagious, or communicable disease or ectoparasite or originating in an area under state or federal

quarantine shall be introduced into Guam. Horses are subject to specific mitigations to prevent the entry of EIA, EEE, WEE, and VEE viruses.

2.2.11.3 Risk Rationale

Risk to livestock as a result of the introduction of invasive species to Guam and the Micronesia Region is limited for several reasons. Guam has a relatively small livestock population with minimal movement of livestock on the island. No livestock have been imported in the last 5 years. This fact reduces the likelihood that any disease agent has come into contact with Guam livestock. Ticks may be carried on invasive mammals, but pre-importation and inspection procedures reduce the probability of vector release and exposure to livestock.

Imports of domesticated equids to Guam might increase as a result of the military relocation, but the steady-state import of livestock is very small. Any domesticated equids imported probably will originate in the U.S. mainland due to federal regulations on importation of livestock. The United States is free of AHS, African animal trypanosomiasis, dourine, FMD, glanders, heartwater, JE, nipah virus encephalitis, screwworm, surra, and VEE (U.S. Animal Health Report 2008). The greatest risks might be from CEM, EP, and VS due to recent outbreaks in the United States.

There has been no evidence of smuggling of livestock to Guam. Illegal transport of large agricultural animals is not feasible, and this infeasibility is not expected to change during the military relocation.

2.2.11.4 Impact of the Military Relocation

Traffic volume in domesticated equids to Guam might increase slightly as an indirect result of the military relocation (increased demand for recreational activities). Federal regulations governing the importation of livestock make domesticated equids for importation to Guam highly likely to originate in the continental United States, which is free of most of the hazards for which domesticated equids are primary sources. The risk of importation or interstate movement of hazards for which domesticated equids might play significant roles in transporting them to Guam is mitigated by APHIS and Guam territorial regulations.

2.2.12 Poultry Imports

2.2.12.1 Pathway and Risk Species

Poultry are chickens, doves, ducks, geese, grouse, guinea fowl, partridges, peafowl, pheasants, pigeons, quail, swans, and turkeys, including eggs for hatching. Poultry can transport hazards in three roles: 1) they can be infected hosts, 2) they can be contaminated with disease agents and serve as fomites, or 3) they can serve as hosts to tick vectors of disease agents.

Infected or contaminated poultry can facilitate the transmission of many etiologic agents, including avian metapneumovirus, duck virus hepatitis, fowl typhoid, pullorum, EEE, END, highly pathogenic avian influenza (HPAI), WEE, VEE, West Nile viruses, screwworms, ASF, CSF, and FMD viruses (VS PRA 2010). Game fowl, pet, and exhibition poultry may have encounters with disease-carrying ticks.

Infected bird feces and secretions spread primarily through direct contact. People, other animals, vehicles, and equipment can become contaminated with poultry feces or secretions and can carry disease agents from one location to another; END, for example, is transmitted readily on fomites.

END and HPAI are some of the most severe poultry diseases throughout the world. Animal health consequences are significant. For both diseases, morbidity and mortality rates may approach 100%, 90% in susceptible chickens (VS PRA 2010). Introduction of END, HPAI, or other high -mortality avian diseases could have a catastrophic effect, perhaps local extinction, on the very small populations of the Micronesia Region's endangered bird species.

The World Health Organization (WHO) has reported rare cases of H5N1 HPAI in humans in Asia, Africa, the Pacific, Europe, and the Near East. Indonesia and Vietnam have reported the highest number of human H5N1 cases with mortalities of up to 60%, especially in cases hospitalized late in the course of the illness (WHO 2005).

2.2.12.2 Current Mitigation Measures

Importation of live poultry, poultry products, and hatching eggs is restricted from regions affected by END or HPAI; several of these regions are Asia-Pacific countries. Live poultry permitted to enter the United States (except those from Canada) must be inspected, quarantined for 30 days, and tested at a quarantine facility on the U.S. mainland (9 CFR §§ 93.201, 209, and 94.6).

Birds not of U.S. origin must be accompanied by an import permit issued by APHIS. All imported hatching eggs from END-free regions must be accompanied by a veterinary health certificate as well as a USDA import permit.

Interstate commerce of a bird for the purpose of participation in a fighting venture is illegal regardless of the law in the destination state, including Guam.

Guam territorial regulations require all imported birds and hatching eggs to be accompanied by an entry permit and a health certificate approved by the chief livestock sanitation officer or a state or federal veterinarian (9 GARR 1 §1110). The health certificate must be issued within 10 days prior to shipment attesting that the bird has been found free of ectoparasites and symptoms of transmissible disease. Any animal found to be clinically affected or recently exposed to any infectious, contagious, or communicable disease or infested with ectoparasites is returned to the point of origin or destroyed.

Guam import requirements for poultry include: 1) origin from flocks and hatcheries free from pullorum disease or with a pullorum-controlled status; in the latter case birds must test to be serologically negative for pullorum disease within 30 days of entry; 2) vaccination for Newcastle disease virus (NDV) between 30 to 60 days prior to shipment; 3) no symptoms of NDV or other communicable diseases at the time of shipment; and 4) a health certificate issued by an accredited veterinarian (9 GARR 1 §1110). Requirements 2, 3, and 4 do not apply to hatching eggs and day-old poultry with an affidavit from the shipper stating that the flock of origin has not been exposed to and has been free of NDV for 60 days

prior to shipment. All poultry and hatching eggs must be shipped in new (unused) containers and inspected by the territorial veterinarian or deputy prior to entry.

The USPS allows adult and hatchling poultry to be mailed with restrictions. Postal regulations prohibit mailing of hatchling (day-old) poultry vaccinated for NDV. Day-old chickens, ducks, emus, geese, guinea fowl, partridges, quail, and turkeys must be delivered to the addressee within 72 hours after hatching.

2.2.12.3 Risk Rationale

Illegal imports of poultry could increase temporarily as a result of the military relocation due to the popularity of cockfighting among foreign temporary workers from the Philippines. Historically, temporary construction immigration from the Philippines has increased fight attendance.

Similar to other islands in the Micronesia Region, a sizeable population of feral chickens roams freely on Guam. This feral population could facilitate the spread of poultry disease among domestic flocks.

Due to import regulations, most poultry breeding stock probably will continue to be imported from the continental United States and Hawai'i. The United States is free of ASF, CSF, END, FMD, HPAI, screwworms, and VEE; therefore, imported live poultry are unlikely to have contact with these agents and to serve as fomites for exposure of livestock to them (USDA-APHIS 2009a). Illegal traffic in live poultry, including hatching eggs, is known to occur.

The increased traffic volume that might be an indirect result of the military relocation cannot be quantified. Any significant influence on the number of imported poultry would be related most likely to the influx of foreign temporary workers.

2.2.12.4 Impact of the Military Relocation

The illegal import of poultry may increase temporarily from the influx of temporary workers from the Philippines. The number of live poultry legally imported to Guam or the rest of the Micronesia Region is unlikely to change as a result of the military relocation. The risk of hazard release through legal entry of live poultry to Guam is reduced by inspection and quarantine measures required by federal and territorial regulations.

2.2.13 Pet Bird Imports

2.2.13.1 Pathway and Risk Species

Import of pet birds for pets or for commercial trade is a common practice. Smuggling of pet birds is also common. Pet birds can be invasive species or transmit infectious diseases directly or through infected vectors. Infected bird feces or secretions spread primarily through direct contact. People, other animals, vehicles, and equipment can become contaminated with bird feces or secretions and can carry disease agents from one location to another (VS PRA 2010).

Like poultry, other birds can be infected by and serve as reservoirs for equine encephalomyelitis, END, HPAI, and West Nile viruses. Infected birds can be sources for etiologic agents of fowl typhoid and

pullorum. Reports of infestation of birds with screwworms are rare. Birds that have been in contact with affected premises can spread ASF, CSF, and FMD viruses mechanically (VS PRA 2010).

Psittacines (parrots, cockatiels, parakeets, budgerigars, and other parrot-like pet birds), the most popular pet birds in the United States, are uncommon hosts for vector hazards. A variety of buntings, sparrows, finches, and weavers (families Emberizidae, Passeridae, and Ploceidae), songbirds transported in the caged bird trade, are frequent hosts for European, Asian, or African ticks (VS PRA 2010).

2.2.13.2 Current Mitigation Measures

For Guam birds not of U.S. origin must be accompanied by an import permit and be received and inspected by USDA personnel at an approved port of entry with quarantine facilities. Approved bird quarantine facilities are located in New York, Miami, and Los Angeles. Birds are quarantined for 30 days, during which they are tested for certain communicable diseases. USDA maintains trade restrictions on the importation of live birds from certain countries in Africa, Europe, and Asia affected by HPAI (USDA-APHIS 2009a).

Importation of exotic birds into the United States must comply with APHIS and USFWS requirements. Certain exotic birds are protected by the Convention on International Trade in Endangered Species (CITES) (<u>www.cites.org</u>) and the WBCA (<u>http://www.fws.gov/international/laws-treaties-agreements/usconservation-laws/wild-bird-conservation-act.html</u>). U.S. Customs and USFWS enforce the international trade regulations for exotic birds. USFWS requires an importation permit, and the WBCA has set a limit of two birds per year per person, who must have resided continuously outside the continental United States for at least 1 year.

All birds entering the territory of Guam must be accompanied by an import permit and an official health certificate approved by the chief livestock sanitation officer or a state or federal veterinarian issued within 10 days prior to shipment attesting that each bird has been found free of ectoparasites and symptoms of transmissible diseases. A leg band number should identify the scientific name of the animal. Any animal found clinically affected or recently exposed to any infectious, contagious, or communicable disease or infested with ectoparasites must be returned to the point of origin or destroyed (GARR Title 9, Division 1, Chapter 1).

Under 9 GARR §§ 2101-2102 pet shops and importers are required to keep a record of each sale for at least 90 days and to make the record available to the GDOA if a quarantine is placed on the premises by the territorial veterinarian (GARR Title 9, Division 1, Chapter 1).

Guam has introduced additional quarantine requirements for the importation of all birds (poultry and non-poultry) from the continental United States to prevent the introduction of West Nile Virus. All birds must be quarantined a minimum of 7 days in an approved quarantine facility or veterinary clinic followed by 30 days of isolation in a mosquito-proof cage (Poole 2009).

Under USPS regulations, non-poultry birds cannot be mailed (USPS 2009).

2.2.13.3 Risk Rationale

The small number of live non-poultry birds imported to Guam may increase as a result of the military relocation due to demand in the pet trade. At least 7% of military families reported keeping a pet bird (Anderson 1985). Residents of military base housing are not prohibited from keeping non-poultry pet birds.

Most live birds moved legally to Guam during the military relocation are likely to originate from the U.S. mainland due to federal regulations on importation of live birds addressed under mitigations. The United States is free of ASF, CSF, END, FMD, heartwater, HPAI, JE, screwworms, and VEE (U.S. Animal Health Report 2008).

The risk of hazardous release through legal entry of live non-poultry birds to Guam is reduced by inspection and quarantine measures required by federal and territorial regulations. Quarantine takes place off-island as there are no APHIS-certified quarantine facilities on Guam, and import regulations are strict.

Smuggling of pet birds may increase to meet a potentially higher demand from the increased population caused by the military relocation. An increase may also occur as a result of Guam becoming a more achievable pathway to other U.S. states and territories as a result of greater flight availability into Guam from Asia. The increase is not likely to be significant due to existing regulations, but enforcement can be difficult. Most smuggled live birds seized by U.S. officials between 2004 and 2008 originated from Mexico, Central America, and South America, but smuggled birds also come from Japan, Hong Kong, and Indonesia (USDA-APHIS 2006; USDA-APHIS-PPQ 2010a). The United States is one of the largest markets for the illicit global commerce in wildlife with wild birds as major commodities, mostly for exotic pets or tourist souvenirs.

2.2.13.4 Impact of the Military Relocation

The small number of live non-poultry birds imported to Guam may increase along with the anticipated human population increase on Guam as a result of the military relocation. The number of birds brought to Guam through legal means should remain relatively small compared to some U.S. mainland areas but increase more than proportionally if the 7% estimate is achieved (in recent years, fewer than 12 birds annually) (VS PRA 2010).

While no reliable estimates of illegal traffic volume of live birds for the pet trade are publicly available, the demand for illegal wildlife in the United States is likely to parallel U.S. demand for legal wildlife. Illegally imported live non-poultry birds bypass mitigations intended to reduce the likelihood of release of hazards.

2.2.14 Importation of Dogs and Cats

2.2.14.1 Pathway and Risk Species

Domesticated dogs and cats can be infected by and serve as reservoirs for rabies and can harbor screwworms, *Echinococcus* spp., and *Leishmania* spp., and *Trypanosoma* spp. parasites. Cats and dogs

Chapter 2: Military relocation to the Marianas

are susceptible to HPAI virus and Salmonella pullorum infections. Dogs can be infected by AHS and VEE viruses, ASF, classical swine fever, or FMD. Viruses can spread mechanically by domestic dogs and cats in contact with affected premises (VS PRA 2010).

Dogs are common hosts for several tick species as competent vectors of EP and heartwater. In a few instances, hazardous ticks, specifically *Amblyomma* spp., have been found on dogs imported to the United States (VS PRA 2010).

2.2.14.2 Current Mitigation Measures

All pet dogs and cats arriving in Guam are subject to local quarantine requirements. The quarantine period is 120 days post-arrival for domestic dogs and cats (reduced to 30 days or less than 5 days for certain provisions made for dogs, cats, and other carnivores).

Cats and dogs imported to the United States are subject to inspection at ports of entry and may be denied entry for evidence of an infectious disease that can be transmitted to humans. Dogs imported to the United States, with limited exceptions, must be accompanied by a certificate for rabies vaccination; imported cats are not required to be vaccinated for rabies. The entry of pets from areas affected by screwworms is subject to APHIS regulations (9 CFR § 93), which require a health certificate stating that the pet was found to be free of screwworm infestation within 5 days of export (USDA 2000; USDA-APHIS 2009b).

Guam restrictions and prohibitions for the importation of cats and dogs are stricter than federal requirements, including quarantines. Cats and dogs must enter Guam through the A.B. Won Pat International Airport or the Apra Harbor maritime port. Every cat and dog must be accompanied by an entry permit, a health certificate signed by a veterinarian no more than 14 days prior to shipment, and a confirmed quarantine kennel reservation. Dogs must have a rabies vaccination certificate dated between 30 days and 1 year prior to shipment and a certificate of immunization against distemper, hepatitis, leptospirosis, parainfluenza, parvovirus, coronavirus, and bordetella. Cats must have a certificate of immunization for feline distemper, feline viral rhinotracheitis, calicivirus, panleukopenia and chlamydia (GARR Title 9, Division 1, Chapter 1). Regulations for the importation and testing prior to arrival (GARR Title 9, Division 1, Chapter 1).

GDOA (5 GCA § 60108) regulates dog and cat imports. Title 10 Guam Code Annotated Chapter 34 Article 3 states that animals imported must complete a maximum 120 days of confinement in a commercial quarantine facility, 30 days of quarantine if they meet pre- and post-arrival requirements: administration of two doses of rabies vaccine, presence of adequate protective antibody titer, and a properly implanted identification microchip. A 5-day quarantine program is available for pets with a Fluorescent Antibody-Virus Neutralization test conducted by an eligible laboratory between 120 days and 12 months prior to entry (Guam Public 29-112). Some pets may qualify for the home quarantine option.

Animals originating from Japan, Hong Kong, Oceania, and the continental United States (except for counties on the Mexican border) can be quarantined on Guam. Animals originating from elsewhere must be quarantined in Hawai'i prior to entry. Cats and dogs originating from rabies-free areas, Hawai'i, New Zealand, Australia, and the United Kingdom, are exempted from quarantine if they comply with all other requirements.

All cats and dogs originating from Africa, Asia, or islands of the Pacific Ocean (except Australia, Hawai'i, and New Zealand) must have a certificate from the national chief livestock sanitation officer stating that the animals originated in a state, country, or political subdivision officially declared free of surra, animal African trypanosomiasis, and leishmaniasis.

Cats and dogs that do not comply with regulations may be declared ineligible to enter and remain in the custody of the carriers at a designated inspection area at the port of entry until sent back.

2.2.14.3 Risk Rationale

Most pet dogs and cats will be imported through legal channels. Total imports of dogs and cats may be limited due to import restrictions and costs. Most imported pets will come from the United States and Hawai'i with a few animals imported from Japan and the CNMI (VS PRA 2010). Temporary workers and tourists are unlikely to bring pets due to their nonpermanent status on Guam and the regulatory requirements of import.

Because Chagas disease is endemic in parts of the continental United States and the majority of pet dogs and cats will come from the United States, this disease agent must be considered a risk. Leishmania presents a similar concern.

2.2.14.4 Impact of the Military Relocation

Traffic volume (10 to 100 annually in domestic cats and dogs to Guam is likely to increase as result of the military relocation). Most domesticated cats and dogs intended for importation to Guam are likely to originate in the continental United States, which is free of most of the hazards for which domesticated cats and dogs are epidemiologically significant sources.

The risk of importation or interstate movement of hazards for which domesticated cats and dogs might play significant roles in transporting them to Guam is mitigated by U.S. military and Guam territorial regulations.

2.2.15 Importation of Exotic Animals

2.2.15.1 Pathway and Risk Species

Exotic species of animals are often imported for pets, cultural or scientific purposes, or zoological exhibition. These animals can be invasive species and can transport disease agents or vectors for native species. Worldwide, illegal trade in these animals is substantial and profitable, and the U.S. is the leading import market. There may be an increase in breeding of socially popular species which could have impact on Guam's environment.

Members of the genera *Amblyomma*, *Dermacentor*, *Haemaphysalis*, *Hyalomma*, and *Ornithodoros* frequently parasitize reptiles, particularly terrestrial chelonians, snakes, and lizards, in tropical regions (VS PRA 2010). Numerous ticks, primarily exotic species of *Amblyomma* and *Hyalomma*, have been found on reptiles imported to the United States. Exotic ticks introduced with imported reptiles could be infected with organisms pathogenic to domestic livestock populations; *E. ruminantium*, the causative agent of heartwater, was detected in *Amblyomma sparsum* ticks collected from imported tortoises (Burridge et al. 2002).

2.2.15.2 Current Mitigation Measures

Importation of zoo, fur-bearing, and other wild animals to Guam requires a permit in advance from the Director of Agriculture of Guam. USFWS designates Agana, Guam, as a special port for importing certain kinds of wildlife (including animal parts and products with a final destination of Guam). The GDAWR and the GDOA PPQ Division identify and hold animals in quarantine. Any importers or exporters of wildlife must obtain a license from USFWS.

2.2.15.3 Risk Rationale

The U.S. live animal trade in small mammals, reptiles, and amphibians has grown significantly since the 1990s, driven in part by the increasing popularity of exotic pets and demand for traditional foods and medicines. Worldwide, illegal trade in these animals is substantial and profitable, and the United States is the leading import market.

2.2.15.4 Impact of the Military Relocation

The larger human population resulting from the military relocation will increase demand for exotic pets and for traditional foods and medicines, and therefore, increase pathway traffic volume in small mammal, reptile, and amphibian species.

2.2.16 Animal Product Importation

2.2.16.1 Pathway and Risk Species

Animal products are defined as of animal origin, including meat, milk, blood and their products, skins, feathers, wool, hair, and animal feed containing products of animal origin.

Milk, eggs, meat, blood, and other tissues can serve as disease agent sources. While the probability of transmission through animal products is low, several high-risk disease agents may be transmitted, including FMD, bovine spongiform encephalopathy, END, classical swine fever, ASF, HPAI, and swine vesicular disease.

2.2.16.2 Current Mitigation Measures

GCQA is responsible for the inspection, of the import of animal products and by-products. GDOA monitors animal products found on wholesale and retail shelves.

2.2.16.3 Risk Rationale

Although many disease agents have demonstrated the capability to survive in animal products for months to years and under a variety of environmental conditions (e.g., ASF, CSF, FMD, SVD, and Bacillus anthracis spores) (WS Diseases PRA 2010), there is a low probability of transport of disease agents to the Micronesia Region through this pathway, i.e., the legal importation (many of the potential disease agents are spread primarily through routes other than direct exposure to contaminated animal products).

Most animal product imports originate in the continental United States (75 to 98%), a low-risk area for diseases of concern, and there are strict regulations for the importation of animal products and by-products (VS PRA 2010). Other foreign imports originate from New Zealand and Australia. Limited veterinary services and lack of slaughter facilities throughout Micronesia limit commercial trade in locally produced meat, eggs, and milk.

The increase in foreign temporary workers may result in smuggling of animal products from their home countries, or Guam retailers may carry products to meet the demand. Preventive regulations are in place, but enforcement can be difficult.

2.2.16.4 Impact of the Military Relocation

Pathway traffic volume in animal products will increase as a result of the military relocation due to demands for animal products by a larger population.

2.2.17 Other Activities on Guam

2.2.17.1 Pathway and Risk Species

Imported or smuggled materials for animal fighting, game hunting, religious ceremonies, research, or aesthetic pursuits may increase proportionally according to the population increase, especially for cultural preferences of temporary foreign workers.

Species can include the full range of biological commodities and exotic animals. High-probability items are poultry (animal fighting); amphibians, reptiles, birds and insects (pets, religious ceremonies); animal and plant products (foods, furnishings); and feral animals (game). Various animals could be for biocontrols and scientific research.

2.2.17.2 Current Mitigation Measures

Legal imports to Guam must follow all APHIS and Guam regulations for permits, inspections, quarantine, etc. for each plant and animal type (see above pathways or Chapter 6, *Existing Mitigations*).

2.2.17.3 Impact of the Military Relocation

Imports of plants and animals and their products are likely to increase proportionally to the increase of population, particularly that of foreign temporary workers and their families.

2.3 APHIS RISK RATINGS

Tables 5-2 to 5-4 list qualitative risk ratings for the various potential pathways for introduction of invasive species to Hawai'i, Guam and other Micronesian Islands. Each risk rating is specific to an APHIS risk assessment team, and each team developed a risk rating methodology suited to the types of risks evaluated. Additional information on the rating methodology and risk ratings justification is in each APHIS Terrestrial Risk Assessment report (Appendix A).

	APHIS Risk Ratings					
Pathway	Release Assessment Legal	Release Assessment Illegal	Exposure Assessment	Consequence Assessment	Overall Risk	
Conveyance–Aircraft	Very low	N/A	Medium	Guam and Micronesia: Very low United States: Very low	Very low	
Conveyance–Maritime vessels	Very low	N/A	Medium	Guam and Micronesia: Very low United States: Very low	Very low	
People	Negligible	Negligible	N/A	N/A	Negligible	
Livestock	Negligible	Negligible	N/A	Guam and Micronesia: N/A United States: N/A	Negligible	
Poultry	Negligible	Very low	Medium	Guam and Micronesia: Low United States: Medium	Low	
Non-poultry birds	Negligible	Very low	Medium	Guam and Micronesia: Very low United States: Very low	Very low	
Cats and dogs	Negligible	Negligible	N/A	Guam and Micronesia: N/A United States N/A	Negligible	
Animal products	Negligible	Low	Medium	Guam and Micronesia: Low United States: Medium	Low	

Table 5-2: APHIS-VS Risk Ratings	Table 5-2:	APHIS-VS Risk Ratings
----------------------------------	------------	-----------------------

	APHIS Risk Ratings				
Pathway	Release Assessment Legal	Release Assessment Illegal	Exposure Assessment	Consequence Assessment	Overall Risk
Garbage	Negligible	Very low	Medium	Guam and Micronesia: Low United States: Medium	Low
Other cargo	Very low	N/A	Medium	Guam and Micronesia: Very low United States: Very low	Very low

Table 5-3:

3: USDA-APHIS-WS Terrestrial Vertebrates Risk Ratings

Pathway		ΔΡΗΙς Β	lisk Ratings		
Conveyance–Aircraft		HIGH RISK			
Conveyance–Maritime		HIG	GH RISK		
vessels					
Cargo		HIG	GH RISK		
Construction		HIG	GH RISK		
Plant products		HIG	GH RISK		
WPM		HIGH RISK			
Garbage		HIGH RISK			
INTENTIONAL	Importation	Establishment	Hazard	Total Risk	
Pet trade	3	3	3	9 HIGH	
Aesthetic releases	3	2	3	8 HIGH	
Food use	3	3	3	9 HIGH	
Animals for	2	2	3	7 MODERATE	
entertainment	2	2	5		
Game hunting	1 2 3 6 MODERATE				
Biocontrol	1 3 2 6 MODERATE				
Scientific research	1 3 3 7 MODERATE				
Religious ceremonies	11 1 2 4 LOW				
Bioterrorism	1	1	3	5 LOW	

Table 5-4:

USDA-APHIS-WS Wildlife Diseases Risk Ratings

	APHIS Risk Ratings			
Pathway	Probability of Infection	Alternate Probability	Impact of Infection	Alternate Impact
Hantavirus	Moderate	-	Low	-
Rabies virus	Minimal	-	Low	-
West Nile Virus	Minimal	-	High	-
HPAI	High	-	Moderate	Moderate

Japanese Encephalitis Virus	High	-	Minimal	Low
Avian Malaria Parasites	High	Minimal	Moderate	Moderate
Henipaviruses	Minimal	High	Moderate	Moderate
NDV	Minimal	High	Moderate	Moderate
Yersinia pestis	Minimal	-	Low	-
Tick-Borne Encephalitis	High	-	Low	Moderate

2.4 HIGH-RISK SPECIES AND VULNERABLE MICRONESIAN LOCATIONS

Guam receives visitors and imports of commodities from multiple countries. Guam is also served by multiple shipping lanes; east/northeast waterways connect with Hawai'i, and the continental United States waterways running north and west connect to CNMI and Asian ports.

In 2002, Guam imported agricultural commodities primarily from Australia, Asia (China, Korea, Hong Kong, Japan, Malaysia, the Philippines, Singapore, Taiwan, and Thailand), the rest of Micronesia (Chuuk, CNMI, Palau, Pohnpei, and Yap), New Zealand, and the United States. Most visitors travel by air from Japan or Korea (WS Diseases PRA 2010). Most arrivals to CNMI in 2002 and Palau in 2007 demonstrated a similar trend. Most visitors to FSM arrived by air from the United States followed by Japan and Europe (WS Diseases PRA 2010). It should be noted that information from 2002 and perhaps from 2007 may well be outdated. More updated information should be considered.

Of particular concern is the introduction of invasive species from China, Korea, Hong Kong, Thailand, Malaysia, and the Philippines. The USDA-APHIS publication *Combined Animal and Plant Health Risk Ratings for Countries*, October 2010, lists each of these in the top 25 countries presenting the highest combined risk for animal and plant diseases and pests (USDA-APHIS-PPQ 2010c). China ranks as the highest risk country, and Thailand is third highest. Countries linked to Guam by trade include Japan (ranked 7th), Republic of South Korea (ranked 15th), and Indonesia (ranked 22nd). (See APHIS-Terrestrial Risk Assessments in Appendix A for more detail.)

International airports are located in the State of Hawai'i and the U.S. territory of Guam, the CNMI islands of Saipan (71% commuter, 18% commercial), Tinian (99% commuter, 1% commercial), and Rota (72% commuter, 27% commercial), the Republic of Palau, the FSM, and the RMI (CPA 2007a, b, c). Commercial air transportation traffic may increase among these islands, evidenced by the scope of improvements underway at airports on Saipan, Tinian, and Rota.

The complete list of invasive species presenting potential biosecurity threats to Hawai'i, Guam and other Micronesian Region islands is far too large for detailed descriptions in this plan. Greater detail on risk species is in the APHIS Terrestrial Risk Assessments (Appendix A). These species could produce significant impacts if introduced to Hawai'i, Guam and other Micronesian Region locations.

Chapter 7, *Recommendations*, recommends enhanced mitigations for Hawai'i, Guam and other Micronesian Region locations based upon risk assessments by PPQ-Center for Plant Health Science and Technology (plants, plant products, and plant pests), VS (livestock, poultry and pets), and WS (wildlife diseases). Recommendations for Terrestrial Vertebrates are in Chapter 11, *Terrestrial Vertebrates Biosecurity Plan*.

3 EXISTING MITIGATION

3.1 INTRODUCTION TO MITIGATION AND PREVENTION STRATEGY

Biosecurity measures prevent and mitigate risks posed by invasive species and incorporate a wide range of preventive activities including public awareness, training, inspection, monitoring, detection, and eradication. Some of these measures may take place before conveyances arrive at the border. Determination of entry status, inspection, and treatment are usually conducted at the border. Postborder activities include control and eradication efforts for introduced species, public awareness programs, agreements with local businesses, and habitat improvement projects.

3.2 ORGANIZATIONS INVOLVED IN PHYTOSANITARY AND SANITARY PROTECTIONS FOR GUAM

Numerous organizations contribute to phytosanitary and general sanitary protections on Hawai'i, Guam and other Micronesian Region locations.

Each organization may have responsibility for a portion of the mitigation processes as described in Table 6-1. The following entities play significant roles in Guam mitigation activities:

Organization	Description
Aquatic Nuisance Species	The Aquatic Nuisance Species Task Force collaborates with the
Task Force	NISC Prevention Committee as the Pathways Work Team in
	support of the NISC Management Plan (NISC 2008).
CEQ	Coordinates federal environmental efforts with agencies and other
	White House offices in the development of environmental policies
	and initiatives (40 CFR §§ 1502.09 and 1502.20)
GCQA	GCQA clears aircraft, passengers, baggage, and cargo at airport and
	maritime ports, both civilian and military. Responsible for border
	inspections and monitoring regulated garbage handling at the
	ports of entry.
GDOA	A Biosecurity Task Force has been approved legislatively to unify
	GCQA and GDOA activities conducted under the direction of USDA-
	APHIS-PPQ and GCQA. Members will be available to respond to of
	invasive species reports.
	Foreign agricultural import inspections are overseen by USDA-
	APHIS-PPQ and GDOA. GDOA also permits the importation of
	certain animal products and live animals including zoo, fur-bearing,
	and other wild animals. GDOA works with the University of Guam,
	USDA-APHIS-WS, and USFWS to manage invasive species. GDOA
	and PPQ identify confiscated agricultural products, hold animals in
	quarantine, and prevent illegal imports.
	A Biosecurity Task Force has been approved legislatively to help
	coordinate GCQA and GDOA activities conducted in cooperation
	with USDA-APHIS-PPQ. Members will be available to respond to invasive species reports and incursions.
	Foreign agricultural import inspections are overseen by USDA-
	APHIS-PPQ while domestic imports are under the jurisdiction of
	GDOA's Biosecurity Division. GDOA also permits the importation of

Table 6-1: Biosecurity Organizations

Organization	Description
	certain animal products and live animals including zoo, fur-bearing,
	and other wild animals. GDOA works with the University of Guam,
	USDA-APHIS-WS, and USFWS to manage invasive species. GDOA
	and PPQ identify confiscated agricultural products, hold animals in
	quarantine, and prevent illegal imports.
GDAWR	A division of the GDOA, GDAWR identifies confiscated aquatic,
	marine, and wildlife products, holds animals in quarantine, and
	helps prevent illegal imports of such items.
Guam Invasive Species	Aligned with the Western Micronesia Regional Invasive Species
Council	Council, provides guidance when invasive species are detected,
	liaises to coordinate activities of Guam government agencies.
Guam Invasive Species	Provides specialists to identify invasive species and determine
Advisory Committee	distribution, identifies mitigation options, prepares cost/benefit
	analysis for mitigation options, and recommends emergency
	response actions to Guam Invasive Species Council.
JGPO	Serves as the NEPA proponent of proposed actions. The JGPO
	coordinates federal agencies having either jurisdiction over or
	technical expertise for certain components of proposed actions or
	a potentially affected resource.
NISC	The NISC Prevention Committee and Aquatic Nuisance Species
	Task Force collaborate as the Pathways Work Team in support of
	the NISC Management Plan (NISC 2008).
Quarantine Policy, Analysis	An APHIS-PPQ program unit providing assistance on regulatory
and Support (QPAS)	issues related to port inspection requirements and quarantine
	events. QPAS works closely with the PPQ Veterinary Regulatory
	Support (VRS) unit, which is dedicated to performing the same
	functions for animal products and by-products and regulated
	garbage.
University of Guam	The University of Guam conducts research and survey activities on
	invasive species, including plant disease and botanical
	identification in collaboration with GDOA and USDA-APHIS–PPQ.
USDA-APHIS-PPQ	PPQ oversees foreign agricultural import inspections as well as
	regulated garbage handling activities and handles invasive species
	events. PPQ Plant Inspection Station identifies plant products and
	plant pests seized in port inspections.
	Conducts all BTS canine inspections, undertakes extensive BTS
USDA-APHIS-WS	management efforts (trapping, fence line searches, and rapid
	response) and provides public outreach.
USFWS	Enforces international trade regulations on exotic birds and other
	wildlife. Any importers or exporters of wildlife must obtain a
	license from USFWS. USFWS designates the Agana, Guam port for
	importing certain kinds of wildlife (including animal parts and
	products with a Guam final destination).

Organization	Description
Organization USGS BTS Rapid Response Team	USGS has a coordination office in the region which supports management agencies and NGOs involved in invasive species throughout all the jurisdictions covered by the MBP as well as the US Mainland. Support includes training courses for ED and RR, capacity building activities, community outreach, and coordinating ED and RR actions throughout the region. The RRT is manned by team members from all jurisdictions covered by the MBP as well as the US Mainland. Team members generally work for local, territorial, state, federal and private agencies and groups and in exchange for training are available to support field actions throughout Micronesia and Hawai'i as needed. The coordination office works with the governments throughout the region and supports their request for assistance. The USGS response coordination office also mans a 24/7 regional alien snake reporting
	hotline (671-777-HISS). The USGS response coordination office also supports other biosecurity and invasive species issues within the region when feasible, including servicing as a clearing house for information, facilitating linkages between locations, agencies, and experts and assist when possible with other taxa (other than snakes) response efforts.USGS has a BTS rapid response team capability on Guam. As of March 2013 the USGS coordination office has been vacant but capacity within the region for ED and RR still exists.
U.S. Marines	Relocation of force to Guam and training on Tinian.
U.S. Navy/NAVFACPAC U.S. Transportation Command	Relocation of force to Guam. Oversees the movement of military personnel and equipment. The U.S. Air Force Air Mobility Command supports strategic and tactical military operations by airlifting personnel and cargo. Military cargo not consigned to commercial carriers would be transported by Air Mobility Command aircraft.
Veterinary Regulatory Support (VRS)	An APHIS-PPQ program unit providing assistance on regulatory issues related to port inspection requirements and quarantine events related to animal diseases. PPQ, Agricultural Quarantine Inspection (PPQ-VRS-AQI) provides regional support for animal product/by-product import inspections as well as regulated garbage handling activities
VS/National Center for Import and Export Technical Trade Services Staff	A program unit within APHIS-VS which is responsible for the import regulations and policy with respect to live animals and animal products. Provides import permits for imported and transiting commodities.

3.3 PROCEDURES

3.3.1 Safeguarding Standard Operating Procedures

Government agencies with safeguarding authority have developed SOPs for protecting pathways, ports, and mainland areas within the Micronesia Region and for mitigating the accidental or intentional introduction of infective or invasive species. SOPs for Guam and CMNI, developed in harmony with U.S. and international standards, are for monitoring, surveillance, and rapid response functions for plant pests. ERPs exist for all jurisdictions covered by the MBP (except Guam) for alien snake incursions.

These were created by each jurisdiction in coordination rapid response team coordination office (Stanford, personal communication). The FSM, RMI, and Palau all have ERPs for bird flu which SPC helped develop. Yap has an ERP for coconut rhinoceros beetles which was developed by RISC and their technical supporters. Other ERPs which generally include SOP language may also exist for other organisms and/or situations through the region and the state of Hawai'i.

3.3.2 Port Infrastructure

Biosecurity planners evaluate the types of infrastructure required to monitor pathways so resources are available to detect and mitigate the introduction of plant and animal health risks on arrival. These facilities include having sufficient equipment and personnel at all ports and designated cargo handling stations during surge conditions as anticipatedfor the military relocation to Guam. While Guam has the best-equipped airport and maritime port locations in the Micronesia Region, certain deficiencies in the ports' infrastructure require the following improvements:

- Port staging areas
- X-ray equipment, detector dogs, and other inspection resources
- On-site decontamination/treatment areas
- On-site quarantine facilities
- Dedicated inspection facilities within the port environs
- Barriers to separate potentially invasive from native species
- Regulated garbage disposal equipment/facilities
- Information technology and necessary equipment

3.3.3 Port Operations (inspection, permit/certificate enforcement, and treatment)

Essential biosecurity components are capabilities for inspection, enforcement of regulatory requirements, and operable equipment and materials. In conjunction with their own policies and procedures, Guam and CNMI authorities utilize procedures from the APHIS MAC and individual animal product and plant port of entry manuals (USDA-APHIS-PPQ 2013). USDA-APHIS-WS is responsible for BTS inspections upon port departure (export) from Guam. It should be clearly understood that BTS inspections conducted by USDA on Guam for departing cargo and planes are not required by law but rather are conducted on a volunteer basis. Additionally, it should also be clear that these inspections are conducted only for BTS and are only conducted on Guam (no other jurisdiction has this type of program and the volunteer departure program on Guam is only for BTS detection, no other organisms are specifically searched for). Shipments from other areas of Micronesia are inspected upon arrival according to local regulations and policies. GDOA issues import permits for various commodities including eggs for consumption, live animals, and various plant materials.

3.3.4 Interdiction Procedures

3.3.4.1 Guam

GCQA clears aircraft, passengers, and cargo at the airport, seaport, and mail facility. There are approximately 120 GCQA inspectors stationed at these locations (based on 2009 figures). There are currently four trained agriculture detector dogs stationed on Guam primarily for air passenger clearance. The airport has three shifts for clearing international flights.

USDA-APHIS-PPQ and GDOA oversee propagative plant inspections at the Plant Inspection Station. The University of Guam (UOG), GDOA, USDA-APHIS-WS, and USFWS are tasked with handling invasive species issues.

A Biosecurity Task Force has been legislated, coordinating GCQA and GDOA activities in cooperation with USDA-APHIS-PPQ. Members would be available to respond to invasive species reports and incursions. Guam also has the Guam Invasive Species Council, which includes the Guam Invasive Species Advisory Committee to provide it with scientific recommendations. USDA-APHIS-WS has an active BTS trapping, hand capture, and dog detection program on Guam available at all times.

GDAWR and the GDOA Biosecurity Division identify confiscated products and pests, hold animals in quarantine, and prevent illegal imports. Any importer or exporter of wildlife must obtain a license from USFWS and in some instances a permit from USDA-APHIS.

All pet dogs and cats arriving at Guam are subject to local quarantine requirements. The quarantine period is 120 days post-arrival for domestic dogs and cats (reduced to 30 days or less than 5 days if certain provisions are made for dogs, cats, and other carnivores).

Importation of zoo, fur-bearing, and other wild animals requires a permit in advance from the Guam Director of Agriculture. USFWS has designated Agana, Guam, as a special port for importing certain wildlife (including animal parts and products with a Guam final destination).

BTS presents a unique biosecurity circumstance, especially to Guam and CNMI (Saipan, Tinian, Rota), due to the military impact on these islands. Accidental transport of BTS from Guam is also a significant concern to all of Guam's trade partners, which include the islands of the CNMI, the U.S. State of Hawai'i, the Republic of Palau, The Republic of the Marshall Islands, and the Federated States of Micronesia including the four states: Chuuk, Kosrae, Pohnpei, and Yap. Whereas most customs and quarantine inspections occur upon arrival and importation of goods, BTS inspections take place upon departure and export of goods, cargoes (e.g., vehicles, military field gear) and aircraft (i.e., military, commercial, private) as well as in staging areas. For most purposes, these pre-departure inspections are voluntary in nature.

3.3.4.2 Commonwealth of the Northern Mariana Islands

The CNMI is funded through the Office of Insular Affairs to conduct BTS interdiction work in Saipan, Rota, and Tinian. BTS interdiction efforts on Guam are conducted by USDA-WS. These inspections are a critical step in preventing off-island dispersal of BTS. Work done at the receiving ports in the CNMI or elsewhere is typically a second-line of defense but is considered equally important and in fact at times primary inspections are only conducted at receiver ports for items which miss the voluntary inspections conducted on Guam by USDA-WS.

3.3.4.3 Saipan

Airport operations are 7 days a week and run from 0300 hours to 2200 hours. On October 1, 2011, austerity measures (32-hour work week) were implemented resulting in an inspection rate of 40%, which is well below the 90% measure of effectiveness. Also, overtime was not authorized. As of mid-April 2012, the BTS program has been given approval to work up to 40 hours and limited overtime on a weekly basis to provide the program with the flexibility to cover most arrivals (about 70%); however, most flights are done visually instead of with canines. A new canine handler is awaiting Airport Operations Area certification and can then start clearing arrivals at Saipan International Airport, which may further boost inspection percentages.

About 46 BTS traps are currently deployed at the airport with an additional 40 at the seaport. The CNMI has an on-going public relations campaign "28-SNAKE, Don't give snakes a break" to raise awareness of the BTS threat and includes a central reporting system for snake sightings. Saipan currently has five employees working on BTS intervention, including one canine trainer; three canine handlers (one undergoing training, with previous canine handling experience with USDA-WS in Guam); and one trapper with no canine experience. The intent is to have this person trained as a handler.

3.3.4.4 Rota

Inspections for BTS are currently conducted by a single individual who has been trained for visual inspections, trap lining, and early detection and rapid response capacities. This individual has a canine to assist with BTS inspection work.CNMI Quarantine officers also may assist at times with the clearance of arrivals from Guam for BTS, but it is not their priority.

3.3.4.5 Tinian

Inspections for BTS are currently conducted by a single individual who has been trained for visual inspections, trap lining, and early detection and rapid response capacities. This individual has a canine to assist with BTS inspection work. Tinian has a BTS quarantine area at the seaport where suspect cargo can be held until appropriately inspected. The BTS inspector is stationed at the seaport. Aircraft Inspection

GCQA officers collaborating with USDA-APHIS to enforce federal animal and plant health regulations have the authority to board all military aircraft and maritime vessels. USDA-APHIS provides guidance, information, and training to DoD for pre-clearance inspections. However, because GCQA has not authorized the DoD to conduct inspections on its behalf, pre-cleared DoD shipments are still subject to routine inspection upon arrival. The USDA-PPQ MAC contains information on the inspection of aircraft and maritime vessels for plant and animal health concerns by APHIS collaborators (USDA-APHIS-PPQ 2013). Military regulations (OPNAVINST 6210.2 06) designed to prevent the introduction and spread of

Chapter 3: Existing Mitigation

disease agents (human, animal, and plant), arthropod vectors, and pests of health or agricultural importance comply with regulations of the U.S. Departments of Health and Human Services, Agriculture, Treasury, DHS, Interior, and Commerce (OPNAVINST 6210.1; OPNAVINST 6210.2).

Current biosecurity inspections are the same for military and commercial aircraft upon arrival. Military aircraft are subject to agricultural quarantine inspections for animal and plant pests as well as invasive species, but are exempt from customs regulatory enforcement; however, passengers, cargo, and equipment are subject to both. Military aircraft departing Andersen AFB typically undergo canine inspection by APHIS-WS personnel for BTS to "the maximum extent possible," with some exceptions for medical emergency missions (U.S. Navy 2005a; b). Since inspections of any aircraft departing Guam, commercial or military, are primarily to detect BTS (BTSCC 1996; U.S. Air Force 2007), other species not specifically targeted may be missed or overlooked. Arriving aircraft, military or commercial, are not usually inspected by APHIS-WS or GCQA for terrestrial vertebrates but are subject to inspections for other agricultural purposes.

APHIS-WS inspects the exteriors of planes that are not "quick turns" (on the ground for less than 3 hours) using both canine teams and visual inspections by personnel. Cargo contents are inspected generally within 2 hours of loading. Contents vary, and chartered planes not on regular commercial flight schedules require much more ongoing inspection coordination. APHIS-WS and GCQA very rarely inspects planes internally for BTS or for animal and plant health concerns. If a plane is down for extended service and its hatches, doors, or exterior compartments are open for extended periods, an internal inspection for BTS may be done. Military aircraft are exempt from inspection if the process could jeopardize national security.

3.3.5 Maritime Vessel Inspection

For maritime transportation, CFR Title 7 regulates articles from Hawai'i and the territories, Title 9 regulates movement of animals and animal parts, and Title 42 governs public health. Title 7 regulates plants and plant products (Subtitle B, Volume 5, Chapter 3, Parts 318.13-9 and 330.111) and requires notification to inspectors prior to ship departures or arrivals on Guam. Title 9 (Volume 1, Chapter 1, Subchapter D, Part 93) permits inspection of any ship from foreign locations without a warrant to determine whether it carries any animal or animal part subject to safeguard or disposal to prevent the spread of disease. Title 9 (Volume 1, Chapter 1, Subchapter D, Part 95) requires disinfection of ships transporting restricted items not in leak-proof containers.

Titles 7 and 9 permit the inspection of any ship for agricultural risk of animal diseases, plant pests or diseases, and animal or plant products, including ship infrastructure, stores, cabins, and equipment.

Information in the USDA-APHIS MAC on the inspection of ships details procedures for ship infrastructure, stores, and cargo (USDA-APHIS-PPQ 2013).

Agricultural clearance of commercial ships includes inspection of deck areas, ship stores, and crew quarters and may include cargo. Pets of crew members transported must be quarantined on board.

Hitchhiking pests or animals of agricultural risk must be removed or destroyed. If pests are found on fruits and vegetables in ship stores, the products are either sealed on board while in port or removed for destruction.

U.S. military ships are subject to inspection for agricultural concerns. In the United States, military personnel are trained to assist and expedite in completing ship inspection forms and spot-inspecting ship stores. GCQA and DoD are responsible for developing local policies to maintain these requirements for incoming vessels.

The Armed Forces Pest Management Board published Technical Guide Number 31 (AFPMB 2004) to describe cleaning and inspection procedures for retrograde washdowns.

NAVMED P-5010-8, Naval Manual of Preventative Medicine, Chapter 8, Navy Entomology and Pest Control Technology, covers the use of preventive measures and bait station anticoagulants for rodent control. NAVMED P-5052-26, U.S. Navy Shipboard Pest Control Manual, explains inspection and deratting procedures for ships. MIL-STD-904B guides detection and prevention of pest infestations (MIL-STD-904B).

3.3.6 Passengers and Baggage

Civilian and military passengers and their baggage arriving in Guam are subject to inspection by GCQA regardless of conveyance. Passengers are interviewed upon arrival to determine whether they have prohibited or restricted commodities. Limited time, inadequate inspection facilities, inoperable or absent x-ray equipment, and insufficient staffing levels prevent GCQA from inspecting all incoming passengers and their baggage. Four trained agriculture detector dogs are available, but current resources are far below what is needed to staff air arrivals fully. All arriving passengers are considered "foreign" and subject to the same agricultural restrictions regardless of their travel origins. For example, passengers arriving from Hawai'i undergo the same inspection procedures as those from Japan. Passengers transiting to other countries, including those in the Micronesia Region, are not inspected by GCQA.

3.3.7 Cargo

Container shippers are responsible for keeping containers and loading areas free of vectors, reservoirs of disease and contamination, and invasive pest species during the packing process. This type of shipping is a risk for the transport of insect pests and other wildlife as hitchhikers and in WPM for the cargo.

Air cargo shipments are of particular risk due to the speed of shipping. Fruits and vegetables for consumption, flowers and decorative plants, and propagative plants may present a greater risk in the introduction and establishment of plant pests and diseases.

While the movement of cargo from the United States to Guam is interstate, under CFR Title 7 (Subtitle B, Volume 5, Chapter 3, Parts 318.13-8 and 318.13-10) cargo moving between Guam, CNMI, Hawai'i, and

the continental United States is subject to agricultural inspection for plant pests and diseases. There are no such restrictions on cargo containing animal products moving between Guam, CNMI, Hawai'i, and the continental United States. All cargo originating in foreign countries is subject to inspection by GCQA. Cargo and passengers entering Hawai'i and the continental United States are inspected by DHS-CBP. The GOA authorizes GCQA to inspect cargo from the continental United States.

Parcels shipped through private mail (express courier operations) are regulated and inspected as cargo. GCQA has authority to inspect these packages without a search warrant. Privately shipped mail by commercial express courier operations (except diplomatic parcels) is inspected by GCQA through visual evaluation of the parcel and the declaration label. No x-ray equipment is available at the express courier operations and the inspection area is lacking equipment and lighting.

3.3.7.1 Construction Equipment and Materials

Following inspection, imports of construction equipment contaminated with pests or soil must undergo approved remedial treatment (if available) or re-export is required. The vast majority of problems with construction equipment are contamination with soil that can be washed away in areas designated for approved collection or drainage of the effluent, as into a system that treats sewage. There may be a plan for improvements, including additional inspection of imported construction materials and a military inspection site. On Guam, it is unclear how consistently mitigation measures for timber, sand, and gravel are applied and how well they prevent pest entry. There are no entry requirements for other construction materials.

Safeguarding measures prevent the spread of pests by timber. Saw logs with bark may not enter Guam, and de-barked saw logs and lumber must be inspected for termites and wood-boring insects. Foreign timber must have an import permit detailing required treatment. Other regulations authorizing the GDOA to quarantine, inspect, fumigate, disinfect, destroy, or exclude any commodities infested with pests are found in GARR Title 8-Food and Agriculture, Division 2-Plant Industry, Chapter 10, Importation of Plants and Plant Products.

3.3.7.2 Propagative Material

Guam inspectors employ extensive phytosanitary measures inspecting propagative plant shipments and cut flowers for plant pests and diseases and for import permit violations. Plants imported into CNMI arrive via Guam from California or Hawai'i for entry clearance by PPQ. Because of concerns about smuggling, every large bag or box brought into CNMI by foreign passengers is inspected visually.

Plant material for landscaping on Guam is imported primarily from the U.S., but Thailand, Taiwan, the Philippines, Costa Rica, Ecuador, and Puerto Rico are other sources. All imported propagative plant material, including transshipments to the CNMI, Palau, and FSM, is inspected at the GDOA/USDA Plant Inspection Facility.

GDOA requires treatment prior to shipment of all plants entering Guam from Hawai'i with a hot water or citric acid solution drench and inspection for pests of concern (by GCQA), primarily the coqui frog.

Guam prohibits entry of citrus, coconut, banana, and taro propagative plant materials from specified locations to prevent the introduction of specific pests of concern, and sweet potato planting materials are highly restricted. Importation of certain plants from areas infested with the European Corn Borer, *Ostrinia nubilalis* (Lepidoptera: Pyralidae) is also restricted (GDOA). Parts of this Guam regulation have been superseded by the Federal Plant Protection Act of 2000 (R. Campbell, Personal Communication).

3.3.8 Plant Products

GCQA conducts extensive inspections of incoming fruits and vegetables at several designated facilities on the island. Because these items are for consumption, they are of high priority for clearance. These very large shipments (consisting of many containers) necessary to supply the population of Guam occur very regularly via both air and maritime transport.

The APHIS-PPQ Fruits and Vegetables Import Manual guides PPQ inspectors and cooperators on shipments of fresh fruits and vegetables (USDA-APHIS-PPQ 2010b). Chapter 5 of the APHIS-PPQ Treatment Manual shows the treatment schedule for fruit, nuts, and vegetables (USDA-APHIS-PPQ 2008).

Clearance of fruits and vegetables may be by inspection of both the paperwork and the commodities if indicated. Inspections may be random, routine, or targeted.

Title 7 Part 319 of the CFR governs the importation of fruits and vegetables. All must have an APHIS import permit.

GARR Title 8, Division 2, Chapter 10 governs the importation of plants and plant products (GDOA 1997). Import permits and phytosanitary certificates are required to ship regulated articles into Guam.

3.3.9 Garbage

Garbage has been implicated in various animal disease outbreaks around the world (CRS Report 2001). Regulated garbage is monitored to prevent the movement and dissemination of pests and plant and livestock diseases. Sections in Titles 7 and 9 of the CFR state requirements for the handling and movement of regulated garbage (7 CFR, 9 CFR). Garbage is defined in 7 CFR § 330.400-330.403 and 9 CFR § 94.5 as waste material derived in whole or in part from fruits, vegetables, meats, or other plant or animal material. Any other refuse associated with such materials is also garbage. For purposes of this plan, trash is any waste material not in contact or associated with garbage and unregulated by APHIS for animal and plant disease concerns. Both trash and garbage are subject to EPA and local Micronesian regulations and restrictions (EPA 2013).

APHIS regulates garbage if the conveyance moving it has been outside the U.S. and Canada within the previous 2 years. Garbage on or removed from a means of conveyance is also regulated garbage, if at the time the garbage is on or removed from the means of conveyance, the means of conveyance has moved during the previous 1-year period, either directly or indirectly, to the continental United States from any territory or possession or from Hawai'i, to any territory or possession from any other territory

or possession or from Hawai'i, or to Hawai'i from any territory or possession. These regulations apply to Guam and CMNI. Regulated garbage may not be moved between the continental United States and U.S. territories, U.S. possessions or Hawai'i nor may regulated garbage be imported or discharged in any form into U.S. territorial waters (within 12 nm of the coastline).

Tightly covered, leak-proof containers must store regulated garbage within U.S. territorial waters. Garbage must be stored properly to move it from a conveyance for disposal. Regulated garbage can be moved under the direct supervision of a USDA-APHIS-designated inspector (e.g., GCQA or CMNI quarantine personnel) or by an entity operating under a compliance agreement with APHIS to an approved garbage handling facility. There are seven compliance agreements for regulated garbage handlers in Guam and five in Saipan. Approximately, 680,389 kg (1.5 million pounds) of regulated garbage was destroyed from 1 February 2009 to 1 February 2010 (Brown 2010). Ports without the capability to handle and process regulated garbage may not allow its removal from conveyances.

To mitigate the risk presented by regulated garbage, it must undergo one of three processes: 1) incineration, defined as reducing garbage to ash by burning (with policy exemptions for glass and metal); 2) sterilization, cooking at an internal temperature of 212°F for 30 minutes; or 3) grinding and discharge into an EPA- and APHIS-approved sewage system.

Garbage from commercial and military aircraft must be unloaded at an airport or military base approved to handle it. On Guam, NAVFAC marinas at the Apra Harbor Naval Station and Pacific Environmental Resources Incorporated at Andersen AFB are both approved to handle garbage. Regulated garbage from A.B. Won Pat International Airport is processed at the local aircraft catering company. Saipan International Airport has an incinerator owned and operated by the Commonwealth Ports Authority to handle regulated garbage. Site visits to Guam and Saipan noted multiple deficiencies on the premises of some compliance agreement holders (Jimenez et al. 2009).

Tinian has no functional equipment for the disposal of regulated garbage. The local landfill has been cited for multiple violations by the Saipan Division of Environmental Quality, and the EPA and the military's plan to move garbage generated on Tinian during training operations to Saipan or Guam for disposal until that time when and if a new landfill is complete violates APHIS regulations. Tinian has not repaired the equipment for processing regulated garbage and, according to the Saipan Tribune, the new Tinian landfill will be built within the area leased by the U.S. military (as of 2013 information on this remains vague), but will be closed during construction and training exercises. A transfer station will be built to store garbage generated by civilians during training exercises (Saipan Tribune 2010).

APHIS-PPQ has responsibility for monitoring garbage handling activities of airports, caterers, cleaners, cruise ships, fixed-base operators, hauling/cartage firms, marinas, military facilities, storage facilities, and transfer stations in U.S. locations; however, there are only two PPQ officers for Guam and CNMI. In Guam, GCQA assists with this effort.

The APHIS-PPQ MAC guides handling of regulated garbage. The APHIS-PPQ MAC also instructs inspectors to monitor regulated garbage handling on aircraft and ships in port as well as at land-based facilities

(USDA-APHIS-PPQ 2013). The Quarantine Regulations of the U.S. Navy require garbage handling in compliance with APHIS regulations (OPNAVINST 6210.2).

Other practices related to garbage present additional risks. Garbage not on a conveyance outside of U.S. locales and Canada may be regulated if fed to swine. Some local pigs are fed garbage collected in restaurants and perhaps from boats; however, pig owners are not licensed to feed this type of garbage (Poole 2009). CFR Title 9 § 166.1–166.2 states that only personal household garbage may be fed to pigs and that the farmers must be licensed to feed them other types of garbage.

3.3.10 Mail

Mail is a high-risk pathway for the movement of agricultural commodities and invasive species. GCQA monitors mail and seizes items of phytosanitary concern. Both GCQA and the local postmaster recognize domestic and foreign mail as a pathway for smuggling all types of commodities (Jimenez et al. 2009). Foreign mail may be inspected without a warrant only at the first port of arrival, after which it is considered domestic mail. Approximately 95% of the mail arriving on Guam comes directly from the U.S. or is international mail processed in Hawai'i. All (100%) of the international mail entering Honolulu destined for Guam is inspected by CBP.

The remaining 5% of mail arrives directly from foreign countries, primarily Japan and the Philippines. In 2008, 1.9 million parcels/pieces of mail came through the Guam Post office (Jimenez et al. 2009). Mail arriving in Guam destined to the CNMI is inspected in Guam.

First-class mail sent via the USPS is legally protected under the Fourth Amendment to the U.S. Constitution, making it illegal to delay or open such mail without either a search warrant or permission from the addressee. These protections apply also in Guam and the CNMI. GCQA officers open and inspect the mail, but the postal inspector and the consignee must be present. The postal facility legally may not slow down the flow of domestic mail, which limits the number of packages that can be inspected with the available workforce. The facilities are inadequate, and the x-ray machine is not fully functional (Jimenez et al. 2009). In addition, the present postmaster makes the use of detector dogs inside the postal facility very difficult. Using detector dogs inside the postal facility would facilitate the inspection process and reduce risks.

The USPS allows adult and hatchling (day-old) poultry to be mailed with restrictions. Postal regulations prohibit mailing of hatchlings vaccinated for NDV. Day-old chickens, ducks, emus, geese, guinea fowl, partridges, quail, and turkeys must be delivered to the addressee within 72 hours after hatching. Per USPS regulations, non-poultry birds may not be mailed (USPS 2009). Poultry from Hawai'i are transported on United Airlines as domestic mail (Jimenez et al. 2009).

The Guam Post Office displays educational posters describing prohibited mail items, and while currently not occurring as a common practice, post office clerks are encouraged to ask customers whether outgoing packages contain perishable items. When packages stamped "perishable" arrive on Guam,

GCQA officers inspect them and, when necessary, forward them to the Guam Plant Inspection Station for additional inspections or diagnostic assistance.

Military mail is handled by the MPSA, the single DoD point of contact with the USPS, which is required by military regulation to adhere to USPS rules, federal laws, and various international laws and agreements for movement of military mail. The MPSA also educates military personnel about items prohibited in mailed packages (Ericksen personal communication). Military mail may not be inspected by GCQA.

The USDA APHIS MAC provides direction for inspections at U.S. postal facilities receiving international mail (USDA-APHIS-PPQ 2013).

Information from GCQA and the USPS indicates that the mail flow will increase with the military relocation (Jimenez et al. 2009).

3.3.11 Wood Packing Materials

U.S. regulations and the ISPM No. 15 (ISPM No. 15 2009) require either fumigation with methyl bromide or heat treatment according to specific schedules for all WPM entering the country for use in commerce. Treated WPM must display a specified ISPM No. 15 stamp in a visible location for compliance checks at ports of entry.

These regulations apply to WPM imported from foreign origins into Hawai'i, Guam, and CNMI. Movement of WPM between these same locations is domestic and not subject to these regulations. Because the majority of cargo entering Guam is from domestic locations, this fact represents a potentially significant safeguard gap. FSM, Palau and RMI have no existing regulations to mitigate the pest risk from the importation of WPM. It is likely that a certain percentage of WPM always bypasses mitigation and sometimes live pests are found in properly marked WPM. In these cases for U.S. locations when an issue is detected, APHIS-PPQ determines either that the shipment was treated improperly or that ISPM No. 15 stamps were applied fraudulently, without treatment. Inspections of WPM with its cargo for pests and the required marking have detected wood pests in both stamped and unstamped WPM. There are obvious gaps in this process .

The USDA MAC directs inspectors to check whether regulated WPM is compliant or non-compliant (APHIS MAC). Guidance from the APHIS Miscellaneous and Processed Products Manual on this topic applies to Hawai'i, Guam and the CNMI (USDA-APHIS-PPQ 2012). Inspectors are instructed to look specifically for timber pests, other insects, and unspecified hitchhikers.

3.3.12 Livestock, Poultry, and Non-poultry Birds

For purposes of this terrestrial risk assessment, livestock and poultry are defined per APHIS regulations:

• **Livestock**–Domesticated ruminants (cattle, carabaos, sheep, and goats), domesticated swine (including feral swine), and domesticated equids (horses, mules, and asses).

- **Poultry**–Chickens, doves, ducks, geese, grouse, guinea fowl, partridges, peafowl, pheasants, pigeons, quail, swans, and turkeys, including eggs for hatching (9 CFR § 93.100).
- **Non-poultry birds**—Birds other than those listed above susceptible to communicable poultry diseases or capable of carrying those diseases or their arthropod vectors (9 CFR § 92.1). This definition includes wildlife species.

APHIS regulations (9 CFR § 92) refer to all species of the animal kingdom except humans, including: cattle, sheep, goats, other ruminants, swine, horses, asses, mules, zebras, dogs, poultry, and birds susceptible to communicable livestock and poultry diseases or capable of carrying those diseases or their arthropod vectors. APHIS regulations governing the importation of domesticated livestock, poultry, and non-poultry birds in 9 CFR § 93 pertain to movement of cattle, sheep, goats, pigs, horses, mules, asses, other livestock species, poultry, and other non-poultry birds from foreign countries into any of the 50 U.S. states, the Commonwealth of Puerto Rico, the CNMI, the District of Columbia, and any territories and possessions of the United States. Domesticated livestock for importation into the United States from any part of the world must be shipped directly to an approved port and be quarantined there until negative results to specified tests, depending upon the country of origin, are obtained and the animals are certified by the port veterinarian to be free from clinical evidence of disease. In special cases the APHIS Administrator may designate unapproved ports as quarantine stations. No ports on Guam are approved for importation of livestock, poultry, or non-poultry species; therefore, at this time these species for import to Guam first must enter through ports in the continental United States.

APHIS regulations on the interstate movement of domesticated livestock, poultry, and non-poultry birds in 9 CFR § 71-89 generally prohibit animals, including domesticated livestock, affected with any communicable disease from interstate movement.

In 2002, an amendment to the AWA made the import or interstate commerce of a bird or animal for the purpose of participation in a fighting venture illegal regardless of the law in the destination state, including Guam (APHIS-VS 2003). This amendment does not restrict the possession of poultry or dogs for breeding or as show animals.

GARR import requirements for live animals, organisms, and vectors require any animal found to be clinically affected or recently exposed to any infectious, contagious, and/or communicable disease or infested with ectoparasites to be returned to its point of origin or destroyed (9 GARR 1 § 1100-1113).

3.3.12.1 Livestock

U.S. and Guam territorial regulations impose livestock requirements for horses and other livestock moving interstate or imported into Guam. Horses are subject to specific mitigations to prevent the entry of EIA, EEE, WEE, and VEE viruses (9 CFR § 75 and 9 GARR 1 § 1104).

3.3.12.2 Poultry

Federal regulations restrict importation of live poultry, poultry products, and hatching eggs from regions affected by END or HPAI; several of these regions are Asia-Pacific countries (9 CFR § 93.201, 9 CFR §

Chapter 3: Existing Mitigation

94.6, and 9 § CFR 95.30). Live poultry permitted to enter the United States (except those from Canada) must be inspected, quarantined for 30 days, and tested at a quarantine facility on the U.S. mainland (9 CFR § 93.209). The importation of hatching eggs is restricted from countries affected by END and HPAI, including the Philippines and several other Asia-Pacific countries (9 CFR § 93.201 and 9 CFR § 93.209).

In addition to applicable APHIS regulations, Guam territorial regulations require an entry permit and a health certificate approved by the chief livestock sanitation officer or a state or federal veterinarian as well as serological testing and vaccination for poultry diseases of concern (9 GARR 1 § 1110). Poultry must be identified individually with a numbered leg band with the number indicated on the health certificate. (9 GARR 1 § 1110). Hatching eggs and day-old poultry require only an affidavit from the shipper stating that the flock of origin is free of NDV and has not been exposed to it within 60 days prior to shipment for import. All poultry and hatching eggs must be shipped in new (unused) containers and inspected by the territorial veterinarian or deputy prior to entry into Guam.

3.3.12.3 Non-poultry Birds

Federal regulations state birds not of U.S. origin must be accompanied by an import permit and inspected by USDA personnel at an approved port of entry with avian quarantine facilities. USDA imposes trade restrictions on the importation of live birds from countries affected by HPAI, including certain countries in Africa and Asia (USDA-APHIS 2009a).

Importation of wild or exotic birds into the United States must comply with APHIS and USFWS requirements. Certain exotic birds are protected by the CITES and the WBCA.

All birds entering Guam must be accompanied by an import permit and an official health certificate approved by the chief livestock sanitation officer or a state or federal veterinarian. Birds must be identified individually with a numbered leg band with the number indicated on the health certificate (9 GARR 1 § 1110).

Regulations for the importation of pet birds (all birds except poultry) under 9 GARR §§ 2101-2102 require pet shops and importers to keep a record of each sale made for at least 90 days and to make the record available to the GDOA if a quarantine is placed on the premises by the territorial veterinarian (9 GARR §§ 2101-2102).

Guam has introduced additional quarantine requirements for all birds (poultry and non-poultry) arriving from the continental United States to prevent the introduction of West Nile Virus requiring a 7-day quarantine in an approved facility or veterinary clinic followed by 30 days of isolation in a mosquito-proof cage.

3.3.12.4 Dogs and Cats

Under CDC regulations, 42 CFR § 71.51, dogs imported to the United States, with limited exceptions, must be accompanied by a certificate of rabies vaccination; imported cats are not required to be vaccinated for rabies (42 CFR § 71). The entry of pets from areas affected by screwworms is subject to

APHIS regulations (9 CFR § 93), which require a health certificate stating that the pet was examined and found to be free of screwworm infestation within 5 days of export (USDA 2000; USDA-APHIS 2009b).

The GDOA regulates importation of pets to Guam (5 GCA § 60108). Guam restrictions and prohibitions for the importation of cats and dogs are stricter than federal requirements. Cats and dogs must enter Guam through the A.B. Won Pat International Airport or the Apra Harbor maritime port. Every cat or dog must be accompanied by an entry permit, a health certificate signed by a veterinarian no more than 14 days prior to shipment, and a confirmed quarantine kennel reservation. Dogs must have a rabies vaccination certificate dated between at least 30 days and 1 year prior to shipment and a certificate of immunization against various canine diseases. Cats must have a certificate of immunization for multiple feline diseases. Regulations for the importation of cats and dogs into Guam require animal identification, quarantine procedures, and rabies vaccination and testing prior to arrival.

Title 10 GCA Chapter 34 Article 3 states that animals imported must complete a maximum of 120-day confinement in a commercial quarantine facility. Animals may undergo shorter quarantines under specific testing schemes for rabies and some pets may qualify for the home quarantine option.

Animals originating from Japan, Hong Kong, Oceania, and the continental United States (except for counties on the Mexican border) can be quarantined on Guam. Animals originating elsewhere must be quarantined in Hawai'i prior to entrance into Guam. Cats and dogs originating from rabies-free areas, Hawai'i, New Zealand, Australia, and the United Kingdom, may be exempted.

Import regulations for cats and dogs in 9 GARR 1 § 1109 include additional requirements for cats and dogs from other countries. Cats and dogs that do not comply with regulations may be declared ineligible to enter and remain in the custody of the carriers at a designated inspection area at the port of entry until sent back.

Military regulations for the import of dogs and cats published in the Quarantine Regulations of the Armed Forces (QRAF) comply with federal and state requirements. General requirements for the admission of cats and dogs include the following: 1) all animals arriving in the United States are subject to inspection by a public health or military quarantine officer; 2) animals will require testing and confinement when they appear to be not in good health or when they have been exposed during shipment to a sick or dead animal suspected to have a communicable disease; 3) unsanitary cat and dog containers arriving in the United States must be cleaned and disinfected before the animals can be admitted; and 4) a valid rabies certificate is required for dogs. The military requires dogs to be vaccinated for rabies and inspected at the port under quarantine regulations. All pets belonging to military personnel must meet the requirements for importation into Guam.

One of at least four private veterinary clinics on Guam maintains a quarantine facility for imported cats and dogs. The military has one veterinary clinic and a boarding and quarantine facility at Andersen AFB and another veterinary treatment facility at the Navy base. The Andersen facility maintains 14 canine kennels and six feline quarantine kennels. The Navy will construct a new facility with space for 10 military working dogs, a veterinary examination area, an outdoor dog wash, and four quarantine runs.

In recent years, effective mitigations have drastically reduced the risk of infectious disease in military dogs stationed overseas.

3.3.13 Wildlife

Importers or exporters of wildlife, wildlife parts, or products must obtain a license from USFWS and importers may be required to secure an import permit from APHIS or the CDC and subjected to additional APHIS and CDC regulations depending on the species (9 CFR § 93, 9 CFR § 95, 42 CFR § 71.52-71.56). Guam also requires permits for the import of zoological or menagerie animals, inspection by the territorial veterinarian, and any necessary quarantine conditions.

GCQA must notify the territorial veterinarian of the arrival of live wildlife. GDAWR assists GCQA in identifying confiscated animal products.

Routine activities to monitor the movement of vertebrate wildlife are limited to BTS. APHIS-WS is responsible for surveillance and monitoring.

3.3.14 Military Mitigation

DoD maintains customs and border clearance policies and procedures for wildlife, agricultural and animal products, pets, plants, and plant products. By mandate of the Military Customs Inspection (MCI), all passengers, crew members, accompanied baggage, and equipment boarding any DoD-sponsored ship or aircraft departing an overseas area for the Customs territory of the United States (CTUS) must meet all U.S. entry requirements. All personnel on military aircraft must complete a U.S. Customs Accompanied Baggage Declaration (DD Form 1854), and civilian crew members must complete Customs Form 5129. The MCI program does not extend to Guam because GCQA has not authorized inspections by DoD personnel on its behalf.

A DoD memorandum designates Navy personnel with authority to inspect and to issue ship sanitation certificates for Navy, Army, Military Sealift Command, Coast Guard, and National Oceanic and Atmospheric Administration vessels. This memo requires adherence to standard procedures and policy–IAW Article 39 of the International Health Regulations 2005–certificate (valid for 6 months) (WHO 2005).

AFJI 48-104, Quarantine Regulations of the Armed Forces, incorporates regulations to mitigate the risk of introduction and dissemination of arthropod vectors by movements of vessels, aircraft, and other Armed Forces transport arriving at or leaving U.S. and foreign ports, installations, or other facilities where arthropod vector-borne diseases exist. This requirement is included in the Military Entomology Operational Handbook.

3.3.14.1 *Military Aircraft*

Military aircraft departing Guam should be screened by USDA-APHIS-WS canine inspection teams prior to departure. Military aircraft that arrive at Guam from Asian ports in Japan, China, and Korea should be inspected for insects, mice, birds, and amphibian and reptile species trapped within cabin and cargo compartments or hitchhiking externally in wheel-well compartments.

3.3.14.2 *Vessels*

DoD rodent control on ships to guard or separate gangways from the shore extend to cargo nets and other devices in port and fit connecting lines with rat guards. Cargo found free or treated for rats must be loaded. Ships must be inspected for rats and fleas prior to departure.

3.3.14.3 Military Personnel

The DoD relies on individual military personnel to clean and inspect their clothing and personal property to prevent the introduction of plant pests. Military personnel undergo limited training in biosecurity for agriculture. They are not trained in pest detection and receive no comparable information about the risks of moving plant pests into Guam and around the Micronesia Region. Military personnel are informed about the risks of spreading BTS from Guam. No oversight, compliance checks, or quality control processes are in place to ensure that biosecurity procedures for personnel are effective.

3.3.14.4 *Cargo*

All DoD cargo must be available for inspection by CBP upon entry into the United States except for areas outside CTUS, such as the Micronesia region. GCQA and CMNI Quarantine are responsible for agricultural inspections on behalf of APHIS in their respective territories. DTR 4500.9, Part V includes agricultural cleaning and inspection requirements and indicates that DoD personnel will be assigned as agricultural and customs inspectors for pre-clearance programs (DTR 4500.9). USDA-APHIS provides DoD with guidance, information, and training for pre-clearance inspections. According to the agricultural cleaning and inspection requirements (Part 5, Chapter 505), no cargo may be loaded in a foreign country unless free from plant and animal contamination or pest infestations.

Chapter 511 of DTR 5 states that all cargo entering Guam, regardless of origin, is subject to inspection by GCQA. OPNAVINST 6210.2 authorizes USDA-APHIS-PPQ personnel to inspect cargo to prevent the introduction of plant and animal pests or diseases.

3.3.14.5 WPM

DoD stipulates that all new WPM under DoD contracts or acquired by the DoD must meet ISPM No. 15 requirements. Companies supplying WPM to DoD must comply with a quality control program administered by the American Lumber Standard Committee (ALSC) through an agreement with APHIS auditing for proper treatment and record-keeping practices. However, DoD may use old WPM not compliant with ISPM No. 15. Whether any of this noncompliant WPM is shipped to Guam is not known.

3.3.14.6 Propagative Material

The DoD Personal Property Consignment Instruction Guide Online system, which provides guidance to military and DoD civilian personnel assigned to foreign duty stations, states incorrectly that there are "No restrictions identified" for plant movement into Guam.

3.3.14.7 Mitigation Regulations and Requirements

Table 6-2 presents pertinent regulations for Guam inspections, quarantine, and treatment. Tables 6-3 and 6-4 detail other biosecurity guidance and the military regulations and requirements for biosecurity.

Statute, Regulation or	
Requirement	Description
Animal Health Protection Act (AHPA)	The AHPA purpose is to prevent, detect, control, and eradicate diseases and pests of animals to protect animal health, the health and welfare of the people of the U.S., the economic interests of U.S. livestock and related industries , the U.S. environment , and U.S. interstate and foreign commerce in animals and other articles.
Animal Welfare Act (AWA)	A modification to the AWA, the Animal Fighting Enforcement Act of 2007, made interstate commerce of a bird for the purpose of participation in a fighting venture illegal regardless of the law in the destination state, including Guam.
National Defense Authorization Act, Public Law 110–181, Section 314	Requires prohibition on the transport and spread of BTS via aircraft.
National Environmental Policy Act (NEPA)	NEPA, 42 U.S. C. § 4321 as amended, of 1969.
Non-Indigenous Aquatic Nuisance Prevention and Control Act of 1990	Authorizes a cooperative program to control BTS outside its historic range.
Plant Protection Act (PPA)	The PPA consolidates all or parts of 10 USDA plant health laws into one comprehensive law, including the authority to regulate plants, plant products, certain biological control organisms, noxious weeds, and plant pests.
Title 8 Guam Administrative Rules and Regulations (GARR)	Division 2–Plant Industry, Chapter 10 regulates Food and Agriculture, Importation of Plants and Plant Products.
Title 9 GARR 1997	Division 1, Chapter 1 of the GARR regulates the importation of live animals.
	Section 2 of § 1103 (GARR) states that under no circumstances shall any animal be turned loose at the port and that hogs and sheep may be confined in temporary pens or crates, cattle and horses may be tied, and dogs and cats shall be confined in crates.
	Title 9 GARR, Division 1, Chapter 1, § 1109 requires that all cats and dogs originating from Africa, Asia, or islands of the Pacific Ocean (except Australia, Hawai'i, and New Zealand) have a certificate from the national chief livestock sanitation officer stating that the animals originated in a state, country, or other political subdivision officially declared free of surra, animal African trypanosomiasis, and leishmaniasis.
	Title 9 GARR 1 § 1110 requires all imported birds and hatching eggs to be accompanied by an entry permit and a health certificate approved by the chief livestock sanitation officer or a state or federal veterinarian.

 Table 6-2:
 Biosecurity Regulations and Requirements

Statute, Regulation or	
Requirement	Description
	Subchapters §§ 2101 and 2102 regulate the importation of pet birds (all
	birds except poultry).
Title 10 GDOA 5 GCA §	The GDOA regulates the importation of pets to Guam. Title 10 Guam
60108	Code Annotated Chapter 34 Article 3 states that animals imported must
	complete a maximum of 120-day confinement in a commercial
	quarantine facility.
Wild Bird	Certain exotic birds are protected by the CITES and the WBCA.
Conservation Act	Importation of exotic birds into the U.S. must comply with APHIS and
(WBCA)	USFW requirements.

Other Guidance	Description
Animal Product Manual	Guidelines based upon the regulation governing the importation of
	specific animal products and by-products.
Combined Animal And	USDA-APHIS analysis of relative risks presented from other countries as a
Plant Health Risk Ratings	result of animal and plant diseases inside their borders (CPHST, VS Center
for Countries	for Epidemiology and Animal Health, October 2010).
Fruits and Vegetables	www.aphis.usda.gov/favir/
Import Requirements	
(FAVIR) Online	
Reference	
Manual of Agricultural	The APHIS MAC provides comprehensive guidance for practices required
Clearance	for safeguarding imported products and articles and handling regulated
	garbage. Safeguarding is a preventive action for handling, maintaining, or
	disposing of prohibited or restricted products and articles to maintain
	cargo control and eliminate the risk of plant and animal pest and disease
	dissemination.
	Nursery Stock Restrictions (M319.37–A & B)
USDA-APHIS-PPQ	Guidelines for regulating the importation and interstate movement of
Manuals	specific plants and plant products.

Table 6-4: Military Biosecurity Regulations and Requirements

Regulation or	
Requirement	Description
AFJI 48-104, Quarantine	Incorporates regulations to mitigate the risk of introduction and
Regulations of the Armed	dissemination of arthropod vectors by movement of vessels, aircraft, and
Forces	other Armed Forces transport arriving at or leaving U.S. and foreign ports,
	installations, or other facilities.
AFPMB Tech. No. 31	Delineation of responsibilities for the military meeting USDA-APHIS
(2004).	requirements for internal and external inspections for terrestrial
	vertebrate species, insects, and plant species.
COMNAVMAR INST	Navy instruction for BTS training for military personnel.
5090.10a	
DoD Memorandum	DoD Memorandum designates Navy personnel with authority to inspect
	and to issue ship sanitation certificates (ship sanitation control exemption
	certificate and ship sanitation control certificate) for Navy, Army, Military

Regulation or	
Requirement	Description
	Sealift Command, Coast Guard, and National Oceanic and Atmospheric Administration vessels to adhere to standard procedures and policy–IAW Article 39 of the International Health Regulations (WHO 2005)–certificate (good for 6 months) with section for observed rodent infestations.
DoD SDDC PPCIG 2010 Personal Property Consignment	The DoD Personal Property Consignment Instruction Guide Online system, which provides guidance to military and DoD civilian personnel being assigned to foreign duty stations, states that there are "No restrictions identified" for plant movement into Guam.
Guam and CNMI Military Relocation EIS/OEIS	The Guam and CNMI Military Relocation EIS/OEIS describes military relocation plans, schedules, impacts, and mitigations.
Naval Supplemental Publication Number 486, Volume 1	Naval policy contains information regarding APHIS requirements for foreign garbage.
NAVMED P-5010-8	Naval Manual of Preventative Medicine, Chapter 8, Navy Entomology and Pest Control Technology: Navy procedures for the eradication of animals.
OMNAVMARIANA SINST 5090.10A	Requirements for setting barriers for BTS.
OPNAVINST 6210.2	USDA-APHIS-PPQ personnel may inspect cargo to prevent the introduction of plant and animal pests or diseases.
Quarantine Regulations of the Armed Forces	The Quarantine Regulations of the Armed Forces state that cargo is subject to inspection by a USDA representative to prevent the introduction or spread of animal and plant diseases or pests (DoD 1992). For the purposes of these regulations, Guam is part of the U.S. DoD maintains customs and border clearance policies and procedures for wildlife, agricultural and animal products, pets, plants, plant products, and regulated garbage.
SECNAVINST 6210.2A AFR 161–4, DoD, 1992, Section 9	Outlines procedures for the use of rat guards at ports with known rodent infestations.
Subsistence Manual COMDTINST M4061.3C	Waste Disposal Requirements.

4 **RECOMMENDATIONS**

APHIS risk assessment teams from PPQ-CPHST, VS-Center for Epidemiology and Animal Health, and WS have developed phytosanitary and general sanitary recommendations for enhanced biosecurity necessary to protect Hawai'i and the Micronesia Region during and after the military relocation to Guam and Tinian. Recommendations are based on the specific pest risk assessments of each APHIS team and observed deficiencies in mitigation capabilities.

The primary focus of the MBP is to describe recommendations for additional biosecurity measures for Guam, Hawai'i, CNMI, FSM, RMI,, and Palau. Each of these jurisdictions has reason to be concerned about many of the same challenges related to the introduction of invasive species and the lack of resources for sanitary and phytosanitary protections. In general these islands have limited staffing, funding, infrastructure, and/or capabilities for airport and seaport border inspections; agricultural quarantine inspection programs; plant and animal pest and disease surveillance; control and eradication; and early detection and rapid response programs.

Several biosecurity infrastructure needs are common at each Micronesian location. Adequate x-ray capability for baggage screening and inspection must be improved at each commercial port, either by ensuring operability or adding additional equipment. The CNMI, FSM, RMI, Guam, Hawai'i, and Palau should expand their inspection capabilities for air and sea containers. Permanent operational wash racks for inspection and cleaning of soil-contaminated vehicles and equipment must be constructed and maintained, especially for construction vehicles arriving via water to Guam, Saipan, Tinian, and Rota.

In addition, a Micronesian Region monitoring and surveillance program for the occurrence of foreign animal and plant introduction should be established to improve communications of survey results among all island mitigation programs. Special surveillance programs should be established for plant pests and diseases; exotic fruit flies, Khapra beetle, Rhinoceros beetle, and tropical wood pests should be trapped. All Micronesian Region islands and Hawai'i should improve early detection and rapid response capabilities.

Other biosecurity measures are recommended for specific Micronesian Region islands and Hawai'i, including additional inspectors, legislatively approved user fees, electronic systems for tracking manifests, container scanners, and a training and outreach program (see Appendix A for more detail).

4.1 GENERAL RECOMMENDATIONS: It is worthwhile to note that many of the recommendations within this risk assessment refer directly to Guam but that many of these same concepts can be applied to the other jurisdictions covered by the MBP. Additional recommendations and details will be provided in the SIP.

4.1.1 Infrastructure

4.1.1.1 Funding

Increase funding for regional biosecurity so necessary efforts to prevent, control, and eradicate animal and plant pests and diseases throughout the region are effective. A centralized regional group with

representatives from each country within the Micronesia Region should develop sustainable funding streams for efforts to manage interrelated risks that cross political boundaries. There should be sufficient funds to conduct routine surveillance, implement response plans, and provide outreach and education, in addition to port of entry exclusion activities and training for inspectors.

Ensure sufficient funding for agriculture and wildlife disease and pest exclusion activities by developing legislation to create a user fee structure similar to that employed by the DHS and USDA. Review penalty assessment structure for noncompliance with regulations covering animal and plant health as a source of additional funding. Military presence in the region calls for long-term allocation and ongoing management of biosecurity funds. Current funding for regional biosecurity is distinctly inadequate for the magnitude of the existing and emerging challenges posed by the military relocation to the current exclusion and control systems. In particular, a main challenge to an agency with the allinclusive mission of GCQA is sustainable financial support and subsequent accountability. A reasonable solution would be user fees. User fees are assessed by the government to recover the costs of goods or services. USDA-APHIS levies user fees through statutory authority 7 CFR § 354.3 and 9 CFR § 130. In 2010, GCQA levied a \$6.36 per passenger combined Customs and Agriculture user fee to cover passenger and baggage inspections compared to \$10.50 per passenger fee for international arrivals to the rest of the U.S. (\$5.50 for Customs inspection collected by the CBP and \$5.00 for agricultural inspection services by CBP on behalf of USDA). There is an additional fee for immigration services. User fees are not charged for military passengers or conveyances. User fees cover inspection of commercial aircraft and maritime vessels as well as commercial maritime vessels or aircraft carrying military cargo. If passenger arrival totals remain at current levels, increasing the user fee to the same as that of USDA/CBP would represent an approximate 40% increase in revenues.

Ensure adequate long-term military funding is available for biosecurity efforts. The military must participate in regional biosecurity efforts.

Create community funding sources for local programs to promote environmental awareness and stewardship through local training, education, and eradication efforts

Ensure adequate long-term funding is available for equipment and infrastructure.

4.1.1.2 Staffing and Resources

Ensure sufficient staffing (inspectors, plant health safeguarding specialists, and surveyors) to accomplish all necessary inspection and quarantine activities in the Micronesia Region. Develop a staffing model that addresses all activities for inspection and quarantine. Already insufficient staffing levels will be strained further by the military relocation as the workload at airports, maritime ports, the mail facility, and the Plant Inspection Station increases. Quarantine officers with agriculture expertise should be on duty to clear cargo and conveyances whenever aircraft or maritime vessels arrive. Quarantine officers must be trained adequately in all aspects of their work and should receive periodic refresher training.

Activate the Guam Biosecurity Task Force. The Biosecurity Task Force has been approved by the Guam Legislature as a way to increase effective prevention of the importation of IAS. The source of funding is undetermined. This task force will have a total of 30 officers; 15 from GCQA and 15 from GDOA. The task force, a major step towards increased agriculture quarantine inspections and early detection efforts, should be funded fully for the success of the program.

Establish an MCI-excepted program on Guam. The program would include USDA-APHIS-trained military personnel to augment, conduct, and coordinate with GCQA agricultural inspections of foreign military arrivals. This program would augment and improve the import process to inspect all military maritime vessels in compliance with USDA and Guam statutory regulations and authorities. These MCI personnel could receive instruction from WS to recognize invasive species. The MCI program should be initiated on Saipan and Tinian as well.

Ensure availability of necessary equipment. Equipment necessary for effective safeguarding, hand lenses, microscopes, and computers, etc., must be available to quarantine officers. X-ray machines and other appropriate scanning technology and cleaning equipment must be provided where needed. A sufficient number of cranes must be available for sea cargo container inspections. All equipment must be maintained in working order over the long term. APHIS manuals provide detailed guidance for necessary equipment.

Ensure facilities for incoming passenger and cargo inspection are adequate for necessary inspections.

- Ensure that passengers arriving at A.B. Won Pat International Airport to transit Guam cannot move restricted or prohibited agricultural or wildlife products to other jurisdictions. GCQA personnel should be stationed with DHS, Transportation Security Administration (TSA) personnel for expertise in screening transiting passengers for restricted or prohibited materials or all transiting passengers should be routed through GCQA inspection before they move to the departure area.
- Build physically secure facilities at the Port of Guam with ample warehouse space and equipment and resources required to unload cargo and conduct agricultural inspections to centralize inspection of maritime cargo. Current import practices allow imported maritime shipments to proceed to destination for inspection. There are insufficient areas within the maritime Port of Guam to offload cargo and inspect contents of sea containers. These inspection facilities must have sufficient lighting, inspection tables, and dedicated areas as specified by APHIS–PPQ to detect and identify intercepted pests on foreign cargo, and confirm the integrity of animal product and byproduct shipments. Appropriate facilities will allow agriculture inspectors to increase their skills and abilities in pest detection.
- Maintain secure areas for storage of vehicles and cargo at the air and sea facilities to prevent the dissemination of plant pests and reduce risks of cross contamination of other cargo items. Sterile staging facilities for incoming and outgoing vehicles and other cargo must be maintained at military and commercial locations.

- Build out the foreign inspection area for passenger clearance in the main terminal at Andersen AFB to a sufficient size for physical inspections of passenger baggage. The facility lacks space, lighting, and equipment (e.g., x-ray equipment, tables, and materials for collecting samples) sufficient to enable GCQA to complete all aspects of inspection.
- Ensure there are sufficient inspection facilities for express courier operations at the airport.
- Replace the garbage grinder drainage pipes with pipes sufficient in diameter (minimum of 4 inches) for effective drainage and disposal of ground-regulated materials in the new GCQA cargo inspection facility at the A.B. Won Pat International Airport.

Develop/enhance the tracking system for all cargo with unique identifiers for cargo shipments. Include an electronic system for tracking, identifying, and collecting data from manifests for containerized commercial cargo arrivals to Guam and Saipan to streamline the import process while maintaining biosecurity. This recommendation is especially necessary for cargo that originates in areas affected with significant plant and animal pests and diseases. Implement a data collection system and incorporate it into a centralized, secure system that could be modeled on the one used by CBP. Though all arriving cargo is subject to inspection, selection of containerized cargo is based on the shipping company's paper manifest that itemizes container contents (Merfalen, personal communication). The paper-based system of recording, identifying, and tracking these manifests is vulnerable to missing or lost documentation, unregulated and recurring biosecurity breaches, and omission from integration with electronic tracking. Develop MOUs with other entities to share shipping information across the region.

Ensure an adequate number of canine inspection teams to detect animals, plant materials, plant pests, and animal products and by-products. Teams should be scheduled routinely at airports, maritime ports, and the USPS mail facility for screening baggage, express mail carrier packages, and other cargo or incoming mail.

Establish decontamination sites for cleaning military and civilian equipment. Such sites must be available at all locations where military training exercises will take place and at both military and commercial maritime ports and airports. The importer bears the costs of remedial cleaning. Procedures should meet USDA-APHIS standards for soil-contaminated vehicles and equipment. Wash racks planned for the naval facility are not available at the commercial port. They should have sufficient water supply with high-pressure cleaning capability and lifts or ramps for access to undercarriage areas. Remedial cleaning must include the interior and exterior, engine compartments, and trunk areas with special attention to undercarriage, wheel wells, etc., as sites for soil, plant materials, and invasive species. Decontamination sites should have a quarantine area for storing contaminated equipment prior to cleaning. Precautions must prevent contaminated water from running off into the soil. All wash sites and decontamination systems must be effective. At a minimum follow Technical Guide No. 31, *Armed Forces Pest Management Board, Retrograde Washdowns: Cleaning and Inspection Procedures (AFPMB)*.

4.1.2 Offshore Mitigations

Establish an agricultural pre-clearance program in Okinawa, Japan, for all military equipment and other assets transferred to Guam and throughout Micronesia. The Pacific Command does not participate in any voluntary military agriculture pre-clearance program for containers, retrograde cargo, vehicles, or other assets. USDA-APHIS trains military personnel to conduct pre-clearance inspections. Shipments then would be selected randomly for inspections to monitor program efficacy. Large amounts of military assets will be moved from the closed facilities in Okinawa. Military shipments noncompliant with agriculture regulations or in need of cleaning will be refused entry or required to undergo remedial cleaning for entry requirements, leading to massive bottlenecks at the seaport. The military should support and fund this regional program similar to other Commands.

Include requirements and provisions in military and civilian contracts for the relocation to reduce the risk of introduction of animal and plant pests and diseases. Along with increased containerized cargo and vehicles, there will be substantially increased bulk shipments entering through the Port of Guam for construction and infrastructure upgrades. In addition to U.S.-origin workers and materials, other sources will include China, Japan, Korea, the Philippines, Malaysia, and Indonesia (Guam Contractors Association, personal communication). Provisions should include: 1) contractor-provided education for employees on import requirements (educational materials should include penalties [firing, pay-docking, etc.] for workers violating import regulations and should be developed collaboratively by officials who will have the greatest direct impact from the relocation [DoD, USDA-APHIS, Guam, and CNMI]; 2) contractor compliance with all import requirements [import permits, procedures at port of entry and beyond, etc.]; and 3) company-driven pre-inspection of their own materials for plant pests.

Require weed risk assessment for the importation of exotic plant species. Prohibit the importation of all plant species exotic to and not yet naturalized on Guam unless deemed unlikely to become invasive by a weed risk assessment with exceptions for plants historically imported without becoming invasive.

Require treatment of all WPM according to ISPM No. 15. All domestic and foreign, military and nonmilitary WPM entering the Micronesia Region should be required to comply with ISPM No. 15. Even though these treatments do not fully mitigate pest risk, they help reduce the presence of wood-boring pests.

Require phytosanitary treatment of all imported timber, including timber from domestic locations to mitigate the risk of pest entry on this pathway. Required treatments should be effective in removing pests.

4.1.3 Point-of-entry Activities

Conduct agricultural inspection of arriving conveyances, military and non-military, for plant pests and animal contamination. Inspection must include a thorough search of the exterior and the interior of the conveyance for plant and animal pests and wildlife of concern. GCQA officers must be allowed to inspect military vessels as USDA-APHIS cooperators. Other jurisdictions must also have the ability to inspect U.S. DoD craft that enter their ports.

Minimize pest contamination of containers and WPM by:

- Minimizing outdoor storage
- Sealing storage site surfaces
- Keeping storage sites clean
- Controlling pests around storage sites
- Limiting use of nighttime lighting around storage sites

Treat storage areas with molluscicides or install barriers to prevent mollusks from infesting WPM and shipping containers. Remove weeds and other contaminants from container and WPM storage areas. Storage areas should be hard surface or gravel.

Conduct phytosanitary inspection of WPM. Thoroughly inspect an adequate percentage of all domestic and foreign, military and non-military WPM accompanying agricultural and nonagricultural cargo for pests. WPM must not harbor organisms. SOPs should require consistent inspection methods. All inspections and interceptions should be documented. Pest interceptions should be recorded in an appropriate database to be available for analysis that may contribute to safeguarding improvements and quality control.

Clean containers and conveyances that arrive in the Micronesia Region contaminated with soil or exotic plant pests. Follow all APHIS policies and guidelines as applicable. Evaluate the effectiveness of current cleaning methods, and improve as appropriate.

Conduct phytosanitary inspection for contaminating pests of all incoming construction materials including materials previously treated or cleaned (for recontamination after treatment) and construction material from the United States.

Properly clean all equipment (construction and military) according to APHIS guidelines prior to entry into any part of the Micronesia Region to remove hitchhiker pests and soil contaminations. Equipment must be cleaned before moving within the Micronesia Region (between countries or islands of the same country, and, where appropriate, between areas of the same island).

Adopt a local DoD-GCQA MOU to codify agreements, clarify collaborator roles, and establish protocols and procedures for military vessel and cargo inspections. GCQA must be allowed to monitor military ships to fulfill responsibilities under USDA regulations and authorities agreed upon with USDA-APHIS.

Improve detection methods for rodents and other wildlife on vessels and in cargo. Rodents and other wildlife have been implicated in the transmission of zoonotic diseases. Methods may include trapping, monitoring for signs, etc. Rodent detection methods are not well developed and other wildlife detection methods have not been well documented. NAVMED P-5010-8, the Naval Manual of Preventative Medicine, Chapter 8, Navy Entomology and Pest Control Technology (U.S. Navy BMS 2004) outlines preventive measures for rodent control on ships, including proper sanitation, pier side inspections, rat

Chapter 4: Recommendations

guards, illumination and movement restrictions, glue boards, snap traps, and limitations on vessel access points.

Inspections are constrained by resources to only a portion of air freight conveyance crates and containers. Air cargo conveyance crates and containers tend to be inspected if shipments are labeled as containing agricultural products, have insufficient or improper documentation, or are from a country of concern. Standardized methods similar to the APHIS-PPQ Agriculture Quarantine Inspection Monitoring Program are needed for random container searches regardless of documentation, type of shipment, or country of origin. Allocate funding to increase the number of containerized and crated air cargo shipments to be inspected. Paperwork for air cargo shipments arriving in crates and containers should be automated for more rapid selection of containers to be screened and for new avenues for implementing pre-clearance procedures.

Mandate and enforce regulations for handling palletized cargo. Contamination can occur during the packing, handling, and staging processes prior to arrival as imported cargo or after arrival when staged for loading for inland transport. Optimally, packers should handle and pack cargo items individually, especially those of high risk. Mandate and enforce regulations for palletized cargo, including procedures for labeling, packing, and transport prior to arrival and for eventual staging and loading for inland transport after arrival. Personnel must be trained in identifying high-risk cargo and handling it to reduce contamination. The likelihood of visually detecting species in complexly combined cargo is lower than in cargo with few hiding places, especially for BTS detection by canine inspection teams.

Enhance collaboration between USFWS and GCQA. GCQA and other agencies with port-of-entry inspection responsibilities should work with USFWS to increase the effectiveness of interdiction capabilities and inspections for wildlife and their products at the ports of entry to prevent the introduction of animal and zoonotic diseases.

4.2 CARGO

Agencies responsible for enforcing USDA-APHIS regulations should have access to the APHIS ePermits system for assistance in clearance of restricted agricultural materials. APHIS import permits may be required, in conjunction with local import permits, for various agricultural commodities imported into Guam and CNMI. All officers acting under an MOU with APHIS inspecting for agricultural commodities need access to the ePermits system to validate APHIS import permits presented with incoming shipments.

Inspections are constrained by resources to only a portion of air freight conveyance crates and containers. Air cargo conveyance crates and containers tend to be inspected if shipments are labeled as containing agricultural products, have insufficient or improper documentation, or are from a country of concern. Standardized methods similar to those of the APHIS-PPQ Agriculture Quarantine Inspection Monitoring program are needed for random container searches regardless of documentation, type of shipment, or country of origin. Allocate funding to increase the number of containerized and crated air

cargo shipments to be inspected. Paperwork for air cargo shipments arriving in crates and containers should be automated for more rapid selection of containers to be screened.

Construction and other commercial equipment must be inspected, cleaned, and washed down at the port of entry, and military aircraft and other military vehicles arriving as maritime cargo must be inspected, cleaned, and washed down at a retrograde wash facility before entry. Washdown procedures for military vehicles should target soil, plants, insects, and other wildlife. Tracked vehicles can be cleaned on shore only if they can be reloaded without recontamination of the treads; otherwise they must be cleaned on the ship's well-deck. They should be cleaned to USDA-APHIS standards (USDA-APHIS-PPQ Treatment Manual 2008) prior to shipment from the port of departure. Vehicles may be cleaned at the port of entry provided wastewater soil is collected and drained fully into an approved collection system.

4.2.1 Live Animals

All health certificates and necessary permits should accompany imported livestock, poultry, and other animals. Make sure the animals are subject to health inspection by the territorial veterinarian and quarantined as required.

4.2.2 Animal Products and By-products

Require the use of USDA or GDOA VS import permits or for restricted animal products.

4.2.3 Plant Products

Standardize methods and implement the random inspection of air cargo containers regardless of documentation, type of shipment, and country of origin. Paperwork for air cargo shipments arriving in crates and containers should be automated for more rapid selection of containers to be screened, and for new avenues for implementing pre-clearance procedures.

4.2.4 Propagative Plants

There should be sufficient equipment and supplies at the Plant Inspection Station for the full range of necessary inspections. Processes and equipment should provide for intensive inspections for insect, plant pathogen, foreign weed seed, and invasive plant detection in propagative plant shipments.

4.2.5 Wood Packing Material

Re-export or treat infested or noncompliant WPM. Non-compliant and infested WPM should be treated as regulated garbage; if not re-exported it should be incinerated or sterilized. Chipped WPM may present a pest risk when the chips are re-used or improperly disposed.

4.3 MAIL

Follow a model similar to that established in Hawai'i by utilizing detector dogs for establishing probable cause for inspection of first-class (domestic) USPS packages.

Use appropriate x-ray technology for all foreign-origin mail. Ensure that all x-ray equipment is in working order and operable.

PPQ should work with CBP and the Hawai'i Department of Agriculture for an adequate level of inspection in Hawai'i.

Establish effective working relationships between customs officials, agricultural officials, and USPS personnel in Guam so safeguarding personnel can carry out their responsibilities. Guam safeguarding personnel must have sufficient access to the postal facility to conduct appropriate biosecurity screening at all times. This could be modeled after the USPS policies in Hawai'i. The USPS in Hawai'i granted U.S. Customs officers and canine full access to the facilities to perform all inspection activities while international mail is being processed or is in the facility. While domestic mail is being processed or is in the facility in Hawai'i, USDA PPQ officers and canine have full access to the mail to perform all inspection activities.

Develop secure procedures for opening international mail without customer witnesses.

Record and analyze data on pest interceptions in mail. Analysis should improve targeting of phytosanitary and general sanitary hazards.

4.4 REGULATED GARBAGE

Consider construction of a waste-to-energy facility on Guam. The current landfill is not EPA-compliant. The future landfill will have only an estimated 30-year capacity with the increased military presence (Cruz 2010). A waste-to-energy facility will incinerate garbage, reduce the need for landfills, reduce the exposure of the environment to agriculture diseases and pests, and provide electricity to a significant number of households. Such a facility would serve as back-up processor of regulated garbage if other equipment is inoperable.

Appropriate disposal mechanisms should be in place before training on Tinian and other locations begins. Each location should have mechanisms to dispose of garbage generated on-island as well as regulated garbage from other locations. The Tinian incinerator should be repaired ASAP since periodic DoD training has already started there. The incinerator owned by the Tinian government is currently inoperable, the overfilled local dump was ordered closed previously, and the military is not authorized to use facilities approved by EPA. Transporting garbage generated during DoD training events violate APHIS regulations over movement of regulated garbage between U.S. possessions (9 CFR § 94.5, 7 CFR § 330.400-403).

DoD should consult with PPQ or local governments so they institute appropriate mitigations for handling regulated garbage in compliance with APHIS and local regulations. Collaboration with appropriate officials of Tinian or of any U.S.-affiliated country should ensure that proper (land-filled, sterilized, or incinerated) on-island disposal can be achieved. Military activities are currently not compliant with appropriate measures for handling regulated garbage. Some of the known issues which need to be addressed include:

- The use of sterilizing equipment without automatic temperature/time recording devices.
- Failing to use appropriate containers to move regulated garbage.
- Authorizing dumping of pulped-food waste within 12 nm of the coast of Guam and other U.S. territories and affiliates.
- Planning to move garbage generated during training on Tinian to Guam or Saipan.

begins.

Unannounced monitoring of APHIS-regulated garbage compliance agreement holders should be conducted at least quarterly. Appropriate agency representatives must be trained to conduct enforcement visits to compliance agreement holders to monitor whether they follow required procedures.

Include specific information in the Port Authority of Guam Master Port Plan to address equipment and other resources needed to handle regulated international garbage properly. There is nothing in the Guam Master Port Plan addressing resources and equipment required to handle regulated international garbage.

Enforce current swine health protection regulations requiring cooking of certain types of food waste (heating to an internal temperature of 212°F for 30 minutes) before feeding to pigs. The proper cooking of food waste will prevent the dissemination of foreign animal diseases of concern (9 CFR § 166).

Consider all garbage within the passenger sterile area for incoming and transiting passengers at the A.B. Won Pat International Airport to be regulated garbage. Food, food materials, and other prohibited and restricted agricultural and wildlife materials discarded in sterile area receptacles and bathrooms are handled as routine trash. These materials go to the local dump without mitigation and can present a significant risk with increased numbers of temporary workers on Guam. This garbage should be removed and processed under USDA compliance agreements.

4.5 EXPORT

Preferentially load conveyances in a way that minimizes pest entry whenever possible. For example, avoid night-time loading because the lights attract insects. Workers should be trained in and cognizant of pest conditions at all times.

Provide a pre-clearance staging area for all military vessels requiring immediate departure from Guam.

Coordinate USDA-APHIS agreements with commercial air cargo shipping agencies to prevent invasive species transportation. Despite high levels of cooperation by most cargo export entities, APHIS-WS still makes regular discoveries of previously unknown cargo handling processes or companies, and there are several private companies on Guam that refuse to provide information on or access to outbound cargo for inspection purposes. Coordinate agreements and procedures with air cargo shipping agencies for

handling cargo, including packing, over-land transport, cargo-staging, palletizing, canine inspection, and final loading.

4.6 REGULATIONS, GUIDELINES, AND COMPLIANCE

Systematically review all guidelines and SOPs of agricultural relevance so they are clear, complete, detailed, and in compliance with appropriate laws and regulations. Develop guidelines or SOPs where lacking.

Put appropriate local and federal regulations in place to carry out biosecurity measures to prevent the introduction of plant and animal pests and diseases. Regulations should support the issuance of penalties and fines to enforce compliance.

Utilize the APHIS-PPQ port manuals as guidance in locations with APHIS cooperators as appropriate. The manuals contain information on port operations and commodity regulatory decision making designed to enhance biosecurity at the ports of entry.

Revise and update all military guidelines and SOPs for compliance with APHIS regulations where appropriate. In some cases, the military uses outdated guidance with inaccurate information. For example, the OPNAVINST 6210.2 lists only the States, District of Columbia, Guam, Puerto Rico, and the U.S. Virgin Islands as the U.S., notably excluding the CNMI and American Samoa (7 CFR § 330.400[a] and 9 CFR § 94.5[a]). The NAVFAC Guam Program Management Office/PSC 15 Jan 2010 *Summary of Navy Pollution Control Discharges Restrictions* authorizes the discharge of garbage containing pulped or comminuted food within 3 to 12 nm of the coasts of Guam and the CNMI. This instruction is accurate in only very specific situations; much of this garbage is regulated by USDA for agricultural issues.

The military should execute an MOU with all Micronesian countries and develop appropriate agricultural disease exclusion and invasive species SOPs for compliance when conducting activities in their respective countries. The U.S. Navy has a Seabee unit stationed in the Republic of Palau. How much this unit will participate, if at all, in the military relocation is unknown. Military officials do not inform Palau quarantine officials when aircraft arrive, leave trash for government officials to destroy, and drop cargo and supplies for Palau construction projects. Equipment is washed on the tarmac without proper drainage facilities.

Develop BMPs for contractors and construction sites. Work with industry to gain support preventing the introduction and spread of exotic plant pests. Implement "clean" practices at construction sites to minimize land disturbance that spreads plant pests.

Adopt a voluntary code of conduct for nurseries, landscaping companies, hotels, and other businesses as appropriate to promote the sale and use of native and noninvasive plants. This code of conduct should encourage businesses:

- To make their staff knowledgeable about invasive plants.
- To inform their customers about invasive plants.

Chapter 4: Recommendations

- To report immediately any likely exotic pest organisms found on their premises.
- To use native or noninvasive plants locally sourced.

Revise the DoD landscape plan by removing plant species with the potential to be invasive in the Micronesia Region or Hawai'i. Request technical support from the University of Guam as appropriate.

4.7 TRAINING

Provide adequate information about the potential adverse consequences of the introduction and establishment of plant and animal pests and diseases and ways to prevent their spread. Provide a list of enterable and prohibited materials. Create awareness of the potential legal consequences of violations. Inform people how they can contribute to exotic species-prevention efforts. Alert the following groups: 1) military personnel and dependents; 2) nonmilitary workforces; 3) tourists; 4) the general public; and 5) private industry.

Provide training to increase inspection and identification expertise. Safeguarding inspectors (both civilian and military) should receive regular adequate training in proper techniques for detecting, collecting, recognizing, and identifying pests. A communication network for continuous sharing of new information is recommended.

Provide specific and detailed guidance to military personnel on how to inspect clothing and personal effects for plant pests.

Enhance training for military personnel and their dependents about phytosanitary and general sanitary regulations and the risks of sending or receiving agricultural and wildlife materials in the mail.

Train inspectors specifically on livestock, wildlife, and poultry diseases and pests.

Train appropriate agency representatives to conduct enforcement visits to APHIS Compliance Agreement holders handling regulated garbage. The number of personnel trained to monitor compliance agreement holders for functional equipment and appropriate procedures in handling regulated garbage is insufficient.

Develop a wildlife reference collection (i.e., taxidermy mounts or computer photo files with APHIS-WS) to aid identification of incoming species. Adequate resources (taxonomic keys, microscopes, etc.) should be available for assistance in taxonomic identifications.

4.8 EDUCATION AND OUTREACH

Develop education and outreach programs to inform the public and the military about the potential harmful effects of animal and plant pests and diseases with emphasis on consequences of smuggling animals and agricultural products. Provide adequate information on ways to prevent the spread of plant and animal pests and diseases. Provide reports and newsletters to educators, journalists, lawmakers, and business and community leaders; develop curricula for local schools; provide lists of

enterable and prohibited materials; place posters in private and public mail facilities; and conduct a preeducation survey of residents and other stakeholders to gauge their understanding of animal and plant pests/diseases introductions/invasions and subsequent impacts. Create awareness of the potential legal consequences of violations. The following groups should be included: 1) military personnel and dependents; 2) nonmilitary workforces; 3) tourists; 4) the general public; and 5) private industry.

Inform temporary workers about the consequences of carrying, mailing, or receiving restricted and prohibited agricultural and wildlife commodities or live organisms by working with contractors and other organizations hiring temporary foreign workers. Coordinate with contractors employing migrant workers and with overseas employment agencies for migrant workers. Communicate the reasons for prohibiting these materials in the Micronesia Region, including the potential loss of business if invasive species are introduced to Guam and other Micronesian Region locations.

Develop voluntary agreements between Guam government officials and pet stores and other businesses in the pet trade industry to curtail smuggling and create safe avenues for import (i.e. no imports or sales of prohibited animals or plant pests).

4.9 MONITORING, SURVEILLANCE, AND ADDITIONAL SAFEGUARDING PRACTICES

Conduct background surveys as soon as possible to establish baselines for plant pests and livestock and wildlife populations and diseases. Initial measures to prevent introduction of livestock, poultry, and wildlife diseases should be implemented with a surveillance and monitoring strategy to determine whether measures perform adequately. These measures then should adjust to improve biosecurity.

Develop a biosecurity surveillance system for improved data collecting, reporting, and information sharing. A paucity of information is available to fully assess risks from intentional and unintentional movements of animal and plant pests and diseases posing significant risks to biosecurity efforts in the Micronesia Region and Hawai'i. A biosecurity surveillance system could serve as an early detection program for plant, animal, and zoonotic pests and pathogens emerging in Pacific Rim countries. Sustained surveillance and record keeping of interceptions will facilitate tweeking biosecurity mechanisms to reduce future incursions ultimately decreasing risks from varying threats and changes in the ways cargo and people are moved in the future.

- A well-documented process of pest and disease prioritization, surveillance, data collection, and record keeping must be followed. The system should include routine surveillance for wildlife, livestock, and poultry diseases and vectors as well as plant pests.
- Specific surveillance methodology should be appropriate for target species, (i.e. modifying sampling programs to account for behavioral differences in diurnal and nocturnal lifestyles).
 Utilize systematic surveillance for plant pests following the model of the Cooperative Agriculture Pest Survey (CAPS), and include both military and civilian properties as appropriate.
- Such a system should improve communications of survey results among all island mitigation programs. The communications plan will allow GCQA and other responsible biosecurity

authorities to react to changing risks posed by travelers and cargo based on countries of embarkation or origin.

Encourage and participate in actions to preserve biodiversity.

Include actions taken by joint agency collaborations like the Micronesia Challenge and the Micronesia Regional Invasive Species Council.

Conduct periodic surveys of ethnic markets, pet stores, and grocery stores to identify and intercept prohibited animals and animal and plant products following the model of the USDA-APHIS-PPQ Smuggling, Interdiction and Trade Compliance program.

4.10 OVERSIGHT

Centralize biosecurity efforts for maximum effectiveness. A central group acting as a liaison can bridge gaps between formal and informal and military and civilian communications. A central group would outline the current network of biosecurity communications in the Micronesia Region; find communication gaps; publish information in appropriate formats for public, private, and military sectors; and issue media and news releases on biosecurity.

Establish a Pest Risk Committee with participants from various agencies and organizations responsible for managing exclusion and control efforts at the ports of entry. This group could function as the operational arm of the larger regional biosecurity group.

4.11 EMERGENCY RESPONSE

Develop a hazard response plan for animal and plant pests with all entities responsible for these activities. Include military and civilian public health authorities for diseases with serious animal health and zoonotic potential.

Improve rapid response capabilities at military and commercial airports on Guam and the CNMI Islands of Saipan, Tinian, and Rota. Rapid response measures prevent establishment of introduced pest species. Rapid response takes place at and within the border at levels ranging from federal to local community involvement. Review the current process for rapid response to border and post-border detections and unconfirmed reports or sightings.

Improve rapid response capabilities at military and commercial airports on Guam and the CNMI Islands of Saipan, Tinian, and Rota.

Conduct practice drills to hone response skills and test communications.

4.12 CONCLUSIONS

The scope of the MBP is to describe mitigation recommendations sufficient to prevent and mitigate risks posed to human health, animal and plant health, economies, and ecologies of the Micronesia Region from the intentional or accidental spread, introduction, or establishment of terrestrial animal and plant

invasive species and diseases as a result of proposed military activities. Guam must be emphasized because the proposed military activities are focused there. Prevention of both the introduction of invasive species to Guam and the transport and spread of BTS from that island are the broad objectives and priority concerns. Guam is a transportation gateway for the rest of the Micronesia Region, facilitating the wide-spread movement of species.

Risks of the introduction of invasive species and diseases to Guam and the Micronesia Region are diverse. Plant propagative material may present phytosanitary risks as either a pathway for introduction of exotic plant pests or as an invasive species. Increased importation of plant propagative material during the military relocation may increase the risk of pests entering the Micronesia Region. The current DoD landscape plan may facilitate the spread of potentially invasive plants. Increases in plant propagative imports as a result of the military relocation will place increased demands on customs staff and infrastructure resources and may allow more pests to enter the Micronesia Region.

The introduction of many of the livestock and poultry diseases considered in this risk assessment could have major consequences to animal and human health throughout the Micronesia Region and farreaching impacts on trade in the rest of the U.S. With the arrival of increased numbers of pet dogs and cats, current resources for inspection and follow-up could be overwhelmed. There is no ongoing surveillance for livestock and poultry disease on Guam; therefore, it is difficult to know what disease agents are already in the region and to detect the introduction of an exotic disease agent. Lack of a diagnostic laboratory in the region also diminishes the ability to detect disease agents. Rapid detection is critical to timely responses to new disease introductions, especially with the highly transmissible exotic diseases considered in this assessment. The potential for importation of zoonoses that pose major public health threats warrants increased surveillance for imported wildlife in the United States and Micronesia.

Safeguarding Guam and the Micronesia Region during the military relocation is challenging with the number of pests continuously approaching their shores. While federal, territorial, and military regulations aim to mitigate effects of the introduction of hazards, the estimated increase in population and goods from the military relocation will strain current capacity for inspection and interdiction of illegal goods, and increase the likelihood of invasive species throughout the region. There is reason to believe that Guam's biosecurity protection systems and resources may be overburdened and underfunded and therefore not sufficient to inspect cargo, passenger baggage, and conveyances appropriately during the military relocation.

The challenges, risks, and costs of long-term control and eradication of an established invasive species could be significant. The most cost-effective approach to protecting natural and agricultural resources on Guam and throughout the Micronesia Region is prevention and early detection.

5 OUTREACH

To reduce the demand on protection program resources, an outreach program should increase awareness of risks from the introduction of invasive species, pests, and plant and animal diseases throughout the Micronesia Region. In support of outreach, a comprehensive training program should be developed to increase awareness of risks and consequences to agriculture, human health and safety, the environment, and the economy from the transport of potentially invasive plant and animal pests, diseases, and species to Guam and the other Micronesian Region islands.

5.1.1 General Outreach Program

The outreach program should include awareness and prevention training in sources, activities and conveyances (pathways). Knowledge of certain high-consequence or high-probability animal and plant types or species is essential to reduce the frequency of personnel, equipment, and cargo transport of infective or invasive species on conveyances within the Micronesia Region.

5.1.2 Strategic Plan

A strategic plan should be developed to set objectives, design components, assign roles, determine costs, and integrate outreach planning with the biosecurity plan leadership.

5.1.3 Target Groups

The outreach program should target the following audiences:

- Military personnel and dependents relocating to the Micronesia Region
- Local government entities
- NGOs
- Guam and other Micronesian Region residents
- Foreign contractors and temporary workers
- Agents of commercial airlines
- Owners of shipping, fishing, and recreational craft
- Local businesses (e.g. pet stores and purveyors of specialty foods)
- Community associations
- Schools and universities
- Visitors to the region

5.1.4 Program Components

All components of the outreach plan should be well-defined, including:

- Publishing a regular schedule of outreach events.
- Scheduling locations or venues for outreach events that are convenient for the target audiences.
- Formalizing a message development process for high-risk species and their pathways.
- Developing information delivery systems for print media (newspapers, periodicals, posters, handouts, etc.), television, radio, and the Internet.
- Developing a mechanism for outreach communications to military personnel.

5.1.5 Measures of Program Efficacy

A method of measurement should gauge the effectiveness of the outreach program. This metric could be determined in many ways specific to outreach program objectives. Each outreach event should keep a record, tracking participating organizations, venues, topics covered, and any lessons learned. This information should be analyzed to re-evaluate and re-target the outreach program content, format, venues, and audience as needed.

Suggestions for general metrics to measure program effectiveness:

- Number of outreach events
- Number of individuals or organizations reached
- Number of individuals or organizations participating in program events
- Number of reports from outreach targets of suspicious animals or plants
- Number of ancillary education or outreach programs developed by governments, businesses, schools, community organizations, and citizens

5.2 ORGANIZATIONS AND ROLES

A planning and coordinating body for each jurisdiction of Micronesia and Hawai'i should be designated to direct and manage outreach activities. Every organization with a stake in the biosecurity of the Micronesia Region and Hawai'i should engage in the outreach planning process. Existing programs should be leveraged wherever feasible. For example, the Office of Economic Adjustment and the Military Integration Management Committee conduct community outreach dialogue sessions on Guam, the CNMI, and other locations to hear citizen concerns. Such organizations could expand their charters to formal outreach and awareness programs using established educational materials. Another good example is that of the regional response team which has been conducting outreach on IAS in all jurisdictions (except Hawai'i) for 10 years. RISC as a regional IAS council for Micronesia should also be involved in this development process.

5.3 FUNDING RESOURCES

In accordance with planning, managing, and reporting outreach activities, a contracting officer and an oversight committee are necessary to develop a source of funding. The primary stakeholders, such as

the U.S. military, Guam, and other Micronesian Region islands, should determine appropriate funding sources for a comprehensive outreach program. Potential increases in current user fees or new fees could be imposed on permitted imports. Legislatively appropriated funds could be utilized for these activities. The justification for this legislation is that outreach efforts would be effective long-term prevention campaigns.

5.4 MICRONESIAN REGION AWARENESS TRAINING AND OUTREACH:

The outreach program should involve biosecurity partners throughout Micronesia. A representative body should coordinate outreach programs among sovereign nations for each of these programs.

A comprehensive and continued information program on identification and potential impacts of invasive plant and animal species in Guam should be developed. The information in this program should target: residents, visitors, military personnel, businesses, governments, and associations throughout the Micronesia Region.

The program should provide information through the distribution of printed materials that show examples of how various released species can become economic, ecologic, or human-health threats. Schools should be target audiences to educate children on the importance of preserving natural ecosystems.

A person or organization should be designated as responsible to the Government of Guam (GovGuam) for developing high-priority outreach messages about invasive species and their pathways. GCQA, GDOA, and the Guam Invasive Species Advisory Committee are candidate organizations.

Topics should be highest-rated risks as determined by probability of introduction and level of impact. Suggested biosecurity topics include:

- Import and export requirements
- Precautions in traveling to Guam and other Micronesian Region islands
- Recognition and reporting of BTS and other invasive species
- Risks from domestic and international mail
- Proper handling and disposal of regulated garbage
- Pre-inspection of cargo for shipment
- Procedures for reporting sudden deaths in wildlife
- Personal sanitary precautions—washing shoes, cleaning vehicle tires, and checking for invasive species and wildlife of concern
- Reports of illegal movement of restricted agricultural commodities or invasive species
- Reports of observed incidents of invasive species on Guam and other Micronesian Region islands

Chapter 5: Outreach

5.5 OUTREACH METHODS

5.5.1 Training

Official sponsors who assist with relocation of military personnel should be designated and trained per regulations on the movement of animal and plant products. Designated sponsors should work with contractors and temporary workers to identify potential introduction pathways and reduce risks of transporting invasive species wherever possible.

5.5.2 Educational Materials

Educational materials for the outreach program could include reports and newsletters to educators, journalists, lawmakers, and business and community leaders; curricula for schools; and a pre-campaign poll of island residents to gauge levels of awareness of species introductions/invasions and subsequent impacts. Educational materials should portray the hazards of the import of illegal animals and plants and their products and by-products. Information should be posted in public locations in USPS mail and express courier facilities to inform customers of the potential economic and environmental impacts of exotic plants and pests.

The education program should focus on the dangers of maintaining populations of invasive species for food or sport with examples of potentially invasive species (e.g., rabbits, banteng, water buffalo, Polynesian rat, spotted turtledove, water frogs, African snails).

5.5.3 Outlets and Media

The following outlets and media should disseminate essential outreach information and answer questions and concerns about the risks of invasive species:

- Meetings in local communities
- Radio and television public service announcements
- Newspaper articles
- Websites (e.g., military, local governments, and federal government) that address restrictions and regulations on movements of animals and plant materials

5.5.4 Monitoring

A response network should be developed for community members to report incidents of illegal sales (independent or retail), illegal releases of plants or animals, and invasive species sightings. Community monitoring efforts should be aligned with those of local governments in a formal monitoring and surveillance plan (see Chapter 9, *Monitoring and Surveillance Plan*) to enhance biosecurity efforts.

5.5.5 Incentives

Incentives to participate in an outreach program should be explored. For example, state or local governments could offer tax incentives or preference points for municipal projects, trade agreements,

Chapter 5: Outreach

or monetary awards. These measures would be codified in public proposals that solicit Micronesian projects, reducing the burden on other funding sources.

Nonprofit organizations and higher-learning institutions promoting outreach programs could receive direct grants. Private industries that initiate an awareness and education program could receive tax advantages or preferential consideration for government contracts. Outreach to trading countries could be on the terms of trading or shipping agreements. Local governments could receive direct grants or reductions in financial obligations to the state government.

6 MONITORING AND SURVEILLANCE

6.1 INTRODUCTION TO MONITORING AND SURVEILLANCE

A Micronesian Region monitoring and surveillance program is important to improve efficacy in detecting the occurrence of foreign animal and zoonotic disease and plant pest introduction on Guam and other Micronesian Region locations. The RA recommends establishment of specific baseline monitoring for each program.

The monitoring plan should select specific locations and conveyances of potentialintroduction of highrisk or high-probability invasive species. A surveillance plan should present methodologies to collect and analyze data leading to action taken to prevent and control the introduction and establishment of invasive species. The plan should describe the strategies, resources, and methodologies that should be developed and applied to manage a monitoring and surveillance program for high-consequence or highprobability risk pathways and species.

USDA-APHIS-PPQ promulgates standards for plant pest and disease monitoring. For current information on survey protocol for specific pests, please consult the USDA-APHIS-PPQ Domestic program manuals at: http://www.aphis.usda.gov/import_export/plants/manuals/domestic/index.shtml.

6.2 OBJECTIVES

Objectives for a Guam and Micronesian Region monitoring and surveillance program include the following:

- Develop a comprehensive biosecurity surveillance system for an improved data collection, reporting, and sharing network.
- Conduct periodical surveys of markets and pet shops to intercept prohibited animals and plants and their products.
- Implement pest survey programs for the early detection of pests from imported fruits and vegetables, WPM, garbage, and construction materials.
- Augment surveillance measures and equipment at military and commercial airport and harbor ports-of-entry.
- Inspect imports randomly (e.g., cargo containers) for plants, plant pests, insects, disease agents, and wildlife.
- Develop a system of routine systematic surveillance for livestock and bird and poultry diseases and vectors.
- Work with the military for access to military sites and activities to monitor for pest conditions.
- Establish standards for surveillance reports and systems to manage surveillance data.

6.3 COMMUNICATIONS SYSTEM

All organizations and offices associated with Guam and Micronesian Region monitoring and surveillance programs should establish a communication system for pest surveys, outreach programs, port inspections, and pest identifications. A SOP should be developed for communication with rapid response teams (Chapter 10, *Rapid Response Plan*). The communications plan should allow PPQ, GCQA, GDOA, and other authorities responsible for inspection and identification to react to changing risks based on countries of origin of arriving travelers.

6.4 MONITORING AND SURVEILLANCE PLAN

6.4.1 Regulations

APHIS and Guam regulations justifying a monitoring and surveillance program include:

- AHPA
- PPA
- NEPA, 42 U.S.C. § 4321 et seq.
- AWA
- WBCA
- GARR Titles 8, 9, and 10
- GDOA, 5 GCA § 60108
- APHIS plant health regulations (7 CFR)
- APHIS animal health regulations (9 CFR)

6.4.2 Scope

The plan objectives should determine the scope of monitoring and surveillance activities. Ideally, a regional monitoring and surveillance program should be integrated closely with each location's biosecurity program. The regional monitoring and surveillance organization should serve as a communication network, rapid response resource, and information source for identifying and reporting potential invasive species incidents.

6.4.3 Organization/Roles and Responsibilities

A coordinating body should be designated to plan and direct all monitoring and surveillance activities on Micronesian Region locations and this body should coordinate closely with similar authorities in Hawai'i (as well as other locations which are linked to Micronesia by trade and/or human transport). Roles and responsibilities for the Micronesian Region monitoring and surveillance program should be identified and described and responsible parties designated according to program expertise. Individuals from across the biosecurity spectrum should participate in the monitoring program. At a minimum, each organization should reach out to the public. RISC, jurisdictional ISC, and a regional ISC would be the most likely components of this regional coordination body. Most jurisdictions already have IS councils which could feed information via their ISC to the RISC which in turn would support and guide the regional ISC who could then serve as the main point of contact with Hawai'i and other locations regarding IAS issues for Micronesia.

6.4.4 Identification of Target Species and Pathways

High-risk species and pathways should be priority targets for monitoring and surveillance. The APHIS Terrestrial Risk Assessments in Appendix A identify these pathways and targets.

6.4.5 Monitoring Methods

Local governments should determine monitoring methods including SOPs, according to the threat and in conjunction with each technical program area such as plant (APHIS-PPQ), agricultural animal (APHIS-VS), and wild animal (APHIS-WS). These methods should be integrated into a comprehensive monitoring program that leverages resources and aligns strategies across risk groups.

6.4.6 Locations/Schedules

Appropriate governmental entities should select high-priority surveillance locations. Monitoring activities should be based on current APHIS risk assessment data and recommendations associated with special-risk military operations and training events.

6.4.7 Resources

Sources for critical funding, personnel, equipment, and materials should be ascertained. Offices to determine resource needs, coordinate resource requests, and manage resource allocation should be established. A monitoring and surveillance coordinating body should take the lead in requesting needed resources.

6.4.8 Reporting

Reporting procedures for detections of invasive species through monitoring or surveillance programs are unique to each program area. See Chapter 10, *Rapid Response Plan*, for details.

6.5 CURRENT APHIS AND GUAM MONITORING AND SURVEILLANCE PROGRAMS

A monitoring and surveillance program should leverage existing programs of this type wherever possible. On Guam and in the CNMI, current ongoing monitoring activities are limited to BTS and plant pests. These programs can serve as foundations for a more extensive and far-reaching monitoring program for Guam and other Micronesian Region locations.

All current monitoring and surveillance programs should be enhanced. At this time, there is no ongoing systematic surveillance of livestock and poultry on Guam, an inadequacy that may hinder early detection of any introduced agricultural hazard.

APHIS-WS conducts the following disease monitoring programs in the United States:

Feral Swine Diseases. The National Wildlife Disease Program (NWDP) operates in management, research, surveillance, emergency response, education, and outreach for feral swine diseases. NWDP considers these animals, weighing up to 181 kg (400 pounds), non-native to the United States and invasive. They can be reservoirs of disease and can be hosts to a number of parasites threatening the U.S. domestic swine economy.

HPAI. Avian influenza is a Type A influenza virus found in some species of waterfowl and shorebirds. A particularly dangerous set of subtypes of this virus, called HPAI, is of particular concern for its potential impact on wild birds, domestic poultry, and human health if introduced into the United States.

Plague. Plague is a disease of concern to human, wildlife, and domestic animal populations within the United States.

Tularemia. Tularemia is a disease of concern to human, wildlife, and domestic animal populations within the United States.

6.6 NATIONAL MONITORING PROGRAMS

No national animal monitoring programs are current on Guam or other Micronesian Region islands. There are several programs that could serve as models for surveillance. The National Animal Health Monitoring System Program Unit conducts studies on health management of U.S. domestic livestock and poultry. Reports are available for aquaculture, beef cow-calf, beef feedlot, dairy, equine, food safety, goat, poultry, sheep, and swine. The National Animal Health Surveillance System is a program for animal health surveillance through ongoing systematic collection, collation, analysis, and interpretation of data and dissemination of information about animal health risks.

If opportunities such as on-island slaughterhouse operations arise, passive surveillance (e.g., sampling animals at slaughter for foreign and domestic animal diseases) should be conducted.

CAPS is a USDA-funded program that operates through cooperative agreements with state agriculture departments and universities. The CAPS program manages a plant pest list derived from a national survey committee through input from regional and state committees with support from leading scientific and regulatory specialists. CAPS uses a scientific system for prioritizing pests of significance to U.S. agriculture and the environment. The Global Pest and Disease Database system contains information for pest risk assessments. CAPS produces federally funded domestic surveys conducted by cooperators from National CAPS for plant pests, biological control agents, and weeds and provides a means of detection, documentation, and rapid dissemination of this information. Survey information is available from the National Agricultural Pest Information System database.

Domestic pest detection and survey activities traditionally have trapped exotic fruit flies and tracked occurrences of imported fire ants, gypsy moths, Japanese beetles, and witchweed. Other activities have been national surveys on various exotic plant pests, diseases, and weeds and some pest detection activities to help meet various export requirements of foreign countries.

The systems, methods, and resources of these programs could be applied to monitoring and surveillance on Micronesian Region islands. The monitoring and surveillance coordinating body should consult with APHIS experts to determine the feasibility and value of including Micronesian Region islands in these programs.

7 RAPID RESPONSE

A rapid response plan describes a formal process recommended for responses to reports of invasive species or animal disease outbreaks on Micronesian Region islands and the state of Hawai'i. This plan should identify authorities, policies, roles, resources, and procedures required for effective management of all plan components. A rapid response plan gives detailed guidance for awareness of potential invasive species and pathways; detection and identification of species or disease; deployment and management of resources; and reports to appropriate APHIS, Guam, and Micronesian Region authorities. The response plan should direct personnel in how to eradicate invasive populations when discovered through port inspection, reported through monitoring or surveillance programs, or established in a new Micronesian Region location.

Each plant or animal program should develop its own rapid response plan based on existing program policies, response structures, and procedures. Chapter 10, sections 10.9, 10.10, and 10.11, present information on emergency management and response processes developed for PPQ, VS, and WS, respectively. The plans, programs, systems, and resources described in these sections are included in this section as models and resources for invasive species emergencies on Micronesian Region islands and the state of Hawai'i.

APHIS has described emergency management structure and process in its Agricultural Health and Homeland Security Emergency Response Integration Plan (Volume 1, January 2007) developed by the APHIS Emergency Management Leadership Council, which provides guidance for rapid response plan development

(http://www.aphis.usda.gov/emergency_response/downloads/APHIS%20Emergency%20Integration%20 plan%20final%202-1-07.pdf).

All Guam and Micronesian Region rapid response organizations and offices should establish a communication system and an SOP for incident reporting and rapid response.

7.1 RAPID RESPONSE OBJECTIVES

The primary objectives of the Micronesian Region Rapid Response Plan include the following.

- Community outreach and education is the most important part of any ED/RR effort. Without community engagement and education there will be nothing to respond to. The local communities are the eyes and need to be the reporters for potential invasive species incursions.
- Develop an emergency response plan or ERP in collaboration with appropriate stakeholders to mitigate, contain, and/or eradicate significant animal or plant pest and disease outbreaks with appropriate coordination. ERPs already exist in all jurisdictions for alien snakes and some jurisdiction have additional ERPs for other species, for example Yap has an ERP for Rhinoceros Beetles. These existing ERPs can be utilized to develop more generic ERPs for each jurisdiction.
- Support local rapid response teams for pest issues (most jurisdictions already have at least some staff which are trained and/or on standby for response actions).

- Improve rapid response capabilities at military and commercial ports on Guam, the CNMI, Hawai'i, Palau, Yap, Chuuk, Kosrae, Pohnpei, and the Marshall Islands.
- Expand the communication network system among responding agencies and groups for detection and reporting of suspected invasive plant, animal, and insect species and diseases of concern.
- Coordinate monitoring and surveillance programs with rapid response capability through community-watch groups and a pest species hotline to report sightings immediately. Most jurisdictions already have hotline such as the Pest hotlines for Guam and Hawai'i, and the BTS hotline for the CNMI. Jurisdictions which do not yet have dedicated hotlines often you a combination of key individual office and cell numbers and general emergency hotlines such as 911 for back-up. Ideally each jurisdiction will eventually have a dedicated pest hotline with trained staff answering, recording information from incoming calls and alerting proper authorities as needed.
- Leverage the BTS Rapid Response Team capability and utilize this existing framework as a partial model for development of truly regional early detection and rapid response capacities. The RRT team, although only a loose affiliation is in some respects regional and in the past has developed outreach programs across the MBP region, supported ERP development for each of the jurisdictions and has been involved in determining the credibility of potential IAS reports and response field actions for more than just BTS.

7.2 REGULATIONS

The development of a rapid response plan is justified in the following regulations:

- AHPA
- PPA
- Public Health Security and Bioterrorism Preparedness and Response Act
- DHS Presidential Directive 5

7.3 INCIDENT COMMAND

The National Incident Management System (NIMS)-Incident Command System (ICS) should be a framework to manage the response needs for single- or multiple-incident emergency situations. Upon evaluation of an incident, the lead program unit will determine if an Incident Commander (IC) is needed to manage it. If established, the IC or the unified command (for multiple-agency response) is responsible for all aspects of the response, including incident objectives and all incident response operations.

The IC includes the command staff and general staff. Command staff positions may include a public information officer, safety officer, and liaison officer as required and assigned by the IC. General staff includes operations, planning, logistics, and finance/administrative responsibility. If requirements for

these responsibilities warrant, they may be established as separate functions under the IC and managed by section chiefs. They may be supported by other functional units.

Personnel should be designated to fill key ICS roles in the rapid response plan:

- IC
- Planning Chief
- Operations Chief
- Logistics Chief
- Administrative/Finance Chief

Responsibilities of the incident command and its general staff:

- Providing response direction
- Coordinating effective communication
- Coordinating resources
- Establishing incident priorities
- Developing incident objectives and approving response strategies
- Assigning objectives to response managers
- Reviewing and approving incident action plans
- Integrating response organizations into the ICS
- Establishing protocols
- Safeguarding worker/public health and safety
- Informing the media

7.4 RESOURCES

Micronesian regional governments and the state of Hawai'i should find funding sources for rapid response. The APHIS Emergency Mobilization Guide, available at:

<u>www.aphis.usda.gov/emergency_response/downloads/APHIS%20Emergency%20Mobilization%20Guide</u> <u>.pdf</u>, facilitates cost-effective, timely coordination of resources needed for successful responses to agricultural health and homeland security emergencies by standard procedures guiding operations.

7.5 EXISTING MICRONESIAN REGION RESPONSE PROGRAMS

Several rapid response programs are in operation on the Micronesian Islands. These programs can be foundations for a comprehensive regional emergency rapid response program network. Examples are listed below.

- A regional response team has been developed for alien snake incursions. This team has trained members in each jurisdiction covered by the MBP. Until recently this team was coordinated by a US federal office on Guam. Currently that office is vacant.
- USDA-APHIS-WS, USGS and DAWR on Guam, CNMI DFW on Saipan, Tinian and Rota, the Hawai'i DOA and DLNR (as well as the various ISCs), Palau Agriculture, FSM Quarantine, Yap Agriculture, Pohnpei Agriculture and EPA, Kosrae Agriculture, and the RMI R&D all have resources for alien snake detection work, albeit no agency nor group has extensive resources and most groups (other than WS and USGS) have general capacity for IAS response work instead of focusing specifically on snakes.

7.6 RAPID RESPONSE TEAM

Rapid response teams should respond to suspected or confirmed introductions of invasive species and to disease outbreaks. Rapid response team members and contact information for specific emergencies depend on whether the emergency is a threat to plant, agricultural, animal, or wild animal populations. Rapid response teams direct the overall response to the emergency.

7.7 DETECTION-ERADICATION TEAM

Detection-eradication teams respond to specific introductions of invasive species and to disease outbreaks. Detection-eradication team members are subject matter experts skilled in identification and eradication procedures for specific plant and animal risks.

7.8 LEAD APHIS PROGRAM UNIT

For each emergency, hypothetically an APHIS program unit could lead the response under established APHIS authorities where they apply. For incidents related to U.S. agriculture, PPQ serves as the lead program unit for plant health incidents (Section 10.9) and VS for animal health incidents (Section 10.10).

The introduction of invasive species and emergent agricultural incidents in U.S. territories and possessions should be reported to the APHIS Emergency Management Response System (EMRS) and APHIS program emergency response managers. Each program has specific reporting requirements in their individual emergency management guidelines (see Sections 10.9, 10.10, and 10.11 and the APHIS website).

In some instances, WS, Animal Care, or Biotechnical Regulatory Services may serve as the lead program unit for incidents in their mission areas (Section 10.11). For example, Biotechnical Regulatory Services responds to incidents involving genetically modified organisms.

For Micronesia which includes both US and non-US jurisdictions, a non-US Federal agency approach to regional response support may be the most appropriate approach.

Additionally agencies such as the USGS have supported development of regional response capacity to IAS and there are numerous groups and agencies already established within the region that have some

capacity in this regard. These varied efforts and groups should all be considered when ultimately determining how best to further regional capacity in regards to early detection and response to IAS.

7.9 PLANT EMERGENCY RESPONSE–PLANT, PROTECTION AND QUARANTINE

The APHIS-PPQ program safeguards U.S. agriculture and natural resources from the introduction, establishment, and spread of plant pests and noxious weeds. PPQ's Emergency and Domestic Programs unit provides national leadership and coordination in plant pest programs and emergency management. As the lead federal agency for plant health emergencies, PPQ cooperates with national and international plant protection organizations; federal, state, and local agencies; Native American tribes; universities; industries, and private entities in developing and implementing scientific frameworks for optimum protection against invasive pests and diseases.

APHIS uses offshore information and pre-clearance programs, port inspections, and extensive domestic surveillance to prevent, detect, and respond to plant health emergencies. The PPQ emergency management framework consists of four key elements: 1) prevention, 2) preparedness, 3) response, and 4) recovery.

Prevention. PPQ works with trading partners and international plant protection organizations to develop and implement offshore pre-clearance, inspection, early detection, and control strategies to prevent the entry of invasive pests and diseases into the United States. PPQ works with the U.S. DHS-CBP and other cooperators to continue the success of agricultural inspection operations at all U.S. ports of entry. PPQ regulates plant imports, effects international safeguards, and operates domestic pest detection programs.

The first line of defense against the entry of harmful plant pests and weeds into the United States and U.S. territories is through the inspection of commodities, conveyances, and passenger baggage by APHIS cooperators at seaports and airports outside of CTUS. PPQ trains these cooperators to detect and identify these pests.

Preparedness. PPQ works with federal, state, tribal, and local governments and with industries to prepare, build, and sustain operational capacity and capability for early detection, timely diagnostics, and effective control strategies against plant health threats.

Response. PPQ works with federal, state, tribal, and local governments and with industries to coordinate actions to contain, control, or eradicate plant pests and diseases. PPQ uses ICS, which helps agencies and entities with a unified strategy for working together in response to plant health emergencies.

Recovery. After an emergency response is complete, PPQ works with federal, state, tribal, and local governments and the private sector to develop and implement systems for long-term stability and protection from the pest or disease that caused the emergency. Recovery includes plant health regulations, eradication, BMPs, and restoration plans.

Table 10-1 identifies key PPQ Offices.

Office	Location
PPQ Emergency and Domestic Programs	Riverdale, Maryland
PPQ Western Region	Fort Collins, Colorado
PPQ Hawai'i State Plant Health Director	Honolulu, Hawai'i
PPQ Port Director	Guam

Table 10-1: Key PPQ Offices and U.S. Plant Health Non-Government Organizations

7.9.1 National Identification Services

APHIS' National Identification Services (NIS) coordinates the identification of plant pests to support USDA's regulatory programs and quarantine actions. NIS collaborates with scientists specializing in plant pest groups, weeds, insects, mites, snails, and plant diseases. These scientists are stationed around the country in federal research laboratories, plant inspection stations, land-grant universities, and natural history museums.

NIS supports the use of alternative diagnostic methods to enhance the speed and precision of the identification process. The Remote Pest Identification Program utilizes digital imaging of suspected pests and transmits them electronically to qualified specialists for identification. The Molecular Diagnostics Laboratory is responsible for biochemical testing services supporting the agency's pest monitoring programs.

7.9.2 National Plant Diagnostic Network

With support from USDA's National Institute of Food and Agriculture, from land-grant universities, federal agencies, state departments of agriculture, and other stakeholders, the National Plant Diagnostic Network (NPDN) is a consortium of plant diagnostic laboratories developing a nationwide network of public agricultural institutions with a cohesive distributive system that quickly detects high-consequence pests and pathogens introduced into agricultural ecosystems, identifies them, and immediately reports them to appropriate responders and decision makers. The NPDN has invested in plant diagnostic laboratory infrastructure and training, developed an extensive network of first detectors through education and outreach, and improved communication among agencies and stakeholders that respond to outbreaks and mitigate them.

Guam is served by the Western Plant Diagnostic Network, a regional member of the NPDN. The network is a consortium of land-grant institutions and state departments of agriculture throughout the western United States and Pacific U.S. territories with services for plant disease diagnosis, plant identification, and insect or pest identification. The Western Plant Diagnostic Network uses a common software interface to process diagnostic requests and to share information among diagnostic laboratories.

7.9.3 APHIS-PPQ Incident Command System

APHIS-PPQ emergency planners have developed the 2004 USDA-APHIS-PPQ Incident Command System Guide for development of an ICS during a plant health emergency. The guide offers the following information:

- Report requirements
- Notification procedures
- Exotic pest identification
- Pest status assessment
- Financial support
- Incident management teams
- Legislative and public affairs

7.9.4 Standards for Plant Health Emergency Management Systems

APHIS-PPQ emergency planners have developed *Standards for Plant Health Emergency Management Systems* to help state and federal plant health officials and state emergency managers determine their needs in mounting successful responses to plant health emergencies. Information includes:

- Emergency plans
- Written agreements
- Authorities and policies
- Plant pest survey, containment, control, and eradication
- Communications
- Training and education
- Funding and resources
- Standards for state plant health emergency management systems

7.9.5 Specific Plant Emergency Programs

APHIS-PPQ emergency planners have specific response programs for multiple plant disease and plant pest emergencies. APHIS-PPQ prepares new pest response guidelines for anticipated arrivals of new pests into the United States and for detected new pests already arrived. These guidelines are for many insect, mollusk, and virus pests that attack crops, wood, grain, nursery stock, and other resources.

Additional information is available at <u>http://www.aphis.usda.gov/plant_health/index.shtml</u>.

7.10 ANIMAL EMERGENCY RESPONSE–VETERINARY SERVICES

APHIS-VS safeguards U.S. poultry and livestock from the introduction, establishment, and spread of foreign animal diseases by regular surveillance of domestic animal herds and flocks and monitoring animal disease outbreaks around the world. APHIS-VS personnel also work with other federal agencies at airports and maritime ports to inspect and approve incoming shipments of animals and animal products.

APHIS-VS is responsible for detecting and responding to animal disease incidents that occur within the United States. The APHIS-VS National Center for Animal Health Emergency Management (NCAHEM) manages the agency's animal health emergency activities. The center develops strategies and policies for effective incident management and helps coordinate incident responses. As liaison to outside emergency management groups, NCAHEM keeps the agency's animal health emergency management policies, strategies, and responses current with national and international standards.

NCAHEM and VS programs are valuable resources in animal disease emergencies from invasive species on Micronesian Region islands.

7.10.1 National Veterinary Stockpile

The National Veterinary Stockpile (NVS) provides the veterinary countermeasures—supplies, equipment, field tests, vaccines, response support services—that states need to respond to large-scale, catastrophic animal disease outbreaks that terrorists or nature may create.

NVS provides USDA-APHIS expertise for responding to animal diseases by:

- Deploying countermeasures against the worst animal diseases: HPAI, FMD, Rift Valley Fever, END, and CSF.
- Helping states plan for, train, and exercise the rapid acquisition, receipt, processing, and distribution of countermeasures during an event.
- Focusing exclusively on NVS and state logistics of disease response.
- Coordinating logistics planning especially for large-scale, catastrophic outbreaks.
- Preparing states to acquire, receive, process, and deliver NVS countermeasures as well as those from other sources rapidly.
- Managing delivery time of countermeasures.

Countermeasures and response capabilities:

- Vaccines as alternatives to destroying animals
- High-speed vaccination equipment
- Personal protective equipment

- Animal handling and depopulation equipment
- Field diagnostic tests for rapid, presumptive identification of disease
- Decontamination supplies to eliminate disease agents
- Emergency transport of supplies, equipment, vaccines, reagents, samples, and trained personnel equipped to support state response

NVS outreach and exercise programs help states, tribes, and territories plan, train, and respond logistically to large-scale disease outbreaks. NVS personnel assist states in developing test exercises conforming to DHS Exercise Evaluation Program guidelines.

Additional Information about the NVS program and resources is available at: <u>http://www.aphis.usda.gov/animal_health/emergency_management/nvs.shtml</u>

Emergency Management Response System

EMRS supports management of animal disease outbreak data with state and tribal partners with a secure, accessible nationwide system for data collection, management, and analysis in a web-based, comprehensive investigation, task, and resource management suite on a universal information platform. Primary EMRS users are federal, state, and tribal veterinary medical officers, animal health officials and technicians, animal disease specialists, and epidemiologists. EMRS provides APHIS-VS and cooperators with a management system for:

- Responses to animal disease outbreaks
- Routine surveillance of foreign animal disease
- Emerging disease incidents
- All hazard animal incidents

Access to EMRS requires registration at <u>EMRS_Registration_Approvers@aphis.usda.gov</u>. EMRS technical assistance is available from the APHIS Technical Assistance Center via phone (877) 944–8457, or E-mail, atac@aphis.usda.gov.

Additional assistance is available from EMRSSupport@aphis.usda.gov.

7.11 ANIMAL EMERGENCY RESPONSE–WS

NWDP does wildlife disease monitoring and surveillance in all regions of the United States. NWDP wildlife disease biologists act as first responders through NWDP's Surveillance and Emergency Response System (SERS). NWDP collaborates with NGOs and officials from other countries to promote development of wildlife disease monitoring programs worldwide.

7.11.1 Surveillance and Emergency Response System

SERS, an essential NWDP component, is the primary emergency response contact point within APHIS-WS. SERS has a cadre of wildlife disease biologists ready to mobilize within 24 to 48 hours of a request. NWDP-SERS biologists have extensive ICS training, medical clearances for personal protective equipment, and experience in emergency response scenario drills. Selections for requested incident response teams depend on the specifics of the request (e.g., immobilization and euthanasia-certified, shooter) and the number of people needed.

SERS will respond to requests for assistance from the following agencies and organizations:

- APHIS-VS
- APHIS Animal Care
- APHIS-PPQ
- Non-APHIS Emergency Support Function (all-hazards event)
- Federal Emergency Management Agency (all-hazards event)

Whether the request for emergency resources comes from within APHIS or from emergency support functions of the national response framework, the SERS national coordinator immediately develops an incident response team of SERS biologists whose skills and training meet the needs of the request. Once the team is formed and dispatched, SERS tracks it for the duration of the emergency response.

8 TERRESTRIAL VERTEBRATE SPECIES³

8.1 EXECUTIVE SUMMARY

This RA is based on the USDA-APHIS-WS Micronesian Region Risk Assessment, provides recommendations for preventing and mitigating regional threats to human health and safety, the economy, and ecology of the Micronesia Region posed by intentional and accidental transport of terrestrial vertebrate invasive species resulting from three actions proposed by the DoD, namely the relocation of Marines from Okinawa, providing visiting aircraft carrier berthing, and establishing an Army AMDTF for Guam and the CNMI. The scope of this plan also covers the Republic of Palau, FSM, and the RMI, including Hawai'i and the continental United States, but focuses on Guam because a majority of proposed actions will occur there, it serves as a regional transport of the BTS is a high priority.

Proposed military actions are expected to significantly increase the flow of transportation throughout the region, thereby increasing the likelihood of introducing species intentionally, both legally and illegally, and unintentionally as hitchhikers, in air and water conveyances, cargo and cargo conveyances, and on people and in their baggage. Biosecurity strategy emphasizes a holistic approach of sterilizing pathways by implementing measures pre-border, at-the-border, and post-border. Prevention is more effective and cheaper than eradication or long-term control of established species, and eradication is more effective and cheaper over time than permanent population control.

Five key issues pertain to all recommendations: funding, coordination and communication, education and training, control methods development, and enforcement (of regulatory drivers). General recommendations serve as a starting point for more formalized, pathway-specific recommendations. Several recommendations focus on preventing the BTS from leaving Guam because resulting impacts extend well beyond Guam's jurisdictional and physical boundaries. Funding issues are weak links for regional biosecurity, crippling law enforcement and inspection processes, decreasing the efficacy of control measures, and preventing new methods from being developed. Education, training, and awareness are key preventative measures in unintentional and intentional pathways. Biosecurity is compromised in military sectors because exemptions are often granted to personnel; deployment can be immediate at any time to any place; military transportation traffic in the region will increase over time; there is overlap between military and civilian/commercial pathways; and the multipurpose and technologically advanced aircraft, vessels, and equipment used by the military pose unique risks. Current agricultural inspections need to target terrestrial vertebrate species, and inspectors require added knowledge, equipment, and facilities for proper screening and reporting; improved detection; and safe handling of such species. Cargo pathways warrant particular attention, as they are most vulnerable to transporting species because of the diversity of goods moved, the wide array of exposure to various handling and packing procedures, and the multiple modes of transport used.

³ This chapter was prepared by USDA-APHIS-WS, compiled by: W.C. Pitt, C.V. Deringer, and J.M. Gaudioso. 6 November 2010.

The number of stowaways detected per inspection, in combination with the huge volume of transported products and expected increases in regional transportation traffic, implies a substantial number of species will go undetected. Regulations and enforcement need to be enacted and implemented to address illegal transport of species, which occurs insidiously, even via legal routes like the pet trade and food imports. Effective regional biosecurity requires a long-term commitment, adequate and sustainable funding, cooperation, and enforcement of regulatory drivers. This plan can be used in its entirety, or as individual pathway- or taxa-based sections for specific action plans.

8.2 INTRODUCTION

The Micronesian Region Biosecurity Plan for terrestrial vertebrate species focuses on threats posed by the intentional and unintentional transport and introduction of terrestrial vertebrate invasive pest species as a result of increased military activities in the region. The scope of this plan covers Guam, the CNMI, the Republic of Palau, the FSM, and the RMI, including Hawai'i and the continental United States.

Military relocation refers to three actions proposed by the DoD, 1) the relocation of Marines from Okinawa, 2) providing visiting aircraft carrier berthing, and 3) establishing an Army AMDTF for Guam and CNMI. The military relocation and post-relocation training and operations are expected to significantly increase the flow of cargo, people, and transportation conveyances into and out of Guam and the CNMI (Helber et al. 2006). The estimated increase of goods and people during and following military relocation increases the likelihood of transporting terrestrial vertebrate invasive pest species throughout the region.

This action plan provides background on biosecurity efforts in the Micronesia Region, reviews potential risks identified in a pathway-based risk assessment, and provides recommendations for developing a comprehensive operational biosecurity strategy to prevent or mitigate risks posed by terrestrial vertebrate invasive pest species. Risk assessment covers unintentional and intentional pathways, with unintentional pathways identified by mechanism of transport and intentional pathways identified by motive for transport. Risks and mitigating recommendations are general and specific, with general information being applicable to all pathways, both military and civilian sectors, and regardless of pest species and transport mode or motive.

We also incorporate applicable information from successful biosecurity strategies currently implemented by governments to safeguard their people, commerce, and environments against marine and terrestrial pest species and diseases. These jurisdictions include New Zealand (NZ MAF 2003), Australia (Australian Government 2009), Galapagos Islands (CDF and WWF 2002), Europe (EEA 2010), the Caribbean (Meissner et al. 2009), British Virgin Islands (Perry et al. 2006), the Pacific (Sherley and Lowe 2000; SPREP 2000), Hawai'i (Kraus and Duffy 2009), Fiji (FQD 2010), and Guam (BTSCC 1996). We also use information from reviews on policy and management at a global scale (SCBD 2001, Meyerson and Reaser 2002; Grotto and Tucker 2006; Reaser et al. 2007; Reaser and Waugh 2007; Hulme et al. 2008, Sheppard 2010) and at local/regional scales for Japan (Takahashi 2009), New Zealand (Pearson 2004; Takahashi 2005; 2006, NZ MAF 2008, 2009), Australia (VPC 2004, 2007a, b), Hawai'i (Beard and Pitt 2005; Kraus and Duffy 2009), and Europe (Pyšek et al. 2010).

8.3 BIOSECURITY STRATEGY FOR THE MICRONESIA REGION

8.3.1 Purpose

The goal is to provide a biosecurity action plan with a strategic approach to minimizing negative impacts to the region's human health and safety, economy, and ecology due to risks associated with the transport and introduction of terrestrial vertebrate species. Objectives are to summarize information on pathway transport and introduction of terrestrial vertebrate species based on the USDA-APHIS-WS Micronesian Region Risk Assessment of proposed DoD activities in the region, and recommend prevention and mitigation measures that safeguard against biosecurity threats.

8.3.2 Scope

The scope of this plan covers the relocation and post-relocation operational phases of military activity in the defined Micronesia Region. Biosecurity measures on Guam are unique in that efforts include screening and inspection of both arriving and departing people, cargo, and conveyances to prevent the transport and spread of the BTS from Guam to other locations. This plan summarizes pathways capable of transporting and introducing terrestrial vertebrate species, with an emphasis on BTS.

Issues and concerns regarding BTS extend well beyond Guam's jurisdictional and physical boundaries. Encounters with BTS outside of Guam (extralimital encounters) have occurred in a variety of place around the globe (Stanford and Rodda 2007). As a hub for commercial and military shipments in the Micronesia Region, transportation activity from Guam greatly increases the probability of BTS transport to new locations such as Saipan, Tinian, and Rota in the CNMI, and Oahu, Hawai'i.

Ecosystems on oceanic islands are particularly vulnerable to pest invasions (Loope et al. 1988), as evidenced by the history of BTS on Guam (Fritts and Leasman-Tanner 2001b).Numerous snake encounters have been reported for the island of Saipan with most of these encounters (but not all) being suggestive of BTS (Stanford, personal communication). The exact number of these encounters that is considered credible varies depending on the criterial one uses to define the term credible but what can be stated is that there have been numerous confirmed BTS captures on Saipan and that the number of credible encounters for Saipan is much higher than for any other island outside of the BTS's native range (other than Guam) (Stanford, personal communication). A variety of search efforts conducted on Saipan during the past 10 years has not confirmed the presence of an incipient BTS population there (Stanford, manuscript in preparation). Further, given that Saipan receives much of its cargo from Guam, and the other Mariana Islands receive most of their cargo from Saipan, BTS infestation of Saipan is possible and would be problematic if it did occur (Stanford and Rodda 2007). Similarly, a BTS infestation on Oahu increases the risk of introduction and spread throughout the main Hawai'ian Islands because of the amount of inter-island cargo traffic that occurs from Oahu (Stanford and Rodda 2007).

This plan allows for some flexibility in accommodating changes to the proposed military relocation, trainings, and operations, depending upon the types of changes proposed, the magnitude of change, and the timeframe for the change to be implemented.

8.3.3 Proposed Military Activity

This section provides a general description of the military relocation and post-relocation activities proposed in the Final EIS (FEIS), July 2010 (U.S. Navy 2010a). Military relocation includes three actions proposed by the DoD, 1) the relocation of Marines from Okinawa, 2) providing visiting aircraft carrier berthing, and 3) establishing an Army AMDTF for Guam and the CNMI.

The proposed relocation of Marines to Guam also includes development and construction of facilities for training and operations that would occur on Tinian. The MIRC FEIS includes training area/facilities on Guam, Rota, Tinian, Saipan, and Farrallon de Medinilla (FDM), and covers training on existing DoD land and on training areas in and around Guam and the CNMI; therefore, overlap exists between the two FEISs in the area of usage of existing DoD by Marine Corps units. The proposed Army AMDTF would be placed on Guam to defend U.S. interests on Guam; its defensive umbrella would ensure that local military assets are protected and remain available to meet their military missions.

All descriptions are based upon the "preferred alternatives" listed in the following documents, and are subject to change pending upon the final ROD:

- FEIS = FEIS/OEIS; Guam and CNMI military relocation; relocating Marines from Okinawa, visiting aircraft carrier berthing, and Army air and missile defense task force, July 2010 (U.S. Navy 2010a)
- IMP = Integrated Military Plan, July 2006 (Helber et al. 2006)
- MIRC = MIRC FEIS/OEIS, July 2010 (U.S. Navy 2010b)
- ROD = August 2010

8.4 MILITARY OPERATIONS, TRAININGS, MISSIONS

8.4.1 Military Relocation

As noted above, the three proposed actions of Guam military relocation include 1) the relocation of Marines from Okinawa, 2) providing visiting aircraft carrier berthing, and 3) establishing an Army AMDTF for Guam and CNMI. Proposed relocation of Marines includes the development, construction, and use of facilities for training and operations on Tinian because not all training can be accommodated on Guam. The concept for Tinian is to provide the next stage in the training progression, which includes development of ranges for tactical use of the basic weapons skills developed on Guam, skills that complement the elements of ground training (U.S. Navy 2010a, Vol. 3, pg. 2-1).

The Guam relocation of Marines includes four military elements:

 Command Element, III (3rd) Marine Expeditionary Force (MEF). III MEF is the Marine Corps' forward-deployed Marine Air-Ground Task Force (MAGTF); it has the ability to deploy rapidly and conduct operations ranging from humanitarian assistance and disaster relief to amphibious assault and high intensity combat. The MAGTF command element consists primarily of headquarters (HQ) and supporting organizations. Collocation and communications connectivity is a primary facility citing requirement. Estimated personnel: 3,046.

- 2. Ground Combat Element (GCE), 3rd Marine Division Units. The GCE has the mission of locating, closing with, and destroying the enemy with fire, maneuver, and close combat. It supports MAGTF expeditionary operations with infantry, armor, artillery, reconnaissance, anti-tank, and other combat arms. It consists of Division HQ and subordinate organizations. Ground combat and combat support organizations require proximity to ranges and training areas as well as traditional base support facilities. Estimated personnel: 1,100.
- 3. Air Combat Element (ACE), 1st Aircraft Wing and subsidiary units. The ACE operates from a variety of sea- and shore-based facilities to support MAGTF expeditionary operations. The focus is to support the MAGTF during assault landings and subsequent operations ashore. The ACE includes the Marine Aircraft Wing HQ, expeditionary, and garrison supporting organizations. Unlike aircraft squadrons, aviation command and general supporting elements can be located close to the airfield and higher commands, and do not necessarily need to be located at the airfield. Estimated personnel: 1,856.
- 4. Logistics Combat Element (LCE), 3rd Marine Logistics Group (MLG). The LCE provides all support functions beyond the capabilities of the GCE and ACE units. Functions include: communications, engineering support, motor transport, medical, supply, maintenance, air delivery, and landing support. The LCE consists of MLG HQ and supporting organizations that provide a variety of direct logistics support to the rest of the MEF. The MLG HQ element would be sited in proximity to Command HQ and other HQs. Indirect and industrial support facilities of the LCE would be located in proximity to support activities and maximize efficiency, with efficient access to roads, ports and airfields. Estimated personnel: 2,550.

With the Marine relocation, training activities would be increased on Guam and in the CNMI to include training in major exercises that involve multiple strike groups and task forces. Major exercises provide multi-service and joint participation in realistic maritime and expeditionary training that replicates the types of events and challenges potentially faced during real-world contingency operations. Major exercises also include providing training to submarine, ship, aircraft, and special warfare forces in mission tactics, techniques, and procedures (U.S. Navy 2010b, Vol. 1, pg. ES-11).

Existing training capabilities on Tinian would be expanded to support company and battalion level live fire ranges; a battalion is a group of 5 companies, approximately 960 individuals. The main components of the proposed action are: 1) development and construction of live-fire training ranges: a platoon (42 Marines) battle course, 2) automated combat pistol range, 3) rifle known distance range, and 4) field firing range. These proposed training components complement the existing ground training practices undertaken at Tinian and in the CNMI as described in the MIRC (U.S. Navy 2010a, Vol. 3, pg. 2-1).

Operational training on Rota includes hostage crisis rescue operations, undercover operations or surveillance, fighting in urban areas, evacuating civilians during a war or natural disaster, preventing terrorist activities, and protecting troops while they are in combat situation. The training on Rota will be held at least twice a month, but frequency may increase depending on the kind of training that may be urgently needed (Todeno 2009).

Relocation activities would include aviation units and aviation support units that require runway and hangar space and maintenance, and supply and administrative facilities. There is also a need for air embarkation operations that are comparable to, compatible with, and co-located with, existing Andersen AFB operations on Guam. Air embarkation operations refer to loading and unloading cargo and passengers to and from aircraft, comparable to a civilian airport terminal (U.S. Navy 2010a, Vol. 2, Ch. 2).

Firing ranges are required for live and inert munitions practice by the Marine Corps, which generates the need for safety buffers called Surface Danger Zones, and special use airspace (SUA) on Guam for certain weapons [note: SUA not applicable to Tinian] (U.S. Navy 2010a, Vol. 3; U.S. Navy 2010a, Vol. 2, Ch. 2). Range Alternative A (preferred FEIS Alternative) would require the realignment of approximately 2.8 km (1.7 miles) of Route 15 to the interior of the existing Andersen South parcel. The total land area, not including submerged lands, is estimated at 441 hectares (1,090 acres) (ROD 2010).

Military Operations in Urban Terrain trains Marine Corps, Army, Air Force, Special Warfare, and Navy Expeditionary Combat Command personnel combat tactics appropriate for a small city environment inhabited by noncombatants but occupied by a hostile force to search out and capture or destroy the hostile force. Primary training area (PRI) is Guam: Andersen AFB South, Finegayan Communication Annex, Barrigada Housing, and Northwest Field. Secondary training area (SEC) is Tinian, Rota, Saipan (U.S. Navy 2010b, Vol. 1, Table 2-8, pg. 2-53). Non-fire maneuver ranges are required for vehicle and foot maneuver training by Marine Corps, including urban warfare training. Urban warfare training is conducted in buildings that simulate a city or town. These buildings would be arranged close together so that Marines can practice entering and maneuvering in tight spaces (U.S. Navy 2010a, Vol. 2, Ch. 2).

Maneuver training areas are used for training Marines in the variety of skills specified in the Infantry Training and Requirements Manual (NAVMC DIR 3500.87), as defined in the Required Capabilities Document. Generally, for company-level (200 Marines) training, a 3,108 hectare (12 square mile) maneuver space is optimal, but this amount of space is not available on Guam. Maneuver training can be conducted in smaller areas depending upon the size of the Marine units and the size and complexity of a training event. Proximity is an important characteristic for efficient-to-use training areas, as cost and difficulty of transportation directly diminish the amount of training that can be accomplished within a given budget (U.S. Navy 2010a, Vol. 9, Appendix M).

Proposed activities call for creating a U.S.-based forward operating port for modern littoral warfare ships, combat logistics force ships, submarines, surface combatants, and high-speed transport vessels by improving U.S. Navy's Naval Base Guam to serve as a forward operational and logistic support hub for a mix of platforms and joint operations (Helber et al. 2006). The development of a Navy Transient Aircraft

Capability on Guam: Polaris Point Preferred Alternative—this alternative would construct a new deepdraft wharf at Polaris Point with shore side infrastructure improvements:

- The existing Outer Apra Harbor Channel would be widened to 183 meters (600 feet) with minor adjustments to channel centerline and navigational aids. There is a sharp southward bend in the existing channel toward Inner Apra Harbor that would require widening to 183 meters (600 feet) and dredging to meet aircraft carrier requirements.
- A new ship turning basin would be established that would require dredging to -15.1 meters (-49.5 feet) Mean Lower Low Water plus 0.6 meters (2 feet) overdraft. The turning basin would be located near the wharf and north of the Inner Apra Harbor entrance channel. The eastern edge of the new wharf would not have the required full 183 meters (600 feet) of distance from the wharf face and care would be necessary to nudge the carrier into position. However, Commander, U.S. Pacific Fleet requirements show that ships can safely navigate the reduced clearance at this site. The aircraft carrier would be assisted by tug boats, pivoted within the minimum radius turning basin to be aligned starboard (i.e., right side when facing the front or "bow" of the ship) to the wharf and the bow would be facing east. On departure, the aircraft carrier would follow the same route.
- It is anticipated that a transient aircraft carrier and its escort ships would rely on shore side utility infrastructure for water, wastewater, and solid waste after 2015. Electric power would be provided in accordance with customer service agreements (CSA) between Guam Power Authority and the U.S. Navy. Any Guam Power Authority commitments for additional power to support the aircraft carrier and its escort ships will be determined by future CSA modifications. Any required changes in the shore side power infrastructure or their operations to meet the requirements for the aircraft carrier and its escort ships may require additional NEPA review.
- Pertaining to aircraft carriers arriving to Guam, a new Port Operations support building and various utility buildings would be constructed on a terrestrial vertebrate-proof staging area at the wharf. There would be an area established for morale, welfare, and recreation activities and vehicle parking (ROD 2010).

The Army AMDTF is a ground force and would not be accompanied by aircraft or ships. Components would include command and control, missile field teams, maintenance, and logistics/supplies support. Establishing an AMDTF includes developing facilities and infrastructure on Guam to support relocating approximately 600 military personnel and their dependents (U.S. Navy 2010a, Vol. 1, Ch. 2). The proposed Army AMDTF on Guam contains the following three missile components:

5. The Terminal High-Altitude Area Defense (THAAD) system is a long-range, land-based theater defense weapon that acts as the upper tier of defense against ballistic missiles. This system is designed to intercept missiles during late mid-course or final stage flight. The THAAD flies at high altitudes and provides broad area coverage against threats to critical assets such as population centers, industrial resources, and military forces.

- 6. Patriot Missiles target short-range ballistic missiles that threaten the THAAD or other civilian or military assets on Guam. This weapon system is a point defense option with limited range designed to strike ballistic missiles, aircraft, unmanned aerial vehicles, and cruise missiles just before impact. This system utilizes hit-to-kill technology.
- 7. A Surface-Launched Advanced Medium-Range Air-to-Air Missile (SLAMRAAM) engages targets to beyond line-of-sight and defends against the air threat from unmanned aerial vehicles and cruise missiles.

Two major categories of training would be required: individual/crew and collective. Individual/crew training would include basic rifle marksmanship and crew-served weapons training. Training ranges on Guam and in the CNMI are considered joint use (i.e., available to all U.S. forces). Consequently, the Army would utilize ranges within the MIRC for this type of training. Collective training would be required for the AMDTF. Regular crew training on all aspects leading up to and through a launch would be required for THADD, Patriot, and SLAMRAAM weapons systems. These training exercises would be conducted at the Army facilities and no training-specific facilities would be required. No live-fire missile launch training exercises would occur on Guam or in the CNMI (U.S. Navy 2010a, Vol. 5, Ch. 2).

Continue efforts to develop U.S. Air Force Global Intelligence, Surveillance, and Reconnaissance (ISR) and Strike hub. Aviation training areas used are either improved (paved runway) or unimproved (unpaved landing sites) used to practice landing/takeoff and air field support (including loading/unloading of fuel, munitions, cargo, and personnel). Aviation training includes use of both international airspace and U.S. controlled airspace within the MIRC area (U.S. Navy 2010a, Vol. 2, Ch. 2).

Waterfront functions serve transient (visiting) ships and assault crafts associated with the proposed Marine Corps relocation. The transient vessels support Marine Corps operations and transient forces that presently train on Guam and in the CNMI. These ships would continue to support Marine Corps requirements in the western Pacific after the proposed relocation, and would continue to require transient vessel support facilities on Guam. The planning criteria for harbors, regardless of usage, differ from those for land-based facilities (U.S. Navy 2010a, Vol. 2, Ch. 2).

Associated infrastructure, housing, quality of life improvements (IMP) (Preferred Alternative): This alternative would co-locate AMDTF support facilities with the proposed Marine Corps units at Finegayan. The Administration/HQ and Maintenance operations would be co-located in the eastern portion of NCTS Finegayan and would be compatible with adjacent proposed Marine Corps land uses. Housing facilities for unaccompanied personnel would be located within NCTS Finegayan. Accompanied personnel housing facilities would be co-located with the Main Cantonment housing areas in South Finegayan, while recreational and QOL facilities would be co-located within and adjacent to the housing areas (ROD 2010).

Munitions Storage Alternative 1 (Preferred Alternative): Munitions storage would be in three noncontiguous areas near the Habitat Management Unit (HMU) of the Andersen AFB Munitions Storage Area, the latter being Alternative 1 of candidate sites for ammunition storage. The proposed magazines would be constructed at these two sites (requiring demolition) and at a third site located east of the HMU across an unnamed roadway. The area of ground disturbance including a buffer is estimated 2.5 hectares (6.2 acres). The existing Explosive Safety Quantity-Distance arc(s) at the Munitions Storage Area 1 would be expanded approximately 122 meters (400 feet) to the north to provide the required safety distances for the new munitions storage facilities (ROD 2010).

Combat Search and Rescue (CSAR) operations include fixed-winged aircraft, helicopters and submarines, and use tactical procedures to rescue military personnel within a hostile area of operation. The PRI is both Tinian (North Field), and Guam (Northwest Field), SEC is Orote Point Airfield, and Rota Airport (U.S. Navy 2010b, Vol. 1, Table 2-8).

ISR is conducted to evaluate the battlefield and enemy forces, and gather intelligence. For training of assault forces, "red cell" or "OPFOR" units may be positioned ahead of the assault force and permitted a period of time to conduct ISR and prepare defenses to the assaulting force. ISR training has occurred at urban training facilities at Finegayan and Barrigada on Guam, and both the EMUA and the LBA on Tinian. The PRI is Guam: Northwest Field, Barrigada Housing, Finegayan Comm. Annex, and Orote Pt. Airfield. The SEC is Tinian, Rota, and Saipan (U.S. Navy 2010b, Vol. 1, Table 2-8, pg. 2-56).

8.4.2 Post Relocation

8.4.2.1 Speculative

Speculative (notional) base loading (U.S. Navy 2010a, Vol. 7) includes:

- A brigade-sized portion of a MEF
- An Army Brigade Headquarters and Army Battalion (to be determined), and various U.S. Air Force mission support initiatives
- New forward support Littoral Combat Ships, High-Speed Vessels/Theater Support Vessels (HSV/TSV)
- Auxiliary Dry Cargo/Ammunition Ships (T-AKE) that will replace aging Auxiliary Ammunition Ships (T-AE) and Auxiliary Combat Stores Ships (T-AFS), in addition to existing homeport Nuclear Attack Submarines
- Berthing accommodations for a transient nuclear powered aircraft carrier (aircraft carrier, fixed wing, nuclear powered [CVN]) and support for the carrier air wing (CVW), infrastructure for transient ships that support Marine Corps embarkation activities, and various training and support elements
- Facilitate use of transient U.S. Navy Nuclear Aircraft Carrier CVN at Naval Base Guam
- Infrastructure improvements to fuel pumps and pipelines that extend from the Sasa Valley Fuel Farm to Andersen AFB. Project includes a new 25.3-km (15.7-mile) pipeline that is parallel and adjacent to existing pipeline and located within an existing 3.05-meter (10-foot) wide easement (PACAF A7P, Air Force and U.S. Navy). This action is scheduled for 2013 in Central Guam

- Amphibious assault vehicle training by the Marine Corps. Beach improvements: one concrete revetment at each beach, remove non-native vegetation, no inland water improvements. This action is scheduled for 2014 and beyond⁴
- One concrete boat ramp in southern end of Inner Apra Harbor, for one amphibious assault vehicle at a time, overland paved route to Tipalao includes steep descent to Tipalao Beach. Site improvements associated with amphibious training include a new ramp at the southernmost point of Inner Apra Harbor. Overland route would be along the wetland area between the inner harbor and Dadi Beach. This action, by the Marine Corps is scheduled for 2014 and beyond⁵
- Redevelopment of munition igloos at Andersen AFB

8.4.2.2 Pertaining Specifically to Tinian

All scheduled for 2014 and beyond⁶ for Marine Corps (FEIS Vol. 7 Ch. 4 Table 4.3-2):

- Additional construction to accommodate up to 3,000 personnel (housing, recreation, medical, etc.)
- Ammunition storage facility. Includes six igloo magazines, a segregation facility, operations building, security systems, and a road network
- Automated multipurpose range. Includes range support building, ammunitions storage, range observations tower, general instruction building, covered mess, covered bleachers, field range latrines, and 788 target emplacements
- 1.5 x 3 mile area for live-fire and maneuver training, including stationary and automated targets. Supports up to .50 caliber ammunition
- 2,000 x 4,000-foot area for live-fire and movement training. Supports up to 7.62-millimeter infantry weapons
- Areas for mortar and artillery firing points
- Paved area at North Field for helicopter landings, weekly aviation training. Includes fire protection and bermed area for fuel bladder
- Six pistol and rifle firing ranges, including stationary/automated targets, standard set of range support facilities
- 100 x 300-foot area for tank/fighting vehicle training. one firing point, central dubbed impact area
- Breakwater repair, pier face structures repair, loading ramp, holding yard for customs, storage/transfer area, harbor dredging. Includes demolishing the finger pier

⁴ Ibid, p. 2-1.

⁵ Ibid.

⁶ Ibid.

• Roadway improvements, electrical distribution changes, fire protection facilities, and access to Unai Dankulo on Tinian

8.5 PATHWAYS

8.5.1 Description

Overall biosecurity strategy emphasizes a holistic approach that focuses on sterilizing pathways capable of transporting terrestrial vertebrate pest species. Species are transported intentionally, both legally and illegally, and unintentionally as hitchhikers, moving to a different location in cargo, packing material, a shipping container used for transport, or on/in the conveyance of transport (Meissner et al. 2009). Redundancy occurs among pathway recommendations where risks are similar and the same regulatory drivers apply. For implementation purposes recommendations are organized per pathway into standalone sections. For example, the Port of Guam would use those recommendations pertaining to water conveyances and vessel cargo pathways, as opposed to those in air transportation.

In general, terrestrial vertebrate species transport is via air transportation conveyances (hereafter aircraft) (e.g., airplanes, helicopters), water transportation conveyances (hereafter vessels) (e.g., ships, barges, fishing boats, amphibious landing crafts), cargo (i.e., types and associated packing materials) including cargo conveyances (e.g., containers, crates), and people and baggage.

8.5.2 Air Transportation

Recommendations in the air transportation pathways focus on the aircraft itself as the mode of species transport. The term 'aircraft' includes both fixed and rotary-wing aircraft in military, commercial, and private sectors. Different types of military, commercial, and private-owned aircraft currently visit, are home-based, or routinely operate on Guam, with air transportation traffic in all three sectors expected to increase from military activities during and after relocation. Plans for the relocation include training and field exercises conducted on the islands of Tinian, Rota, and Saipan, which involve aircraft operations from Guam and from aircraft carriers.

Aircraft pose several risks in transporting terrestrial vertebrate species. Aircraft are capable of rapid transit, equating to higher species survival during the short travel time. Global air transportation facilitates the widespread movement and dispersal of species. Aircraft are capable of harboring a variety of species, including birds such as Java finch (*Padda oryzivora*) and the Red-vented Bulbul (*Pycnonotus cafer*), snakes like BTS and rodents such as mice (*Mus musculus*). Aircraft are also capable of repeated introductions of species because of routine routes travelled and regularity of flight schedules. Further, aircraft cabins and cargo holds that are maintained at mild temperatures during transit, such as on passenger planes, offer hitchhikers in those craft recesses a thermal environment that is conducive to species survival during transport. All of these aspects increase the probability of successful species transport, including their myriad possible combinations.

Inspections of aircraft are mainly to detect agricultural pests such as insects, plants, and plant pathogens, and only target one terrestrial vertebrate species, BTS, when aircraft are departing Guam. Inspections do not occur for BTS on aircraft that have been grounded less than 3 hours, operate during

daylight hours, or require immediate departure, such as for military aircraft that depart Guam on urgent missions; however, aircraft leaving repair facilities for operational use are not usually inspected (Vice 2010a). Military aircraft are not exempt from agricultural inspections due to a MOU between GCQA and PPQ, where PPQ has granted GCQA the acting authority to inspect aircraft. However, military aircraft have the option of operating out of commercial and military airports, and military airfields, complicating inspection procedures. Also, military aircraft may be granted exemption in the following three cases: the aircraft is engaged in warfare, the cargo of the aircraft is classified, or pre-clearance procedures have been granted to the aircraft. Aircraft come into direct contact with the ground, giving terrestrial vertebrate species direct access to the craft. Aircraft can be difficult to inspect externally, depending upon the type of aircraft and its undercarriage configuration, but also internally, because of the numerous recesses, compartments, and storage holds aboard a craft, and the physical size of the craft. Chartered, personal, and airfreight aircraft are difficult to inspect because flight activities are hard to monitor, hence transportation of species can occur any time, to numerous places without detection. Despite the difficulties, inspection procedures and control efforts are efficient for aircraft. For example, USDA-APHIS-WS use visual and canine team detection methods to prevent BTS from departing Guam aboard an aircraft, and flight crews should adhere to sanitation regulations and be observant to signs of rodents. Aircraft are usually kept clean, reducing the attraction by species seeking a food source. External hitchhikers, such as those in wheel wells, may not survive the cold temperatures at high altitudes flown by some aircraft (Perry and Vice 2009).

8.5.3 Water Transportation

Recommendations in the water transportation pathways focus on the vessel itself as the mode of species transport, and include military, commercial, and private sector vessels. Types of vessels are numerous, including but not limited to, rigid inflatable boats, long-line fishing boats, sailboats, amphibious landing crafts, high-speed catamarans, container ships, cargo ships (bulk, break-bulk, roll-on/roll-off), aircraft carriers, landing craft utility vessels, barges, inter-island ferries, cruise ships and shuttles, platforms, and hovercrafts. Different types of military, commercial, and private-owned vessels currently visit, are home-based, or routinely operate on Guam with water transportation traffic in all three sectors expected to increase from military activities during and after relocation. Plans for the relocation include the construction and use of training ranges for field exercises and activities on the islands of Tinian, Rota, and Saipan, which involves water transport of materials, equipment, and vehicles for range construction, operation, and field exercises.

Typically, vessel access is limited; terrestrial vertebrate species either board themselves, or are intentionally and unintentionally brought on by persons or loaded as cargo. Species can board via fenders, mooring lines, and gangways that come into contact with land when vessels are at port, a pier, or a wharf, thus providing species with direct access to the hull. Departure from craft may be by the same routes plus directly through the water. Military vessels are not exempted from agricultural inspections due to a MOU between GCQA and PPQ, where PPQ has granted GCQA the acting authority to inspect craft. However, the arrangement that grants the authority for GCQA to conduct these inspections has been questioned. Military vessels such as Landing Craft Utility Vessels with direct access to the hull from beachheads via a ramp, and Amphibious Landing Crafts that can transport and spread

Chapter 11: Terrestrial Vertebrate Species

terrestrial vertebrate hitchhikers over water and land complicate inspection procedures. Also, military vessels may be granted exemption in the following three cases: the vessel is engaged in warfare, the cargo of the vessel is classified, or pre-clearance procedures have been granted to the vessel. However, these inspections are mainly to detect agricultural pests such as insects, plants, and plant pathogens, and do not target terrestrial vertebrate species specifically. Like military aircraft, vessels that depart Guam for urgent missions without inspection can harbor and transport terrestrial vertebrate species without notice. Vessel inspections can be difficult or easy to conduct, depending upon the type of vessel, its physical size, and the vessel configuration, both above and below deck (e.g., are there cabin areas, storage holds, bunk rooms, etc.). Chartered and privately-owned vessels and private, chartered, and commercial fishing vessels are difficult to inspect because boating activities are hard to monitor, hence transportation of species can occur any time, to numerous places without detection. Control efforts exist for safeguarding vessels from harboring unwanted species. Cargo exported from Guam via water transport is typically inspected by USDA-APHIS-WS canine teams prior to loading to detect BTS presence. Vessel captains have the option of using rodent guards on mooring lines to block mice and rats, the WHO's sanitation regulations for cleaning galleys and waste disposal reduce the probability of attracting and sustaining rodents and crews should be observant to signs of rodents.

8.5.4 Cargo


Recommendations in the cargo pathways focus on the cargo itself as a mode of species transport, including how cargo is packed and handled (e.g., crate, container, pallet, box, individual items); associated packing material; mode of transport (aircraft or vessel); shipping process, such as whether transport is via commercial or military-contracted commercial companies (e.g., Matson and Horizon vessels, passenger planes); military-owned transport systems(e.g., USTRANSCOM); or privately chartered shipping companies (Freedom Air 2010; Stratos 2010). Cargo is broadly defined as goods carried on a vessel or aircraft, or in a motorized vehicle. Cargo can be military, private, or commercial goods. Types of cargo vary and include both food and non-food goods. Types of cargo include, but are not limited to, personal checked airplane luggage; imported aquaculture (e.g., live fish or fish parts) and plants and plant parts (cut flowers, leis, nursery industry plants); animals imported legally and illegally (pet trade, personal pets, smuggling); vehicles such as cars, trucks, armored tanks, bulldozers, military vessels and aircraft (i.e., shipped aboard aircraft carriers, Landing Craft Utility vessels, Landing Craft Air Cushion vessels, hovercrafts); household goods; and empty shipping containers (for lease by shipping companies). Cargo can be handled and packed in a variety of ways. For example, household goods can be handled by private homeowners, commercial packers, or military personnel, with goods boxed and palletized for airfreight shipping, or further containerized for vessel transport, hence termed containerized cargo as opposed to palletized. Cargo like fuels, grains, and coal are termed bulk because the goods are transported unpackaged in large quantities and typically dropped or poured with a spout or shovel bucket as a liquid or as a mass of relatively small solids into a bulk carrier ship's hold. Breakbulk or general cargo must be loaded individually, as opposed to within intermodal containers or in bulk, and transport is via a cargo ship, whereas roll-on/roll-off cargo, such as vehicles, tanks, semi-trailers, and trailers which are driven on and off the vessels or aircraft on their own wheels. Different types and amounts of military, commercial, and private cargo is currently moved to, from, or through Guam and

the Micronesia Region, with cargo transports aboard aircraft and vessels in all three sectors expected to increase from military activities during and after relocation. Cargo pathways pose many risks in transporting terrestrial vertebrate species. Cargo originates from many sources, both within and outside the Micronesia Region, and species access can occur during the packing and handling process, or during transport, if contaminated from another source while en route, such as rodents moving from the vessel to the cargo shipment. Cargo is also transported to numerous destinations, making it difficult to track and monitor shipments while facilitating the widespread movement and dispersal of terrestrial vertebrate species. Cargo arriving to the region may be targeted for agricultural inspection of insects, plants, and plant pathogens if manifests declare it as coming from a country of concern, having agricultural goods, and using proper certification for packing materials, but such inspections do not target terrestrial vertebrate pests. Cargo departing Guam may receive USDA-APHIS-WS canine inspection for BTS, especially if deemed high-risk cargo or if originating from a location of high snake density; however, the probability of detecting snakes or any type of species is drastically reduced when cargo is sealed inside containers, or packed and staged in complex configurations that offer numerous hiding places and challenges for inspectors and canine teams. The type of cargo can influence the type of species being transported. Cargo such as nursery plants and associated growing mediums offer environments conducive for transporting amphibians; food shipments can attract and harbor rodents; equipment cargo can offer intricate hiding places for reptiles like snakes, anoles, and geckos; and outdoor household items, such as tubing from swing sets and barbecue grills, can transport BTS. Animals shipped live, including those for research, personal pets, the pet trade, work, or food, are a risk because escapees can contaminate other types of cargo, an aircraft, or a vessel. Illegal movement of species can occur through legal routes, such as frog eggs and tadpoles entering through the plant nursery trade and aquaculture industries, respectively. Further, transport durations and packing and shipping methods vary, thereby influencing species' survival probability differently.

Cargo inspections can occur on goods imported to and exported from the region. Arrival inspections are mainly to detect agricultural pests such as insects, plants, and plant pathogens, and do not target terrestrial vertebrate species. Departure inspections are also agricultural in nature, and on Guam and Saipan, all departing cargo should be inspected for BTS. The volume of cargo being moved in the region is difficult to inspect thoroughly because of a lack of resources to meet current and military relocation demands, the myriad shipping companies that process and move cargo, and the need to avoid delays in loading and unloading cargo at air- and seaport facilities. Chartered and private airfreight cargo is difficult to inspect because unlike typical commercial airfreight services, flight activities can be unscheduled, hence transportation of species can occur any time, to numerous places without detection. For example, the private company Freedom Air carries various types of cargo, including personal vehicles, which can be transported from Guam without inspection for BTS (Freedom Air 2010) (Figures 11-2a-2b.). Cargo moved through private routes present a risk; visiting sailboats, private aviators, and long-line fishing boats can transport and disperse species. Military cargo presents additional risks, including classification and therefore exemption from inspections, and immediate shipping without advanced notice for medical emergencies. Military cargo such as personnel field gear and training equipment can be transported directly from the field via amphibious landing craft,

helicopters, or personnel, as well as via commercial and military airports, and military airfields, complicating inspection procedures.

Figures 11-2a and 11-2b: Vehicle Transported as Airfreight Cargo Through Chartered Service Company



Source: Freedom Air

2. a.

8.5.5 People and Baggage

Recommendations concerning people and baggage pertain to the travelers and their carry-on items (hereafter referred to as baggage). People tend to opt for the quickest mode of travel, making travel duration short and species survival high in this pathway. Risks associated with the recommendations for this pathway are due to intentional and unintentional transport of vertebrates. Transport of people and their baggage can occur either by air or water, and can be private, commercially or military-operated, with each mode differing in the inspection process at the border. Commercial air transport of people and baggage includes commercial airlines or private charters, while commercial water transport consists of cruise ships or private charter boat passengers. On the other hand, military air transport of personnel may be involved in purely transportation from airfield to airfield, routine aviation training, or immediate departures of urgency (warfare, medical). Similarly, military water transport of personnel includes transport from one base to another, training missions, and immediate departures or urgency (warfare, rescue).

While inspection agencies are in place at commercial ports, the inspections do not target for detection of vertebrate species, but rather target for direct human health and safety threats and agricultural pests. Also, the equipment available for the inspection procedures (x-ray machines) of passengers may be inadequate both in number and sensitivity for the detection of vertebrate species. For example, while GCQA has two x-ray machines at the airport, they were inoperable at the time this was document was written and are awaiting replacement RapidScan machines (Berringer, personal communication). Furthermore, while paper-based agricultural forms are used for arriving passengers, the forms may not be reviewed quickly enough by inspection agents in order to address breaches in regulations, or passengers may be dishonest with their entries or have difficulty completing the form due to a language barrier.

Military personnel that travel on a military-operated passenger aircraft

(http://www.baseops.net/spaceatravel/) must describe their travel by category (i.e., emergency leave, ordinary leave, retiree or dependents leave). Like commercial air travel, personnel and passengers departing Andersen AFB are subject to security screenings and carry-on baggage clearance operated and regulated by the TSA. However, exceptions to the regular passenger screening process apply to personnel whether they are departing from a civilian or military airport. For example, personnel do not have to remove their boots during the screening process unless the walk-through alarm sounds. While these exemptions expedite the travel process for personnel that must travel quickly due to the nature of their service, the exemptions leave gaps in the inspection process for vertebrate species. Personnel transported by water will utilize military-operated vessels such as high-speed catamarans, amphibious vehicles, or hovercraft departing out of Navy Base Guam, Apra Harbor.

Under the authority of the MCI, passengers, crewmembers, accompanied baggage, and equipment boarding any DoD-sponsored ship or aircraft departing an overseas area for the CTUS must be inspected or examined prior to departure. All travelling personnel must complete U.S. Customs Accompanied Baggage Declaration, DD Form 1854 while civilian crewmembers must complete Customs Form 5129. The MCI should accomplish this inspection or examination immediately before departure of the ship or aircraft. Urgent departures such as medical emergencies are still subject to MCI inspection. The mandatory inspection includes opening and examining baggage carried on by personnel and a physical search of personnel for prohibited items (as outlined in DD Form 1854), and breaches are addressed by military enforcement officials. Unfortunately, MCI does not yet operate in Guam, although its role is currently being supported by PPQ. The Navy is advocating instituting MCI on Guam.

8.6 SPECIES OF CONCERN

The level of risk to biosecurity is heavily influenced by the type of species and pathway of potential transport (USDA-APHIS-WS 2010). Species of concern are those that exemplify serious biosecurity risks pre-border, at the border, and post-border due to distinct biological and behavioral attributes documented for each species.

Species-specific characteristics that pose risks to biosecurity include the conduciveness of the species to enter a pathway (e.g., physical size and conspicuousness, number of individuals), and survival probability (individual fitness and thermoregulatory abilities). In addition, shipping logistics introduce risk depending upon the duration and type of transport, food availability during transport, air temperature and ventilation during transport, type of cargo, cargo packing and shipping method used, type of commodity, and origin of the shipment (e.g., history of incidence, large pet trade industry).

At the border, the stringency (see Chapter 3, *Regulatory Drivers*) and technology available regarding the inspection process of vessels and cargo influences the potential for introduction at the destination. If introduction does occur, the establishment of a population is again subject to support of the species' distinct biological and behavioral attributes (invasiveness, habitat matching, diet type, release from predators, increase in natural resource availability, circadian rhythm type). Also, establishment can be facilitated by interactions with other species, both native (e.g., prey shift) and non-native (invasional

meltdown) (Simberloff and Von Holle 1999), and humans (human-facilitated dispersion). Emerging issues of modernity include climate change and genetic introgression (genetically engineered captive-only species), which introduce further uncertainty and complexity.

In application, the following section may be used for taxa-specific action plan purposes. Species of concern are organized by taxa, and the recommendations that apply to each group are found within each section. More attention was given to taxa of highest risk, such as BTS and species involved in the pet trade.

8.6.1 Reptiles

8.6.1.1 Brown Treesnake

BTS is venomous, posing a risk to human health and safety. Approximately one in every thousand hospital visits on Guam is due to a BTS biting incident, with victims including infants, agricultural workers, and BTS field staff (Fritts et al. 1990; Fritts and Leasman-Tanner 2001a). Accidentally introduced to Guam via imported military cargo presumably at Apra Harbor in the 1950s (USGS 2005), BTS has been a nuisance species that continues to pose risks to Guam's ecology, economy, and human health interests. The snake's native range includes portions of Indonesia, New Guinea, the Solomon Islands, and Australia (Colvin et al. 2005), but extralimital populations currently thrive on Guam where the species occurs in very high densities of up to 40 individuals per acre (Colvin et al. 2005) due to optimal environmental conditions like abundant prey, absence of predators, decreased competition for food, and favorable breeding habitat and climate, as well as life history characteristics like high reproductive rates. On Guam, BTS has extirpated 10 of the 12 native forest bird species and 2 of the 11 native lizard species. It is associated with frequent power outages, with economic impacts including the loss of power generation, damaged equipment, and time needed to conduct emergency repairs to restore electrical services. Loss of power equates to human health and safety concerns when facilities such as hospitals and airport control towers are involved. Further economic impact is caused to the tourism industry on Guam when power outages notably disrupt vacationers' activities (Fritts and Leasman-Tanner 2001a). BTS appears to have a trophic cascade effect that indirectly affects insect populations; some bird species extirpated by BTS were primarily insectivores. With avian predators extirpated, insect populations typically increase in abundance, with negative economic consequences to the agricultural industry on Guam (Kraus 2009a, Chapter 3).

Extralimital occurrences of BTS have been documented for Pacific Regions and in air and sea transportation pathways, for both commercial and military sectors. Incidences with military crafts include BTS found in the landing gear of military cargo planes (Kwajalein), in an Air Force B-52 bomber (Darwin, Australia, n=1, 1984) (USGS 2005), and possibly but not confirmed, disembarking and disappearing from a cargo plane (Hickam AFB, Honolulu, Hawai'i, n=1, 1997) (Claiborne 1997; USGS 2005). The snakes enter residential and commercial structures in search of food and cover, and they have been detected in household items such as appliances, vehicles, lawnmowers, swing-set tubing, barbecue grills, and outdoor recreational equipment, making this species of extreme concern for military relocating from Guam. there are also numerous BTS encounter and capture reports for a variety of locations that are not specifically tied to military activities. More specific information on locations and number of encounters can be found in Stanford and Rodda (2007).

The abundance of snakes on Guam, coupled with the tendency of BTS to hide in cargo and aircraft, creates a significant threat to the biodiversity and economic security of the tropical Pacific, as well as military operations on Guam. BTS is the single greatest threat to terrestrial ecosystems in the CNMI and the rest of Micronesia and is one of the greatest ecological threats to Hawai'i, making it a prime species of concern.

While it is unlikely that established populations of BTS will be completely eliminated with current technology where high densities exist (e.g., Guam), it is possible to control this species on a smaller scale (Rodda et al. 1999). An effective program for BTS interdiction must involve wide-area population suppression, snake-proof barriers, visual searches, and canine detection and interdiction, but also requires effective ED and RR capabilities for all areas at risk such as the jurisdictions covered by the MBP.

8.6.1.2 The Asian Beauty

The Asian Beauty snake (*Elaphe taeniura*) is native to Southeast Asia and Taiwan, but has been found on Okinawa since 1985, including gravid females. Although non-poisonous, this species poses an ecological threat as a potential predator of native mammals and birds (Ota 1999c; Ota 1999a) via intentional and unintentional transport. Due to its presence in the Ryuku archipelago, there is a high risk for its introduction to Guam via air or water transport related to military relocation efforts from Okinawa to Guam. In fact, one of these snakes was discovered in a shipping container holding munitions on Guam that had been shipped from Okinawa and held in storage for approximately 2 months in 2004 (Vice et al. In preparation). There is little information on effective control methods specific to *E. taeniura*.

8.6.1.3 Habu

The habu (*Trimeresurus flavoviridis*), a venomous viper, is native to the high islands of Amami and Okinawa. In these islands, the habu is a common human health threat, with high incidence of extremely painful bites. The venom can cause hemorrhaging and necrosis, and may progress to unconsciousness and death (Mishima et al. 1999). The incidence of habu bites varies with region; about 80% occurs in agricultural and residential areas, and up to 5.8 bites per 1,000 people can occur (Ota 1999b). The habu is also an ecological threat because it preys upon native birds, especially on islands with little or no rodent populations (e.g., Minnajima). The presence of an additional venomous snake on Guam could alter the effectiveness of current BTS interdiction measures. Unlike BTS, the habu is relatively sedentary and an affective attractant for habu traps has not been found (Hattori 1999), but trapping and barrier fences are the best methods available for control of the habu in residential areas. Due to its presence in the Ryuku archipelago, there is a high risk for its introduction to Guam via air or water transport related to military relocation efforts from Okinawa to Guam.

Only three snake species are mentioned here but it is worth noting that there are numerous species which could become established either through accidental transport or via pet trade. Various species

other than those mentioned in this section have already been recorded for various island in Micronesia and for the state of Hawai'i, the number of species and encounter incidents is much higher. Snakes in general are highly efficient predators which if allowed to establish will cause tremendous negative impacts to any of the islands within the region.

8.6.1.4 Geckos and Lizards

The mutilating gecko (Gehyra mutilata), and green anole (Anolis carolinensis) are introduced species found within the region that have the potential to be spread (Kraus 2009a, Chapter 3), and pose ecological threats to native ecosystems. Although a single individual generally will not lead to an incipient population, many lizard species are capable of parthenogenesis, a form of asexual reproduction found in females, where growth and development of embryos occurs without fertilization by a male. The lizard species of most concern for the region is Carlia ailanpalai, a lizard species already established in parts of the FSM (Buden 2009), and a known aggressive predator of the Pacific Blue-tailed skink (Emoia caeruleocauda) on Guam (Wiles et al. 1989). It is therefore considered a possible causal factor in the decline in native scincid lizards in the Marianas (Case and Bolger 1991; Rodda et al. 1991; Rodda and Fritts 1992). Furthermore, this scincid lizard is a main diet item for BTS, helping support the large population of BTS on Guam (Rodda and Fritts 1992). Anolis species can be transported via cargo containers, and the swimming ability of some enables them to jump ship in favorable scenarios, such as when the vessels are close to shore (Perry et al. 2006). Anolis carolinensis are known habitat generalists and the feeding behavior of these animals caused insect populations to collapse on the Ogasawara Islands of Japan, resulting in this species being listed as an Invasive Alien Species in Japan since June 2005. Although the green anole population on Guam has not recently under gone rapid growth, its density could nevertheless approach hundreds to thousands of individuals per hectare (Toda et al. 2010) in the absence of predators like BTS. Green anole populations on some of the islands of the CNMI are found at high density levels. Preventing invasions of small reptilian species such as geckos is often difficult to manage, and once established there are no known methods of eradication (Cole et al. 2005). Even the mangrove monitor (Varanus indicus) is not ubiquitous within Micronesia and it is known as a predator of sea turtles, crabs and birds. It is hoped that island which do not currently have populations of mangrove monitors can in fact be kept free of this predatory species.

Green iguana (*Iguana iguana*) are also a concern. They are known as IAS in other areas, are common in the pet trade and individuals have been recovered previously in both Guam and Hawai'i. Green iguana are known to be established in Florida, Puerto Rica, and on at least several islands in the Fiji island group (Pers Comm. J. Stanford).

Additionally it might be worth mentioning that Brown Anoles, Day Geckos and a few other lizards not yet known to be establish in Micronesia are established in Hawai'i. Again, there is also likely potential invasive lizard candidates in places like the Philippines which might make it to Guam give the anticipated increases in the flow of people and goods from southeast Asia to Guam. Another lizard which we should be concerned about is *Calotes versicolor*. One individual has been found on Saipan and this species is a known invasive in some areas of Asia and also on Diego Garcia (Pers. Comm. J. Stanford).

Most lizards which become established not only will likely compete for resources with native biota as well as consume native species but they are also a great food source for predators which might establish like snakes and feral cats.

8.6.2 Amphibians

Guam has no native anurans, yet 13 anuran species have been discovered in Guam since 1937 of which at least 6 have established populations (Christy et al. 2007a). The modes most involved in alien anuran introduction are biocontrol, cargo, on/in shipping containers, food imports, plant trade, pet trade, and aesthetic release (Perry et al. 2006; Kraus 2009a). Due to their physical size and broad physiological tolerance, anurans can hide and survive various transport conditions, resulting in unintentional introduction on arrival if they remain undetected. Furthermore, anurans are most successful in transport survival when they are stowaways associated with living industry (e.g., plant propagation materials, live plants, and aquaculture) cargo, as the environmental conditions during transport are more likely to be optimal for anuran survival.

8.6.2.1 Cane Toad

The cane toad (*Bufo marinus*), native to Latin America, has been intentionally introduced in the tropics for the purpose of biocontrol, and unintentionally through air- and water-transported cargo, especially cargo associated with the plant trade (Kraus 2009a). As a generalist, the cane toad has proven to be an extremely successful invader throughout the Caribbean and Pacific (Lever 2001). It is a human health threat because it secretes bufotenine toxin that can potentially lead to serious illness or even human fatalities, particularly in children (Lever 2001). In addition, cane toads carry extremely high levels of pathogenic *salmonella*, specifically *S. waycross*, a species that contributes to high human salmonellosis rates on Guam (Haddock et al. 1990). Cane toads also pose ecological threats to native species through depredation; they are known to destroy nest burrows and prey on eggs and young nestlings of rainbow bee-eaters (*Merops ornatus*) (Boland 2004) in Australia. Further, the expected influences of global climate change on the worldwide problem of species invasions (Zhang et al. 2006; Ward and Masters 2007; Sommer et al. 2010) is evident in cane toads introduced into Australia; the species is rapidly expanding its range in part because of changing environmental and habitat conditions (Urban et al. 2007; Kearney et al. 2008).

8.6.2.2 Frogs

Introductions to Guam of the coqui frog (*Eleutherodactylus coqui*), Guenther's frog (*Rana guenthiri*), spot-legged tree frog (*Polypedates megacephalus*), greenhouse frog (*Eleutherodactylus planirostris*), crab-eating frog (*Fejervarya cancrivor*), cricket frog (*Fejervarya limnocharis*), banded bullfrog (*Kaloula pulchra*), Northern Pacific tree frog (*Pseudachris regillis*), and the Mantella (*Mantella pulchra*) have occurred either through aquaculture or plant trade imports (Christy et al. 2007b), all of which have become established with the exception of the coqui frog and banded bullfrog (Vice 2009). Guenther's frog (widely known locally as the barking frog) was introduced to Guam in 2001 from an aquaculture shipment most likely originating in China or Taiwan, and has since flourished throughout Guam. A more recently introduced species is the spot-legged tree frog (in 2004), which was introduced via an

aquaculture shipment originating in China. The greenhouse frog arrived in Guam in 2003 through horticultural shipments originating in Hawai'i. An active horticultural trade exists between Hawai'i and Guam, and the species was found on Guam either at or in the vicinity of active plant nurseries or recent plantings (Christy et al. 2007a). All three established frog species pose ecological threats on Guam because they potentially may provide an additional source of food for non-indigenous invasive populations of rats, mongooses, and BTS. In fact, the barking frog and the green house frog are now found throughout Guam and in some areas can be found in remarkably high densities. Gut content of BTS from areas with high green house frog densities over the past several years have suggested that as the frog populations increase, so does predation on the frogs by BTS (Per Comm. J. Stanford).

The coqui frog and banded bullfrog were detected on incoming cargo to Guam (Christy et al. 2007a), the former found on horticultural material, while the latter in military cargo on a U.S. Air Force cargo plane. The coqui frog was also detected on Guam near a plant nursery (Christy et al. 2007b) but is not believed to have successfully established on the island. It has also been detected and intercepted on bulk palletized cargo shipped from Hawai'i (Vice et al. In preparation).The coqui frog is a significant economic threat in Hawai'i where it has negatively impacted the real estate market, nursery trade, and tourism industry, primarily due to the frogs loud and incessant calling behavior (Beard and Pitt 2005; Kaiser and Burnett 2006). The coqui frog also poses an ecological threat; in Hawai'i it has the potential to reduce endemic invertebrates and increase nutrient cycling rates, which may confer a competitive advantage to invasive plants in an ecosystem where native species have evolved in nutrient-poor conditions (Sin et al. 2008). The Northern Pacific tree frog is annually detected in imported Christmas trees shipments (Vice, personal communication); repeated introductions are likely to lead to the establishment of this species.

Prevention of the introduction and spread of anurans are the most efficient type of biosecurity measures for the taxa as attempts to rapidly eradicate invasive anurans in general have been unsuccessful, but some exceptions do exist. For example, if eradication is undertaken at an early stage of development (tadpole stage), success increases dramatically, as seen in the case of *Limnodynastdes dumerilii* in New Zealand where all egg masses and individuals detected were destroyed quickly (Kraus 2009a). On the contrary, removal of adults may actually increase survivorship of metamorphs due to the release from canabalism inherent in some species such as *R. catesbeiana* (Govindarajulu et al. 2005). However, most cases of anuran invasion pose more complex challenges to eradication efforts. In Hawai'i, *E. coqui* requires long-term management, and eradication is unlikely due to high incidence of repeated introductions and invasions. Still, *E. coqui* management options include intensive surveys and monitoring of populations, clearing of optimal habitat, and spraying (ground and aerial) of citric acid and hydrated lime to kill individuals. Management efforts of cane toads in Australia include the forming of the Cane Toad Task Force and implementing various short- and long-term control measures such as large-area barriers and fencing to prevent further dispersal of cane toads (Taylor and Edwards 2005; Sawyer 2006).

8.6.3 Mammals

8.6.3.1 Rodents

Introduced rodents have historically posed significant economic, ecological, and human health threats worldwide. Rodent species of concern to Guam include house mice and black rats (*Rattus rattus*). Both are transported as hitchhikers by air and water transportation pathways. Larger rodent species, such as nutria (*Myocastor coypus*) imported for fur ranching, also pose a threat.

House mice can economically threaten the food industry, and are known to be associated with salmonella, rickettsial pox, and choriomeningitis (Long 2003b). Also, the gnawing behavior common to rodents may cause damage to electrical wiring within the aircraft electrical equipment or infrastructure, threatening human safety and causing economic impacts. They also prey and therefore are attractive to other invasive species like BTS. The potential ecological destruction of established rodents may be exemplified by the infestation of more than 700,000 house mice on Gough Island off South America; since their establishment, these mice have physically tripled in size because they prey on albatross chicks in lieu of their typical insect and seed diet (Vidal 2008). House mice have been found hitchhiking aboard commercial airplanes, both within the cabin (Bodry 2008) and in wheel well compartments (Vice 2010b).

Black rats have reached about 80% of the world's islands, and are among the most successful invasive mammals (Caut et al. 2008). Rat infestations can occur in port facilities due to improper garbage disposal and handling, in addition to inadequate eradication measures (USDA-APHIS-WS 2010). These rodents can cause economic threats to livestock and poultry operations, crops such as rice, sugarcane, coconut, and macadamia, and damage to buildings and electrical materials. Rats can be reservoirs of zoonotic diseases, including *leptospirosis, typhus, and trichinosis*; rat fleas are vectors for *pasteurella* and *murine typhus* and plague; these all pose threats to human health through bites, contamination of food and water, and air-borne transmission. Lastly, ecological threats include predation on and extinction of native mammals, reptiles, and birds (Stenseth et al. 2003), either directly or by sustaining higher risk predators (e.g., BTS) as prey themselves (Fritts and Rodda 1998).

Furthermore, rodents may be transported along with a food source, thereby increasing their chance of survival during transport, such as a shipment of rodent-infested grain (Baker 1994a). Hitchhikers aboard civilian pathways include rodent pups discovered in the rear wheel well of an aircraft that had landed on Guam in March 2010 (Vice 2010b). Management of invasive rodents most often utilizes rodenticide methods, primarily anticoagulants. These methods are implemented in and around buildings, together with practices of exclusion, sanitation, and habitat modification (Timm 1994a, b). Day and night shooting is used with some larger species (e.g., nutria) (LeBlanc 1994). Most island eradications of rodents have utilized anticoagulant rodenticides, hand broadcast, in bait stations, or aerially broadcast (Howald et al. 2007). Military implementation of rodent control can be found in NAVMED P-5010-8, the Naval Manual of Preventative Medicine, Chapter 8, Navy Entomology and Pest Control Technology (U.S. Navy BMS 2004).

Established rodent and other small mammal populations provide excellent food sources which can support other non-native species, especially predators such as the BTS. There are a variety of rodent species already established in the region with some species overlapping and others not. More details on specific species can be found at the issg.org website.

8.6.3.2 Indian Mongoose

The Indian mongoose (*Herpestes javanicus*) is an example of an early attempt at biological control of an invasive pest species. It was introduced to the Hawai'ian Islands in an effort to control damage in the sugar cane industry caused by invasive rat populations that invaded the islands (Matthews and Turner 2009). The mongoose is established on some islands in Hawai'i but likely not all of them. A mongoose capture occurred recently on Kauai which prompted officials to set up a response system including interview formats based on those used by the alien snake team through the region (Pers. Comm. J. Stanford). Mongooses have also been introduced to control rats in Fiji, Mauritius, and to Amami-Oshima Island in Japan (Watari et al. 2008). Since their establishment, mongooses have contributed to the decline of populations of many native and endemic species of ground-nesting birds and reptiles, posing a serious ecological threat to Pacific islands. In addition, mongooses can also threaten mammalian health by their transmission of diseases such as *leptospirosis*, canine distemper, canine hepatitis, *toxoplasma, salmonella*, feline panleukopenia, *streptococcus*, and pulmonary virus.

Trapping and toxic baits placed in bait stations are the main methods used for control and eradication of mongoose, although success has usually been marginal (Roy et al. 2002; Quinn and Whisson 2004). Currently, National Wildlife Research Center scientists are working to identify attractants to better monitor and capture mongoose on Hawai'i. Additional methods development will further investigate effective, durable toxic baits and multiple-capture traps for mongoose. Where rabies exists, the development of an oral rabies vaccine for mongoose is also considered an important research goal due to the role of the mongoose as a vector for this virus (Quinn and Whisson 2004).

8.6.3.3 House Shrew

In high densities, the Asian house shrew (*Suncus murinus*), also known as the Musk shrew, poses ecological threats and impact on a wide range of other species, including plants, invertebrates, and vertebrates, either through predation or competition (ISSG 2005). This species can also act as a reservoir for the plague (Duplantiera et al. 2005), posing a serious human health threat. The house shrew is currently established on Guam, and due to their commensal nature, they are believed to be transported accidentally in cargo and personal effects (e.g., vehicles, cargo containers) (USDA-APHIS-WS 2010). The house shrew is thought to be anti-coagulant bait resistant and control measures rely on using baited snap traps (ISSG 2005). These shrews are also established on several other islands within Micronesia, including Saipan where they are found at much higher densities than on Guam (the reduced population on Guam is likely due to heavy predation by BTS).

6.3.4 Crab eating Macaque

Crab eating Macaques (*Macaca fascicularis*) are established on one island of Palau where they are produced tremendous negative impacts including reducing numbers of native bird species and impacting the human inhabitants by direct completion for food and destroying crops. While it is unlikely that macaques could "accidently" stowaway and hitchhike to other islands, the fact that some humans consider the young to be valuable pets does make this a species of concern for the islands of Palau as well as the remainder of the region.

8.6.4 Birds

8.6.4.1 Wild Passerines

While there are several passerine species that have the potential to be introduced to Guam by air and water transportation pathways, wild passerine species of concern are those that are known agricultural pests of crops grown on Guam, possess highly invasive biological and behavioral characteristics, and exist along routes of frequent transport to and from Guam (Pacific Rim). The red-vented bulbul (Pycnonotus cafer) has been introduced to Australia, Fiji, French Polynesia, RMI, New Caledonia, New Zealand, Samoa, Tonga, and the United States via sea freight and more recently, Majuro (RMI) likely via the commercial air transport pathway. It is an agricultural pest (economic threat), an aggressive competitor of endangered native birds such as the Tahiti Flycatcher, a disperser of invasive plants like Lantana, and a prey source for BTS (ecological threat) (ISSG 2005). The black drongo (Dicrurus macrocercus), already introduced to Rota and Guam, continues to be an extremely aggressive species that harasses and displaces native bird species, a predator of bees, disperser of invasive plants, and prey source for BTS (ecological threat). The drongo also tends to nest on utility structures, in avoidance of BTS, meanwhile causing electrical damage (economic threat) (Fritts and Rodda 1998). Java sparrows (Padda oryzivora) are small passerine birds that are popular in the pet trade and have been introduced to many countries worldwide, including China, Myanmar, Thailand, Sri Lanka, Borneo, Sumatra, Ambon and Lesser Sundas, Fiji, Philippines, Taiwan, Japan, South Vietnam, Christmas Island, and Hawai'i. They feed on a variety of seeds in grasslands and are considered an agricultural pest of grain crops, especially rice (economic threat) (Koopman and Pitt 2007), and have a high reproductive rate with a modal clutch size of eight eggs (Islam 1997). While USDA Code of Federal Regulations prohibits the importation of this species into the United States and its territories, many states allow the possession and interstate traffic of captive-bred birds. Eurasian sparrows (Passer montanus) are well established on Guam and several other islands within Micronesia. These sparrows on Guam (as well as other bird species) are an additional food source for non-native predators such as the BTS. There also also a variety of other species including doves and pigeons spread throughout the region. Hawai'i has by far more non-native feral bird species established than any of the islands within Micronesia. Some of these feral population are from original pet stock.

8.6.4.2 Exotic Pet Birds

The pet industry is a well-organized and profitable industry in the United States (Ginsburg 2004). At least 94 species of introduced and invasive birds have become established in the United States, and most introductions originated from pets. Most of these are passerines (39 species), but many are psitticines (22 species), popular animals in the pet industry (Kraus 2003). The pet industry is a major pathway for

the introduction of vertebrates into the United States (Kraus 2003) because very few are prohibited from entry and can be imported legally with the proper permitting. Requirements of importation of exotic birds to the United States include a USDA import permit, 30-day quarantine at a USDA Quarantine Port Center, and veterinary certification of health from the country of origin (http://www.aphis.usda.gov/import_export/animals/nonus_pet_bird.shtml, accessed 9/14/10).

Once imported, release of caged birds may result in feral populations that can pose economic, ecological, and health threats, respectively to local industry (agriculture, electrical damage), native ecosystems (natural resource competition), and native bird species (host shift of ectoparasites). For example, the monk parakeet (*Myiopsitta monachus*), now established in the Midwest and Eastern United States, is a significant agricultural pest destroying up to 45% of some crops. In some regions, the monk parakeet utilizes native bird species' nest sites (introduced competition), or can cause electrical damage by nesting on utility structures. Currently, there are feral populations of pet bird species in Hawai'i and also likely within Micronesia. The continued importation of bird species for the pet trade sustains the potential risk of release of additional species and in new locations. Pet retailers on Guam are known to import exotic species such as Meyer's parrot, red-bellied parrot, green-cheeked conure, society finches, red-factor canaries, lovebirds, cockatiels, budgerigars, and ringneck doves (Guam pet retailer, personal communication). The non-native Java Sparrow (*Padda oryzivora*) has established at least one (if not more) small populations on Guam (Pers. Comm. J. Stanford).

Control methods for invasive bird species may include disrupting or destroying nests, targeted poisoning, trapping, and hunting. Farmers in Australia have shot more than 27 species of pest birds, but active control of invasive birds remains rather uncommon (Usher 1989). Characteristics inherent to birds such as ability to fly large-distances and high fitness, a commonality of invasive birds species, makes re-colonization a continuous issue, such that pest birds are very difficult to control.

8.7 BIOSECURITY RECOMMENDATIONS

8.7.1 Three-tiered Perspective

Biosecurity measures implemented to mitigate risks posed by terrestrial vertebrate species are necessary at three levels: pre-border, at-the-border, and post-border. Recommendations may be associated with one or more level and may overlap across levels, depending upon the mitigation measures. There are five key issues pertaining to all recommendations: funding, coordination and communication, education and training, early detection, rapid response, and enforcement (of regulatory drivers). For example, cooperative trade agreements, which would fall under coordination and communication, affect pre-border activities, while rapid response programs include at-the-border and post-border activities, and enforcement issues generally range across all levels. Prevention is more effective and cheaper than eradication or long-term control of established terrestrial vertebrate species, so exclusion of these species pre- and at-the-border should be the first line of defense. Eradication is more effective and cheaper in the long run than permanent control of a pest population, so eradication should be considered where feasible.

8.7.2 Key Issues Regarding General Recommendations

This section will discuss some overall, general recommendations for mitigating the risk of transporting vertebrate invasive species unintentionally. More specific recommendations are covered in other sections. These general recommendations should not be considered as the only, or the most important, recommendations. Rather, they should be viewed as a starting point for more formalized recommendations. Five key issues are central to successful implementation of the recommendations given here. These key issues are: funding, coordination and communication, education and training, control methods development, and regulatory drivers and enforcement.

8.7.2.1 Funding

Regardless of the biosecurity strategy developed, lack of sufficient and properly managed funds will be the weak link in any effort implemented. Military presence in the region calls for long-term allocation and ongoing management of biosecurity funds. Current funding for regional biosecurity is distinctly inadequate relative to the magnitude of the existing problems posed by invasive species, the emerging problems and associated risks to other islands, and the scope and magnitude of military activity in the region.

Short-term funding cycles hamper necessary methods development and interdiction activities and restrict the forward momentum needed for effective control programs. For example, because BTS efforts are currently underfunded, much higher costs are expected in the future to resolve expanding threats not addressed now. Cost-sharing among agencies and the transportation industry has advanced greatly, with more room for improvement. Although DoD supplies funding for interdiction on military facilities, the DOI Office of Insular Affairs (OIA) is carrying much of the funding responsibility at present for BTS. The Office of Insular Affairs is the primary entity supporting BTS rapid response. Both Interior and DoD support BTS research efforts. Greater and sustainable investment by DoD and other federal agencies is warranted as part of their efforts to reduce the comprehensive impact of military activities and their overall stewardship of natural resources on their lands.

8.7.2.2 Coordination and Communication

The multiple economic, ecological, and human health impacts of invasive species create complex challenges in policy formation and governmental coordination (Williams 2007). NISC was established by EO 13112 to provide coordination and planning, and to facilitate cooperation among the diverse federal agencies and to take a more comprehensive approach to invasive species. NISC is co-chaired by the Secretaries of Agriculture, Commerce, and the Interior; and includes a total of 13 federal agencies and departments that have a role in invasive species (Williams 2007).

Federal agencies that must work in coordination to maintain a biosecurity plan include USDA-APHIS, USFWS, CBP, Interior, DoD, Department of Commerce, Department of Energy, DHS, and the Department of Transportation, among others. Interagency coordination is pertinent, as is frequent and comprehensive communications. The communication network that occurs between government agencies results in information that can be compiled, consolidated, and reproduced in a manner suitable and clear to the general public and private industry (e.g., transportation, construction). Local capacitybuilding is needed to support research, operations, and program management, and to improve local recruitment pools. Efforts could include cooperative university and government programs, so that funding is utilized in a most resourceful manner (Colvin et al. 2005). For example, the public outreach program on Saipan is a model, particularly the partnership with private industry. This public outreach effort, fielded by the Office of Economic Adjustment and the Military Integration Management Committee, conducts community outreach dialogue sessions on Saipan to hear concerns of citizens. This and other demonstration projects illustrate attempts at achieving biological, social, and economic objectives through managing invasive species on islands (Saunders et al. 2007).

In addition there are various local and regional entities which can and should be involved in biosecurity and IAS work. An important or potential important regional body which already is involved with IAS for Micronesia is RISC. This group, if better supported could become a key mechanism for regional communication and coordination activities and in some regards it already is. Many of the jurisdictions also already have established invasive species tasks forces or councils/committees. Groups such as the Pacific Island Learning Network (PILN), the Pacific Invasives Partnership (PIP), and Pacific Invasives Initiative (PII) are also already involved in supporting regional IAS efforts. A few of the jurisdictions could have invasive species coordinators and it is hoped that in the near future each of the jurisdictions could have such a position to support communication and coordination throughout the region on IAS issues. SPC and SPREP, 2 Pacific region groups, are also already very involved in IAS issues within Micronesia and it is hoped that the roles of both of these groups can be expanded to further the support they can provide in this regard.

8.7.2.3 Education and Training

Gaps in invasive species management can be bridged by increased education and training, with an emphasis placed on public outreach. Public perception and lack of support have affected efforts to manage or eradicate vertebrate species in the United States, as elsewhere in the world (NISC 2001). Knowledge levels regarding invasive species and the harm they can cause are relatively low among the general public (NISC 2001, Conover 2002). For example, reports on invasive species management in Hawai'i (TNC and NRDC 1992) concluded an overall gap in public awareness of invasive species. This resulted in the formation of the Coordinating Group on Alien Pest Species (CGAPS), a voluntary government/non-government partnership, formed in 1995 to increase public awareness of invasive species. Following the formation of the partnership, CGAPS launched a campaign in 2006, with television and print media and a new toll-free hotline number regarding the dangers of BTS. Encouragingly, follow-up surveys confirmed a rising awareness about BTS (Martin 2007). Educating the public on preventative measures must be continual, especially given that, over time, the longer an invasive species is not discovered, the further it tends to slide from public concern.

Furthermore, staff involved in the enforcement aspect of invasive species (e.g., inspection agents) need to be educated on biological risks on which they act daily. Knowledge of the impacts of introduction is bound to increase staff motivation and efficiency in the workplace. Training should include the taxonomic identification of species, continued education on species status updates, changes to

regulations, and new pest species listings (e.g., White List). In conjunction, multimedia educational material will further facilitate proper identification of species, with written descriptions, physical attributes, and animal behavior, as well as immediate human health and safety concerns (see Distance Diagnostic and Identification System, [University of Florida 2010]).

Rapid response programs are designed to implement immediate action on the detection of invasive species. They are comprehensive programs that require the melding of coordination, communication, education, and training. Rapid response actions and sightings are documented in incident reports, and response times are substantially reduced by emphasizing training and public awareness, as shown in the CNMI in 2003 (Colvin et al. 2005). The BTS review by Colvin et al. (2005) found rapid response to be most successful when the following aspects are incorporated into the program: extensive training, public awareness and outreach, use of technological advances, centralized documentation (e.g., SOPs), and networking that allows the program to operate on a regional level. These aspects are central to the recommendations for rapid response programs outlined in the review. Currently, the most developed rapid response programs exist in Guam, Saipan, and Hawai'i, but training and organizational efforts in other archipelagoes in the Pacific Basin are underway. For example, the USGS Rapid Response program has conducted BTS trainings for quarantine officers throughout Micronesia, including the CNMI, Palau, Chuuk, Pohnpei, Kosrae, Kwajalein, Ebeye, and Majuro (Stanford and Rodda 2007). It should be clear that while the BTS response team has existed for more than 10 years, it is not well funded in regards to being able to address issues such as regional outreach and staff turnover at participating agencies has been higher than expected. It has been moderately successful with regional networking, supporting response actions and working within the FSM, RMI, Palau and the CNMI on outreach initiatives due in large part to support from OIA and local authorities. Not all local agencies (none) are well funded and most are extremely understaffed and have little equipment and few training opportunities. Building a high capacity response team on a shoe string budget across multiple countries in an area bigger than the continental US is not an easy task. The fact that RRT has a regional team with trained responders on all of the major islands of the region and the Hawai'ian islands, is to be applauded. So while funds have been appropriated, but given the extent of the situation, those funds and the ability to use them to address ED and RR activities across the region are insufficient.

8.7.2.4 Control Methods Development

Methods development is also needed to facilitate prevention measures occurring at the pre-border stage, but its largest application is in mitigation at the post-border stage of introduction of an invasive species. Methods development is most productive when closely coordinated and integrated with SOPs to maximize efficient use of funds and execution in the field (Colvin et al. 2005).

While extensive progress has been made on many aspects of BTS biology and control measures, additional research is needed to facilitate control and interdiction, including topics such as bait and attractants, application of control agents, logistics of control measures (Colvin et al. 2005). Unlike BTS, there remains a lack of methods development for particular invasive species, such as the Asian beauty snake, garter snakes, gecko species, mongoose, and house shrews. Certain species require integrative solutions for effective control methods; characteristics inherent in their biology and behavior may make

some species more difficult to control. For example, effective baited trapping of BTS is feasible due to their large movements, while bait and attractants are not as effective on the more sedentary Habu snake (Hattori 1999). Successful methods development relies heavily on sufficient funding to fuel the education, training, human resources, and facilities required to pursue a comprehensive, integrative approach to control and management of invasive species.

8.7.3 General Recommendations

Address funding issues necessary for regional biosecurity. Regardless of the biosecurity strategy developed, lack of sufficient, consistent, and properly managed funds will be the weak link in any effort implemented, allowing for biological invasions of terrestrial vertebrates to occur in the region.

Military funding for biosecurity efforts in the region must be sufficient, consistent, and properly managed. Military presence in the region calls for long-term allocation and ongoing management of biosecurity funds, as many risks to biosecurity are associated not only with the relocation, but with continual and growing military regional activities resulting from the relocation. Management of funds outside the military sector is necessary to curtail gaps in the biosecurity system that hamper success. For example, although sustained military funding to implement biosecurity measures are in place for some species, like BTS, allocation of those funds can be drastically delayed when new transfers of military personnel solely in charge of those funds reassess the BTS threat, as well as the amount and timing of funds that are allocated. Military funding should address current needs, which are grossly inadequate for even basic biosecurity in the region. Military funding solely for the relocation is disproportionate to the need being created over the long term, and therefore funding should extend to cover ongoing and cumulative impacts of the relocation. For example, funding for BTS management should extend beyond the 1-year limit being imposed currently in the final ROD (pg. 104) following military construction and the permanent relocation of non-transient Marine Corps military units to Guam.

Re-authorize the BTS Control and Eradication Act (2004-2009). The 5-year BTS Control and Eradication Act expired in 2009 and needs to be reauthorized. This is an important regulatory driver pertaining to prevention, mitigation, and management of BTS and pertinent for protecting areas exposed to BTS from trade, travel, and tourism. Once reauthorized, USDA and Interior should engage in rulemaking to develop regulations that further protect Micronesia from the spread of BTS.

A centralized group should be responsible for creating avenues for funding within the Micronesia Region. Regional funding is necessary because many of the risks are interrelated and require efforts that cross political boundaries, and sustained efforts are required to effectively minimize risks. Representatives from all pertinent parties could act as a panel to organize priorities, ensure timely and adequate allocation of funds, and implement adaptive management practices of consistently reviewing and refining the funding processes to adapt to changes needed to maintain efficacy. In addition, a

centralized group could apply checks and balances to quickly detect problems or shortcomings in the system.

Mandate and enforce regulations for handling cargo, including packing, transport, cargo-staging, palletizing, and loading. Because cargo originates and is destined for myriad locations increasing the potential for transporting unwanted terrestrial vertebrate species, the most cost-effective solution is to regulate the processes involved in cargo movement. Funding is required to adequately develop and enforce regulations for movement of cargo by military and civilian sources with an emphasis on terrestrial vertebrate species. Warehouse facilities that consent to and help facilitate inspections of cargo and cargo handling procedures, such as providing training to staff, and allowing inspections and control efforts to be implemented should be given incentives to maintain this proactive approach. Cargo staging area issues need to be addressed, for example, to reduce the cross-contamination between high- and low-risk cargo. Regulations need to be enforced to show that penalties not only apply, but are actively being implemented.

Centralize biosecurity efforts. The NISC was established by EO 13112 to provide coordination and planning, facilitate cooperation among the diverse federal agencies, and to take a more comprehensive approach to invasive species. However, the multiple economic, ecological, and human health impacts of invasive species create complex challenges in policy formation and governmental coordination (Williams 2007), so that efforts must be centralized in order to operate cohesively and effectively. A central group acting as a liaison can bridge gaps between formal and informal, and military and civilian communications. A central group would outline the current network of the biosecurity communications in the Micronesia Region; identify communication gaps; provide information in the appropriate format for public, private, and military sectors; and be a representative for media and news releases concerning biosecurity.

Develop a biosecurity surveillance system for improved data collection, reporting, and information sharing network. There is a paucity of available information from the military to fully assess risks associated with the unintentional and accidental movement of terrestrial vertebrate species, posing significant risks and undermining biosecurity efforts in the Micronesia Region (USDA-APHIS-WS 2010). Sustained surveillance of biosecurity risks to lead an adaptive response would decrease the risk due to changing threats and changes in the way cargo and people are moved in the future. Further, information sharing would allow programs to be fully integrated into new projects, new cargo routes, or new air and sea shipping companies.

Encourage and participate in action to preserve biodiversity. Include actions taken by joint agency collaborations, such as the Micronesia Challenge (Micronesia Challenge 2009).

Create community funding sources for local programs. Promote local programs, such as "Environmental citizenship" (Barry and Knab 2005), for local training, education, eradication efforts.

Expand and manage University programs. The universities of the region can serve as local facilities for education and training to enhance biosecurity measures.

Comprehensive and continued education is needed. Educate everyone who can help or positively influence the campaign against invasive species. Elements can include disseminating reports and

newsletters to educators, journalists, lawmakers, and business and community leaders; establishing local reporting systems for rapid response teams; developing curricula for the schools; and conducting a pre-campaign poll of island residents to gauge levels of awareness regarding species introductions/invasions and subsequent impacts (Holt 1997). Include military and military-civilian personnel.

Implement biosecurity measures for detecting myriad terrestrial vertebrate species. Biosecurity activities need to account for several species of terrestrial vertebrates in the Micronesia Region, but hazards and regulations currently driving biosecurity efforts on Guam are aimed primarily at preventing the transport and spread of BTS. Detection methods for various terrestrial vertebrate species would involve an increase in awareness, adequate training, and proper equipment for dealing with inceptions and the capabilities to report all incidences, including incidental sightings. Such an integrative approach also permits assessment of the cumulative effects of terrestrial vertebrate species movement in the region.

Ensure the number of USDA-APHIS-WS canine inspection teams at military ports. To adequately prevent the movement of BTS on military and commercial boats, the number and capacity of USDA-APHIS-WS Canine Teams should be increased in response, if necessary, to adequately cover boats departing Guam.

Enhance canine inspection teams in the CNMI. Enhance the capabilities of canine teams in the CNMI by increasing the number of personnel and canine teams available, training opportunities, the ability to conduct random inspections, and the number of inspections and amount of materials that can be inspected.

Create a centralized canine inspection station for USDA-APHIS-WS canine teams on Guam for the commercial airport, port facilities, and commercial warehouses. Make the existing canine housing facility on Guam a central inspection headquarters that houses the majority of canine teams. This centralized station may also serve as a community collection point for vertebrate terrestrial species information, and awareness/training programs, and also be a place where the public can report observations and bring specimens.

Develop a labeling and tracking system for all cargo. Implement a barcode-based data collection system, and incorporate it into a centralized biosecurity system. A barcode-based system will typically comprise any or all of the following components: barcode scanners, barcode-based mobile computers (including wireless scanners, pen/key-based terminals, and vehicle-mount computers), barcode printers, barcode labels and ribbons, and barcode data collection software. Provide funding to adequately manage and refine electronic tracking of cargo in the region. Implement adaptive management practices to continually refine the tracking abilities and the overall surveillance system.

Manage the grounds around ports to reduce populations of target invasive species. Unintentional transport of hitchhiking terrestrial vertebrate species may occur in a number of ways. Hitchhiking species may be initially attracted to certain physical or chemical conditions, such as rats nesting in

aircraft wheel wells (Vice 2010c), BTS sheltering inside shipping containers or packing material (Fritts et al. 1999), and mice feeding on grain and garbage shipments transported overseas (Baker 1994b). Use USDA-APHIS-WS-approved vertebrate-proof staging areas, spot-lighting checks at night, continual trapping, large area population suppression efforts, and sighting response capabilities.

Expand capacity and funding for control methods for BTS. While progress has been made on many aspects of BTS biology and control measures, additional or improvement of methods would facilitate control and interdiction procedures, including bait and attractants, repellents, large area suppression, additional interdiction techniques, and logistics of control measures (Colvin et al. 2005). Sustained funding to refine existing strategies and develop new methods would decrease the long-term costs of interdiction, improve efficacy, and reduce risk.

Expand capacity of barrier methods for BTS and other invasive species. Develop and use more costeffective BTS barriers systems that may permanent or temporarily deployed. Develop cost-effective barrier technologies (both physical and chemical) that keep snakes from entering cargo and for use in large- and small-area control efforts.

Develop methods for reducing the risk of transporting amphibians andr lizards. New technologies should be developed for detecting and preventing lizard and frog movement in cargo.

Improve detection methods for rodents on vessels and in cargo. Rodents are difficult to detect, whether aboard vessels, in aircraft, or within cargo. Preventing rodents from entering ports or cargo is the most cost-effective measure for reducing transport of rodent species. NAVMED P-5010-8 is the Naval Manual of Preventative Medicine, Chapter 8, Navy Entomology and Pest Control Technology (U.S. Navy BMS 2004) and outlines preventative measures for rodent control on ships. This includes proper sanitation, pier-side inspections, rat guards, increased illumination, craft/vessel movement restrictions, glue boards, snap traps, and efforts to limit access points to the vessel, aircraft, or cargo. The information available on rodent prevention measures is more extensive for vessels than that of aircraft or cargo. Current control methods for rodents in cargo consist of anti-coagulant bait, snap traps, and sticky traps. Most efforts regarding rodent presence on vessels and in cargo remain in the control realm, while methods on rodent detection are underdeveloped.

Assign trained, uniformed USFWS personnel to law enforcement at commercial and military ports.

USFWS personnel can assist in preventing incidences of smuggling, help handle and process confiscated animals, provide permits, provide education, provide assistance in handling and processing terrestrial vertebrates detected by USDA-APHIS-WS inspectors, enforce laws, and be part of rapid response plans at the border.

8.7.4 Unintentional Pathway Recommendations

8.7.4.1 Air Transportation

Comply with 100% BTS inspection policy specified in the BTS Control Plan applicable to aircraft conveyances departing Guam in both military and civilian sectors. Comply with 100% BTS inspection of military and commercial aircraft departing Guam as per the NDAA, Public Law 110-181, Section 314 that requires prohibiting the transport and spread of BTS via aircraft, and the Non-indigenous Aquatic Nuisance Prevention and Control Act of 1990 that authorizes a cooperative program to control BTS outside its historic range. Representatives of USDA, the Department Commerce, DoD, and Interior; the CNMI; the Territory of Guam; and the State of Hawai'i, who comprise the BTS Control Committee (formed in May 1993), all advocate for 100% BTS inspection of aircraft leaving Guam.

Comply with 100% BTS inspection policy specified in the BTS Control Plan applicable to aircraft conveyances departing Saipan in both military and civilian sectors. For military and commercial aircraft, the BTS Technical Working Group Plan (2009) specifies 100% BTS outbound interdiction on Saipan and other areas where incipient populations may be evident in the future, such as Tinian and Rota where Guam-based military actions are proposed.

Comply with 100% BTS inspection policy specified in the BTS Control Plan applicable to aircraft conveyances arriving to U.S. sites other than Guam, in both military and civilian sectors. For military and commercial aircraft, the BTS Technical Working Group Plan (2009) specifies 100% BTS inbound interdiction on U.S. sites other than Guam. This includes aircraft arrivals to the Hawai'ian Islands of Oahu, Maui, and Hawai'i from Guam and Saipan. Interdiction measures include inter-agency coordination, such as expanded communication networks to notify Hawai'ian airports and airfields of craft arrivals from Guam and Saipan that missed BTS inspection, and funding to increase inspection capacity for U.S.-bound aircraft departing from Saipan and Guam.

Expand the capacity of USDA-APHIS-WS canine teams for aircraft inspections on Guam. Current demand for canine inspections of aircraft arriving and departing Guam needs to be expanded to meet 100% BTS inspection policy for departing aircraft, as well as account for expected increase in air transportation activity due to the military relocation.

Enhance the capacity of canine teams in the CNMI for BTS inspections of aircraft on Saipan, Tinian, and Rota. Implementation of inspection capabilities for Saipan are necessary because Saipan receives much of its cargo from Guam and the other Mariana Islands receive most of their cargo from Saipan, and because of expected increased activity from military training and deployment missions and commercial travel. USDA-APHIS-WS canine inspections of aircraft departing Saipan need to be implemented to meet 100% BTS inspection policy for departing aircraft, and to meet expected increase in the island's air transportation activity due to the military relocation. USDA-APHIS-WS canine inspections for BTS on aircraft arriving on Tinian and Rota from Guam and Saipan are necessary to keep the islands BTS-free, protect the native ecology and the agricultural interests of each island, and to account for expected increased activity from military and commercial travel. Military training on Rota is expected to increase aircraft operating on Tinian and Rota need to be created to meet 100% BTS inspection policy for departing from Guam or Saipan that missed BTS inspection policy for departing aircraft arriving from Guam or Saipan that missed BTS inspection at departure point, and to account for expected increase in the island's air transportation activity for the material arriving from Guam or Saipan that missed BTS inspection policy for departing aircraft, to inspect aircraft arriving from Guam or Saipan that missed BTS inspection at departure point, and to account for expected increase in the island's air transportation activity (arrivals/departures) due to the military relocation.

Increase aircraft inspections for BTS and other terrestrial vertebrate species during seasonal peaks in military and commercial air transportation to and from Guam. More commercial flights depart Guam during the summer months, which may reflect peak tourist season, school summer recess, and summer holiday travel (Vice and Pitzler 2008). During these seasonal peaks, aircraft departing Guam, when inspected for BTS, should also be screened to detect terrestrial vertebrate pests, such as amphibians and other reptile species.

Assign at least one USFWS personnel at military and commercial airports. USFWS personnel can assist in preventing incidences of smuggling, help handle and process confiscated animals, assist in the handling and processing of terrestrial vertebrates detected by USDA-APHIS-WS inspectors, enforce laws, and be part of rapid response plans at the border should an aircraft-related incidence occur.

Conduct an internal and external inspection on military aircraft arriving to Guam. Military aircraft carrying classified cargo are exempt from inspection procedures by non-military entities and "enjoy sovereign immunity from interference by all other governmental authorities" including police, health, customs, and immigrations (U.S. Navy 2009b; Hart 2010), compromising biosecurity efforts undertaken to prevent further introductions of unwanted terrestrial vertebrate species to Guam. Certain military aircraft arrivals to Guam warrant internal and external inspections. Military aircraft arriving from locations with known IAS for which Guam is at high risk of receiving need to be inspected either before departing those locations (ideal situation) or immediately on arrive to Guam. Military aircraft that arrive to Guam from Asian ports such as those in Japan, China, and Korea should be inspected for species of mice, birds, and amphibian and reptile species trapped within cabin and cargo compartments or hitchhiking externally in wheel well compartments.

Improve rapid response capabilities at military and commercial airports on Guam, Hawai'i, Chuuk, Palau, Pohnpei, Yap, Kosrae, Marshall Islands and CNMI Islands of Saipan, Tinian, and Rota. Rapid response measures prevent the opportunity for introduced pest species to become established. Rapid response takes place at the border and post-border, at levels ranging from federal to local community involvement. Monies have already been appropriated for rapid response capabilities in the region, but the efforts implemented remain ineffective for dealing with terrestrial vertebrate species. Conduct a review of the current process for rapidly responding to border and post-border detections and casual sightings. Apply BMPs to refine and improve protocols and coordination of efforts. Conduct practice drills to hone response skills and test communications network. Expand the communication network system. Improve processes for notifying jurisdictions receiving high-risk aircraft from Guam (e.g., contains high risk cargo, missed BTS inspection before departure). Provide information on specific species like BTS to military and civilian residential communities adjacent to airports and military airfields, and allow the public to be part of rapid response programs, with involvement levels ranging from organized community watch-groups to individuals calling into a pest species hotline for immediate reporting of a sighting.

Perform internal inspections on all military aircraft during washdown procedures, both general and retrograde washdown, to detect and capture terrestrial vertebrate species located within the aircraft.

Military procedures for washing aircraft focus solely on external cleaning, with an emphasis on soils and agricultural pests like insects. Because internal cleaning and inspections are not performed, terrestrial vertebrates hitchhiking within an aircraft being washed go undetected. This includes aircraft involved in routine flight operations, aircraft transported as cargo items (via air or water transport), or those staged upon a departing aircraft carrier.

Minimize distance between washdown facilities (general and retrograde wash facilities) and airports of embarkation. Military aircraft departing from a washdown facility (general or retrograde) should cover a minimal distance to port of embarkation to prevent post-contamination prior to loading. For example, the final ROD (2010) states that after a training event on Guam is complete, "vehicles and equipment will return to the wharf or airfield" to be washed and inspected prior to being loaded on to the ships or flying off-island." However, neither washdown facility locations, nor type (general or retrograde) at military airports and airfields like Andersen AFB, the NWF, and Orote Airfield are specified.

Implement measures to control terrestrial vertebrate species at and around washdown facilities.

Terrestrial vertebrate species control efforts at washdown facilities are needed to prevent postcontamination of washed aircraft staged for loading, and to reduce populations of pest species in surrounding areas. Control efforts include constructing USDA-APHIS-WS-approved species-proof barriers around secured washing and staging areas, collection/screening of wastewater run-off, and implementation of trapping and perimeter searches for pest species like BTS and other terrestrial vertebrate species. Implementation of snake trapping and snake barriers will not assist in address issues with other vertebrate taxa such as flighted birds, amphibians, and some mammals and of course suggested measures to protect against vertebrates will also not reduce risk from other taxa groups such as invertebrates.

Military retrograde and general washdown procedures for aircraft departing Guam for the Hawai'ian Islands are not specifically for detecting hitchhiking terrestrial vertebrate pest species. Because BTS presence is likely missed by external washing and inspection procedures for aircraft departing Guam, transporting these aircraft does not comply with 100% BTS inspection of military and commercial aircraft departing Guam as per the NDAA, Public Law 110-181, Section 314 that requires prohibiting the transport and spread of BTS via aircraft to other U.S. locations. Further, other terrestrial vertebrate pest species are not targeted, and they are likely missed during inspections.

Conduct inspections on commercial/private aircraft arriving to Guam, and those departing Guam that do not meet the BTS criteria for screening exemption. Currently, aircraft departing Guam are typically inspected externally for BTS, using visual and/or USDA-APHIS-WS canine Inspection techniques. Internal aircraft inspections (both arrivals and departures) do not typically occur, even when departing aircraft fail to meet criteria for exemption, for example, if the aircraft has been on the ground more than 3 hours, was left on the tarmac overnight, or is dispatched immediately for emergency and medical needs. Further, there are currently no aircraft departure screenings to detect terrestrial vertebrate species other than BTS. Inbound commercial and private aircraft are rarely inspected, internally or externally.

Examples include planes pulled into service after being in storage or in a repair facility, privately owned or leased aircraft, charter planes, and airfreight aircraft.

Provide a pre-clearance staging area for all military aircraft requiring immediate departure from Guam. Urgent military missions such as search and rescue (CSAR) and medical evacuation (MEDEVAC), immediate humanitarian efforts, or special mission deployments by the military will not be delayed to accomplish a BTS (or other terrestrial vertebrate species) inspection. A USDA-APHIS-WS terrestrial vertebrate species-proof staging area can be built and staffed to accommodate aircraft solely for immediate departure at Andersen AFB and applicable airfields on Guam, including sustained funding and implementation of control measures in and around staging areas such as trapping, spotlight searches, bait stations, and USDA-APHIS-WS canine team inspections for BTS, trapping and baiting for rodent species, and toad-proof barriers for anurans.

Provide USDA-APHIS-WS-approved temporary barriers for military and commercial aircraft left on the tarmac overnight. The greatest concern regarding aircraft parked on the tarmac overnight is the potential for terrestrial vertebrate species to access wheel wells and baggage holds (Vice and Pitzler 2008). Temporary barriers minimize the probability of terrestrial vertebrate species access to stationary aircraft left unattended overnight. This recommendation would be fulfilled through the re-authorization of the BTS Control and Eradication Act of 2004 (H.R. 3479).

For military and commercial sectors, formalize a notification process for destinations receiving aircraft from Guam that missed BTS inspection, including creating increased capabilities for responding to notifications. The system that currently exists for notifying destinations that an aircraft departed from Guam without a BTS inspection is an informal process and is not necessarily followed. When notification is made, there is typically a limited response; locations do not have the ability to respond to those arriving aircraft. While the DoD has a more formal notification process, destination locations still lack response capabilities (Vice, personal communication).

Coordinate biosecurity among contractors (military and civilian) involved in regional military air transportation. Entities involved in air transportation activities need to be included in biosecurity measures to ensure regulatory compliance, close gaps in inspection processes, and improve effectiveness of inspection efforts. For example, the military recently solicited for Transient Alert Aircraft services on Andersen AFB, Guam (30 June 2010), to perform numerous and diverse services, including aircraft movement and operations, safety management, special events support, emergency and training support, requested vehicle escorts, and management of publications and forms (U.S. Air Force 2010). Mitigation includes establishing agreements to facilitate inspections, determining communication networks, and implementing efficient biosecurity measures.

Expand control efforts to reduce BTS populations around commercial and military airport and airfield facilities. Reducing pest populations at military and commercial aircraft arrival and departure points reduces the probability of contamination from surrounding sources, and limits the attraction by predatory species to sources of prey. Control efforts, which are already being performed for BTS,

warrant expansion of efforts, including ground searches, area-wide trapping and suppression efforts, upkeep of perimeter fencing, and fence line searches.

Expand control efforts to reduce rodent populations around commercial and military airport and airfield facilities. Control of rodents is usually done on a response-basis such that detected rodent evidence will typically illicit the response to trap. Response to rodents or rodent evidence detected (feces, evidence of gnawing) in airport buildings or the surrounding grounds should be immediate. Even a single mouse or rat species can endanger aircraft passengers and compromise aircraft operations by gnawing at cables and wiring (WHO/HQ 1995). The Governments of Guam and the CNMI might consider establishing and enforcing sanitation codes and standard operational control methods as practical ways of minimizing and eliminating pest species habitat and food sources at cargo warehouses, airports, ports, and storage areas; however, stable, long-term funding for enforcement would be necessary.

Address military-related aircraft training and operations. Aircraft training exercises that use either improved (paved runway) or unimproved (unpaved landing sites) to practice landing/takeoff and air field support (including loading/unloading of fuel, munitions, cargo, and personnel), need to implement and manage biosecurity measures, such as those used for BTS (e.g., USDA-APHIS-WS approved snake-barriers, spotlight/hand-capture, and trapping) and rodents (e.g., trapping), as well as for species not usually targeted, such as geckos and frogs.

Facilitate training/education programs regarding terrestrial vertebrate pest species for inspectors. Train personnel to detect myriad species and provide continued education on species updates, such as changes to regulations and new pest species listings. Hold regular meetings to discuss pertinent issues and needs pertaining to inspection/detection at pre-border and border screenings.

There are limited methods for dealing with terrestrial vertebrate pest species detected aboard aircraft. Biosecurity measures for responding to incidents of terrestrial vertebrate pest species aboard aircraft are limited; for rodents, snake species, and insects, aircraft fumigation is an option, but it does not guarantee finding or exterminating such species detected within the aircraft, and it does not specifically target amphibian species.

Expand capacity at Guam's airports and airfields (military and commercial) to conduct comprehensive terrestrial vertebrate pest species inspections of arriving and departing aircraft. Inspections at operational airports and airfields on Guam may not adequately detect a terrestrial vertebrate invasive species moving in aircraft for various reasons like outdated equipment, understaffing, or inadequate regulation and enforcement.

Agricultural inspections at operational airports and airfields on Guam may not adequately detect a terrestrial vertebrate invasive species moving in aircraft. Agricultural inspections focus on plant pests and diseases such as plant pathogens and insect species, hence they do not directly inspect for, or report on, terrestrial vertebrate pests.

Rapid response measures for aircraft detections need to address terrestrial vertebrate pest species in addition to BTS. Rapid response is necessary for preventing species spread at the border and postborder via responses to species sightings. Rapid response measures for BTS are insufficient for responding to and preventing introductions of other terrestrial vertebrate species like frogs and rodents. In a more ideal world there would be response teams for each taxa group, but its unlikely that this can be achieved. Micronesia and Hawai'i currently do have a regional response team of highly training IAS responders who's training has been based on one taxa group, alien snakes but it should be clear that that training while focused on alien snake ED and RR also took into consideration the reality of the situation and therefore was for many years provided in a broadened manner so that trained responders could in fact support response actions to various taxa. This was done in part since the reality is that for most of the islands of Micronesia, the same responders will be call on for most taxa so as much as possible the alien snake training was conducted with the understand of a board array of concepts and tools needs to be addressed as team members will likely participate in responses to multiple taxa groups. And this in fact has happened and will continue to happen. The regional response team has supported response and detection work on a variety of snake species as well as lizards. Ultimately much of the underlying components of a response situation will in fact be standardize (or should be) and with appropriate field leadership and some individuals to lead the specific field activities modified for the correct taxa group then successful responses can be mounted across taxa groups by the same core set of well trained responders. Incident command structure is what the alien snake team used in the past to set up and conduct its field work and all responses regardless of taxa group should be following the same or similar format adjusted as needed for the specifics of that group. This flexibility is in fact part of the core concept of ICS training. What the lacking is training for more individuals, especially for the non-U.S. jurisdictions and dedicated leadership or coordinators. The ability to training additional staff for ED and RR work is readily available if courses can be provided on site (within the various jurisdictions). Coordination and leadership for response activities could come from a variety of sources and it may be worthwhile to utilized the emergency response planning documents prepared by the RRT Coordination office in conjunction with each jurisdiction as these existing materials will provide a guideline for how best to develop a more generic response capacity for the region. Additionally, IS coordinators for each jurisdiction as well as a region IS position would greatly enhance the ability to respond effectively to expected incursions of IAS throughout the region.

Expand financial resources in the CNMI (Saipan, Tinian, Rota primarily) to maintain expensive control programs. Efficient detection and prevention of introductions of terrestrial vertebrate species depends on biosecurity measures implemented and the resources allocated to accomplish them, such as border inspections, control and eradication efforts, and rapid response programs. For example, lack of funds to purchase mice for BTS trapping efforts on Tinian create a risk in delaying or ceasing control/eradication efforts (T. Castro, K-9 Dog Handler, BTS Program, CNMI, USDA 2010).

Communication is inadequate between the military and BTS inspection officials on Tinian to allow for proper inspections of aircraft associated with military training to occur. Develop effective SOPs for communication between groups that promote formalized processes for inspecting all aircraft arriving on Tinian from Guam.

Change procedures for canine cargo inspections at indoor warehouse facilities. Canine inspections at indoor warehouse facilities are compromised when exhaust fumes from operating equipment such as trucks and forklifts cannot properly vent from the building, thereby influencing detection capabilities of dogs. Implement a hiatus of equipment activity and the running of ventilation fans half an hour prior to inspections, or move cargo to be inspected to outdoor USDA-APHIS-WS-approved staging areas.

8.7.4.2 Water Transportation

Comply with 100% BTS inspection policy specified in the BTS Control Plan applicable to vessels departing Guam in both military and civilian sectors. Comply with 100% BTS outbound interdiction for vessels departing Guam as per the NDAA, Public Law 110-181, Section 314 that requires prohibiting the transport and spread of BTS from Guam, and the Non-indigenous Aquatic Nuisance Prevention and Control Act of 1990 that authorizes a cooperative program to control the BTS outside its historic range. Representatives of USDA, the Department of Commerce, DoD, and Interior; the CNMI; the Territory of Guam; and the State of Hawai'i, comprise the BTS Control Committee (formed in May 1993), advocate for 100% BTS inspection of vessels leaving Guam.

Comply with 100% BTS inspection policy specified in the BTS Control Plan applicable to vessels departing Saipan in both military and civilian sectors. For military and commercial vessels, the BTS Technical Working Group Plan (2009) specifies 100% BTS outbound interdiction on Saipan and other areas where incipient populations may be evident in the future, such as Tinian and Rota, where Guambased military actions are proposed.

Comply with 100% BTS inspection policy specified in the BTS Control Plan applicable to vessels arriving to U.S. sites other than Guam, in both military and civilian sectors. For military and commercial vessels, the BTS Technical Working Group Plan (2009) specifies 100% BTS inbound interdiction on U.S. sites other than Guam. This includes vessels arriving to Hawai'ian Islands like Oahu, Maui, and Hawai'i from Guam and Saipan used as commercial, military, and military-contracted cargo and barge shipping vessels, and vessels used for military training and mission deployment. Interdiction measures include inter-agency coordination, such as expanded communication networks to notify Hawai'ian seaports of vessel arrivals from Guam and Saipan that missed BTS inspection; funding to increase inspection capacity for U.S.-bound vessels departing from Saipan and Guam; and pre-clearance arrangements with Hawai'ian port officials, both military and commercial.

Expand the capacity of USDA-APHIS-WS canine teams for vessel conveyance inspections on Guam. Current demand for canine inspections of ocean vessels arriving and departing Guam needs to be expanded to meet 100% BTS inspection policy for departing vessels, as well as account for expected increase in water transportation activity due to the military relocation.

Enhance canine teams in the CNMI for BTS inspections of vessels on Saipan, Tinian, and Rota. Implementation of inspection capabilities for Saipan are necessary because of BTS presence on the island, because Saipan receives much of its cargo from Guam and the other Mariana Islands receive most of their cargo from Saipan, and because of expected increased activity from military training and deployment missions and commercial travel. USDA-APHIS-WS canine inspections of aircraft departing Saipan need to be implemented to meet 100% BTS inspection policy for departing aircraft, and to meet expected increase in the island's air transportation activity due to the military relocation. USDA-APHIS-WS canine inspections for BTS on vessels arriving Tinian and Rota from Guam and Saipan are necessary to keep the islands BTS-free, protect the native ecology and the agricultural interests of each island, and to account for expected increased activity from military and commercial travel. Military training on Rota is expected to increase aircraft traffic, hence increasing the probability of species transport. Current canine inspections of vessels operating on Tinian and Rota need to be created to meet 100% BTS inspection policy for departing vessels, to inspect vessels arriving from Guam or Saipan that missed BTS inspection at departure point, and to account for expected increase in the island's vessel transportation activity (arrivals/departures) due to the military relocation.

Assign at least one USFWS personnel at military and commercial seaports. USFWS personnel can assist in preventing incidences of smuggling, help handle and process confiscated animals, assist in the handling and processing of terrestrial vertebrates detected by USDA-APHIS-WS inspectors, enforce laws, and be part of rapid response plans at the border should a vessel-related incidence occur.

Conduct an internal and external inspection on military vessels arriving to Guam. Military vessels "enjoy sovereign immunity from interference by all other governmental authorities" including police, health, customs, and immigrations (U.S. Navy 2009b; Hart 2010), compromising biosecurity efforts undertaken to prevent further introductions of unwanted terrestrial vertebrate species to Guam. Certain military vessel arrivals to Guam warrant internal and external inspections. Military vessels arriving from Saipan where an incipient BTS population exists need to be screened by USDA-APHIS-WS canine teams on Guam if the vessel was not inspected at its departure point, especially if the vessel is transient and departs Guam without a BTS inspection (i.e., for emergency/medical use). Military vessels that arrive to Guam from Asian ports such as those in Japan, China, and Korea should be inspected for species of mice, birds, and amphibian and reptile species hitchhiking within cabin and cargo compartments.

Continue to expand rapid response capabilities at military and commercial seaports on Guam, Pohnpei, Palau, Yap, Chuuk, Kosrae, Marshall Islands and the CNMI Islands of Saipan, Tinian, and Rota. Rapid response measures prevent the opportunity for introduced pest species to become established. Rapid response takes place at the border and post-border, at levels ranging from federal to community involvement. The expansion of capabilities of rapid response programs would result in an increase in training and rapid response skills, while expanding communication networks. In addition, these programs provide information on species of concern, like BTS, to civilian and military, including residential communities, ajacent to seaports, and allows the public to be part of rapid response programs, with involvement levels ranging from organized community watch-groups to individuals calling into a pest species hotline for immediate reporting of a sighting.

Perform internal inspections of vessels during washdown procedures, both general and retrograde washdown, to detect and capture terrestrial vertebrate hitchhiking species. Military procedures for

washing vessels focus solely on external cleaning, with an emphasis on soils and agricultural pests like insects. Because internal cleaning and inspections are not performed, terrestrial vertebrates hitchhiking within a vessel go undetected. This includes vessels involved in routine military training and operations, military deployment missions, and vessels staged as cargo for transport. Coordinate with the on-site commanders to supervise washdown facilities and inspection areas. For general washing, the 36th ABW may provide portable high-pressure washers and a cleaning area, and future plans include repair of a 36 Transportation Squadron vehicle washing area (U.S. Navy 2005b).

Minimize distance between washdown facilities (general and retrograde wash facilities) and seaports of embarkation. Military vessels departing from a washdown facility (general or retrograde) should cover a minimal distance to port of embarkation to prevent post-contamination prior to loading. For example, for military embarkation operations, "...a cargo staging and vehicle washdown area would be provided in proximity, but not adjacent to, the wharf" (U.S. Navy 2009a, Vol. 1, pg. 2-11, section 2.2.3.1), and the final ROD (2010) states that after a training event on Guam is complete, "vehicles and equipment will return to the wharf or airfield" to be washed and inspected prior to being loaded on to the ships or flying off-island." However, washdown facility locations, or type (general or retrograde), are not specified by the military.

Implement measures to control terrestrial vertebrate species at and around washdown facilities.

Terrestrial vertebrate species control efforts at washdown facilities are needed to prevent postcontamination of washed vessels staged for loading, and to reduce populations of pest species in surrounding areas. Control efforts include constructing USDA-APHIS-WS-approved species-proof barriers around secured washing and staging areas, collection/screening of wastewater run-off, and implementation of trapping and perimeter searches for pest species like BTS and other terrestrial vertebrate species.

Conduct inspections on commercial and private vessels arriving to and departing Guam. Comply with 100% BTS outbound interdiction for vessels departing Guam as per the NDAA, Public Law 110-181, Section 314 that requires prohibiting the transport and spread of BTS, by conducting inspections on vessels departing Guam. Commercial and private vessels are rarely inspected, internally or externally. Such vessels include but are not limited to boats used for fishing, recreational sailing, and those in the charter industry. Expand the use of visual and USDA-APHIS-WS canine team inspections. Expand vessel inspections to include terrestrial vertebrate species other than BTS and rodents, and conduct internal vessel inspections for rodent, snake, and amphibian populations.

Provide a pre-clearance staging area for all military vessels requiring immediate departure from

Guam. Compliance with 100% BTS inspection of vessels leaving Guam is not achieved if urgent military missions, immediate humanitarian efforts, or special mission deployments by the military depart without delay for a BTS (or other terrestrial vertebrate species) inspection. Such vessels include but are not limited to amphibious vessels like Landing Craft Air Cushions (LCAC), patrol boats such as PACV/ACV, PBL, PBR, and PCF, and rigid inflatable boats. A USDA-APHIS-WS terrestrial vertebrate species-proof staging area can be built and staffed to accommodate applicable vessels for immediate dispatch from

Guam at seaports and applicable beach launch sites (for amphibious craft), including sustained funding and implementation of control measures in and around staging areas such as trapping, spotlight searches, bait stations, and USDA-APHIS-WS canine team inspections for BTS, trapping and baiting for rodent species, and toad-proof barriers for anurans.

Provide USDA-APHIS-WS-approved temporary barriers for military and commercial vessels staged on land overnight. Vessels staged overnight on land for storage, cleaning, repair, or special deployment offer hitchhiking terrestrial vertebrate species access to external and internal compartments and storage holds. Temporary barriers minimize the probability of terrestrial vertebrate species access to vessels left unattended overnight.

Coordinate biosecurity among contractors (military and civilian) involved in regional military water transportation. Entities involved in water transportation activities need to be included in biosecurity measures to 1) ensure regulatory compliance, 2) close gaps in inspection processes, and 3) improve effectiveness of inspection efforts. Mitigation includes establishing agreements to facilitate inspections, determining communication networks, and implementing efficient biosecurity measures.

Expand control measures to reduce pest species populations around commercial and military seaport and beach access point facilities. Reducing pest populations at military and commercial seaports and beach access points where vessels arrive and depart reduces the probability of contamination from surrounding sources. Efforts include but are not limited to ground searches, upkeep of perimeter fencing, implementing USDA-APHIS-WS-approved terrestrial vertebrate species-proof barriers, and specific trapping for species of rodents and snakes. When rodents or rodent evidence (feces, evidence of gnawing) is found in buildings or the surrounding grounds, immediate control steps must be taken. Even a single mouse or rat species can endanger the health of ship passengers and compromise vessel operations by gnawing at cables and wiring. The Governments of Guam and the CNMI might consider establishing and enforcing sanitation codes as a practical means of minimizing and eliminating pest species habitat and food sources at cargo warehouses, airports, ports, and storage areas, and even establishing a regulatory basis for pre-clearance of cargo arrivals and departures; however, stable, longterm funding for enforcement would be necessary.

Address military-related vessel training and operations. Vessels used in training exercises at seaports or at beach access points require internal and external inspections for terrestrial vertebrate species, especially BTS. Further control measures should also be implemented at least for BTS (e.g., USDA-APHIS-WS-approved snake-barriers, spotlight/hand-capture, and trapping) and rodents (e.g., trapping, baiting), as well as for species not usually targeted, such as geckos and frogs.

Facilitate training/education programs regarding terrestrial vertebrate pest species for inspectors.

Train personnel to detect myriad species and provide continued education on species updates, such as changes to regulations and new pest species listings. Hold regular meetings to discuss pertinent issues and needs pertaining to inspection/detection at pre-border and border screenings.

Increase vessel inspections for BTS and other terrestrial vertebrate species during seasonal peaks in military and commercial water transportation to and from Guam. This recommendation addresses seasonal increases in military vessel traffic, private vessel traffic, and commercial ship and barge traffic. During these seasonal peaks, when vessels departing Guam are inspected for BTS, they should also be screened to detect terrestrial vertebrate pests, such as amphibians and other reptile species.

Military retrograde and general washdown procedures for vessels departing Guam are not specifically for detecting hitchhiking terrestrial vertebrate pest species. Foremost, because BTS presence is likely missed by external washing and inspection procedures for departing vessels, movement of these vessels does not comply with 100% BTS inspection policy, as per the NDAA, Public Law 110-181, Section 314 that requires prohibiting the transport and spread of BTS via vessels.

Agricultural inspections at operational seaports on Guam may not adequately detect a terrestrial vertebrate invasive species moving in vessels. Agricultural inspections focus on plant pests and diseases such as plant pathogens and insect species, and do not directly inspect for or report on terrestrial vertebrate pests.

Expand capacity at Guam's seaports (military and commercial) to conduct comprehensive terrestrial vertebrate pest species inspections of arriving and departing vessels. Inspections at operational seaports on Guam may not adequately detect a terrestrial vertebrate invasive species moving in a vessel because of outdated equipment, understaffing, or inadequate regulation and enforcement.

Develop new methods and further develop current methods for detecting and controlling terrestrial vertebrate pest species aboard vessels. There are limited methods for dealing with terrestrial vertebrate pest species aboard vessels. Biosecurity measures aboard vessels include adhering to good sanitation practices (e.g., proper food storage and garbage disposal), routine checks by crewmembers (e.g., for rodent droppings, cast skin from ecdysis), screening all cargo coming aboard (e.g., on Guam and Saipan for BTS), and active trapping and baiting programs. Methods implemented must target multiple species. For example, methods that specifically target rodents do not guarantee effectiveness on other pest species such as amphibians.

Rapid response measures for vessel detections need to address terrestrial vertebrate pest species in addition to BTS. Rapid response is necessary for preventing species spread at the border and postborder via responses to species sightings. Rapid response measures for BTS are insufficient for responding to and preventing introductions of other terrestrial vertebrate species like frogs and rodents.

Expand financial resources in the CNMI (Saipan, Tinian, Rota primarily) to maintain expensive control programs. Efficient detection and prevention of introductions of terrestrial vertebrate species depends upon biosecurity measures implemented and the resources allocated to accomplish them, such as border inspections, control and eradication efforts, and rapid response programs.

Improve protocols for inspecting the holds of commercial and military ships. Transit times for ships sailing between Guam and Saipan are less than 1 day, increasing the probability of survival for species

stowed aboard. Ship inspections are inadequate and performed perfunctorily due to time and staffing constraints. Regulations only apply to cruise ship vessels but not routinely and not entirely.

Conduct USDA-APHIS-WS inspections on vessels staged at Guam Shipyard facilities. There is no mention of impact or mitigation measures for the increased activity at the Guam Shipyard as a result of military activity. The Guam Shipyard provides vital shore industrial support, repair, maintenance, overhaul, and dry-docking services to military vessels such as those of the Military Sealift Command, Coast Guard, and local federal agencies on island. They provide authorized repair to Jones Act commercial ships such as Matson Navigation and Sealand Services, and shore support services to GovGuam agencies. Guam Shipyard has facilities and capabilities not found elsewhere in the Western Pacific, including a foundry, the largest motor rewind facility in the Pacific, a special building for environmentally controlled sandblasting and painting, micro-miniature circuit board repair, corrosion control, and an industrial laboratory. It is the only facility in the Western Pacific certified by the U.S. Department of Transportation to perform re-certification requirements on breathing air and high pressure air cylinders. With these amenities and services, biosecurity measures must be implemented and maintained at Guam Shipyard. Such measures would include building and maintaining perimeter fencing and vertebrate-proof staging areas, using USDA-APHIS-WS canine team inspections (e.g., of facilities, stored vessels), adhering to proper sanitation and material storage procedures, enforcing noncompliance such as unpermitted actions like the loading of cargo (Aguon 2009), and continued trapping (e.g., rodents, snakes, geckos).

Increase inspection frequency and quality for commercial shipping vessels from the major shipping lines inbound to Guam. Commercial shipping vessels calling on the Port of Guam are typically cleared rapidly, within 30 minutes, by GCQA (Merefalen, personal communication), with emphasis on regulated waste inspections and reviewing cargo manifests. Both the number and thoroughness of inspections need to be increased, with expanding capacity to randomly inspect vessels without delaying shipping schedules. This requires increased staffing and training of inspection personnel and strong communication between port officials, inspection agents, and vessel owners/operators.

Require the use of rat guards on mooring lines. Military and commercial vessels at seaport facilities in the Micronesia Region should be required to use rat guards on mooring lines. Currently, rat guards are used at ports with known rodent infestations. Internal Health Regulations only require rat guards to be in place where plague is endemic to the port (Regulation 40-12 SECNAVINST 6210.2A AFR 161-4, DoD, 1992, Section 9, p 2). However, ships may harbor insidious rodent populations, or unknown rodent infestations may occur at seaports; therefore, rat guards should be made a standard requirement.

Rat guards on mooring lines may not prevent BTS from ship access. Use of rat guards by vessels in port may not prevent BTS or other arboreal species access to the ship via mooring lines. The maximum diameter of a rat guard is 122 centimeters (48 inches) or 96 centimeters (38 inches) (NAVMED P-5052-26 2008, BUMED Instruction 6250.14A Feb 16, 2001).

Amphibious craft laydown locations and facilities for storing, maintaining, and deploying amphibious vehicles (chapter 5, FEIS/FOEIS 2010) should incorporate control efforts to prevent transport and

Chapter 11: Terrestrial Vertebrate Species

spread of terrestrial vertebrate hitchhikers that could contaminate vessels. Amphibious vehicle laydown areas are required to store, wash down, maintain, and deploy amphibious vehicles, such as landing craft and amphibious assault vehicles. LCACs would also utilize this area. Specific components of the laydown area include two new concrete ramps, which are similar to recreational boat ramps seen at private marinas, paving for amphibious vehicle parking, personal vehicle parking, staging equipment, amphibious vehicle washing, four support buildings for administration, small boat storage, and maintenance

http://guambuildupeis.us/documents/final/volume 1/Vol 01 Ch02 Overview of Proposed Actions.p df.

There are proposed to be as many as 4 LCACs, 14 amphibious assault vehicles, and 8 small reconnaissance boats permanently based in such an area. Recommendations for amphibious craft laydown locations include constructing and maintaining USDA-APHIS-WS-approved terrestrial vertebrate species-proof barriers, implementing measures to control and reduce pest populations within buildings, in stored/staged vehicles, and the on surrounding grounds. The governments of Guam and the CNMI might consider establishing and enforcing sanitation codes as a practical means of minimizing and eliminating pest species habitat and food sources; however, stable, long-term funding for enforcement would be necessary.

Implement protocol for preventing terrestrial vertebrate species transport via amphibious vehicle operation/use or transport. Amphibious military vehicles are both terrestrial and marine vessels, and as such, are capable of transporting and spreading terrestrial vertebrate hitchhikers over land and water (U.S. Navy 2005c). Amphibious vehicles include, but are not limited to, amphibious armored personnel carriers, amphibious assault vehicles, amphibious land rovers, amphibious bikes and ATVs, amphibious trucks and barges such as lighter, amphibious resupply, cargo vehicles, hovercrafts, and LCAC (Figures 11-3a to 3c). The amphibious task force would require an area to load and unload personnel, vehicles, and other cargo. Equipment cleaning and inspections associated with bio-hazard and customs requirements would also occur in this area. These operations are collectively referred to as waterfront embarkation. The amphibious ships would be berthed at Victor Wharf (the wharf traditionally assigned for amphibious shipping in Apra Harbor). A new port operations building would be constructed at the wharf, and a cargo staging and vehicle washdown area would be provided in proximity to but not adjacent to the wharf. Washdown facilities should follow biosecurity protocol (e.g., routine inspection of facilities and equipment staging areas, collection/screening of wastewater run-off, perimeter fencing, lighting for night activities, USDA-APHIS-WS-approved vertebrate-proof staging areas).

Figures 11-3a to 11-3c:





Types of Amphibious Vessels and Vehicles



a. LARC-V), b. AAV, c. LCAC Sources: a. Guide to South Padre Island; b. Defense Industry Daily, LLC; c. .U.S. Navy, Mark Patterson II

Implement terrestrial vertebrate species inspection procedures for vessels with ramp-loading capabilities. Vessels capable of loading at piers, wharves, or beaches via a ramp with direct access to the hull are used in support of military activity to transport equipment, troops, tracked or wheeled vehicles, and amphibious crafts to beachheads or piers via a ramp with direct access to the hull. These include Roll-on/Roll-off Ships, Landing Craft Utility vessels (Figures 11-4a to 4d), Joint High Speed Vessels (JHSV), and LCAC. Hitchhikers can gain access to these vessels when ramps are deployed, or from the cargo load.

Figures 11-4a to 11-4d: Landing Craft Utility Vessels With Direct Access To Hull From Beach



Sources: a. Lawrence Livermore National Laboratory; b.US Air Force, Staff Sgt. D. Myles Cullen; c. US Navy, 1st Class David A. Levy; d. US Navy, 2nd Class Bradley J. Sapp

Implement terrestrial vertebrate species inspection procedures for high-speed-military vessels operating in the Micronesia Region. HSV serve as Logistic Support Vessels, provide a technically advanced and highly capable platform for deployment of troops, equipment, and vehicles, and are advantageous because of their payload capacity, high-speed transport, and distance capabilities. Such vessels include the HSV Westpac Express catamaran (Marine Corps) operating in the area of Guam, Okinawa, and Japan (Tack 2010), HSV, JHSV, and LCAC (Figures 11-5a to 5d) The high speeds mean forces and cargo reach destinations in a shorter time with shorter intervals between trips. Shorter transit times equates to increased probability of species survival during transport, the long-distance capabilities increase the range of potential spread of species, and increased payload capacities along with greater diversity in types of cargo transported equates to a higher probability of species presence.

High Speed Transport Vessels

5

Figures 11-5a to 11-5d:







5.b.



a. HSV/TSV cutaway, b-c. TSV-1X Spearhead, d. HSV-2, l. Westpac Express Source: Defense Industry Daily, LLC

Implement USDA-APHIS-WS inspections for aircraft carriers arriving and departing Guam. Given their ability to embark different combinations of aircraft, carriers are vessels that are highly flexible naval platforms. If the Port of Guam becomes a home port for an aircraft carrier fleet and/or is a port of call for visiting/transiting aircraft carrier activity in the Micronesia Region, USDA-APHIS-WS terrestrial vertebrate inspections on both arriving and departing carriers should be conducted, including staged equipment. Spell out criteria for inspection process; comply with 100% BTS inspection policy specified in the BTS Control Plan applicable to ocean vessels departing Guam, and inspect arriving carriers when the last port of call was in a country of concern.

8.7.4.3 *Air Cargo*

8.7.4.3.1 Military Air Cargo

Recommendations in the military air cargo pathway focus on cargo itself as a mode of species transport, including how the cargo is packed and handled, the cargo conveyance (e.g., crate, container, pallet, box, individual items), and the associated packing material used. Overlap occurs between commercial and military sectors. Military air cargo includes cargo transported for the military via both commercial (military-civilian contracts) and military routes. For example, military-civilian contracted air shipments include cargo for military use that is ordered and received by commercial businesses for pickup by military personnel or military-civilian subcontractors. Military transport includes systems owned by, contracted for, or controlled by DoD; for example, U.S. Transportation Command (USTRANSCOM) (DoD 2003, 2004). Military air cargo poses a risk of terrestrial vertebrate species transport because transport typically involves short travel durations (increased species survival), species harborage is climate controlled (aircraft cabins), types of cargo are considered high-risk because of their use (e.g., personnel field gear and training equipment, vehicles), and varying inspection procedures (arrivals versus departures, immediate versus pre-scheduled flights).

Expand capacity of the USDA-APHIS-WS canine program on Guam to comply with 100% BTS inspection policy of outbound military air cargo. The canine detection programs are an efficient way to comply with 100% BTS inspection policy for military air cargo departing Guam, per the NDAA, Public Law 110-181, Section 314.

Establish capacity of the USDA-APHIS-WS canine program on Saipan to comply with 100% BTS inspection policy of outbound military air cargo. The canine detection programs are an efficient way to comply with 100% BTS inspection of military cargo departing Saipan, per the NDAA, Public Law 110-181, Section 314. The presence of BTS on Saipan warrants inspection of outbound cargo to prevent spread and transport of the species from the island.

Establish capacity of the USDA-APHIS-WS canine program on Tinian and Rota to comply with 100% BTS inspection policy of outbound military air cargo. The canine detection programs are an efficient way to comply with 100% BTS inspection policy for military air cargo departing Tinian and Rota, per the NDAA, Public Law 110-181, Section 314 requiring interdiction for areas where incipient populations may be evident in the future.

Implement rapid response procedures for terrestrial vertebrate pest species involving military air cargo shipments and transport, as for BTS. No response networks or capabilities exist for species other than BTS, either on Guam or the CNMI. Train personnel involved in the cargo transport and inspection processes about the importance of pest interdiction at the border. Include skills training for identifying, capturing, and containing detected species. Expand capacity for initiating rapid response efforts at the border, as well as post-border, and create the capacity to perform random inspections of cargo imports as a preventative measure. Develop clear response plans with specific goals and objectives, as well as roles and responsibilities.

Conduct USDA-APHIS-WS canine inspections for BTS on Tinian and Rota of inbound military air cargo from Guam and Saipan. Prevention is touted as the most cost-effective measure in biosecurity efforts against biological invasion. To prevent the insidious spread of BTS to Tinian and Rota via the transportation of military air cargo shipments during proposed relocation, adherence to the 100% BTS outbound inspections by USDA-APHIS-WS canine teams on Guam and Saipan should be coupled with inbound USDA-APHIS-WS canine inspections on Tinian and Rota for: 1) high-risk cargo items, 2) air cargo shipments that departed Guam and Saipan without a BTS inspection, 3) cargo conveyances that appear damaged, and 4) random checks for BTS and other terrestrial vertebrate pest species. Supporting military cargo that is air shipped to Tinian and Rota from Guam or Saipan in advance of the training exercise is subject to the routine cargo inspection processes conducted on Tinian and Rota for inbound cargo. Military air cargo shipment arrivals to Tinian and Rota need to be thoroughly checked by CNMI Quarantine Inspectors to ensure that a BTS inspection was conducted on Guam and/or Saipan, and shipments are not harboring other terrestrial vertebrate pest species such as mice or frogs (U.S. Navy 2005b). A USDA-APHIS-WS-approved terrestrial vertebrate species-proof barrier used at entry points on Tinian and Rota for staging inbound military air cargo for inspection would help prevent unwanted species introductions.

Military cargo for airdrop on Saipan, Tinian, and Rota warrant thorough USDA-APHIS-WS canine inspection before departing Guam. Air-dropped military cargo departing Guam must be thoroughly cleaned and packed to facilitate USDA-APHIS-WS inspections for BTS and other terrestrial vertebrate pest species immediately prior to cargo loading or for staging in a USDA-APHIS-WS-approved area until departure.

Military procedures for cleaning gear and equipment used after training and field operations do not target terrestrial vertebrate pest species. Tent cleaning and inspection processes emphasize agricultural pest risks and do not adequately address the risk of transporting an invasive terrestrial vertebrate species. The emphasis on preventing the movement of invasive species associated with tent cities is on departure from Guam and BTS. No emphasis is placed on the risk of bringing new invasive species to Guam.

Current agricultural inspections of military air cargo do not target terrestrial vertebrate species. Inbound military air cargo is subject to routine inspection processes conducted by respective jurisdictions, like Guam and CNMI Customs and Quarantine Inspectors; however, agricultural inspections of military air-shipped cargo at military and commercial airports on Guam, Saipan, Tinian, and Rota focus on detecting plant pests and pathogens, and do not target terrestrial vertebrate species like BTS, frogs, and mice.

All military air cargo departing Saipan is to be cleaned, inspected, and immediately loaded on the aircraft for transport. Some items included in military cargo are high-risk due to their exposure to the outdoors, such as camping gear. To prevent the spread of BTS from Saipan, military air cargo that has been thoroughly cleaned should receive USDA-APHIS-WS canine inspection for BTS, and be loaded quickly and efficiently. Immediate loading of cargo reduces the risk of contamination of staged cargo.

Facilitate inspection of military air cargo shipments to improve BTS detection by USDA-APHIS-WS canine teams. Detection of BTS via canine and/or visual inspection is less effective if cargo is: 1) sealed within a conveyance container or crate, 2) complex, meaning it is not symmetrically shaped and stacked, or 3) inspected indoors with fumes from operating equipment, such as forklifts and delivery trucks. Further, BTS are less likely to be detected if the air cargo shipment is delivered to the port area and loaded, with minimal disturbance, directly onto the aircraft; the nocturnal habits of the BTS make this assumption important during daylight hours (Vice and Pitzler 2008).

Develop a labeling and tracking system for high-risk military air cargo. The ability to label and track high-risk military cargo shipments and their inspection history can streamline the transportation process and open avenues for implementing pre-clearance procedures while still maintaining biosecurity from terrestrial vertebrate pest species. High-risk cargo includes cargo originating from high-BTS-density areas, break bulk items, and outdoor items. Examples of high-risk military air cargo include construction equipment/materials, military equipment returning from a near-jungle bivouac, and cargo used in military training and deployment missions. Because outbound air cargo items originate from numerous sources throughout Guam (Vice and Pitzler 2008), a labeling and tracking system can help to identify air shipments that: 1) have been exposed to high-risk areas, 2) contain high-risk cargo items, and 3) have received official inspections, with information including the date and location of inspection, and name of inspector. Implement a barcode-based data collection system, and incorporate it into a centralized biosecurity system. A barcode-based system will typically comprise any or all of the following components: barcode scanners, barcode-based mobile computers (including wireless scanners, pen/key-based terminals, and vehicle-mount computers), barcode printers, barcode labels and ribbons, and barcode data collection software.

Coordinate USDA-APHIS-WS agreements with military and non-military air cargo shipping agencies to prevent terrestrial vertebrate species transportation. Despite high levels of cooperation by most cargo export entities, USDA agents still make regular discoveries of previously unknown cargo handling processes or companies operating on or out of Guam, and there are several private companies on Guam that refuse to provide information on, and access to, outbound cargo for inspection purposes (Vice and Pitzler 2008). Expand capacity for inspections of cargo handling and packing facilities, with requirements for: 1) allowing frequent inspections (e.g., USDA-APHIS-WS canine, visual searches), 2) being subject to random inspections, 3) more stringent packing and handling procedures (e.g., inspections of complexpacked cargo prior to packing), 4) requiring use of vertebrate species-proof barriers, and 5) implementing long-term pest species control programs at facilities. Coordinate agreements and procedures with air cargo shipping agencies for handling cargo, including packing, over-land transport, cargo-staging, palletizing, USDA-APHIS-WS canine inspection, and final loading. Require packers to individually handle and pack cargo items, especially those labeled as high risk. Provide personnel training and equipment for dealing with detections. It is recommended that air cargo be packed and tightly contained rather than remain as bulk. The probability of visually detecting species like BTS in complex cargo is lower than in cargo with few potential hiding places; for example, cargo that is symmetrically shaped, stacked, palletized, and tightly wrapped will have fewer hiding places than loosely packed, unpalletized bulk materials (Vice and Pitzler 2008).

The military personnel (734th Air Mobility Squadron on Andersen AFB) responsible for the packing process must be trained in proper species' identification of White List and Black List species. When building up pallets, Air Mobility Squadron personnel will handle and stack each box individually; therefore, unless a hitchhiker is already inside the box or crate when it arrives at the warehouse, it is likely to be detected. Address the issue of hitchhikers already packed when arriving at military warehouses by expanding inspection capabilities and increasing stringency in packing/handling of cargo; without this, there is a gap in biosecurity for the military sector, and an increase in the potential for transporting BTS from Guam. Aircraft operate 24 hours a day, but with the exception of trans-shipments originating outside of Guam, any cargo that is loaded onto an aircraft needs to be inspected by the USDA-APHIS-WS canine team.

Reduce site-specific BTS populations at military airports and airfields on Guam and Saipan to support interdiction measures. Implement BTS control efforts at military airport and airfield facilities and their surrounding areas. Such measures include but are not limited to spotlight searches and perimeter trapping. The Governments of Guam and the CNMI might consider establishing and enforcing sanitation codes as a practical means of minimizing and eliminating BTS habitat and food sources at cargo warehouses, airports, and seaports, and even establishing a regulatory basis for pre-clearance of cargo arrivals and departures; however, stable, long-term funding for enforcement is necessary.

Reduce site-specific terrestrial vertebrate pest populations at military airports and airfields on Guam and Saipan. Similar to measures for BTS, specific control measures for terrestrial vertebrate pests like rodents, amphibians, and lizard species should be implemented around military air transportation activities to reduce local populations and decrease probability of species transport. The Governments of Guam and the CNMI might consider establishing and enforcing sanitation codes as a practical means of minimizing and eliminating pest species habitat and food sources at cargo warehouses, airports, seaports, and storage areas, and even establishing a regulatory basis for pre-clearance of cargo arrivals and departures; however, stable, long-term funding for enforcement would be necessary.

Expand capacity of USDA-APHIS-WS to implement BTS control measures at military airports and airfields on Guam during nighttime cargo loading and unloading. USDA-APHIS-WS should conduct BTS surveillance during nighttime military cargo loading, staging, and transferring activities. Further, USDA-APHIS-WS can coordinate BTS spotlight searches of staging areas, fence lines, and any tree lines/forest areas in proximity to runways/taxiways that are designated as drop zones. These areas should be targeted during inbound and exiting traffic times (U.S. Navy 2005a). According to Figure 2.1-1 of the FEIS, there are five aviation areas (three paved, two unpaved) where nighttime surveillance should be conducted.

All military air shipments inbound to the region containing agricultural items, both food and non-food, and construction equipment, should be inspected for terrestrial vertebrate pest species. Agricultural imports are known to transport terrestrial vertebrate pest species of amphibians and reptiles (Christy et al. 2007a; Christy et al. 2007b; Vice et al. In preparation), but inspections generally look for insects and plant pathogens, and do not target terrestrial vertebrate species. Shipments typically considered

elevated risk for accidental transport include ornamental plants, agricultural produce, aquaculture shipments (including eggs and fry), live Christmas trees, and construction materials and equipment (Vice et al. In preparation).

Air cargo, including military munitions, imported to islands in the Micronesia Region and departing from Guam and Saipan should receive USDA-APHIS-WS inspections for terrestrial vertebrate pest species. Pest species of snakes and frogs (Christy et al. 2007a; Christy et al. 2007b) have been found in military air cargo and munitions arriving from outside the Micronesia Region, indicating a need for inspections of such imports, given that agricultural inspections of imports do not target terrestrial vertebrate pest species. Departure of cargo and munitions from Guam and Saipan requires 100% BTS inspection by USDA-APHIS-WS canine teams. Inspections of imports should take place during daylight hours.

Expand control measures for amphibian and reptile species detected in military air cargo. There are limited control measures in use for amphibians such as frogs and toads, and reptiles like lizards and snakes that are transported in military air cargo. Expand the capacity for responding to, and controlling, detected amphibians and reptiles in air cargo shipments.

Facilitate military-civilian relations in the CNMI for inspecting military air cargo. Improve communication between the U.S. military and government officials on Saipan, Tinian, and Rota to allow for proper inspections of cargo associated with the military, especially cargo used in military training and field exercises. Expand capacity for inspecting military equipment and vehicles transported after field training. Develop and practice cleaning procedures for military cargo used in field training as a preventative measure. Implement and practice joint-agency rapid response capabilities.

All military personnel baggage transported as cargo to and from Guam and the CNMI on military planes and helicopters should be inspected for terrestrial vertebrate species. While regulations exist for the inspection of aircraft with a focus on BTS, checked military baggage inspection does not target terrestrial vertebrates. However, such inspection is needed because military personnel checked baggage transported via military air transportation may pose a high risk for smuggling species both in and out of the region.

Monitor if seasonal peaks occur for military air cargo transportation, and expand inspection capabilities during these peaks. Monitoring is needed if military air cargo increases in volume or frequency seasonally. If seasonal peaks do occur, inspection capabilities should be expanded during these peaks for the detection of BTS and other terrestrial vertebrates.

Monitor if seasonal peaks occur for military air passenger transportation, and expand inspection capabilities during seasonal peaks. Monitoring is needed if military air passenger transportation increases in volume or frequency seasonally. If seasonal peaks do occur, inspection capabilities should be expanded during these peaks for the detection of BTS and other terrestrial vertebrates.

Expand the inspection capabilities for military airfreight containers. Military containerized cargo is considered high risk because: 1) only a portion of containers are inspected; 2) some containers are permeable to snakes; 3) containers often sit open on the tarmac outside warehouses, providing opportunities to harbor hitchhikers; 4) climate-controlled containers may be of even higher risk because they may provide optimal environmental conditions to promote the survival of a hitchhiker; and 5) there are terrestrial vertebrate species such as snakes that can survive containerized air transport. Mitigation includes use of container scanners, which are currently not available on Guam, but are available on Saipan (currently in disuse because of insufficient funds).

Create and implement protocol to reduce contamination of low-risk cargo by high-risk cargo en route as well as on the ground. Low-risk cargo may become high-risk if handling processes expose it to potential species incursion (Vice and Pitzler 2008), particularly BTS. While air cargo such as mail is considered low-risk due to its contents and processing methods, the caveats of mail being lesscontainerized than freight and incurring a longer staging time while enough mail accumulates for a shipment, remain. Mail destined to other Micronesia Islands (Palau, Chuuk, Yap) is considerably higher risk for snake incursion. The potential for contamination of mail can be reduced by implementing a more-contained method of shipment for mail and continuing the same inspection process for the mail as freight, but not within the same warehouse nor within proximity to freight so that the potential for incursion is reduced.

Expand the capacity for pre-move inspections of military household goods at the residence. Andersen AFB's traffic management office has agreed that, as part of its pre-move inspections, it will identify any household shipments containing BTS high-risk materials. Arrangements are currently being made to train the inspectors to identify potentially high-risk items during these initial site visits. The proximity of each housing area to potential BTS habitat will be considered when determining risk factors. Specify the "pre-move" inspection plan components, such as training protocol, labeling procedures, how to estimate proximity to BTS habitat, and documentation of inspections.

Inspect military household goods before they are sealed in a conveyance. Detection probability decreases when household goods are packed, crated (in 4 x 8 x 8 foot wooden boxes), and sealed at the residence before being transported to the packing agent's facility (Vice and Pitzler 2008). Close/seal cargo containers staged overnight, or erect temporary barriers and employ control methods for terrestrial vertebrate species until containers are sealed for transport.

Change procedures for canine cargo inspections at indoor warehouse facilities. Canine inspections at indoor warehouse facilities are compromised when exhaust fumes from operating equipment such as trucks and forklifts cannot properly vent from the building, thereby influencing detection capabilities of dogs. Implement a hiatus of equipment activity and the running of ventilation fans half an hour prior to inspections, or move cargo to be inspected to outdoor staging areas.

Facilitate USDA-APHIS-WS inspections of military air embarkation procedures comparable to, compatible with, and co-located with, existing Andersen AFB operations for loading and unloading cargo to and from an aircraft. The Quarantine Regulations of the Armed Forces states that cargo is subject to inspection by a representative of the USDA to prevent the introduction or spread of animal and plant diseases or pests (DoD 1992). For the purposes of these regulations, Guam is considered part of the United States.

Title 7 (Subtitle B, Volume 5, Chapter 3, Parts 318.13-8 and 318.13-10) of the Code of Federal Regulations states that cargo moving between Guam, CNMI, Hawai'i, and the continental United States is subject to agricultural inspection (7 CFR § 318). OPNAVINST 6210.2 states that USDA-APHIS-PPQ personnel may inspect cargo to prevent the introduction of plant and animal pests or diseases ; however, terrestrial vertebrate species are not targeted, hence incidents may go unreported, and particular species may go undetected.

8.7.4.3.2 Commercial Air Cargo

Recommendations for commercial air cargo focus on the cargo itself as a mode of transport, with packing and handling influencing the risk level. Overlap occurs between military and commercial air cargo sectors. One example is that checked baggage of military personnel traveling as passengers on commercial flights is considered commercial air cargo. Commercial air cargo poses a risk of terrestrial vertebrate species transport because transport typically involves short travel durations (increased species survival), species harborage is climate controlled (aircraft cabins), inconsistencies exist in inspection equipment availability (e.g., lack of x-ray machines for agricultural inspections), there are insufficient numbers of inspectors, and the volume of airfreight material being moved is substantial.

Expand capacity of the USDA-APHIS-WS canine program on Guam to comply with 100% BTS inspection policy of outbound air cargo. The canine inspection programs are an efficient way to comply with 100% BTS inspection of air cargo departing Guam, per the NDAA, Public Law 110-181, Section 314.

Establish capacity of the USDA-APHIS-WS canine program on Saipan to comply with 100% BTS inspection policy of outbound air cargo. The canine inspection programs are an efficient way to comply with 100% BTS inspection policy for air cargo departing Saipan. Comply with 100% BTS inspection of cargo departing Saipan, per the NDAA, Public Law 110-181, Section 314. The presence of BTS on Saipan warrants inspection of outbound cargo to prevent spread and transport of the species from the island.

Establish capacity of the USDA-APHIS-WS canine program on Tinian and Rota to comply with 100% BTS inspection policy of outbound air cargo. The canine inspection programs are an efficient way to comply with 100% BTS inspection policy for air cargo departing Tinian and Rota. Comply with 100% BTS inspection of cargo departing Tinian and Rota, per the NDAA, Public Law 110-181, Section 314 requiring interdiction for areas were incipient populations may be evident in the future.

Implement rapid response procedures for terrestrial vertebrate pest species involving air cargo shipments and transport, similar to those in place for BTS. No contact networks exist for species other than BTS either on Guam or the CNMI, and this is an area of much needed expansion for efficient and comprehensive response to species introduction. **Conduct USDA-APHIS-WS canine inspections for BTS on Tinian and Rota of inbound air cargo from Guam and Saipan**. Because prevention is the most cost-effective measure in biosecurity efforts against biological invasion, preventing the insidious spread of BTS to Tinian and Rota via air cargo shipments requires strict adherence to the 100% BTS outbound inspections by USDA-APHIS-WS canine teams on Guam and Saipan; couple this with inbound USDA-APHIS-WS canine inspections on Tinian and Rota for: 1) high-risk cargo items, 2) air cargo shipments that departed Guam and Saipan without a BTS inspection, 3) cargo conveyances that appear damaged, and 4) random checks for BTS and other terrestrial vertebrate pest species. Air cargo arriving to Tinian and Rota from Guam or Saipan is subject to routine cargo inspection processes conducted by CNMI Quarantine Inspectors to ensure that a BTS inspection was conducted on Guam and/or Saipan, and shipments are not harboring other terrestrial vertebrate pest species such as mice or frogs (U.S. Navy 2005a). A USDA-APHIS-WS-approved terrestrial vertebrate species-proof barrier used at entry points on Tinian and Rota for staging inbound air cargo for inspection would help prevent unwanted species introductions.

Current agricultural inspections of military air cargo do not target terrestrial vertebrate species.

Agricultural inspections of military air cargo (inbound and outbound) at military and commercial airports on Guam, Saipan, Tinian, and Rota focus on detecting plant pests and pathogens, and do not target terrestrial vertebrate species like BTS, frogs, and mice.

Facilitate inspection of air cargo shipments to improve BTS detection by USDA-APHIS-WS canine teams. Detection of BTS via canine and/or visual inspection is less effective if cargo is: 1) sealed within a conveyance container or crate, 2) complex, meaning it is not symmetrically shaped and stacked, or 3) inspected indoors with fumes from operating equipment, such as forklifts and delivery trucks. Further, BTS are less likely to be detected if the air cargo shipment is delivered to the port area and loaded, with minimal disturbance, directly onto the aircraft; the nocturnal habits of BTS make this assumption important during daylight hours (Vice and Pitzler 2008).

Develop a labeling and tracking system for high-risk air cargo. The ability to label and track high-risk air cargo shipments and their inspection history can streamline the transportation process and open avenues for implementing pre-clearance procedures while still maintaining biosecurity from terrestrial vertebrate pest species. High-risk cargo includes cargo originating from high-BTS-density areas, break bulk items, and outdoor items. Examples of high-risk air cargo include outdoor household goods like children's toys, garden hoses, camping equipment, and air freight shipments of larger items like barbecue grills, swing set components, or appliances, and construction equipment/materials/supplies. Because outbound air cargo items originate from numerous sources throughout Guam (Vice and Pitzler 2008), a labeling and tracking system can help to identify air shipments that: 1) have been exposed to high-risk areas, 2) contain high-risk cargo items, and 3) have received official inspections, with information including the date and location of inspection, and name of inspector. Implement a barcode-based data collection system, and incorporate it into a centralized biosecurity system. A barcode-based mobile computers (including wireless scanners, pen/key-based terminals, and vehicle-mount computers), barcode printers, barcode labels and ribbons, and barcode data collection software.

Coordinate USDA-APHIS-WS agreements with commercial air cargo shipping agencies to prevent terrestrial vertebrate species transportation. Despite high levels of cooperation by most cargo export entities, USDA agents still makes regular discoveries of previously unknown cargo handling processes or companies operating on or out of Guam, and there are several private companies on Guam that refuse to provide information on and/or access to outbound cargo for inspection purposes (Vice and Pitzler 2008). Expand capacity for inspections of cargo handling and packing facilities, with requirements for: 1) allowing frequent inspections (e.g., USDA-APHIS-WS canine, visual searches), 2) being subject to random inspections, 3) more stringent packing and handling procedures (e.g., inspections of complex-packed cargo prior to packing), 4) requiring use of vertebrate species-proof barriers, and 5) implementing longterm pest species control programs at facilities. Coordinate agreements and procedures with air cargo shipping agencies for handling cargo, including packing, over-land transport, cargo-staging, palletizing, USDA-APHIS-WS canine inspection, and final loading. Require packers to individually handle and pack cargo items, especially those labeled as high risk. Provide personnel training and equipment for dealing with detections. It is recommended that air cargo be packed and tightly contained rather than remain as bulk. The probability of visually detecting species like BTS in complex cargo is lower than in cargo with few potential hiding places; for example, cargo that is symmetrically shaped, stacked, palletized, and tightly wrapped will have fewer hiding places than loosely packed, unpalletized bulk materials (Vice and Pitzler 2008). Implement procedures to reduce site-specific populations of terrestrial vertebrate species at air cargo facilities and grounds to support interdiction measures USDA-APHIS-WS. The Governments of Guam and the CNMI might consider establishing and enforcing sanitation codes as a practical means of minimizing and eliminating pest species habitat and food sources at cargo warehouses, airports, and seaports.

Reduce site-specific BTS populations at airports and airfields on Guam and Saipan to support interdiction measures. Implement BTS control efforts at airports and airfield facilities and their surrounding areas. Such measures include but are not limited to spotlight searches and perimeter trapping. The Governments of Guam and the CNMI might consider establishing and enforcing sanitation codes as a practical means of minimizing and eliminating BTS habitat and food sources at cargo loading areas and warehouse facilities, airports, and seaports, and even establishing a regulatory basis for preclearance of cargo arrivals and departures; however, stable, long-term funding for enforcement is necessary.

Reduce site-specific terrestrial vertebrate pest populations at airports and airfields on Guam and Saipan. Similar to the measures in place for BTS, specific control measures for terrestrial vertebrate pests like rodents, amphibians, and lizard species should be implemented around air transportation activities to reduce local populations and decrease probability of species transport. The Governments of Guam and the CNMI might consider establishing and enforcing sanitation codes as a practical means of minimizing and eliminating pest species habitat and food sources at cargo warehouses, loading areas, airports, and seaports, and even establishing a regulatory basis for pre-clearance of cargo arrivals and departures; however, stable, long-term funding for enforcement is necessary. **Expand capacity of USDA-APHIS-WS to implement BTS control measures at airports and airfields on Guam during nighttime cargo loading and unloading**. USDA-APHIS-WS should conduct BTS surveillance during nighttime military cargo loading, staging, and transferring activities. Further, USDA-APHIS-WS can coordinate BTS spotlight searches of staging areas, fence lines, and any tree lines/forest areas in proximity to runways/taxiways that are designated as drop zones. These areas should be targeted during inbound and exiting traffic times (U.S. Navy 2005a). According to Figure 2.1-1 of the FEIS, there are five aviation areas (three paved, two unpaved) where nighttime surveillance should be conducted.

All commercial air shipments inbound to the region containing agricultural items, both food and nonfood, should be inspected for terrestrial vertebrate pest species. Agriculture imports are known to transport terrestrial vertebrate pest species of amphibians and reptiles (Christy et al. 2007a; Christy et al. 2007b; Vice et al. In preparation), but inspections generally look for insects and plant pathogens, and do not target terrestrial vertebrate species. Shipments typically considered elevated risk for accidental transport include ornamental plants, agricultural produce, aquaculture shipments (including eggs and fry), live Christmas trees, and construction materials and equipment (Vice et al. In preparation).

All military personnel checked baggage transported to and from Guam and the CNMI on commercial, private, and chartered planes and helicopters must be inspected in compliance with the TSA 9/11 Act. Military personnel checked baggage for commercial air transportation poses a high risk for smuggling species both into and out of the region. In the Pacific Islands, smuggling is generally very easy because of poor inspections for contraband animals conducted on arriving baggage (e.g., Kraus and Cravalho 2001). The 9/11 Act, Chapter 10, requires the TSA to establish a system for industry to conduct 100% BTS screening of cargo transported on passenger aircraft in the United States at the piece-level, commensurate with passenger baggage. By August 2010, cargo not screened in accordance TSA-approved processes and procedures cannot be uplifted by a passenger aircraft in the United States (www.TSA.gov). In compliance with the 9/11 Act, TSA is an important operating entity at A.B. Won Pat International Airport to detect smuggled contraband of terrestrial vertebrate species, and staffing should be expanded to account for increased military use of commercial air transportation pathways, and the increase in commercial air cargo associated with proposed military relocation and expected passenger plane travel.

Expand the inspection capabilities for commercial airfreight containers. Containerized cargo is the most common type of air cargo being flown in and out of Guam and the Micronesia Region. For example, United Airlines exports the bulk of commercial airfreight leaving Guam, and approximately 90% of these shipments comprised general freight (Vice and Pitzler 2008). Containerized cargo is considered high risk because: 1) Customs and Quarantine agents only inspect a portion of containers; 2) some containers are permeable to snakes; 3) containers often sit open on the tarmac outside warehouses, providing opportunities to harbor hitchhikers; 4) climate-controlled containers may be of even higher risk because they may provide optimal environmental conditions to promote the survival of a hitchhiker; and 5) there are terrestrial vertebrate species such as snakes that can survive containerized air transport. Mitigation includes use of container scanners, which are currently not available on Guam, but are available on Saipan (currently in disuse because of insufficient funds).

Monitor if seasonal peaks occur for commercial air transport, and increase inspection capabilities during these seasonal peaks. There is a need for monitoring the volume and frequency of commercial air cargo during relocation and post-relocation. If seasonal peaks are found to occur, inspections of air cargo departing Guam should be expanded, with screenings targeting BTS and other terrestrial vertebrates.

Expand inspection capabilities during seasonal peaks in commercial air passenger transportation.

More commercial passenger flights depart Guam during the summer months, which may reflect peak tourist season, school summer recess, and summer holiday travel (Vice and Pitzler 2008). During these seasonal peaks, aircraft departing Guam, when inspected for BTS, should also be screened to detect terrestrial vertebrate pests, such as amphibians and other reptile species.

Create and implement protocols to reduce contamination of low-risk cargo by high-risk cargo en route as well as on the ground. Low-risk cargo may become high-risk if handling processes expose it to potential species incursion (Vice and Pitzler 2008), particularly BTS. The risk of contamination actually can stem from mail containers being handled, staged, and shipped in the same manner as general freight (Vice and Pitzler 2008), because mail is then in proximity to the high-risk cargo during the inspection process. While cargo such as air mail is considered low-risk due to its contents and processing methods, mail is less-containerized than freight and incurs a longer staging time while enough mail accumulates for a shipment. Mail destined to other Micronesian islands (Palau, Chuuk, Yap) is considerably higher risk for snake incursion; outbound mail is stored in open containers that are stored on the ramp side of the United cargo facility at A.B. Won Pat International Airport (Vice and Pitzler 2008). The potential for contamination of mail can be reduced by implementing a more-contained method of shipment and continuing the same inspection process for the mail as freight, but not within the same warehouse nor within proximity to freight so that the potential for incursion is reduced.

Inspections are constrained by resources to only inspect a portion of air freight conveyance crates and containers, therefore increase funding and feasibility of these inspections. Air cargo conveyance crates and containers tend to be inspected if shipments are labeled as containing agricultural products, have insufficient or improper documentation, or are from a country of concern. Standardized methods need to be devised and implemented to randomly search containers regardless of documentation, type of shipment, and country of origin. Allocate funding to increase the amount of containerized and crated air cargo shipments that can be inspected. Paperwork associated with arriving air cargo shipments in crates and containers needs to be automated to allow for more rapid selection of containers to be screened, and open avenues for implementing pre-clearance procedures.

Inspect cargo at both departure and arrival points if transported on open barges. Cargo is considered high risk if sent on open barges because this type of transport generally moves a high proportion of break-bulk items that originate near heavily vegetated locations such as new construction sites where heavy equipment is stored in proximity to jungle areas (Vice and Pitzler 2008). Break-bulk roughly includes those items too large to be containerized, like heavy construction equipment (e.g., cranes, bulldozers, dump trucks), building materials (e.g., rebar, lumber, pipe, scrap metal, concrete forms,

cinder blocks), fuel canisters (e.g., oxygen, acetylene, propane tanks), small boats, and in some instances, private vehicles. Many inter-island shipments are on open barges where the ambient air temperature and air turnover rates increase the likelihood of species survival during transport (Vice and Pitzler 2008).

Inspect household goods before they are sealed in a conveyance. Detection probability for BTS decreases when household goods are packed, crated (in 4 x 8 x 8 foot wooden boxes), and sealed at the residence before being transported to the packing agent's facility (Vice and Pitzler 2008). Close/seal cargo containers staged overnight, or erect temporary barriers and employ control methods for terrestrial vertebrate species such as temporary barriers until containers are sealed for transport.

Change procedures for canine cargo inspections at indoor warehouse facilities. Canine inspections at indoor warehouse facilities are compromised when exhaust fumes from operating equipment such as trucks and forklifts cannot properly vent from the building, thereby influencing detection capabilities of dogs. Implement a hiatus of equipment activity and the running of ventilation fans half an hour prior to inspections, or move cargo to be inspected to outdoor staging areas.

8.7.4.4 Sea cargo

8.7.4.4.1 Sea cargo Arrivals

An estimated 90% of all imports to Guam come through the Commercial Port at Apra Harbor. This includes the majority of food, commercial goods, and many of the supplies that support the U.S. Military on Guam. The relocation on Guam will have a significant impact on container volumes during the construction phase and afterward. According to The 2008 Port Authority of Guam's Master Plan, during the construction phase, the containerized cargo volume will increase 500% above 2007 import levels. After construction, the volume will be approximately 200% greater than 2007 levels.

Increase the capacity to perform random inspections for terrestrial vertebrate species in containerized commercial cargo arriving to Guam and Saipan. GCQA does not routinely open containerized commercial cargo shipments; containers are tagged for inspection only if they arrive from a country of concern, have improper or suspect labeling, or contain items that pose an agricultural risk by potentially harboring soils, insects, and plant pathogens (Merfalen, personal communication). Similar inspection procedures are in place on Saipan and Tinian (USDA-APHIS-WS 2010). Agricultural inspections, when conducted, do not target terrestrial vertebrate pest species and therefore may miss potential hitchhikers. Further, persons involved in the intentional transport of species, such as legal imports for the pet trade or in illegal acts, may strategically ship from an origin of least concern in order to remain undetected. Inspecting containerized commercial cargo is a preventative measure against illegal acts of species transport, and increases the probability of detecting hitchhikers.

Build a centralized USDA-APHIS-WS-approved staging area for containerized commercial cargo arriving to Guam at the Port of Guam. Containerized commercial cargo arriving at the Port of Guam identified as requiring an inspection is tagged by GCQA and moved from the port to one of Guam's 78 freight stations until it is inspected at the station by USDA-APHIS-WS. This method decentralizes the inspection process of containerized cargo, with most cargo inspected in numerous warehouses

throughout the island. This presents a high risk for multiple, simultaneous introductions of terrestrial vertebrate species to Guam (USDA-APHIS-WS 2010). A centralized inspection facility at the Port of Guam for arriving cargo would reduce cargo transport, and hence species transport, from the port-of-entry.

Implement an electronic system for recording, tracking, and identifying manifests associated with containerized commercial cargo arrivals to Guam and Saipan to streamline import process while maintaining biosecurity. Although all arriving cargo is subject to inspection, containerized cargo is selected for inspection based on the shipping company's manifest that itemizes the containers contents (Merfalen, personal communication). Larger, established shippers like Matson and CSX tend to be more reliable than smaller, less established operations. The system of recording, identifying, and tracking these manifests is paper-based; these systems are vulnerable to missing or lost documentation, unregulated and recurring breaches in biosecurity, and being omitted from integration with other agencies using electronic tracking capabilities. Over the past several years, CBP required a shift to electronic access for cargo manifests for arrivals from the continental United States. In addition, USDA-APHIS recently initiated an electronic system for permits called ePermits. GCQA does not have access to either system, and still relies on paper manifests; it is expected that GCQA will have access to ePermits as soon as Guam PPQ allows, but this has not yet been decided at the time this document was written. Hand-held computerized devices (e.g., SuperTracker^{*}) can be used by GCQA to organize manifest information for the inspection process.

Develop a system for selecting containers to be inspected for terrestrial vertebrate species. PPQ-Agriculture Quarantine Activity System is a set of sophisticated tools for selecting and monitoring containers for agricultural pests. Similar tools need to be developed to identify, monitor, and track containers for terrestrial vertebrate species inspections. Criteria would include type of cargo, origin of cargo material, shipping company, structural damage to the container, and random pick.

Expand capacity for increased random inspections for terrestrial vertebrate species in containerized cargo arrivals. Presently, USDA-APHIS and jurisdictional Customs and Quarantine agencies are unable to meet current inspection demands of containerized cargo arrivals to Guam and the CNMI. Expected increases in container cargo arrivals to the Micronesia Region will render the already burdened inspection process ineffective. If there are fewer containers targeted for agricultural inspections because of insufficient resources, and given that agricultural inspections do not focus on terrestrial vertebrate species, an even higher probability exists for transporting such species in containerized cargo. Increase the number of USDA-APHIS-WS canine inspection teams at Apra Harbor, for both the commercial port and COMNAVMAR.

Military aircraft transported as cargo (aboard an aircraft carrier or other military vessel with aircraft transport capabilities) must be inspected, cleaned, and washed down at the port-of-entry. Aircraft are considered cargo if transported to locations aboard another aircraft or vessel, and hence should be subject to inspections when unloaded from the transport conveyance. This is especially important

because while some aircraft will remain unused during transport, planes and helicopters aboard an aircraft carrier can depart and arrive as their support vessel moves, increasing the probability of transporting species from different points of origin should these aircraft depart the transport conveyance and land before returning. Aircraft as cargo arriving to Saipan from Guam, or to Guam from Saipan, must be inspected for BTS if the inspection does not occur upon departure, and officials at arriving locations need to be notified with the appropriate information. Expand capability of jurisdictions to respond to notification of missed BTS inspections. In addition, military aircraft must undergo and adhere to regulations for cleaning and washdown procedures before entry to Guam (as per USDA and APHIS guidelines), and additionally inspect for terrestrial vertebrate species, which are not targeted and therefore likely missed. Perform internal inspections during general and retrograde washdowns to detect and capture terrestrial vertebrate species located within the aircraft cargo. Military procedures for washing aircraft focus solely on external cleaning, with an emphasis on soils and agricultural pests like insects. Because internal cleaning and inspections are not performed, terrestrial vertebrates hitchhiking within an aircraft being washed go undetected. This includes aircraft involved in routine flight operations, aircraft transported as cargo items (via air or water transport), or those staged upon a departing aircraft carrier.

Military amphibious vehicles arriving via water must be inspected, cleaned, and washed down at a retrograde wash facility before entry to Guam. Washdown procedures for military vehicles do not target terrestrial vertebrate species per se, and therefore cleaning of military amphibious vehicles will likely miss such hitchhikers, including amphibian and reptile species, like coqui frogs from Hawai'i. Further, cleaning is focused on external surfaces, so those species within vehicles will travel undetected. Tracked vehicles can only be cleaned on shore as long as they can be reloaded without recontamination of the treads, otherwise they must be cleaned on the ship's well deck (AFPMB 2008).

Privately owned vehicles (POVs) arriving via water through military and commercial routes must be washed down at a port facility before they are permitted entry to Guam. Personal vehicle cargo originates from numerous sources, increasing the locations from which a species may be moved, and the types of species moved. Procedures for washing vehicles imported to Guam focuses on agricultural inspections and primarily of external surfaces, thereby missing terrestrial vertebrates potentially present. Further, a small percentage of vehicles arrive contaminated with soil. Vehicles suspected of carrying species, for example if detected by visual or auditory means during transport, should be quarantined. They should be cleaned to USDA-APHIS standards (USDA-APHIS-PPQ Treatment Manual 2008) prior to being shipped from the port of departure. Vehicles may be cleaned at the port-of-entry provided wastewater soil is collected and fully drained into an approved collection system to mitigate the risk of introduction amphibian species. For certain anurans like coqui (*E. coqui*), an aural inspection during peak time of vocalizations can be conducted to detect such hitchhiking vertebrates.

Military assault vehicles arriving as cargo via water must be washed down at a retrograde wash facility before they are permitted entry to Guam. Assault vehicles have the ability to cover large and remote tracks of heavily vegetated fields, exposing them to contamination by terrestrial vertebrate species inhabiting such terrain. Vehicles small enough to drive through the ships' side ramps, such as

High Mobility Multipurpose Wheeled Vehicles, must be cleaned and washed down in designated areas in the port facility. Large trucks that are too large for the side ramps will be transported by Air Cushion or hovercraft (LCAC) to a coastal cleaning area. Vehicles must be internally inspected. The battery and battery box should be removed, cleaned, and reinstalled because the crevices of the battery box provide hiding places. Trucks that are equipped with collapsible sides should have the sides disengaged, and all recessed areas and ledges cleaned (AFPMB 2008). Common areas to be inspected include top and bottom access points, paying particular attention to crevices. Also, control efforts around the washdown facility should be in place. Construct USDA-APHIS-WS-approved species-proof barriers to secure washing and staging areas, implement trapping and perimeter searches for pest species like BTS and other terrestrial vertebrate species, and expand large-area trapping efforts to reduce local populations.

Implement inspection procedures for vehicle cargo aboard high speed-military vessels. High-speed military vessels are used for rapid delivery of cargo. Vessels like the LCAC are capable of a 60 ton payload (up to 75 tons in an overload condition) at speeds greater than 40 knots. Such rapid transit increases species survival during transport, hence these vessels and their cargo pose a risk. Cargo can include vehicles and equipment that may harbor terrestrial vertebrate species.

Construction vehicles arriving via water must be washed down and inspected before being permitted entry to Guam, Saipan, Tinian, and Rota. No specifications were provided in the FEIS/OEIS regarding the types and amounts of construction vehicles to be used in the relocation on Guam or for construction of training ranges on Saipan, Tinian, and Rota, making this a high risk for importing unwanted species. Construction vehicles include machinery like bulldozers, excavators, and bobcats, as well as forklifts, concrete mixers and their pumps, dump trucks, and ATVs (Vice and Pitzler 2008). Construction vehicles can carry species from one work site to the next. Although construction is for military purposes, equipment transport will likely be by subcontracted construction company employees. Detailed cleaning and inspection of vehicles and equipment used in construction must be conducted at the port of entry. USDA-APHIS requirements must be met and should be augmented with internal and external inspections for terrestrial vertebrate species. Delineation of responsibilities for the military meeting these requirements is presented in AFPMB Tech. No. 31 (2004).

The Importer Security Filing (CBP) system, akin to that required for imports to the United States, should be implemented and enforced for break bulk arriving in Guam. Under the Importer Security Filing and Additional Carrier Requirements ("10 +2" program), break bulk cargo imported to the United States by vessel must be electronically submitted to the CBP in the form of an Importer Security Filing. This requirement only applies to cargo arriving in the United States by ocean vessel; it does not apply to cargo arriving by other modes of transportation. Failure to do so could ultimately result in monetary penalties of \$5,000, and increased inspections and delay of cargo. If goods for which an Importer Security Filing has not been filed arrive in the United States, CBP may withhold the release or transfer of the cargo; CBP may refuse to grant a permit to unlade for the merchandise; and if such cargo is unloaded without permission, it may be subject to seizure. Importer Security Filing Importers, or their agent, must provide eight data elements, no later than 24 hours before the cargo is laden aboard a vessel destined to the United States. Those data elements include: seller, buyer, applicant identification

number, consignee number, manufacturer, ship of party, country of origin, and Commodity Harmonized Tariff Schedule of the United States number.

Provide written animal and plant health import and interstate movement requirements (USDA-APHIS regulations) for all break-bulk import contractors, and engage in formal, signed agreements with these bulk imports contractors, especially those operating from origins of concern. There will be substantial increases in break bulk cargo to be shipped through the Port of Guam for construction and infrastructure upgrades due to the relocation. It is vital that contractors be aware of the requirements for pre-departure inspection and pest mitigation prior to export of these countries. Enforcement is needed during relocation to ensure contractors adhere to requirements or face fines or other penalties.

Create and implement protocols to reduce contamination of low-risk cargo by high-risk cargo en route via water as well as on the ground. Low-risk cargo such as mail may become high-risk if handling processes expose it to potential species incursion (Vice and Pitzler 2008), particularly BTS. The risk of contamination actually can stem from mail containers being handled, staged, and shipped in the same manner as general freight after arrival (Vice and Pitzler 2008), because mail is then in proximity to the high-risk cargo during the transport and inspection process. Implement procedures to separate low- and high-risk cargo on arrival, for staging and inspection purposes, as well as for quarantine reasons.

WPM arriving as cargo must be accompanied by proper forms and labels. WPM can harbor myriad terrestrial vertebrate species, including amphibians, mammals, and reptiles. To prevent hitchhikers aboard such cargo, material is required to be treated and marked at the place of origin, and accompanied by authentic phytosanitary certificates on arrival in Apra Harbor. Examples of WPM include crates, pallets, dunnage, packing blocks, drums, cases, load boards, pallet collars, skids, veneer peeler cores, sawdust, wood wool, wood shavings, raw wood cut into thin pieces, and cable spools. The treatment of WPM is enforced under the ISPM (USDA-APHIS 2007; ALSC 2009). The treatment and inspection of WPM is governed under 7 CFR. The regulations allow manufacturers and shippers two options: heat treatment or treatment with methyl bromide. For materials to receive the ISPM No. 15 quality mark, materials must be inspected by an agency accredited by either the ALSC for heat treatment (ALSC 2009), or the National Wood Pallet and Container Association for methyl bromide fumigation (NWPCA 2009). Inspection procedures by both agencies must follow ISPM No. 15 regulations. Part 305 of Title 7 covers phytosanitary treatments and states that treatments are to occur at USDA-APHIS certified facilities and are to be monitored by APHIS officials (Title 7, Part 305). Part 381 of Title 7 defines regulated WPM as dunnage, crating, pallets, packing blocks, drums, cases, and skids (Title 7, Part 318). Currently all regulated WPM are required to have the International Plant Protection Convention (IPPC) quality mark, unless it is a DoD shipment (USDA-APHIS 2010). The exemption of regulations on WPM shipped by DoD leaves a risk of introduction of pests and vertebrates through untreated WPM. Fraudulent or suspected fraudulent certifications or cargo manifests should be investigated with penalties implemented. Random inspection of such cargo can prevent illegal transport of species through a legal route and incidents of smuggling.

Mandate and enforce regulations for handling palletized cargo. Contamination can occur during the packing, handling, and staging process prior to arrival as imported cargo, or after arrival when it is staged for loading for inland transport. It is optimal for packers to individually handle and pack cargo items, especially those considered high risk. Mandate and enforce regulations pertaining to palletized cargo, including procedures for labeling, packing, and transport prior to arrival, and eventual staging and loading for inland transport upon import. Personnel must be trained how to identify high-risk cargo and handle it in a manner to reduce possible contamination. Palletized cargo should be packed tightly and symmetrically, as well as wrapped with a protective covering. The probability of visually detecting species in complex cargo is lower than in cargo with few potential hiding places. This is especially true with BTS detection by canine teams (Vice and Pitzler 2008).

8.7.4.4.2 Sea cargo Departures

Most water-transported cargo departing Guam is shipped as surface freight out of Apra Harbor. The harbor has two sides; the Commercial Port (GovGuam) and the COMNAVMAR (military). All vessel traffic is managed by The Port Authority of Guam (GovGuam), which assigns vessels to commercial or military berthing areas.

Comply with 100% BTS inspection policy for military and civilian sea cargo departing Guam. Comply with 100% BTS inspection of military sea cargo departing Guam, per NDAA, Public Law 110-181, Section 314.

Comply with 100% BTS inspection policy for military and civilian sea cargo departing Saipan. Comply with 100% BTS inspection of military cargo departing Saipan, per NDAA, Public Law 110-181, Section 314. The presence of BTS on Saipan warrants inspection of outbound cargo to prevent spread and transport of the species from the island.

Comply with 100% BTS inspection policy for military and civilian sea cargo departing Tinian and Rota. Comply with 100% BTS inspection of military cargo departing Tinian and Rota, per NDAA, Public Law 110-181, Section 314 requiring interdiction for areas were incipient populations may be evident in the future.

Comply with 100% BTS inspection policy specified in the BTS Control Plan applicable to cargo arriving to U.S. sites other than Guam, in both military and civilian sectors. For military and commercial sectors, the BTS Technical Working Group Plan (2009) specifies 100% BTS inbound interdiction on U.S. sites other than Guam. This includes cargo arrivals from Guam and Saipan, where BTS exist, being shipped to the Hawai'ian Islands of Oahu, Maui, and Hawai'i. Interdiction measures should be expanded to include improved inter-agency coordination of communication networks to notify Hawai'ian seaports of cargo arrivals from Guam and Saipan that missed BTS inspection, and funding to increase inspection capacity for U.S.-bound cargo departing from Saipan and Guam.

Inspection of departing military containers must be focused on higher-risk container types such as open top containers. The military uses several types of containers for shipment of gear, ranging from a tricon (triple container that is a lockable, weatherproof, reusable, prefabricated container with a cargo capacity of 5,579 kg [12,300 pounds]) to standard commercial containers to open top containers (container without a permanent metal top, instead tarpaulin is used, supported by roof bows to protect cargo from the elements) (Defense Transportation Regulation Part II: Cargo Movement April 2010). Open top containers are the highest risk container type for the transport of BTS. No information was found on the staging of the open top containers. Procedures should be implemented to separate out these containers of cargo to prevent cross-contamination from adjacent cargo sources. Stage these containers separately, and perform random inspections.

Expand capacity to inspect departing freight containers including funds allotted for container

scanners. The movement of invasive vertebrate species in containerized cargo is a significant pathway, and a large number of species may be moved (ANSTF and NISC 2007; USDA-APHIS-WS 2010). In addition, some transit times for ships sailing between Guam and other islands are short (less than 1 day), increasing the probability of survival for species stowed in cargo aboard. Cargo container inspections are regulated in international law under the sponsorship of the WHO. Inspection access is granted through WHA58.3 Revision of the International Health Regulations (WHO 2005). Containers and their cargo departing Guam are subject to 100% BTS inspection, in compliance with NDAA, Public Law 110-181, Section 314. Yet container scanners are currently not available on Guam. They are available on Saipan, but not used due to funding limitations even though containers are considered high risk items used in the shipping process (ANSTF and NISC 2007).

Commercial sea cargo shipping companies must comply with the 100% inspection policy, and no direct route for shipments from Guam to Hawai'i should be maintained. Surface cargo leaving Guam for the U.S. mainland is primarily shipped by two companies, the CSX Corporation and Matson. Shipments from these two companies are first routed through ports in Asia before arriving in the U.S. mainland and comprise only containerized cargo. CSX ships approximately 65 to 70 outbound containers per week containing items that originate on Guam, 25 to 30 (roughly 40%) are filled with household goods, and 7 to 8 (11%) contain vehicles; both high risk item types due to their extended exposure to the outdoors (Vice and Pitzler 2008). Matson conducts service to Hawai'i from Guam, via Oakland, California. BTS have been repeatedly found in the Hawai'ian Islands. Since 1981, eight BTS are known to have arrived on the island of Oahu through commercial and military aircraft from Guam (BTS Technical Working Group 2009). The indirect route of surface cargo from Guam to Hawai'i should be maintained. Cargo bound for Hawai'i should be inspected again prior to departure from Oakland, California, to prevent the establishment of BTS in Hawai'i.

The staging time of smaller commercial containers departing Guam needs to be reduced. Often, smaller commercial containers sit at residential lots under "door to door" services (Matson) for long periods of time before being transported to the port and sealed. Customers that use the "door to door" service are given the option of either using Matson trucking for pickup of the container at their residence, or they may hire their own trucking service approved by the Uniform Intermodal Interchange and Facilities Access Agreement. However, the staging time of the container at the residence is not heavily regulated, and the container sits unsealed for at least 1 week.

Develop procedures to reduce risks of transporting terrestrial vertebrate species in household goods containerized at the residence for shipment. Standard procedures for packing household goods within containers for shipping are currently insufficient in preventing terrestrial vertebrate species transport. Movers drop off a standard 20- or 40-foot shipping container to the residence; if packing is not done in 1 day, they may leave the container overnight. If containers are brought to the shipping facilities not full, companies will leave them open, usually outside, at shipping facilities while filling. While staged in these instances, open containers offer entry opportunities to species. Further, when containers are sealed at the residence and staged at the facility for inspection, the possibility of detecting species is greatly diminished. For example, BTS canine inspections of cargo are less effective when performed on the sealed container only.

Reduce the outdoor staging time for transporting POVs either by military personnel or the public, and construct USDA-APHIS-approved perimeter fencing around staging areas. POVs being shipped by military personnel arrive at the lot daily and often sit outside for several weeks before being containerized on site. WS agents inspect any newly arriving vehicles (interior and exterior) daily and any vehicles that are scheduled to be containerized that day (Vice and Pitzler 2008). Reducing the staging time in combination with installation of USDA-APHIS approved fencing will help prevent species such as BTS from hitchhiking onto POVs. Also, with the increase in POVs due to force flow (increase in population due to military relocation) there is a greater potential for inspections to be delayed or missed unless there is an increase in the number of WS inspectors operating at the Fleet Industrial Service Center.

Departing military amphibious vehicles being transported as sea cargo must be inspected, cleaned, and washed at a laydown area prior to departure. Amphibious vehicles will need to be deployed from Guam to neighboring islands such as Tinian, Rota, and Saipan. These vehicles must be inspected, cleaned, and washed down prior to departure to prevent the spread of BTS that may hitchhike aboard these vehicles. The amphibious vehicle laydown area created at Apra Harbor will be required to store, wash down, maintain, and deploy amphibious vehicles, such as landing craft and amphibious assault vehicles. LCACs would also utilize this laydown area. Vehicles must be vacuumed to prevent the transport of plant propagation materials and pests. Once at the retrograde washdown area, vehicles are exposed to either high pressure (minimum 90 pounds per square inch) water or steam. After vehicles are washed, they will be inspected to ensure all soil has been removed and also should be inspected for vertebrate pests (AFPMB 2008). Common areas to be inspected include top and bottom access points, paying particular attention to crevices.

Departing WPM are subject to inspection and should not be stored outdoors. Certain WPM poses a high risk of transferring BTS and other species, such that all WPM must be inspected prior to departure from Guam. If WPM is stored outdoors, it should be stored in a cage covered with insect-proof netting, vegetation should be removed from the storage site, and the storage site should be sealed with concrete and thoroughly cleaned on a regular basis.

Palletized military munitions must be inspected and should be packed tightly and symmetrically.

Munitions are typically palletized and shipped as sea cargo on military vessels. The Asian Beauty snake (*Elaphe taeniura friesi*) was discovered in a shipping container holding munitions on Guam that had been shipped from Okinawa and held in storage for approximately 2 months in 2004 (Vice et al. In preparation). Munitions primarily depart Guam from Kilo Wharf in Apra Harbor. Pallets of munitions are containerized in the Munitions Storage Area on Andersen AFB or Naval Ordnance Annex and are loaded directly onboard military vessels at Kilo Wharf. In some circumstances, pallets of munitions are moved directly from either base to Kilo Wharf, for staging prior to direct loading onboard. Currently, canine inspections are conducted on all munitions as needed; however, both the pallets of munitions and the container that carries the palletized munitions should undergo canine inspections prior to departure. A caveat to this recommendation is that BTS detections by canine inspection are reduced if sealed wooden crates are used. Further, area-wide trapping and spotlight searches for BTS can reduce local populations, and routine inspections with USDA-APHIS-WS canine teams of munitions storage facilities can help prevent accidental transport.

Create and implement protocols to reduce contamination of low-risk cargo by high-risk cargo en route as well as on the ground. Surface mail delivered parcel post is picked up and processed in the same manner as air mail, up to the point it is dispersed from the main post office in Barrigada. After the sorting process, surface mail is loaded directly into a 40-foot container staged at the post office and delivered weekly to the Apra Harbor Commercial Port for shipment. Most notably, mail containers may sit open until they are filled or scheduled for shipping, offering entry opportunities for terrestrial vertebrate species. Currently there is an intensive trapping program that limits the potential for snakes to immigrate into outbound surface mail or the containers in which it is stored, and this program must be maintained and expanded with an increase in departing mail. Low-risk cargo may become high-risk if handling processes expose it to potential species incursion (Vice and Pitzler 2008). The risk of contamination can stem from mail containers being handled, staged, and shipped in the same manner as general freight (Vice and Pitzler 2008), because mail is then in physical proximity to the high-risk cargo during the inspection process. Close containers if staged outside overnight. Provide USDA-APHISapproved temporary barriers to prevent reptiles, amphibian, and rodents from entering.

Construction equipment, vehicles, and supplies departing from work sites need to be cleaned on-site to prevent movement of terrestrial vertebrate species. Movement of construction equipment from work sites can transport species to new inter-island locations, and then off island if cleaning is not performed at port of embarkation. Proper facilities and procedures need to be in place for cleaning equipment on site for terrestrial vertebrate species in particular, prior to moving it for transport. For example, all contractors doing major construction, excavation, or earth moving are required to have a free inspection of their site and equipment by CNMI-DFW's BTS staff, with contractors also required to have their workers participate in a free, brief on-site snake prevention training workshop provided by CNMI-DFW. There is no fee to the contractor or workers for this service (http://www.dfw.gov.mp/Wildlife/Brown%20Tree%20Snake.html).

8.7.4.5 People and Baggage

Recommendations concerning people and baggage pertain to the travelers and their carry-on items (hereafter referred to as baggage). People tend to opt for the quickest mode of travel, making travel duration short and species survival high for this pathway. Risks associated with the recommendations for this pathway are due to intentional and unintentional transport of vertebrates, and the agencies in place for inspections do not target this pathway for the detection of vertebrates. Transport of people and their baggage can occur either by air or water, and is either commercially or military-operated, with each mode differing in the inspection process at the border. Commercial air transport of people and baggage includes commercial airlines or private charters, while commercial water transport of personnel may be involved in purely transportation from airfield to airfield, routine aviation training, or immediate departures of urgency (warfare, medical). Similarly, military water transport of personnel includes transport from one base to another, training missions, and immediate departures or urgency (warfare, rescue).

Provide a separate screening area for inspecting military personnel and their baggage at commercial airports. Due to the nature of military service travel, personnel must move quickly through ports without delay. Screening of uniformed military personnel is cumbersome; fatigues contain many pockets and folds, boots have intricate lacing, and travel bags may be difficult to unpack and inspect quickly. Similar to separate screening areas in commercial airports for inspecting persons with disabilities, a separate screening area for inspecting military personnel and their baggage should be implemented when travel is through a commercial airport. In addition, personnel are exempt from some of screening procedures imposed on the civilian passengers; personnel are not required to take off their boots unless the walk-through alarm sounds. These recommendations will facilitate compliance with 100% BTS inspection policy for military air cargo departing Guam, departing Saipan, and arriving to Tinian and Rota, and allow military to continue without delay to gate boarding.

Agricultural forms for arriving commercial passengers must be available in multiple languages, given the lingual diversity of Micronesia. Incomplete or inaccurate descriptions on agricultural forms can lead to the unknowing import of prohibited vertebrates. While some incompleteness and inaccuracies may be due to dishonesty of the traveler, it may also be due to illiteracy of the default language on the declaration form; a less complex problem that can be solved practically. In addition, multi-lingual agents will be needed to review the forms and assist passengers with filling out the forms. A communications study found when individuals are forced to use a non-native language to communicate, their overall orientation to communication may change, resulting in increased apprehension, decreased willingness to initiate communication, and decreased perceptions of communication competence (Burroughs and Marie 1995). The most commonly used languages in the region most affected by the relocation are English, Chamorro, and Chuukese. The incorporation of all of these languages into declaration forms is likely to reduce incompleteness and inaccuracies due to language. Additionally, these three languages should be spoken by the staffed agents (collectively) assisting passengers with form completion. **Penalties such as fines must be publicized, disseminated on forms, and enforced**. It is difficult to enforce regulations without repercussions in place. Biological invasions are likely to increase in number and magnitude without negative reinforcement (penalties) pertaining to regulations. The agencies charged with the enforcement of inspection regulations (TSA, USDA-APHIS) and issuing of fines must use communication and coordination as well as education and training to disseminate the penalties associated with particular violations of travel. Therefore, paperwork of violations and the penalties incurred must be filed within a well-organized system, forms must prompt comprehensive information, and documentation must be easily accessible to the enforcement.

Increase surveillance measures in military and commercial airports and harbors at port entry points and screening check points. Use of surveillance equipment and procedures can help alert officials and inspection staff to transport of terrestrial vertebrate species, either smuggled or imported without knowing that the species is prohibited (Black Listed). Military uniforms have lots of pockets, folds, and baggy areas and maybe used for the concealment of transported species. Also, importing contraband items is an issue as well. Surveillance is a way of finding out if the inspection and enforcement process is working and of refining the entire biosecurity system. Implement video surveillance to monitor activity, and provide plain clothes enforcement officers for initiating rapid response measures during peak travel times.

An MCI program should be initiated on Guam. Immediate military personnel departures such as medical emergencies or rapid deployment missions may pose a higher risk of vertebrate movement because they may undergo less stringent or missed inspections. However, by mandate of the MCI, all passengers, crewmembers, accompanied baggage, and equipment boarding any DoD-sponsored ship or aircraft departing an overseas area for the CTUS must be inspected or examined prior to departure. All travelling personnel must complete U.S. Customs Accompanied Baggage Declaration, DD Form 1854 while civilian crewmember must complete Customs Form 5129. Urgent departures such as medical emergencies are still subject to MCI inspection, and expeditious inspection should not preclude taking the steps necessary to detect prohibited articles prior to departure, as stated by MCI (http://www.tpub.com/maa/137.htm). While MCI does not yet operate on Guam, the institution of this program is much needed and advocated for Guam by the U.S. Navy and PPQ.

Expand the number and sensitivity of detection equipment (x-ray) for departure checkpoints at airports in Guam and CNMI and implement x-ray machine use at Apra Harbor. It is important for inspection checkpoints to be properly equipped with an adequate number of machine vision technology devices because detection probability increases with machine sensitivity. While some inspection procedures are manual, inspection agents rely heavily on technological equipment to assist in the screening process. Currently, x-ray machines are in use for screening of departing passengers and baggage at Andersen AFB and Francisco Ada International Airport, among other airports in the region, but are not in use at harbors as of yet. The two x-ray machines for screening departing passengers and baggage at A.B. Won Pat International Airport were inoperable at the time this document was written, and awaiting replacement machines (Berringer, personal communication). While x-ray machines are in place at these locations, the models may be outdated and lacking in sensitivity, as well as in disrepair. New advances in technology such as an image-feature based approach (Chen et al. 2002) may increase detections of vertebrate species.

8.7.5 Intentional Pathway Recommendations

Intentional transport of terrestrial vertebrate species occurs for a myriad of reasons. Intentional transport of species can pose serious risks because many animals are moved by private individuals, unregulated industry retailers, and smugglers that use both legal and illegal routes of import/export. For example, illegal species of amphibians and their eggs can be accidentally or intentionally brought in through the legal import of aquaculture products, and individuals boarding planes may smuggle species such as snakes, crocodiles, and lizards in their carry-on luggage (Bodry 2007; 2008). Overall, intentional transport of terrestrial vertebrates is difficult to monitor and track, as well as to regulate and enforce, especially through military sectors, which makes these pathways of particular concern. Of note, the only mode for intentionally transporting species not discussed is fur ranching, due to very low risk impact and lack of examples from the Micronesia Region.

8.7.5.1 Pet Trade

- Risk of importation 3
- Risk of establishment 3
- Hazard 3
- Total risk 9 HIGH

Pet trade recommendations focus on the transport of live terrestrial vertebrate species, adults and juveniles, including eggs of amphibian and bird species. Pet trade animals can be species of reptiles, amphibians, birds, and mammals, representing a diverse group of species potentially transported. Included are all acquisitions of pet animals, whether purchased from commercial pet stores, Internet dealers, or wild caught and imported by interested individuals, as well as the deliberate release of animals to establish populations that will then be harvested to sell as pets (USDA-APHIS-WS 2010). Also included are hybrid species bred specifically for the pet trade that do not normally exist in the wild.

Develop a Black List of terrestrial vertebrate species for each jurisdiction, the entire region, or both, to ban from importation and possession, and conversely develop a White List of species cleared for importation. Lists of species that are cleared or banned from importation will aid inspectors as to which species pose threats to human health and safety, the economy, and native ecology. Updating information on these lists, including regulations and policies, also helps in dealing with new and emerging pests. In the United States, species importations are viewed as "innocent until proven guilty" (Gray Listed). However this is against BMPs of implementing prevention measures. Development of a Black List is much more effective at prohibiting unwanted species (Witmer and Fantinato 2003; Pitt and Witmer 2007; Fowler et al. 2008). Lists can be updated by USDA-APHIS and utilized regularly by inspection agents.

Create training and education programs for inspectors in proper identification of species both White and Black Listed. Military personnel inspectors, and those with USFWS and USDA, act as border agents to prevent transport of terrestrial vertebrate species. Familiarity with White and Black Listed species can prevent misidentification and introduction of unwanted species. Training would include taxonomic identification of species, continued education regarding species' updates, changes to regulations, and new pest species listings. Hold regular meetings to discuss pertinent issues and needs pertaining to inspection/detection at pre-border, such as effectiveness of screening equipment to detect terrestrial vertebrate species. Develop multimedia educational material to further facilitate proper identification of species, with written descriptions, physical attributes, and animal behavior, as well as immediate human health and safety concerns (e.g., venomous snakes) and rapid response contact information (see Distance Diagnostic and Identification System [University of Florida 2010]).

Assign USFWS personnel at military and commercial air and seaports of entry. Even when import restrictions on some pets do apply, illegal importation of species occurs and poses a high risk primarily because resources are insufficient to address issues surrounding smuggling (USDA-APHIS-WS 2010). USFWS personnel can assist in preventing incidences of smuggling, help handle and process confiscated animals, be a presence for law enforcement, and be part of a rapid response plan at the border should an aircraft or vessel-related incident occur. USFWS personnel will need to be familiar with species that are White-Listed and those banned from import, as well as trained in proper taxonomic identification of species.

Utilize current available technology to monitor pet trade Internet activity. The Internet is often an unregulated pathway, thereby creating an opportunity to import and introduce terrestrial vertebrates without detection at the border point of entry. Surveillance of Internet activity in regards to the sale or trade of animals, including monitoring the frequency and popularity of specific websites, can reduce the transport of potentially unwanted species, and serves to prevent introduction. The Invasive Species Internet Monitoring System automates the process of searching the Internet for suspect sites (e.g., Internet storefronts, chat rooms) involved in the sale or trade of targeted species (Suiter and Sferrazza 2007). This information can lead to data on the most common routes and modes of transportation, and breaches in current importation bans (e.g., importing snakes to Hawai'i).

Facilitate an expansion in pet trade monitoring through a sense of community ownership regarding the negative impacts of the illegal pet trade. Implement educational programs and materials that convey the hazards associated with the import of illegal pets. Create a response network by which community members may report incidences of illegal pet trafficking, propagation of breeding stocks, sales (independent or retail), unintentional and intentional releases into the wild, and rapid response to species sightings in the wild. Coordinate community efforts with local jurisdictional governments to enhance biosecurity efforts by residents. Provide meetings and newsletters to plan and develop procedures, and answer individual questions and concerns.

Place restrictions on the transportation of psittacines. Whether species of psittacines are captive bred or wild caught, rapid and successful establishment of non-indigenous psittacine species is common

worldwide, with resulting human health impacts (e.g., from bird droppings, transmitted diseases like the HPAI subtype H5N1), economic impacts (control costs), and ecological impacts (e.g., increased competition for food and nest sites, displacement of native species). Among birds, wild caught species pose a greater risk of establishment than do species that have been bred in captivity for many generations, because they retain the instinctual ability to survive after release (Carette and Tella 2008). Create agreements with pet shops and animal dealers to educate and regulate trade in psittacines; develop avenues to curtail smuggling due to restrictions and regulations that make transport of species more difficult; and create a system for tracking and monitoring species that are imported, if only via the honor system. Restrict the import by individuals in the private sector of certain psitticine species (Black List).

Follow similar procedures to those of Hawai'i Department of Agriculture for import restrictions by private sector: "Require a pre-arrival seven-day (168 hours) isolation from mosquitoes under the supervision of an accredited veterinarian and must enter the State within 36 hours of completing isolation. In addition, a Certificate of Veterinary Inspection must state that birds were not vaccinated for any disease with a vaccine containing a live agent within 60 days of shipment. The Certificate of Veterinary Inspection must also list individual bird identification numbers (leg band, wing band, or electronic microchip) and contain a statement that the birds are 'Free of external parasites.' All birds entering the State must be kept in isolation from other resident birds for a period of 30 days at the importer's premises. All shipments shall be in mosquito-proof containers that are either new or those thoroughly cleaned to the satisfaction of the accredited veterinarian issuing the Certificate of Veterinary Inspection. Importation of animals through the USPS is not allowed. All imported psittacines, whether from foreign or domestic origin, should first enter Guam via A.B. Won Pat International Airport, which should be the only entry port for imported birds, with all shipments subject to inspection and penalties for non-compliance. Inspections should be conducted at the newly constructed Airport Animal Quarantine Holding Facility prior to release. An agent of the airline will submit the birds for inspection. The hours of operations when inspections can be performed to accommodate shipment arrivals must be posted, and an 'after-hours' staff for unexpected or re-scheduled commercial shipments or chartered/private freight arrivals should be assembled. Birds not meeting entry requirements are to be returned to a port of entry in the continental United States or a foreign port in the case of international movement, with notification of contaminated cargo and proper authorization to do so.

It is imperative quarantine the birds upon entry to protect human health and safety. Construct a Quarantine Holding Facility at the A.B. Won Pat International Airport. Confounding factors include screening of cargo for species in military aircraft arriving Andersen AFB and military vessels through the COMNAVMAR, privately owned and chartered (private and commercial) aircraft imports, and unscheduled commercial airfreight imports.

Restrict imports of snakes to island nations. Native species on islands evolved without any terrestrial predators, and hence are vulnerable to terrestrial vertebrate species that prey upon them. Snakes are insidious predators that, unlike rodents or other small mammals, may be difficult to detect because of nocturnal and/or arboreal habits of some species, they don't leave obvious signs of presence or make

noise, and they are difficult to control once established. Similar to regulations enforced by Hawai'i State Department of Agriculture for animal import by individuals in the private sector, at least restricting the import (Black List) of snakes should be considered.

Enforce existing regulations and expand regulatory drivers in the Pet Trade industry. Successful importation of unwanted terrestrial vertebrate pest species increases the probability of introduction and establishment, and is partly due to moderate and high public interest for importing pet species, and a lack of government regulations on the pet trade industry. Enforcement of existing regulations should be upheld, such as APHIS regulations for importing animals from foreign origin, 42 CFR § 71.51 (for dogs), Guideline for Transport from the CITES, protocols of the CDC, and the WBCA. Expand regulations for the pet trade industry to curtail acts of illegal importation, and create avenues for safe imports. Examples include developing and implementing the use of White and Black Lists, assigning a USFWS officer at borders, and coordinating voluntary agreements with pet stores and businesses in the pet trade industry.

8.7.5.2 Aesthetic Releases

- Risk of importation 3
- Risk of establishment 2
- Hazard 3
- Total risk 8 HIGH

Recommendations to prevent the unintentional and intentional release of animals for aesthetic reasons shares similarities with the Pet Trade recommendations. Animals may be intentionally released into the wild because the species is considered in some way desirable (Kraus 2009a). Examples include freshwater turtles and frogs released into backyard ponds, songbirds and some parrots because they invoke nostalgia, and lizards because of species' characteristics (e.g., eats insects, are colorful) (e.g., Long 1981; Kraus and Campbell III 2002). Mitigation is post-border, as animals released will most likely be from local residents or newly relocated persons. However, education is needed for inspectors and individuals at the border ports of entry, as an intentional release my stem from the person self-justifying the release of a 'wild' animal back into the wild, or the unintentional release of them not knowing the potential impacts the species may cause. Animals introduced via aesthetic release may be obtained legally from imported commercial stock (i.e., pet stores), Internet purchases, or illegal trading. Recommendations therefore overlap with those concerning the pet trade, including those that restrict movement of certain taxa like birds and reptiles (snakes and lizards). The availability of animals in Micronesia varies on the supply of local commercial stock, Internet purchases, illegal activity, and the frequency with which citizens travel overseas and return with animals. Military personnel travel is rarely restricted by inspection procedures, thereby making that pathway a concern for illegal imports.

Assign USFWS personnel at military and commercial air and seaports of entry. Even when import restrictions on some animals do apply, illegal importation of species occurs and poses a high risk primarily because resources are insufficient to address issues surrounding smuggling (USDA-APHIS-WS

2010). USFWS personnel can assist in preventing incidences of smuggling, help handle and process confiscated animals, be a presence for law enforcement, and be part of a rapid response plan at the border should an aircraft or vessel-related incident occur. USFWS personnel will need to be familiar with species that are White Listed and those banned from import, as well as trained in proper taxonomic identification of species.

Create cooperative agreements with pet retailers to detect bulk and repeated purchases of animals.

USDA-APHIS and USFWS agents should work to create agreements with pet retailers operating in the Micronesia Region. Under such agreements, the agents will maintain open communication about topics such as noticeably large increases in sales and demand, types of species listed in inventories, and the types of clientele. An effective method of attaining such information is a routine online survey to be completed by the retailer.

Implement educational programs and materials that convey the hazards associated with the release of unwanted terrestrial vertebrate pest species. Animal releases are primarily performed by the public. Public education can help prevent intentional or accidental importation and release of pest species (USDA-APHIS-WS 2010). Provide education through the distribution of printed materials that include examples of how released animals can become human health and safety, economic, and ecological, threats once established. Target schools to educate children on the importance of preserving natural ecosystems. Adults should be targeted as they will be the group most likely to release, smuggle and inadvertently harbor pest species. The military sector and foreign contract workers should be focused upon with extra effort.

Begin to regulate against aesthetic releases of terrestrial vertebrates. While specific regulations exist regarding the importation of pets (see GARR Title 9, 1997), regulations regarding release of animals are less developed and detailed, such that release remains relatively unmonitored. The only mention of regulation to prevent release is at the pier or airport inspection areas; Section 2 of § 1103 (GARR) states that under no circumstances shall any animal be turned loose at the port, and that hogs and sheep may be confined in temporary pens or crates, cattle and horses may be tied, and dogs and cats shall be confined in crates. Require specific taxa such as birds and mammals (rodents) be quarantined immediately upon arrival in compliance with existing APHIS requirements. Therefore the regulation only restricts release at the port of entry with no regulations against releases post-border, which is when aesthetic releases are most likely to occur. Under a new regulation, if an intentional release is known to occur in the community and is reported, individuals involved should be subject to a penalty such as fines.

8.7.5.3 *Food Use*

- Risk of importation 3
- Risk of establishment 3
- Hazard 3
- Total risk 9 HIGH

Chapter 11: Terrestrial Vertebrate Species

The importation of domesticated animals as a food source is common worldwide. The continued importation of animals via this pathway makes this a high-risk pathway. As a consequence, transport and release of domesticated food species onto islands lacking them is typically viewed as simply exercising the right to feed oneself, and the practice continues around the globe (Kraus 2009b). However, some domesticated animals introduced as a farmed food source can successfully establish and some species can be highly invasive and ecologically destructive (sheep, pigs, frogs). Also, newly introduced food species often coincide with the immigration of new ethnic groups to a place making this motive both culturally and demographically linked.

Imported poultry and eggs must be quarantined, and inspected, and poultry must be vaccinated by a Territorial veterinarian for health condition prior to entry on Guam under Title 9 GARR 1997 and USDA-APHIS regulations and inspection. All poultry and hatching eggs must remain on board or be confined on the pier or airport inspection area until passed by the inspector under this regulation. With poultry being the natural host for pullorum disease, health inspections and quarantine quell human health threats, as pullorum disease can also affect humans. In addition, poultry can carry NDV, a virus that may be present in high concentrations in the bodily secretions of infected birds. The virus is spread by air, contact with body secretions, and by contaminated water and feed (UNH Extension Program, http://extension.unh.edu/resources/files/Resource000792_Rep815.pdf).

Prohibit the farming of frogs and freshwater turtles for food. Large frog species continue to be known as an easy way to raise protein in one's backyard either for direct consumption or, more often, for commercial sale (Kraus 2009b). However, frog farming remains a difficult industry with limited success and commonly leads to introductions of frogs when failed farms are abandoned (Kraus 2009b). Frog farming has not been attempted much in Micronesian countries, and therefore it remains a plausible commercial endeavor in the region. Freshwater turtles such as the Chinese soft-shelled turtles, (*Pelodiscus sinensis*) have been introduced and spread through the farming industry. The inexperience of farming of these taxa makes the risk of introduction high for the Micronesia Region and the importation of these species for farming purposes should be prohibited as a preventative measure.

Aquaculture shipments entering Guam must have an import permit, certificate of origin, and health certificate, and should undergo physical inspection for amphibians and their eggs. Aquaculture shipments are not always physically inspected, even though these shipments are a known pathway for the unintentional and intentional introduction of amphibians and their eggs (Christy et al. 2007b; Kraus 2009a). Illegal import of terrestrial vertebrate pest species can occur through legal means, such as with aquaculture imports. USFWS only has nine ports in the United States that are designated to approve shipments of live fish and fish parts for aquaculture, and these are in the Continental United States and Hawai'i. The Designated Port Exception Permit is required if Guam or CNMI is the first port of entry for a fish shipment. USFWS approval of fish shipments is intended to prevent harmful exotic species from establishing and approval is typically granted contingent on the permit being complete. Aquaculture shipments should be physically inspected upon arrival, especially those containing live freshwater species such as catfish and tilapia, which are more prone to containing tadpoles that are not clearly

evident amongst the imported fish fry being shipped in nontransparent containers, which further complicates inspections.

Use digital resources to track the trade and importation of animals for food use in the Micronesia Region. The illegal import of terrestrial vertebrate pest species can occur through legal means, such as with animals imported for food use. The Internet can be used to identify the sale of prohibited or noncompliant importation of animals for food use. The Invasive Species Internet Monitoring System automates the process of searching the Internet for suspect sites (e.g., Internet storefronts, chat rooms) involved in the sale or trade of targeted species (Suiter and Sferrazza 2007) for the pet trade, and this tool may be applied to detect breaches in legal importation of animals for food use.

Educate the community about the dangers of maintaining populations of potentially invasive species for food. This education should include ensuring that overseas workers who may come to the region for construction and other projects are aware of the risks associated with such practices. Create educational materials, broadcast public service announcements on the radio, and submit newspaper articles outlining the impacts of establishing populations of species for food. These materials should include examples of species known to be introduced for food use, and also known to be highly invasive in one or more countries (e.g., rabbits [*Oryctolagus cuniculus*], banteng [*Bos javanicus*], water buffalo [*Bubalus bubalis*], Polynesian rat [*Rattus exulans*], spotted turtledove [*Streptopelia chinensis*], water frogs [*Rana ridibunda*]) (Crook 1973; Atkinson 1978; Long 1981; Lever 1994; Arano et al. 1995; Pagano and Schmeller 1999; Athens et al. 2002; Courchamp et al. 2003; Long 2003a; Pagano et al. 2003; Vorburger and Reyer 2003; Towns et al. 2006; Hunt 2007).

8.7.5.4 Animals for Entertainment

- Risk of importation 2
- Risk of establishment 2
- Hazard 3
- Total risk 7 MODERATE

Some species are imported purely to entertain members of the community. Two major examples of this in Micronesia include importation for stocking zoological facilities, and poultry importations for the popular and legal pastime of cockfighting. While the containment and display of these species is inherent to both zoological facilities and fighting cock owners, accidental releases to the wild occasionally occurs as a result of these practices.

Laws and regulations regarding zoological facilities need to be established and/or improved for all jurisdictions with the possible except of Hawai'i. Regulations for Hawai'I may in fact be an appropriate starting place for the other jurisdictions. The situation which occurred on Guam when the zoological facility in southern Guam closed last decade highlight the fact that there are gaps in existing regulations and protocols for Guam and likely other jurisdictions in this regard. In the Guam

case, some of the animals from the zoological facility which closed were never accounted for suggesting that they may have ended up in the general community or even been released.

Zoological facilities should update and maintain secure caging, as well as improve security measures at the facilities. Most records of releases at zoos are accidental due to non-secure caging, but there have also been several instances of intentional releases of animals by personnel at larger, public zoos (Shaw 1946; Long 1981). Zoological facilities should conduct and document inspections routinely of their caging structures, and weak points must be addressed immediately. The facilities should also selectively hire security staff to prevent instances of criminal animal release. Currently, there is one zoo on Guam (previously with two), one on Rota, and one on Saipan (Stanford, personal communication). A relatively low amount of activity makes the risk of importation rather low, but the rather poor maintenance standards evinced by many private zoos make risk of release into the wild rather high (Kraus 2009b).

Species in zoological facilities should be kept only in small numbers, and breeding pairs are of higher priority for cage maintenance. If large colonies or cohorts of breeding adults of both sex classes of a species are kept within the same cage, there is a higher risk of establishment if a release does occur. Cages that contain breeding pairs should be of higher priority for the inspection and maintenance of cage security.

USDA-APHIS agents, in coordination with GCQA, must verify permits and health inspections for animals being imported for the purpose of stocking zoological facilities. Importation of zoological stock animals to Guam requires an import permit obtained from Guam's office of the Director of Agriculture and animals are subject to inspection by the territorial veterinarian prior to entry to Guam (9 GARR § 1111) as well as the AWA, which is implemented by APHIS through its Enhanced Animal Welfare Act Enforcement Plan.

USDA-APHIS agents at airports throughout Guam and the CNMI must report and confiscate fighting roosters arriving from the U.S. mainland. While cockfighting events remain legal in Guam and the CNMI, the export of fighting roosters and associated cockfighting weapons from the U.S. mainland is considered a felony under the Animal Fighting Prohibition Enforcement Act of 2007. Guam is a known hotspot for cockfighting, such that all imported roosters arriving in Guam should be considered imported for cockfighting purposes. Eggs have less of a chance of surviving transport because of the higher physiological demands of eggs as compared to adult chickens. Under this recent piece of legislation, pressure has been applied to stop commercial airlines from transporting fighting roosters. Airlines such as United, Philippine, and Korean Airlines refuse to transport fighting roosters as a precautionary upholding of the Animal Fighting Prohibition Enforcement Act. This act will stop the importation of adult fighting roosters, reducing the overall number of domesticated birds entering Guam and the CNMI. People who claim their imported roosters are pets should be subject to a monitoring program using periodic paperwork and inspections to track the actual use of the roosters imported.

8.7.5.5 Game Hunting

- Risk of importation 1
- Risk of establishment 2
- Hazard 3
- Total risk 6 **MODERATE**

Game hunting on Guam and throughout the CNMI is a cultural practice, and also functions in game population management because it is a low-cost management tool to reduce feral animal populations; thereby reducing habitat destruction on the island (Conry 1988b). Game introductions typically include only mammals and birds; reptiles and amphibians are not moved for this purpose (Kraus 2003; 2009a). The animals hunted on Guam are all introduced species such as the Philippine deer, wild pig, and black francolin. Similar to other Pacific Islands (Hawai'i), pigs have the most negative impact on forests and agriculture on Guam (Conry 1988a). Many of the ungulates introduced for game purposes have proven very destructive of native ecosystems on Pacific Islands and elsewhere (Stone 1985; Conry 1988b; Wardle et al. 2001; Wiles 2005; Hughey and Hickling 2006; GISD 2010). This is both because of direct herbivory on native vegetation as well as trampling of the substrate (e.g., Duncan and Holdaway 1989), both of which lead to plant death and increased erosion (Kraus 2009b). Due to their negative impact on the environment (erosion, trampling vegetation), Asiatic water buffalo (carabao) can no longer be hunted, and populations are being controlled by hormone injections to reduce reproductive rates. Once popular game, the fruit bat and Phillipine turtle dove are no longer allowed to be hunted due to declining populations (<u>http://www.guamdawr.org/wildlife/hunting/</u>).

Regulations preventing further importation of feral animals for recreational hunting must be upheld and expanded. USDA-APHIS oversees the importation of feral animals from foreign ports through the facilitation of international trade and monitoring of animal health at the border. Uphold APHIS regulations for certain species whether feral or not for foreign origin imports to Guam; APHIS regulations take precedence when they are more restrictive than the laws and regulations of the U.S. federal government. APHIS regulations would not apply to shipments coming to Guam from the United States (non-foreign origin), but imports to Guam from the United States are not considered foreign imports. As it stands, feral animals may be imported to Guam with proper permitting and approval by the Director of the Department of Agriculture (Title 9, GARR 1997). There should be no further importation of feral animals for the purpose of recreational hunting, because the game densities are more than sufficient on Guam (e.g., wild pigs; Conry 1988a), especially if more hunting areas were to be opened for access.

Additional hunting areas should be opened for public access, and hunting by military personnel on military lands is encouraged. Guam law requires hunters to obtain written permission to hunt on private property, and public lands for hunting are often surrounded by military and private parcels, making hunting access logistics difficult (Conry 1988b). In particular, the Air Force and Navy already control large parcels of land where game is found, and Andersen AFB, NCS, and the Naval Facility have hunting programs, but access is restricted to military personnel. If personnel are not frequently hunting

on these lands, herds of game will accumulate and habitat degradation becomes rampant. The military should work with GDAWR and USFWS to facilitate public hunting access on military lands of lower-level restriction during regimented times. Also, with the increase in military personnel on Guam as a result of the relocation, there lies an opportunity to increase hunting on military lands.

8.7.5.6 Biocontrol

- Risk of importation 1
- Risk of establishment 3
- Hazard 2
- Total risk 6 **MODERATE**

Biocontrol introductions are those made for the purpose of providing predatory control of another pest species, and typically itself is also of alien origin. Ironically, most of these releases have failed to control the pests they were intended to destroy but have become pests themselves (Kraus 2009b). Classic examples include the introduction of cats for controlling rodents that damage agriculture (Dickman et al. 2010), mongoose for controlling rats and snakes (Long 2003b, a; Watari et al. 2008), and cane toads released for controlling sugar cane pests (Lever 2001), all involving governmental support. While government-backed biocontrol has become less common due to the large amount of failed examples, biocontrol by private actions remains a risk. There is a general lack of public knowledge regarding the dangers of biocontrol and some recent introductions are initiated by private entities, under the belief that the pest can be controlled directly by the predator without any indirect, adverse effects. Attempts of biocontrol by private actions will be closely associated with the pet trade, as this is the most likely source for exotic animals for intentional release.

Place USFWS and USDA-APHIS inspectors on military bases in Guam and CNMI and initiate proper training of Military Customs personnel to recognize and prohibit importation of potential biocontroluse species. The importation of species by military aircraft is worsened by the fact that USFWS does not have inspectors stationed at military bases in the region, so the probability of interception is unlikely. Depending upon the species, APHIS may also have import regulation requirements. The military route has led to numerous illegal importations of banned reptiles into Hawai'i (Hawai'i Department of Agriculture records), and some of these species include those released elsewhere for control of house pests. Similar activities likely occur on military bases in Micronesia and would likely increase with the relocation of military personnel on Guam and in CNMI, making this a likely source of importations for the purpose of private biocontrol initiated by individuals (Kraus 2009b).

Educate the public about regulated and scientifically proven effective control measures in place for BTS and other biting snakes. BTS and other snakes pose human health risks due to painful bites which can be life-threatening, depending on the species. Approximately one in every thousand hospital visits on Guam is due to a BTS biting incident, with victims including infants, agricultural workers, and BTS field staff (Rodda et al. 1999), leading to a large-scale economic impact as well. Many people have a deepseated fear of snakes, and the vast majority of people resent snakes inside homes, stores, and other human environments (BTSCC 1996). Due to the high incidence of bites, it is natural for members of the community to want to protect themselves and others from snake pests, and they may resort to biocontrol under private actions. However, these attempts would be ineffective; there are no effective natural predators of BTS on Guam. Feral cats, feral pigs, and monitor lizards prey on snakes, but their effect is minimal (BTSCC 1996).

Furthermore, the introduction of the mongoose to Guam has been proposed due to its reputation as a snake predator even though they are not adapted to do so. Mongooses are diurnal and cannot climb well, unlike BTS. Previous introductions of mongooses to control the habu in Pacific Islands have failed, and resulted in additional ecological problems, including the extirpation of some native herpetofauna (BTSCC 1996).

Proposed biocontrol measures must be approached with extreme vigilance, and those considered for action must undergo long-term scientific trials. Vertebrate biocontrol releases have tended to have high probabilities of successful establishment (Long 2003b; Kraus 2009a) due to high propagule pressure. For example, the introduction of the mongoose to Pacific Islands was an early attempt of biocontrol of an agricultural pest species, with the approach rooted in predator-prey dynamics. Yet, the mongoose has proven too general of predator, causing the decline of native bird and reptile species (Simberloff 1992). In Hawai'i, 22% of 243 biocontrol agents were documented to attack organisms other than their intended targets (Funasaki et al. 1988). In application, the biocontrol attempt may often lead to unforeseen ecosystem consequences that worsen the original problem (Matthews and Turner 2009) or create new management problems.

While countries such as Australia (McFadyen 1989) and New Zealand (Fowler et al. 2000), have established effective regulatory policies for biological control, the United States does not have an integrated policy on the implementation of biocontrol, and policies can differ vastly in stringency by state (Messing and Wright 2006). For these reasons, proposed biocontrol measures must be approached with vigilance; rigorous, long-term scientific trials must be required and fielding of professional and community opinions is integral.

8.7.5.7 Scientific Research

- Risk of importation 1
- Risk of establishment 3
- Hazard 3
- Total risk 7 MODERATE

Releases associated with scientific research can be attributed to two main types: 1) deliberate or accidental releases from medical research facilities, and 2) deliberate releases to study ecology or behavior of the released specimens (Kraus 2009b). Accidental release from inadequate caging or mishandling of species may also occur. Examples of problematic releases from research facilities include the escape of monkey species, which quickly establish in the wild given the proper environmental

conditions and food availability (Long 2003), or the establishment and rapid spread of escaped frog species (e.g., *Xenopus laevis*) (Lafferty and Page 1997). The importation for scientific research will not be a common occurrence in Micronesia, because the region has few medical or research facilities, with one medical school found in FSM and various biological research labs at the University of Guam (Western Pacific Tropical Research Center, Cancer Research Center and Guam Aquaculture Development and Training Center).

Scientific research in U.S. territories that involve terrestrial vertebrates must be approved by the Institutional Animal Care and Use Committee and undergo routine inspections in compliance with the AWA. All U.S. research facilities where vertebrates are used for research must have an active Institutional Animal Care and Use Committee permit for research prior the implementation of protocols. For example, at the University of Guam, the committee inspects animal facilities at least semi-annually and reviews any practices involving pain to animals and the condition of animals to ensure compliance with the AWA, 7 U.S.C. § 2143 et seq.; 9 CFR 1, §2.31 and the standards of the United States Public Health Service as set forth in the Guide for the Care and Use of Laboratory Animals (http://www.uogonline.com/gateway/forms/rules_regs_proc_man.pdf, accessed September 30, 2010). Facility inspections will help to ensure proper secure caging is maintained and proper quarantine protocols are in place.

Caging and containment of vertebrates used in research must be routinely inspected and maintained, and security personnel must be in place at the facility. Research facilities should conduct and document inspections routinely of their caging and containment structures, and weak points must be addressed immediately. Like zoological facilities, there is a risk of accidental or intentional release by staff of captive vertebrates. The facilities should also hire security personnel to prevent instances of intentional animal release by individuals.

The importation of monkeys and *Xenopus laevis* for research use should be banned from Guam and the CNMI. Currently, the regulations on importation of vertebrates to Guam do not mention the policy on importation of vertebrates for the use of research (Title 9 GARR). However, the regulations should be updated to specifically address this motive for importation and restrict problem species such as monkeys and *Xenopus laevis*.

8.7.5.8 Religious Ceremonies

- Risk of importation 1
- Risk of establishment 1
- Hazard 2
- Total risk 4 LOW

Intentional releases of terrestrial vertebrate species can occur during religious ceremonies or because of religious beliefs. Birds and turtles are the most common terrestrial vertebrates used for release (Severinghaus and Chi 1999, Kraus 2009a), but mammals, frogs, and snakes are targeted as well

Chapter 11: Terrestrial Vertebrate Species

(Agoramoorthy and Hsu 2005, 2007; Corlett 2010). Many of these released animals are purchased from pet stores, with one study finding one-quarter of all birds stocked in Taipei pet stores slated for this purpose (Severinghaus and Chi 1999), making this motive tied to the pet trade and its associated risks and recommendations. Therefore, the risk of religious ceremony release can be intercepted if the recommendations suggested for the pet trade are successfully implemented.

Create agreements with groups of concern that are known to participate in religious releases of vertebrates. There are two major sources of vertebrate releases for religious purposes, the Buddhist and Taoist practice of releasing captive animals as an expression of compassion to improve one's karma (Shiu and Stokes 2008) and Christian snake-handling cults in the southern United States who release venomous snakes (Wilson and Porras 1983). The risk of establishment is high for this motive because of the typically large volume of animals released and the high frequency of release, leading to high propagule pressure. The risk from this motive is low for Micronesia at present, although this could change if larger numbers of practicing members of groups of concern directly regarding the release of vertebrates. This motive is very difficult to regulate, as releases occur in large numbers and may be incidental or routine, depending on the sect of the religious group. Educational materials that outline the human health and safety, economic, and ecological threats of vertebrate release should be disseminated to practicing groups of concern in Micronesia.

8.7.5.9 Bioterrorism

- Risk of importation 1
- Risk of establishment 1
- Hazard 3
- Total risk 5 LOW

Optimal characteristics for bioterrorism agents include being very small in size (microscopic), hazardous to humans, easy and inexpensive to produce, and rapid spatial dissemination. Well-known examples include anthrax, bubonic plague, and smallpox. Vertebrates do not fit these desirable characteristics themselves due to their relatively large size. One possible exception would be that a large number of venomous snakes could be introduced for such a purpose, but the numbers required for importation for the task (hundreds to thousands) could likely not easily be overlooked by a border-security system (Kraus 2009b). Therefore, the risk of this motive for vertebrates as bioterrorism agents themselves is low, and any importation for this purpose will likely be detected by inspectors. However, it must not be overlooked that bioterrorism agents may be tactically introduced via a domesticated non-human vertebrate host. Epizootic outbreaks may first be noticed in vertebrate species such as livestock, where the agent was introduced along with a host that was cleared at the border. Due to prolonged and close exposure of livestock to people, the zoonotic agent then infiltrates the human health circuit. The potential for introduction of a bioterrorist agent will be of particular concern for Guam due to projected extensive military presence on the island. In general, the increases in human population, both military

and civilian, are expected to significantly increase the likelihood of wildlife pathogen introductions and spread via humans.

Health certificates (issued by the USDA Animal Health Division or by the state veterinarian for the state of origin), must accompany imported livestock, and such livestock is subject to health inspections by the territory veterinarian(s) and quarantined if needed. All animals that have been exposed to, are suffering from, or appear to have the symptoms of a contagious or infectious disease, shall in addition to the inspection be subject to quarantine under regulations of the government of Guam (2 GARR § 1110.5) and required USDA-APHIS Animal Health Permits. Depending on the species of livestock, inoculations or pathogen assay tests may be required prior to entry (e.g., horses, cattle). Bird species, especially those in the pet trade like psittacines, should be quarantined upon arrival.

Livestock operations on Guam shall undergo routine inspections by the Department of Agriculture (Guam) to determine the health condition of all animals boarded at each farm. This mandate is in compliance with § 62104.3. Standards of Care for Livestock (GCA Government Operations: <u>http://www.justice.gov.gu/compileroflaws/GCA/05gca/5gc062.pdf</u>).

A network must be established for the reporting of animals exhibiting symptoms of zoonotic agents. A cooperative network for communication must be made involving the CDC, USDA-APHIS, livestock owners, and local veterinarians, among others to exchange information regarding detections of symptoms caused by hazardous pathogens in livestock. The goal of such a network is to readily disseminate alerts within the region to prevent further spread of bioterrorist agents in the case they are introduced.

8.8 CONCLUSION

Biosecurity is a management process that requires a specific and appropriate framework in which to operate effectively. Additionally, a biosecurity strategy requires sustained and managed funds, the capabilities to address myriad security issues, and flexibility to undergo regular assessment and refinement as needs change and new risks are identified. This biosecurity plan accomplished the following goals: 1) identified pathways by which species may be transported, introduced, and established; 2) identified risks associated with pathways and the threats posed to human health and safety, the economy, and ecology; and 3) provided recommendations for the prevention and mitigation of the identified risks. Furthermore, a comprehensive pathway analysis was used, which accounts for the interrelatedness of pathway use and overlap of military and civilian sectors.

This plan provides guidance and instruction to prevent and mitigate risks associated with the military relocation in the Micronesia Region; comply with stringent environmental legislation; and coordinate with agencies at the federal, state, and local level.

9 PORT-PATHWAY MITIGATION ANALYSIS

9.1 GUAM MITIGATION CAPABILITIES AND INFRASTRUCTURE

			Maritime	Maritime	
		Maritime	Ports	Ports	Maritime
		Ports	Containerized	Break	Ports
Mitigation		Containerized	Cargo All	Bulk	Bulk
Capabilities/Infrastructure	Airports	(DoD)	Sources	Cargo	Cargo
Inspect	Х	Х	Х	Х	Х
Identify	Х	Х	Х	Х	х
Control	Х	Х	Х	Х	Х
Quarantine	Х	Х	Х	Х	Х
Treat/disinfect/decontaminate	Х	Х	Х	Х	х
Review permits, licenses,					
sanitation certificates	Х	Х	Х	Х	х
Train	Х	Х	Х	Х	Х
Monitor/transfer garbage to					
approved disposal company	Х	Х	Х	Х	Х

 Table 12-1:
 Mitigation Measures for Guam Airports and Maritime Ports

9.2 GUAM CRITICAL INFRASTRUCTURE PROFILES

9.2.1 A.B. Won Pat International Airport-Guam

		Impact of Military
Description	Current Mitigations	Relocation
300 flights per week.	Inspection of aircraft, baggage, and cargo by GCQA-about	The large additional
Seven international	120 inspectors assigned to airport and seaport.	number of people
airlines and six air		arriving on Guam
freight couriers	Collaborate with APHIS to enforce regulations.	during the buildup
operate out of the A.B.		will strain the
Won Pat International	Monitor garbage.	already limited
Airport. The airport has		resources of GCQA.
21 aircraft parking	Port control measures:	
positions with 18	Quarantine, Decontamination, Treatment/washing	
common use terminal		
gates (55%	Arriving commercial aircraft are not usually inspected for	
commercial, 24% air	terrestrial vertebrate species. All aircraft departing Guam,	
taxi; 21% local general	commercial or military, are inspected for BTS (EO 13112,	
aviation; <1% transient	Invasive Species).	
general aviation)		
(AirNav 2007).	Inspections are constrained by resources to only a portion	
	of air freight conveyance crates and containers. Container	
	scanners are not available on Guam.	

Table 12-2:	A.B. Won Pat International Airport-Guam
-------------	---

9.2.1.1 Prioritized Actions-A.B. Won Pat International Airport–Guam

- The international airport foreign inspection area is large enough to accommodate the increased flights and to enhance inspectional needs.
- However, personnel specially trained for agricultural quarantine inspections and equipment (e.g., x-ray machines) for inspection of all baggage must be increased.
- GCQA should designate agricultural specialists on all shifts. There should be additional personnel for passenger baggage and aircraft inspection daily (assigned to all shifts).
- GCQA should have inspectors that specialize in agricultural inspections. Due to shift work and the large number of inspection sites, GCQA should plan to increase total staff with specialists dedicated to agricultural inspection. Inspectors should be available for agricultural products on all shifts at the international airport.
- X-ray machines are inoperable. Obtain adequate capacity for inspection of luggage and large boxes. Expand numbers of x-ray stations from two to four with new x-ray units that have conveyor belts at ground level on front and back.
- Detector dogs should be available at all international airport shifts. Increase staffing of agricultural detector dogs from four to eight. Agricultural detector dogs should be used in mail and cargo inspections.
- GCQA should have access to the USDA-APHIS ePermits system. Access can be provided by APHIS.
- Legislation should allow full access to GCQA to CBP targeting databases so inspectors in Guam routinely can examine manifests and hold and release cargo for 2 to 3 days prior to ship arrivals.

Funding Priorities

- GCQA must explore all opportunities to expand legislative authority to increase user fees to allow GCQA to fund the necessary increase in inspectors and equipment for more entry inspections and a reliable mitigation infrastructure.
- GCQA should consider raising these fees for biosecurity and agricultural inspections. The funding structure of USDA and CBP can be utilized as a guide.

9.2.1.2 General Recommendations-A.B. Won Pat International Airport-Guam

Resources

Staffing at A.B. Won Pat International Airport for agriculture inspections should be expanded to
permit GCQA inspection of all incoming passenger baggage during the increased military use of
commercial air transportation pathways, the increase in commercial air cargo with the proposed
military relocation, and expected passenger plane travel. Ensure adequate numbers of
inspectors, identifiers, pest survey specialists, etc. to carry out mitigation measures effectively.

GCQA should be funded and staffed at optimum levels for all necessary inspection and quarantine activities.

- X-ray machines should be available and work properly to maximize baggage screening. Increase the number of detection equipment (x-ray) at airports in Guam from two to four. The sensitivity of the machines should be increased.
- There should be sufficient equipment (computers, microscopes, dissecting scope, hand-lenses and other diagnostic equipment) and supplies (e.g., reference materials, identification keys) at ports and plant and animal inspection facilities.
- Install container scanners at the port facility. Allocate funding to increase the number of containerized and crated air cargo shipments to be inspected.
- Ensure garbage collected in sterile areas are handled and processed as regulated garbage.

Inspection

- Conduct inspections on commercial/private aircraft arriving to Guam and departing.
- Inspect all arriving conveyances for illegal animals or animal products.
- Increase inspection rates of commercial air freight.
- Inspect passengers transiting to other locations in the Micronesia Region for regulated agricultural commodities.
- Air cargo conveyance crates and containers tend to be inspected if shipments are labeled as containing agricultural products, have insufficient or improper documentation, or are from a country of concern. Standardized methods should search containers randomly regardless of documentation, type of shipment, or country of origin. Paperwork with arriving air cargo shipments in crates and containers should be automated for more rapid selection of containers to be screened and for new avenues for pre-clearance procedures.
- All military personnel checked baggage transported to and from Guam and the CNMI on commercial, private, and chartered planes and helicopters must be inspected for compliance with USDA-APHIS regulations. Expand the inspection capabilities for military airfreight containers.
- A communications network for continuously shared relevant new information among inspectors is recommended.

Control

- Implement measures to control invasive species at and around washdown facilities. Control measures include barriers, trapping, and insect population reduction.
- Construct barriers around aircraft staging areas to protect aircraft from hitchhikers.

Treatment

• All military air cargo departing Guam should be cleaned, inspected, and loaded on the aircraft for transport immediately.

Surveillance

• Increase airport surveillance measures.

Rapid Response

• Improve airport rapid response capabilities.

9.2.2 Andersen Air Force Base-Guam

		Impact of Military
Description	Current Mitigations	Relocation
Air Mobility Command	Inspection of aircraft	Unknown schedule or
aircraft transports	Vector/arthropod controls	frequency of military
military cargo not	Medical and agricultural quarantine	flights aside from those
consigned to	Aerosol disinfection	supporting periodic
commercial carriers.		training missions on
Military aircraft used	Aircraft moving between Hawai'i, Guam, Puerto Rico,	Tinian.
in medical/emergency	Virgin Islands, and the continental U.S. must undergo	
missions depart Guam	USDA/GCQA inspection by inspectors with authority to	Increase in military flights
with little or no notice	board military aircraft (Section II, Subsection C of the	and passengers to and
for inspection. Military	Quarantine Regulations of the Armed Forces Section	from Guam.
training operations are	10 of OPNAVINST 6210.2, USDA requirements for	
conducted by the	movement of animal and plant diseases and pests).	
Army, Marine Corps,	With no internal inspection and cleaning, hitchhiking	
Air Force, and Navy.	pests and animals go undetected.	
	Arriving military aircraft usually are not inspected for	
	terrestrial vertebrate species. All aircraft departing	
	Guam, commercial or military, are inspected for BTS	
	according to EO 13112, Invasive Species, by APHIS-WS.	
	Planned Improvements:	
	Additional aircraft will be housed on Andersen AFB by	
	the Marine Corps.	

Table 12-3: Andersen Air Force Base-Guam

9.2.2.1 Prioritized Recommendations-Andersen Air Force Base-Guam

- The present passenger facility at Andersen AFB is far too small for baggage inspection. The facility should be tripled in size and it should have an inspection table with sufficient lighting and a conveyor belt.
- GCQA coordination at flight arrivals with Andersen AFB personnel must be improved so that advance notice may be given for all flight arrivals into Guam.

9.2.2.2 General Recommendations-Andersen Air Force Base-Guam

Resources

- There should be an adequate number of inspectors, identifiers, surveyors, etc. to carry out mitigation measures effectively.
- Military funding for biosecurity efforts in the region should be proportionate to the increase in cargo volume expected by the military relocation.
- There should be sufficient equipment (computers, microscopes, dissecting scope, hand-lenses, and other diagnostic equipment) and supplies (e.g., reference materials, identification keys) at ports.
- Place GCQA inspectors on military bases in Guam and initiate proper training of military customs personnel to assist in smuggling prevention, animal confiscation, law enforcement and coordination with rapid response teams.

Infrastructure

• A pre-clearance staging area for all military aircraft requiring immediate departure from Guam is needed.

Inspection

- Facilitate USDA-APHIS-PPQ and WS inspections of military air embarkation procedures comparable to, compatible with, and co-located with Andersen AFB operations for loading and unloading aircraft cargo. The Quarantine Regulations of the Armed Forces state that cargo is subject to inspection by the USDA to prevent the introduction or spread of animal and plant diseases or pests. For the purposes of these regulations, Guam is part of the United States.
- Conduct internal and external inspections on military aircraft arriving at Guam.
- MCI programs should augment and improve inspectional capacity for all military arrivals and departures.
- Expand the inspection capabilities for military airfreight containers.
- A communications network for continuously sharing relevant new information among inspectors is recommended.

Control

- Implement measures to control invasive species at and around washdown facilities. Control efforts include barriers, trapping, and insect population reduction.
- Construct barriers around aircraft staging areas to protect aircraft from hitchhikers.

Treatment

• All military air cargo arriving and departing Guam should be cleaned, inspected, and loaded for immediate transport.

Surveillance

• Increase surveillance measures in military airports and screening checkpoints.

Rapid Response

• Improve airport rapid response capabilities.

9.2.3 Apra Harbor

9.2.3.1 Apra Harbor Military Seaport-Guam

Description	Current Mitigations	Impact of Military Relocation
Military Maritime Traffic	Inspection	Large increase in military vessel
MIRC is a major naval training area	Decontamination	calls and cargo expected to enter
that includes Guam, the islands of	Treatment	through this facility.
Saipan, Tinian, Rota, and Farallon de	Monitoring garbage	
Medinilla, and the training area W-	Port control measures	
517 (U.S. Navy 2009a).	Quarantine	
Exercises involve 3 to 30 ships and	Treatment / washing	
last 5 to 21 days. Training events		
may occur 1 to 5 times per year.	GCQA has authority to	
The southern end of Apra Harbor on	inspect military vessels per	
Guam has four major wharves	an MOU with USDA-APHIS-	
available for docking ships: Victor	PPQ.	
Wharf, Sierra Wharf, Polaris Point,		
and Kilo Wharf. Navy waterfront	Planned Improvements: New	
facilities are located in both outer	embarkation area for loading	
and inner harbors. Waterfront	and unloading ships new	
facilities for the U.S. Coast Guard are	amphibious vehicle lay-down	
located in the inner harbor.	area, four waterfront	
	projects	

Table 12-4: Apra Harbor-Military Seaport-Guam

9.2.3.2 Prioritized Recommendations-Apra Harbor-Military Seaport-Guam

- The military port of Guam should have centralized points of inspection of break bulk and containerized cargo.
- DoD and GCQA should cooperate in a local MOU to enhance collaboration and develop protocols for inspection of military vessels by GCQA personnel for agricultural compliance purposes.
- Institute a military customs inspector program with GCQA and DoD agreement to augment inspections of military vessels.

- Initiate military pre-clearance program for cargo and military assets moving from Okinawa to Guam. This program should be aligned with other APHIS-PPQ military training and pre-clearance initiatives.
- APHIS-PPQ should train GCQA for conducting inspections, treatments, data analysis, and safeguarding methods.
- Priority for surveillance of exotic and destructive insects should include trapping for: 1) exotic fruit flies, 2) Khapra beetle (in cargo and cargo warehouses); and 3) tropical forest pests.
- An inspection pest risk committee to analyze pest detection information should be formed with participation of GCQA, APHIS, and territorial officials.

9.2.3.3 General Recommendations-Apra Harbor-Military Seaport-Guam

Resources

- There should be sufficient numbers of inspectors, identifiers, surveyors, etc. to carry out mitigation measures effectively.
- Military funding for biosecurity efforts in the region should be proportionate to the increase in cargo volume expected by the military relocation.
- There should be sufficient equipment (computers, microscopes, dissecting scope, hand-lenses and other diagnostic equipment) and supplies (e.g., reference materials, identification keys) at ports and plant and animal inspection facilities.
- Station GCQA inspectors on military bases in Guam and initiate proper training of military customs personnel to assist in smuggling prevention, processing insect pests, plant and animal diseases, and confiscated animals, enforcing laws, and coordinating with rapid response teams.
- Increase the number of agriculture and WS canine inspection teams at the seaport.

Inspection

- Inspect all arriving conveyances for illegal animals or animal products.
- A communications network for continuously sharing relevant new information among inspectors is recommended.
- Visually inspect all incoming construction vehicles, equipment, and materials, including those previously treated or cleaned (due to high chance of recontamination with hitchhikers).
- Manage the grounds around military seaports and beach access point facilities to reduce populations of target invasive species, and stop existing wildlife populations from interacting with introduced wildlife at ports of entry.
- Inspect all military arriving vessels internally and externally.
- Improve protocol for inspecting the holds of military ships.

• Implement inspection procedures for vehicle cargo aboard high-speed military vessels.

Control

- Implement measures to control invasive species at and around washdown facilities. Control efforts include barriers, trapping, and insect population reduction.
- Construct barriers around cargoes and aircraft staged on land overnight to protect from hitchhikers.

Treatment

- Military aircraft transported as cargo (aboard an aircraft carrier or other military vessel with aircraft transport capabilities) must be inspected, cleaned, and washed down at the port of entry.
- Military amphibious vehicles arriving via water must be inspected, cleaned, and washed down at a retrograde wash facility before entry.
- POVs arriving via water through military routes must be washed down at a port facility before entry.
- Military assault vehicles arriving as cargo via maritime vessels must be washed down at a retrograde wash facility before entry.
- WPM should be compliant with ISPM No. 15.

Training

• Provide training to improve inspection and identification expertise for WPM pests WPM.

Surveillance

• Increase surveillance measures in military and commercial air- and seaport entry points and screening check points.

9.2.4 Apra Harbor Commercial Seaport-Guam

		Impact of Military
Description	Current Mitigations	Relocation
Jose D. Leon Guerrero Commercial	Inspection	Large increase in vessel calls
Port of Guam is located at the	Decontamination	and maritime containers.
northern end of Apra Harbor with	Monitoring	
commercial and recreational	Port control measures	Source: Master Plan 2008,
facilities in the outer harbor. The	Quarantine	Port Authority of Guam
Commercial Port has six berths with	Treatment/washing	
the main cargo terminal for port		
access for vessels with unusual	GCQA inspect only a portion of	
draft and cargo container handling	containers.	
requirements.	GCQA and USDA/APHIS/WS	
The majority of the large ships are	inspect containerized freight at	
operated by Matson Navigation	Port of Guam's 78 freight	
Company and Horizon Lines. The	stations across the island (de-	
Kyowa Shipping Company also	centralized).	
operates in the area from the ports	Planned Improvements:	
of Busan, South Korea and	The Port of Guam plans	
Yokohama, Japan into the port on	significant improvements to	
Saipan. Regional shipping from the	present facilities.	
ports of Guam and Saipan		
throughout the region is by Kyowa,		
Seabridge Marine, and Micronesia		
Express Service. Islands serviced by		
these providers in the region:		
Guam; Saipan and Tinian (CNMI);		
Majuro (RMI); Pohnpei, Chuuk,		
Kosrae and Yap (FSM); and Palau.		

Table 12-5: Apra Harbor-Commercial Seaport-Guam

9.2.4.1 Prioritized Recommendations-Apra Harbor-Commercial Seaport-Guam

- Improve pest exclusion by increasing GCQA staffing of inspectors significantly at the commercial seaport to inspect incoming ships and cargo for pests and invasive species.
- A significantly larger workforce is necessary without a centralized inspection area.
- There is a major risk of dissemination of pests and diseases with the present cargo/container system on Guam.
 - Ensure that GCQA can staff significantly more inspectors at the commercial seaport to inspect incoming ships and cargo fully. A significantly larger inspectional workforce is necessary without centralized inspection areas in Guam.
 - Port of Guam must develop facilities for inspection of containers and devanning of cargo. These facilities should be incorporated into the Port of Guam Master Plan and must adhere to standards for sufficient lighting and inspection tables as specified by the APHIS-PPQ Manual for Agricultural Clearance.

Safeguarded areas for storing and staging vehicles and cargo must be maintained.
 Vegetation-free areas of 1.8 meters (6 feet) or more must be maintained around the area as well as physical barriers.

9.2.4.2 General Recommendations-Apra Harbor- Commercial Seaport-Guam

Resources

- Permanent operational wash racks for inspection and cleaning of soil-contaminated vehicles and equipment must be maintained at both the commercial and military seaports.
- There should be sufficient numbers of inspectors, identifiers, surveyors, etc., to carry out mitigation measures effectively.
- GCQA should be funded and staffed at optimum levels for all necessary inspection and quarantine activities
- Develop a reference collection of plausible insect pests and wildlife (i.e., taxidermy mounts) to aid in the identification of incoming species.
- There should be sufficient equipment (computers, microscopes, dissecting scope, hand-lenses and other diagnostic equipment) and supplies (e.g., reference materials, identification keys) at port offices.
- Increase the number of canine inspection teams stationed at Apra Harbor Commercial Port

Infrastructure

• Build a centralized USDA-APHIS-approved staging area for containerized commercial cargo arriving at the Port of Guam.

Inspection

- Inspect all arriving conveyances for insect pests and illegal animals or animal products.
- Expand the inspection capabilities for commercial containers. Containerized cargo is the most frequent type sent in and out of Guam and the Micronesia Region.
- Randomly sample imports (e.g., cargo containers) for insects, animal products, and wildlife.
- Implement x-ray detection for baggage screening.
- Improve protocol for inspecting commercial ship holds.
- Designate entry inspection requirements and personnel for construction materials.
- Visually inspect all incoming construction vehicles, equipment, and materials, including those previously treated or cleaned (due to high chance of recontamination by hitchhikers).
- Develop improved methods for inspecting timber.

- Inspect cargo at both departure and arrival points if transported on open barges moving breakbulk items that originate near heavily vegetated locations and new construction sites where heavy equipment is in proximity to jungle areas.
- A communications network for continuously sharing relevant new information among inspectors is recommended.

Control

 Manage the grounds around commercial seaports and beach access point facilities to reduce populations of target invasive species, and stop existing wildlife populations from interacting with introduced wildlife at ports of entry. Implement measures to control invasive species at and around washdown facilities. Control efforts include barriers, trapping, and insect population reduction. Construct barriers around cargoes and aircraft staged on land overnight to protect from hitchhikers.

Treatment

• POVs arriving via ships through commercial routes must be washed down at a port facility before entry.

Training

- Train inspectors in proper techniques for detecting, extracting, and recognizing pests from WPM.
- Create additional training and education programs for inspectors in proper identification of quarantine species.
- Facilitate training/education programs for inspectors in changing livestock and poultry hazards.
- Conduct background surveys at ports-of-entry so customs and quarantine personnel are familiar with the local animals.

Surveillance

• Increase surveillance measures in military and commercial airports, seaport entry points, and screening checkpoints.

9.2.5 Guam Marinas

Description	Current Mitigations	Impact of Military Relocation
Guam also has two marinas, Hagatna	Both have chain link	Additional unscheduled maritime
Marina (Gregorio D. Perez Marina) and Agat	fences on their	traffic and events.
Marina, administered by the Port Authority	perimeters but are in	
of Guam (PB International 2008). There are	generally poor	
at least three major recreational fishing	condition.	
events that utilize these marinas (Guam		
Marianas International Fishing Derby, the		
Fisherman's Festival, and the Annual		
Marianas Underwater Fishing Federation		
Competition). The fishing derby averages		
around 70 boats and 300 fishermen. A total		
of 75 teams participated in the derby		
departing from both the Agat and Hagatna		
Marinas in 2009.		

Table 12-6: Guam Marinas

9.2.5.1 Prioritized Recommendations - Guam Marinas

• Provide advance notifications of arrival to GCQA inspectors.

9.2.6 Guam Postal Station

Description	Current Mitigations	Impact of Military Relocation
Domestic mail cannot be inspected	Guam postal authorities do not	Mail volume is expected to
without a warrant and the presence	always authorize access to mail	increase with population.
of the postal inspector.	x-ray facility.	

9.2.6.1 Prioritized Recommendations-Guam Postal Station

- Install new x-ray machine for inspection of international mail.
- Canine inspection teams should have daily access to mail. Canines should be scheduled on a standard shift.
- GCQA and APHIS must collaborate with the USPS to develop more efficient mail inspection protocol.
- These entities must work closely with the U.S. Attorney's Office and the Federal Magistrate to establish, implement, and maintain a domestic mail program to enable inspectors to work with USPS to execute federal warrants for opening and inspecting first class mail.

9.2.6.2 General Recommendations-Guam Postal Station

Authority

• Grant GCQA the authority to inspect domestic mail from the United States with coordination of APHIS-PPQ, U.S. Attorney, and a Federal Magistrate.

Resources

- GCQA should be staffed at levels sufficient to inspect the increased number of packages expected as a result of the military relocation.
- Deploy canine inspection teams to mail facilities for faster and more efficient screening of international and domestic mail.

Inspection

• X-ray all incoming international mail parcels. The existing x-ray machine is not operable.

Survey

• Record and analyze and share with appropriate authorities and stakeholders data on pest interceptions in mail.

Collaboration

• Encourage collaboration between customs officials, agricultural officials, and mail facility staff with the overall goal of decreasing the number of quarantine plant materials introduced to Guam through the mail pathway.

9.2.7 Guam Plant Inspection Station

Description	Current Mitigations	Impact of Military Relocation
Guam Plant Inspection Station	All plants and plant materials must be inspected at a Plant Inspection Facility on Guam.	Increased shipments of propagative plant material.

Table 12-8:	Guam	Plant Ins	nection	Station
	Juan	i lant mis	pection	Julion

9.2.7.1 Prioritized Recommendations - Guam Plant Inspection Station

• With increases in population and traffic, the present staffing would be overwhelmed. Staffing must be augmented by following new positions: 1) botanist, 2) data entry personnel, and 3) agriculture commodity inspectors.

9.2.7.2 General Recommendations - Guam Plant Inspection Station

Resources

• There should be sufficient equipment (computers, microscopes, dissecting scope, hand-lenses, and other diagnostic equipment) and supplies (e.g. reference materials, identification keys) at plant and animal inspection facilities.

9.3 MICRONESIA LOCATION PROFILES

9.3.1 Commonwealth of the Northern Mariana Islands

9.3.1.1 Saipan-Francisco C. Ada Saipan International Airport

Description	Current Mitigations	Impact of Military Relocation
Several major airlines and a commuter terminal, mostly commuter flights. Direct flights from Guam, Japan, Korea, Hong Kong, Manila, and China. Tourism is an economic driver.	Cleared by Saipan Customs and Saipan Quarantine. 14 quarantine officers (24/7). Specifically trained BTS inspectors with the CNMI DFW and rapid responders including three BTS canine teams., visual inspectors, and trappers.	The major impact of military relocation will be increased tourism for Saipan.
	Immigration and Customs officials are available during scheduled operations, or by prior arrangements with the chief of Immigration Saipan. Container scanners are not operable. No baggage x-ray machine available. Planned Improvements: Improvements underway at airport.	

Table 12-9: Francisco C. Ada Saipan International Airport

9.3.1.1.1 Prioritized Recommendations-Francisco C. Ada Saipan International Airport

- Increase the number of inspectors to meet anticipated demands with appropriate coverage.
- Explore legislative measures for user fees to expand staffing and to procure necessary vehicles and equipment.
- Acquire one new baggage x-ray machine for more efficient baggage and box screening.
- Establish a trapping and surveillance program for exotic and injurious plant pests and diseases. Trapping should include: 1) exotic fruit flies, 2) Khapra beetle, 3) tropical wood pests, and 4) Rhinoceros Beetle. Already have a BTS trapping program at both the air and sea ports in Saipan.

9.3.1.1.2 General Recommendations-Francisco C. Ada Saipan International Airport

Resources

- Expand the number and sensitivity of detection equipment (x-ray) at airports in CNMI.
- Expand financial resources in the CNMI to maintain and enhance border inspection, control and eradication, and rapid response programs. Consideration legislatively-approved user fees for arriving air passengers and cargoes.
- Implement an electronic system for recording, tracking, and identifying manifests for containerized commercial cargo arrivals to Guam and Saipan to streamline import process while maintaining biosecurity.
- Install container scanners or repair those in disuse because of insufficient funds.

Inspection

• Expand the inspection capabilities for air and sea containers and increase and strengthen performance accountability.

Treatment

- Maintain permanent operational wash racks for inspection and cleaning of soil-contaminated vehicles and equipment at the seaport in Saipan.
- Wash down and inspect construction vehicles arriving via water before entry to Guam, Saipan, Tinian, or Rota.

Monitoring and Surveillance

 A Micronesian Region monitoring and surveillance program for foreign animal and plant introduction would improve communications of survey results among all island mitigation programs.

Rapid Response

• Improve airport and seaport rapid response capabilities, including training more local staff for ER/RR of potential IAS such as the BTS, Rhinoceros Beetle, and others

9.3.1.2 Tinian-Tinian Air Transports

Description	Current Mitigations	Impact of Military Relocation
Mostly commuter flights. Night	Immigration and Customs	Estimates will be considerably
flights from Saipan and Guam for	officials are available during	increased during military exercises
the hotel and casino; 90% of	scheduled operations, or by	in Tinian. The major impact of the
tourists visiting the CNMI from	prior arrangements. No	military relocation for Tinian will
East and Southeast Asia. Flights to	baggage x-ray machine	be greatly increased use of the
Tinian are 0.33% of Guam's flight	available.	island for regular and frequent
volume.		military exercises and other

 Table 12-10:
 Tinian Air Transports

One BTS canine team and trapping for BTS with CNMI DFW.	purposes.
Planned Improvements: Improvements underway at airport.	

9.3.1.2.1 Prioritized Recommendations-Tinian Air Transports

All Micronesian island economies share similar challenges and issues (Guam less so than the other jurisdictions):

- Understaffed and underfunded agricultural quarantine/inspection programs.
- Lack of surveillance for plant and animal pests and disease.
- Lack of sufficient infrastructure for air and sea cargo inspections.
- Inadequate resources for regulated garbage.

Prioritized Actions

- 1. Construct and maintain a military-use washrack facility for cleaning soil-contaminated vehicles and equipment returning to Guam from regular military exercises.
- 2. Acquire new x-ray machine for examination of baggage and boxes.
- 3. Explore legislation for user fees for incoming passengers, cargo, and conveyances to fund biosecurity and agriculture quarantine/inspection.
- Set up a trapping and surveillance program for exotic and injurious plant pests and disease. Trapping should include, but not limited to: 1) exotic fruit flies, 2) Khapra beetle, 3) tropical wood pests, and 4) Rhinoceros Beetle. Already have trapping program for BTS.
- 5. Ensure adequate resources for the disposal of domestic garbage (landfill) and regulated garbage (sterilizer or incinerator).

9.3.1.2.2 General Recommendations - Tinian Air Transports

Resource

- Expand financial resources in the CNMI to maintain border inspection, control and eradication, and rapid response programs.
- Expand the number and sensitivity of detection equipment (x-ray) at airports in the CNMI.
- Initiate proper training of military personnel to assist in smuggling prevention, animal confiscation, law enforcement, and coordination with rapid response teams.
- Establish appropriate operations for handling regulated garbage.

Chapter 9: Port-Pathway Mitigation Analysis

Inspection

- Ensure appropriate advance notice of arrival provided by military to CNMI agriculture officials.
- All military personnel baggage transported to and from Guam and the CNMI on commercial, private, and chartered planes and helicopters must be inspected in compliance with federal and territorial regulations.

Treatment

- Permanent operational wash racks for inspection and cleaning of soil-contaminated vehicles and equipment must be maintained at the commercial seaport in Tinian.
- Construction vehicles arriving via water must be washed down and inspected before entry to Guam, Saipan, Tinian, or Rota.

Monitoring and Surveillance

• A Micronesian Region monitoring and surveillance program for foreign animal and plant introduction should be established to improve communications of survey results among all island mitigation programs.

Rapid Response

• Improve airport and seaport rapid response capabilities, including training more local staff for ER/RR of potential IAS such as the BTS, Rhinoceros Beetle, and others.

9.3.1.3 Rota-Rota Air Transports

Description	Current Mitigations	Impact of Military Relocation
Rota has an emerging tourism industry targeting service members, increasing development, and has legalized gambling. Flights to Rota are 1.18% of Guam's flight volume.	Immigration Customs and Quarantine are available during scheduled aircraft operations and upon prior arrangements with field supervisors. No baggage x-ray machine available.	The major impact of military relocation will be increased tourism due to the proximity to Guam.
	One BTS canine team and trapping for BTS with CNMI DFW. Planned Improvements:	
	Improvements underway at airport.	

9.3.1.3.1 Prioritized Recommendations-Rota Air Transports

All Micronesian island economies (except Guam) share similar challenges and issues:

- Understaffed and underfunded agricultural quarantine/inspection programs.
- Lack of surveillance for plant and animal pests and disease.
- Lack of sufficient infrastructure for air and sea cargo inspections

With Rota building a gambling casino, there will be more traffic from Guam and other locations. Therefore, due to the proximity to Guam:

- 1. Enact legislation for user fees to increase staffing and inspectional capacity for prevention of spread of invasive species.
- Set up and establish a trapping and surveillance program for exotic and injurious plant pests and disease. Trapping should include: 1) exotic fruit flies, 2) Khapra beetle, 3) tropical wood pests, and 4) Rhinoceros Beetle. Already have a trapping program for BTS (but this could be improved).

9.3.1.3.2 General Recommendations-Rota Air Transports

Resources

• Expand financial resources in the CNMI to maintain border inspection, control and eradication effort, and rapid response programs

Treatment

- Permanent operational wash racks for inspection and cleaning of soil-contaminated vehicles and equipment must be maintained at the Commercial Port.
- Construction vehicles arriving via water must be washed down and inspected before entry to Guam, Saipan, Tinian, or Rota.

Monitoring and Surveillance

• A Micronesian Region monitoring and surveillance program for foreign animal and plant introduction should be established to improve communications of survey results among all island mitigation programs.

Rapid Response

• Improve airport and seaport rapid response capabilities, including training more local staff for ER/RR of potential IAS such as the BTS, Rhinoceros Beetle, and others.

9.3.2 Federated States of Micronesia

Description	Current Mitigations	Impact of Military Relocation
The four FSM states of	Any aircraft or vessel	The impact of the military relocation will
Micronesia: Kosrae, Pohnpei,	entering FSM are subject to	include: 1) some increase in tourism, 2)
Chuuk, and Yap, form an	inspections by customs,	increased employment in Guam for FSM
independent nation that has	immigration, agriculture, and	population, and 3) increased air travel to and
signed a Compact of Free	administrative personnel	from Guam.
Association with the United	(LIS). All aircraft are	
States.	inspected for stowaways,	
	presumably human. The FSM	
	developed a National	
	Biosecurity Biodiversity	
	Strategy and Action Plan	
	(NBISAP) in 2002. Each of the	
	four FSM states has a	
	Biodiversity Strategy Action	
	Plan Three trained ED/RR	
	personnel in Pohnpei	

Table 12-12: Federated States of Micronesia

9.3.2.1 Prioritized Recommendations -Federated States of Micronesia

All Micronesian island economies share similar challenges and issues (Guam less so than the other jurisdictions):

- Understaffed and underfunded agricultural quarantine/inspection programs.
- Lack of surveillance for plant and animal pests and diseases.
- Lack of sufficient infrastructure for air and sea cargo inspection activities
- 1. Enact legislation for user fees to fund infrastructure improvements for entry inspection
- 2. Establish public outreach program for workers and visitors to Guam on entry requirements to and from FSM.
- 3. Set up and establish a trapping and surveillance program for exotic and injurious plant pests and disease. Trapping should include: 1) exotic fruit flies, 2) Khapra beetle, 3) tropical wood pests, and 4) Rhinoceros Beetle.

9.3.2.2 General Recommendations - Federated States of Micronesia

Resources

- Expand FSM financial resources to maintain border inspections at their air and sea ports and expand control and eradication and rapid response capabilities.
- Obtain and maintain operability of detection equipment (x-ray) at all FSM airports for baggage screening and inspection.

Chapter 9: Port-Pathway Mitigation Analysis

• Expand the inspection capabilities for air and sea containers and for the exportation of agricultural products.

Treatment

• Permanent operational wash racks for inspection and cleaning of soil-contaminated vehicles and equipment must be maintained at the Commercial Port.

Permanent operational heat and fumigation capacity.

Monitoring and Surveillance

• A Micronesian Region monitoring and surveillance program for foreign animal and plant introduction should be established to improve communications of survey results among all island mitigation programs.

Rapid Response

• Improve airport and seaport rapid response capabilities, , including training more local staff for ER/RR of potential IAS such as the BTS, Rhinoceros Beetle, and others.

9.3.3 Republic of the Marshall Islands

Description	Current Mitigations	Impact of Military Relocation
The RMI is an independent	All aircraft and vessels entering or	The impact of the military
island group that has signed a	leaving RMI are subject to inspections	relocation will be: 1) some
Compact of Free Association	by immigration, customs, agriculture,	increase in tourism, 2) increased
with the United States.	public health, or administrative	air travel to and from Guam and
	personnel. Aircraft known or	Hawai'i.
Main ports are Kwajalein and	suspected to harbor insects or	
Majuro.	agricultural pests must be sprayed	
	with an insecticide. Any employee of	
	the RMI Ports Authority may enter an	
	aircraft for the purpose of inspection.	
	Three trained ED/RR staff in Majuro	

Table 12-13: Republic of the Marshall Islands

9.3.3.1 Prioritized Recommendations-Republic of the Marshall Islands

All Micronesian island economies share similar challenges and issues (Guam less so than the other jurisdictions):

- Understaffed and underfunded agricultural quarantine/inspection programs.
- Lack of surveillance for plant and animal pests and diseases.
- Lack of sufficient infrastructure for air and sea cargo inspections.

Prioritized Actions

- 1. Enact legislation to fund infrastructure improvements and increased inspections for agricultural and environmental pests and diseases.
- 2. Establish public outreach program for workers and visitors to Guam on entry requirements to and from RMI.
- 3. Set up a trapping and surveillance program for exotic and injurious plant pests and disease. Trapping should include: 1) exotic fruit flies, 2) Khapra beetle, and 3) tropical wood pests.

9.3.3.2 General Recommendations-Republic of the Marshall Islands

Resources

- Expand financial resources in the FSM to maintain border inspections at the airport and seaport, and control and eradication and rapid response capabilities.
- Obtain and maintain operability of detection equipment (x-ray) at all FSM airports for baggage screening and inspection.
- Expand the inspection capabilities for air and sea containers.

Treatment

- Permanent operational wash racks for inspection and cleaning of soil-contaminated vehicles and equipment must be maintained at the Commercial Port.
- Permanent operational heat and fumigation capacity.

Monitoring and Surveillance

• A Micronesian Region monitoring and surveillance program for foreign animal and plant introduction should be established to improve communications of survey results among all island mitigation programs.

Rapid Response

• Improve airport and seaport rapid response capabilities, including training more local staff for ER/RR of potential IAS such as the BTS, Rhinoceros Beetle, and others.

9.3.4 Palau

Description	Current Mitigations	Impact of Military Relocation
Palau is an island nation	All aircraft and vessels entering or leaving	The impact of the military relocation
that has signed a	Palau are subject to inspections by	will be: 1) increased tourism due to
Compact of Free	immigration, customs, agriculture, public	greater availability of recreational
Association with the United States.	health, or administrative personnel. Aircraft known or suspected to harbor insects or agricultural pests must be sprayed with an insecticide. Any employee of the Palau Ports Authority may enter an aircraft for the purpose of inspection.	activities and interest in ecotourism activities on Palau, and 2) increased air travel to and from Guam.
	Two trained ED/RR staff	

Table 12-14: Palau

9.3.4.1 Prioritized Recommendations – Palau

All Micronesian island economies share similar challenges and issues (Guam less so than the other jurisdictions):

- Understaffed and underfunded agricultural quarantine/inspection programs.
- Lack of surveillance for plant and animal pests and disease.
- Lack of sufficient infrastructure for air and sea cargo inspections.

Prioritized Actions

1. Enact legislation to fund infrastructure improvements and increased inspections for agricultural and environmental pests and diseases.

- 2. Ensure appropriate biosecurity within Palau in regards to the established Macaque Monkeys in Anguar to prevent spread to the rest of Palau as well as other locations within Micronesia.
- 3. Establish public outreach program for workers and visitors to Guam on entry requirements to and from Palau.
- 4. Set up a trapping and surveillance program for exotic and injurious plant pests and disease. Trapping should include: 1) exotic fruit flies, 2) Khapra beetle, and 3) tropical wood pests.

9.3.4.2 General Recommendations-Palau

Resources

- Expand Palau's financial resources to maintain border inspections at the airport and seaport and control and eradication and rapid response capabilities.
- Maintain operability of detection equipment (x-ray) at Palau's airport for baggage screening and inspection.
- Expand the inspection capabilities for air and sea containers.

Treatment

- Permanent operational wash racks for inspection and cleaning of soil-contaminated vehicles and equipment must be maintained at the Commercial Port.
- Permanent operational heat and fumigation capacity.

Monitoring and Surveillance

• A Micronesian Region monitoring and surveillance program for foreign animal and plant introduction should be established to improve communications of survey results among all island mitigation programs.

Rapid Response

• Improve airport and seaport rapid response capabilities, including training more local staff for ER/RR of potential IAS such as the BTS, Rhinoceros Beetle, and others.

9.4 AIRPORT OPERATIONAL STATISTICS FOR GUAM AND CNMI INTERNATIONAL AIRPORTS

Table 12-15: Aircraft Operational Statistics for Guam and CNMI International Airports

	Guam ^a	Tinian ^b	Saipan ^c	Rota ^d
Aircraft based on the field	83	6	22	-
Single engine airplanes	20	4	14	-
Multi-engine airplanes	10	2	8	-
Jet airplanes	52	-	-	-
Helicopters	1	-	-	-
Average aircraft operations/day	108	36	108	127

% commercial flights	55	<1	18	27
% air taxi flights	24	98	61	69
% local general aviation flights	21	1	2	3
% transient general aviation flights	<1	<1	16	<1
% military flights	<1	<1	1	<1

^a For the 12-month period ending 04 May 2007 (AirNav 2010b);

^b For the 12-month period ending 04 May 2009 (AirNav 2010d)

^c For the 12-month period ending 31 December 2007 (AirNav 2010a); dFor the 12-month period ending 08 May 2008 (AirNav 2010c)

9.5 MICRONESIAN REGION AIR TRANSPORTS

Location	No. of Daily flights	Relationship to the number of Guam flights	Air Transport Companies (targets for outreach)
Guam ^a	108		Commuter flights include Freedom Air,
			Cape Air, and Pacific Island Aviation.
Tinian ^b	36	.33	Freedom Air (daily flights) and the privately
			chartered Star Marianas Air
Saipan ^c	108	1.0	
Rota ^d	12	1.18	Commuter flights include Freedom Air and
			Cape Air, primarily from Saipan and Guam
Regional			Private jet plane charters from Aviation
			Concepts, Airport Group International, and
			Guam flight services

^a For the 12-month period ending 04 May 2007 (AirNav 2010b);

^b For the 12-month period ending 04 May 2009 (AirNav 2010d)

^c For the 12-month period ending 31 December 2007 (AirNav 2010a); dFor the 12-month period ending 08 May 2008 (AirNav 2010c)

9.6 MILITARY RELOCATION ESTIMATED IMPACT ON PATHWAYS

Table 12-17:	Pathway Im	pact Factors Related to	Military Relocation
--------------	------------	-------------------------	---------------------

Pathway	VS Risk Rating ^a	WS TV Risk Rating ^a	WS WD Risk Rating ^b	Likely Sources
Population (people)	Negligible	High		Japan, Korea, Taiwan Hong Kong and the Philippines
Baggage		High		Japan, Korea, Taiwan Hong Kong and the Philippines
Aircraft-military	Very low	High		Non-specific
Aircraft-commercial	Very low	High		Japan, Korea, Taiwan Hong Kong and the Philippines
Cargo-containers (military)		High		Okinawa, U.S. mainland, Hawai'i
Cargo-containers (all sources)	Very low	High		S. Korea, Taiwan, CNMI, Japan, United States via Hawai'i
Cargo-break bulk (all sources)	Very low	High		United States, S. Korea, Indonesia, China, Philippines, Japan, Singapore, Taiwan, Thailand, CNMI

	VS	WS TV	WS WD	
Pathway	Risk Rating ^a	Risk Rating ^a	Risk Rating ^b	Likely Sources
Cargo-bulk (all sources)	Very low	High		United States, S. Korea, Indonesia, China, Philippines, Japan, Singapore, Taiwan, Thailand, CNMI
Commercial maritime vessels	Very low	High		Australia, China, Korea, Hong Kong, Japan, Malaysia, Philippines, Singapore, Taiwan, Thailand, Micronesia Region, New Zealand and the United States.
Military maritime Vessels	Very low	High		Non-specific
Construction equipment/materials	Very low	High		U.S., Indonesia, China, Philippines, Japan; wood from Palau; cement and concrete from FSM
WPM	Very low	High		Any country; possibly higher risk from CNMI, FSM, American Samoa, Palau, RMI; United States, Japan, Korea, Europe
Domestic and International mail	Very low			Malaysia, Thailand, United States, Australia, China
Regulated garbage	Low			
Imports of biological commodities (below)	Negligible to Low	Low to Moderate		Various sources
Propagative Plants				United States, Japan, S. Korea, Philippines, CNMI, FSM, Palau, Thailand, Taiwan, Costa Rica, Ecuador, and Puerto Rico
Plant Products (commodities)				United States (92%), Korea (3%), FSM (2%)
Livestock	Negligible			United States, Hawai'i
Poultry	Low			United States, Hawai'i (legal imports); Philippines, other Asian countries (smuggling)
Non-poultry birds	Very low			United States (legal imports); Mexico, Central America, and South America, Japan, Hong Kong, and Indonesia (smuggling)
Cats and dogs	Negligible			United States, Australia, Japan, CNMI
Animal products	Low			
Exotic pet		High		Pacific rim, other Micronesian Region islands
Aesthetic		High		East Asia, Pacific rim, other Micronesian Region islands
Food Use		High		East Asia, Pacific rim, other Micronesian Region islands
Animals for entertainment		Moderate		East Asia, Pacific rim, other Micronesian Region islands
Game hunting		Moderate		
Biocontrol		Moderate		
Scientific research		Moderate		
Religious ceremonies		Low		Cambodia, Hong Kong, Indonesia, Korea, Malaysia, Singapore, Taiwan, Thailand, and Vietnam, United States

2.11	VS	WS TV	WS WD	
Pathway	Risk Rating ^a	Risk Rating ^a	Risk Rating ^b	Likely Sources
Bioterrorism		Low		Nonspecific
Intentional releases				
(biocontrol; aesthetic)				
Wildlife disease:			Low to High	
West Nile Disease			High	U.S. mainland
HPAI			Moderate	Southeast Asia
Avian Malaria parasites			Moderate	
Henipaviruses			Moderate	Australia, Philippines
END			Moderate	
Hantavirus			Low	China, Pacific rim
Rabies virus			Low	
Yersinia pestis			Low	China, Pacific rim
Tick-borne encephalitis			Low	

Note: Pathway impact factors related to military relocation (based upon estimates from the U.S. Navy 2010a; Port of Guam Master Plan 2008)

^a Overall (VS) or total (WSTV) risk rating

Impact risk rating (WSWD)

9.7 MITIGATION REQUIREMENTS BY PATHWAY

	Pre- test/	Permit or					Treat-disinfect- decontaminate
Pathway	certify	License	Monitor	Inspect	Identify	Quarantine	-dispose
Passengers				Х	Х	Х	
Baggage				Х			Х
Aircraft-military			х	Х			Х
Aircraft- commercial			Х	Х			Х
Cargo-containers (military)				Х		Х	Х
Cargo-containers (all sources)				Х		х	Х
Cargo-break bulk (all sources)				Х		Х	Х
Cargo-bulk (all sources)				Х		Х	Х
Maritime vessel- military				Х			Х
Maritime vessel- commercial							Х
Construction equipment- materials		Х		Х			Х
WPM				Х			Х
Mail				Х			
Regulated garbage			Х	Х	Х		Х
Plant propagative				Х	Х		Х

Pathway	Pre- test/ certify	Permit or License	Monitor	Inspect	Identify	Quarantine	Treat-disinfect- decontaminate -dispose
-	certify	LICENSE	WOIILOI	inspect	luentity	Quarantine	-uispose
materials							
Plant products	Х	Х		Х	Х		
Soil				Х	Х		Х
Livestock	Х				Х	Х	Х
Poultry	Х	Х			Х		
Pet birds	Х	Х			Х		
Dogs and cats	Х			Х	Х	Х	Х
Other animals		Х			Х	Х	
Animal products				Х	Х		

Source: U.S. Navy 2010a; Port of Guam Master Plan 2008

9.8 PATHWAY IMPACTS AND MITIGATION PROCEDURES

Group	Pathway	Pathway Risks	Control Point	Military Impact on Pathway	Required mitigation
A	Military personnel/families transport from U.S. to	Invasive hitchhikers/Exotic (import) plant or animal	Aircraft passenger-crew	Commercial passenger flight increases (not able to	Inspection, hold of passengers, crew
	Guam–commercial aircraft		Aircraft cabin, hold	be determined due to unknown schedule/pace	Inspection, hold of conveyance
			Aircraft exterior	for relocation)	Inspection, hold of conveyance
			Air baggage		Inspection, hold of baggage
			Air cargo	1	Inspection, hold of cargo
		Invasive plant/pest Infectious plant pathogen/vector	Plant or plant product import	-	Permit review, inspection, identification, quarantine, treatment
		Invasive animal	Animal import	1	Permit review, inspection,
		Animal pest or pathogen/vector	Animal or animal product import		identification, quarantine, treatment
		Zoonotic infection	Aircraft-passenger-crew	1	Inspection
В	Off-island construction	Invasive hitchhikers	Aircraft passenger-crew	Increased flights to Guam	Inspection
	workers and dependents and off-island workers for		Aircraft cabin	are expected to increase the transport of invasive	Inspection, control, treatment
	Induced jobs/dependents		Aircraft exterior	pests and diseases.	Inspection, control, washing
	Transport from Pacific rim		Air baggage	7	Inspection
	to Guam–commercial		Air cargo		Inspection, control
	aircraft	Invasive plant/pest Infectious plant pathogen/vector	Plant or plant product (import or smuggled)		Permit review, inspection, identification, quarantine, treatment
		Invasive animal	Animal (import or smuggled)		Permit review, inspection, identification, quarantine,
		Animal pest or pathogen/vector	Animal or animal product (import or smuggled)		treatment
		Zoonotic infection	Aircraft passenger-crew		Inspection

Table 12-19: Pathway Impacts and Mitigation Procedures

Group	Pathway	Pathway Risks	Control Point	Military Impact on Pathway	Required mitigation
C	Military cargo transport	Invasive hitchhikers	Vessel crew	Expected to increase	Inspection
	from Okinawa to Guam– commercial or military		Vessel cabin, hold	during buildup due to relocation of military	Inspection, control, treatment
	vessel		Vessel exterior	resources.	Inspection, control, washing
			Bulk cargo	(Source: Master Plan 2008,	Inspection, control
			Break bulk cargo	Port Authority of Guam)	Inspection, control
			Packaged cargo	7	Inspection, control
			Containers	7	Inspection, control
			Garbage	7	Monitoring, disposal
			WPM		Inspection, control, treatment
		Invasive plant/pest Infectious plant pathogen/vector	Plant or plant product import	-	Permit review, inspection, identification, quarantine, treatment
		Invasive animal	Animal import	ct	Permit review, inspection,
		Animal pest or pathogen/vector	Animal or animal product import		identification, quarantine, treatment
		Zoonotic infection	Vessel crew	7	Inspection
D	Shipment construction	Invasive hitchhikers	Vessel crew	Estimated cargo shipments	Inspection
	equipment/materials from Pacific Rim or Micronesia		Vessel cabin, hold	to greatly increase during military buildup. Expected	Inspection, control, treatment
	to Guam–commercial		Vessel baggage (crew)	to remain well above 2011	Inspection
	vessel		Vessel exterior	levels after buildup for	Inspection, control, washing
			Stone, sand, etc.	(Source: Master Plan 2008, Port Authority of Guam)	Inspection, control, treatment
			Garbage		Monitoring, disposal
			Equipment/vehicle		Inspection, control,
			WPM		treatment, washing Inspection, control,
					treatment
		Invasive hitchhikers/wood boring insects/	Timber		Inspection, control, treatment
			WPM	1	Inspection, treatment

Group	Pathway	Pathway Risks	Control Point	Military Impact on Pathway	Required mitigation
Croup		Zoonotic infection	Vessel crew		Inspection
E	Domestic and international mail from Hawai'i to Guam	Invasive hitchhiker (seed, insect)	Package/Post office	Larger mail volume with increased population on	X-ray inspection
		Bioterror agent (zoonotic)		Guam.	X-ray inspection
		Invasive plant/pest	Plant or plant product	7	Permit review, inspection,
		Infectious plant pathogen/vector			identification, quarantine, treatment
		Invasive animal	Animal		Permit review, inspection,
		Animal pest or pathogen/vector	Animal or animal product		identification, quarantine, treatment
F	Military exercises from Tinian to Guam–	Invasive hitchhikers	Aircraft cabin, hold	Special events	Inspection, control, treatment
G	amphibious vessels, vehicles; 1 week 12 times		Aircraft exterior		Inspection, control, washing
	per year		Munitions		Inspection
			Personnel		Inspection
			Gear		Inspection
	Military exercises from Tinian to Guam–aircraft; 1	Invasive hitchhikers	Vessel cabin, hold	Special event, unscheduled	Inspection, control, treatment
	week 12 times per year		Vessel exterior		Inspection, control, washing
			Munitions	7	Inspection
			Personnel	7	Inspection
			Gear		Inspection
		Invasive plant/pest Infectious plant pathogen/vector	Plant or plant product import		Permit review, inspection, identification, quarantine, treatment
		Invasive animal	Animal import]	Permit review, inspection, identification, quarantine, treatment
		Animal pest or pathogen/vector	Animal or animal product import		Permit review, inspection, identification, quarantine, treatment
		Zoonotic infection	Aircraft-passenger-crew		Inspection

Group	Pathway	Pathway Risks	Control Point	Military Impact on Pathway	Required mitigation
Н	Transport from Guam to	Invasive hitchhikers	Aircraft cabin, hold	Commercial passenger	Inspection, control,
п	Hawai'i–commercial	invasive internikers		flight increases are	treatment
	aircraft		Aircraft exterior	possible from Hawai'i.	Inspection, control,
	ancialt		All chart exterior	possible nom nawari.	washing
			Air baggage	-	Inspection
			Air cargo	-	Inspection, control
			Aircraft passenger-crew	_	Inspection
		Invasive plant/pest	Plant or plant product	_	Permit review, inspection,
		· · ·	- · ·		identification, quarantine,
		Infectious plant	(import or smuggled)		treatment
		pathogen/vector		_	
		Invasive animal	Animal (import or	_	Permit review, inspection,
			smuggled)		identification, quarantine,
		Animal pest or	Animal or animal product		treatment
		pathogen/vector	(import or smuggled)	_	
		Zoonotic infection	Aircraft-passenger-crew		Inspection
I	Domestic and international	Invasive hitchhiker (seed,	Package/Post office	Insignificant increase	X-ray inspection
	mail from Guam to Micronesia	insect)	-	expected.	
		Bioterror agent (zoonotic)		_	X-ray inspection
		Invasive plant/pest	Plant or plant product import		Permit review, inspection,
		Infectious plant		-	identification, quarantine,
		pathogen/vector			treatment
		Invasive animal	Animal import		Permit review, inspection,
		Animal pest or	Animal or animal product		identification, quarantine,
		pathogen/vector			treatment
J	Civilian air travel (personnel, contractor	Invasive hitchhiker	Aircraft cabin, hold	Commercial passenger flight increases are	Inspection, control, treatment
	family, friends)-to/from		Aircraft exterior	expected.	Inspection, control,
	Guam, other Micronesian				washing
	Region islands		Air baggage		Inspection
			Air cargo	-	Inspection, control
			Aircraft-passenger-crew		Inspection
		Invasive plant/pest	Plant or plant product	1	Permit review, inspection,
		Infectious plant	(import or smuggled)		identification, quarantine,
		pathogen/vector			treatment
		Invasive animal	Animal (import or	1	Permit review, inspection,

Group	Pathway	Pathway Risks	Control Point	Military Impact on Pathway	Required mitigation
			smuggled)		identification, quarantine,
		Animal pest or	Animal or animal product		treatment
		pathogen/vector	(import or smuggled)		
		Zoonotic infection	Aircraft-passenger-crew		Inspection
К	Military exercises on	Invasive hitchhikers	Aircraft cabin, hold	Special event, unscheduled	Inspection, control,
	Tinian-amphibious vessels,				treatment
	vehicles-from Guam to		Aircraft exterior		Inspection, control,
	Tinian; 1 week 12 times				washing
	per year		Munitions		Inspection
			Personnel		Inspection
			Gear		Inspection, control,
L	Military exercises on	Invasive hitchhikers	Vessel cabin, hold		Inspection, control,
	Tinian-aircraft-from Guam				treatment
	to Tinian; 1 week 12 times		Vessel exterior		Inspection, control,
	per year				washing
			Munitions		Inspection
			Personnel		Inspection
			Gear		Inspection, control

9.9 APHIS-VETERINARY SERVICES RISK RATINGS

	Release Assessment -	Release Assessment -	Exposure	Consequence		
Pathway	Legal	Illegal	Assessment	Assessment	Overall Risk	Likely Sources
Conveyance-Aircraft	Very low	N/A	Medium	Guam and Micronesia: Very Low U.S.: Very low	Very Low	
Conveyance-Maritime vessels	Very low	N/A	Medium	Guam and Micronesia: Very Low U.S.: Very low	Very Low	

Pathway	Release Assessment - Legal	Release Assessment - Illegal	Exposure Assessment	Consequence Assessment	Overall Risk	Likely Sources
People	Negligible	Negligible	N/A	N/A	Negligible	U.S. Mainland, Hawai'i, Philippines, China, Korea
Livestock	Negligible	Negligible	N/A	Guam and Micronesia: N/A U.S.: N/A	Negligible	
Poultry	Negligible	Very low	Medium	Guam and Micronesia: Low U.S.: Medium	Low	
Non-poultry birds	Negligible	Very low	Medium	Guam and Micronesia: Very low U.S.: Very low	Very Low	
Cats and dogs	Negligible	Negligible	N/A	Guam and Micronesia: N/A U.S. N/A	Negligible	
Animal products	Negligible	Low	Medium	Guam and Micronesia: Low U.S.: Medium	Low	
Garbage	Negligible	Very low	Medium	Guam and Micronesia: Low U.S.: Medium	Low	
Other cargo	Very low	N/A	Medium	Guam and Micronesia: Very low U.S.: Very low	Very Low	

9.10 APHIS-WS TERRESTRIAL VERTEBRATES RISK RATINGS

Pathway	Total Risk	Likely Sources
Conveyance-Aircraft	HIGH	
Conveyance-Maritime vessels	HIGH	
Cargo	HIGH	
Construction	HIGH	
Plant products	HIGH	
WPM	HIGH	
Garbage	HIGH	

Table 12-21. APRIS-WS Terrestrial Vertebrates Risk Rating	Table 12-21:	APHIS-WS Terrestrial Vertebrates Risk Rating
---	--------------	---

INTENTIONAL	Importation	Establishment	Hazard	Total Risk	Likely Sources
Pet trade	3	3	3	9 HIGH	
Aesthetic releases	3	2	3	8 HIGH	
Food use	3	3	3	9 HIGH	
Animals for	2	2	3	7 MODERATE	
entertainment					
Game hunting	1	2	3	6 MODERATE	
Biocontrol	1	3	2	6 MODERATE	
Scientific research	1	3	3	7 MODERATE	
Religious ceremonies	1	1	2	4 LOW	
Bioterrorism	1	1	3	5 LOW	

9.11 APHIS-WS WILDLIFE DISEASES RISK RATINGS

Pathway	Probability of Infection	Alternate Probability	Impact of Infection	Alternate Impact	Likely Sources
Hantavirus	Moderate		Low		
Rabies virus	Minimal		Low		
West Nile Virus	Minimal		High		
HPAI	High		Moderate	Moderate	
Japanese Encephalitis	High		Minimal	Low	
Virus					
Avian Malaria Parasites	High	Minimal	Moderate	Moderate	
Henipaviruses	Minimal	High	Moderate	Moderate	
NDV	Minimal	High	Moderate	Moderate	
Yersinia pestis	Minimal		Low		
Tick-Borne Encephalitis	High		Low	Moderate	

10 QUALITY ASSURANCE AND IMPROVEMENT

Every security plan is measured by how it achieves its stated objectives. The MBP was developed to prevent the introduction of invasive species and pathogenic agents into Hawai'i, Guam and the Micronesia Region, a lofty goal with the broad range of potentially invasive species and frequency of conveyances that can transport plants, animals, pests, vectors, and pathogens to these locations. The MBP must assist biosecurity planners in doing their best to prevent unintentional introductions. The MBP must adequately describe in detail:

- 1. Risks for specific pathways and species
- 2. Compliance, inspection, treatment, and other mitigation procedures
- 3. Pre-clearance, monitoring, and outreach programs that can prevent introductions
- 4. Military relocation events that could affect the types and frequencies of releases
- 5. Rapid response teams, resources, and procedures for species eradication

Few security plans effectively cover all requirements, particularly early in the process. An improvement planning program is essential for continual MBP review for gaps, inconsistencies, and any other required improvement. Too often, organizations delay such review processes until a critical gap causes an unfortunate event. The MBP therefore builds in a process for continual improvement. Each of the five features listed should to be tested regularly, as should command and control, communications, funding, and resource allocation, all important support functions.

10.1 INTRODUCTION TO MBP IMPROVEMENT PLANNING PROGRAM

The MBP Improvement Planning Program is an overarching framework for planning and implementing MBP upgrades based on a concept of operations, federal authorities, best practices, and a system of capabilities-based training and tests within an overall objective of continual improvement in MBP effectiveness. The Improvement Planning Program is the foundation for all aspects and processes in MBP TT&E events and a mechanism for needed improvements.

10.2 CONCEPT OF OPERATIONS

The Concept of Operations is the foundation for TT&E Program framework. It includes major planning areas required to build the program:

- MBP scope, policies, and procedures
- Authorities and requirements
- Program objectives
- Roles and responsibilities
- Maintaining executive-level support

Chapter 10: Quality Assurance and Improvement

- Budgeting, funding allocation, and resource management
- MBP integration with partners and stakeholders
- Training on biosecurity policies, roles, and processes
- Development planning meetings and event coordination
- Multi-year TT&E schedule (calendar of events)
- Collaborative biosecurity agreements with external organizations
- TT&E program design and planning
- Corrective action plan
- Reports to headquarters, partners, and stakeholders

10.3 MBP IMPROVEMENT PLANNING DEVELOPMENT EVENTS

To develop an effective MBP improvement plan, various types of planning, training, and test events are recommended. A comprehensive improvement planning program includes:

- Training seminars
- Improvement planning conferences
- TT&E workshops
- TT&E events
- After-action conferences

10.3.1 Training Seminars

A training seminar should be scheduled annually to present current MBP policy, regulations, procedures, and responsibilities to key personnel, partners, and stakeholders. The event is an opportunity to make changes to the plan, especially in light of events in the field and observations from test exercises.

10.3.2 Improvement Planning Conferences

An improvement planning conference should be scheduled annually for an opportunity to communicate recovery objectives, identify resources, and track Improvement Plan (accomplishments and actions against current capabilities. The conference would be a forum for key personnel to review MBP actions recorded in previous year's after action reports and corrective action plans. The improvement planning conference will:

- Evaluate current MBP capabilities.
- Review progress toward achieving assigned corrective actions.
- Set new priorities for future TT&E events.

Chapter 10: Quality Assurance and Improvement

- Announce new policy, regulations, and procedures when appropriate.
- Establish biosecurity planning priorities for the current year.

The improvement planning conference would be held at least 60 days before the first TT&E event of the year. Improvement planning conference participants should be aware of their recovery planning responsibilities and be prepared to prioritize outstanding improvement planning corrective actions.

Participants should establish a multi-year training and exercise plan schedule during this conference. This living document schedules and tracks training and test exercises best planned according to a building-block process that designs test events according to current capabilities and realistic objectives.

10.3.3 TT&E Workshops

The TT&E event workshop should design a specific TT&E event in according to improvement planning conference objectives and priorities. Planning decisions for the type of exercise, event schedule, format, participants, emergency scenario, and actual content should all be influenced by improvement planning conference priorities and objectives as well as perceived capabilities. This performance and capabilities-based approach is consistent with the tiered, building-block plan for improving recoverability.

	Improvement Planning Events	
Seminar	Schedule an annual seminar to train key personnel on MBP authorities, strategies, plans, policies, procedures, protocols, response resources, and concepts for the biosecurity planning processes.	
Planning Conference	Conduct regular planning conferences with the MBP Improvement Planning Committee or Working Group to determine training and testing budgets, resources, formats, objectives, and schedules and to manage the improvement plan and the Corrective Action Plan.	
Workshop	Conduct a workshop with the MBP Coordinator, Planning Committee, and participating representatives to plan TT&E event objectives, agenda, formats, participants, location, and logistics.	
	TT&E Event Planning, Design, and Development	
	The important considerations for design and development of the various TT&E events include: -TT&E Format	
	-Training and testing schedule -Test objectives	
	 -Logistics (event Information, equipment, and supplies) -Event roles and responsibilities -Emergency scenario design 	
	 -Exercise documentation (guides, evaluation templates, etc.) -Review of actions for lessons learned -Metrics for assessment of biosecurity capabilities 	
	TT&E Events	

Table 13-1: Improvement Planning Events

	Test formats based upon objectives are chosen from decision- and operations- based test events.		
Decision-Based Test Events			
Table Top Exercise	In table top exercises, key personnel discuss hypothetical scenarios in an informal and relaxed setting. Table top exercises test knowledge and abilities to access plans, policies, and procedures; systems and operations needed to prevent, mitigate, and respond to incidents. This format depends on the engagement of participants, their assessment of current policies, procedures, and plans, and their recommendations for improvements.		
Games	Games are simulations of operations involving two or more teams depicting an		
Games	actual or assumed real-life situation. Games explore decision making processes and their consequences.		
	Operations-Based Test Events		
Drills	Drills are coordinated, supervised activities to validate a single, specific operation or function.		
Functional Exercises	Functional exercises evaluate individual capabilities, multiple functions, function activities, or interdependent functions through an exercise scenario with event updates that drive management activity. Functional exercises present complex problems that require rapid, effective responses by trained personnel in highly stressful, time-constrained environments. They utilize incident command systems, unified command, and multi-agency coordination centers (e.g. Emergency Operations Centers (EOCs)). Movement of personnel and equipment is simulated; adversarial groups can stress the incident.		
Full-Scale Exercises	Most full-scale exercises are complex, multi-agency, multi-jurisdictional, and multi-organizational exercises that validate many facets of preparedness. The focus is on implementing and analyzing plans, policies, procedures, and cooperative agreements developed in discussion-based exercises. Operational realities present complex and realistic problems that require critical thinking, rapid problem-solving, and effective responses by trained personnel. A scripted scenario has built-in flexibility for updates to drive activities. Full-scale exercises are conducted in real time, creating a stressful, time-constrained environment closely mirroring real events. They may include first responders under NIMS principles and may include functional play from multi-agency coordination centers, EOCs, or hospitals not at the exercise incident response site.		

10.4 TT&E PROGRAM PLANNING PROCESS

Table 13-2 depicts the appropriate TT&E event for accomplishing each Improvement Planning Program component.

TT&E Component	Seminar	Planning Conference	Planning Workshop	TE	Drill	Functional Exercise
Train in MBP policies, regulations,						
standards, and procedures	Х					
Establish a planning and						
implementation framework for						
determining long-term objectives,						
policies, and processes		Х				
Establish roles and responsibilities		Х				
Design a multi-year MBP training						
and testing schedule		Х				
Decide test event objectives,						
schedule, design, and format			Х			
Discuss the effectiveness of MBP						
policies and procedures				Х		
Test the performance of a specific						
function or operation					Х	
Test the capability to perform						
comprehensive MBP operations in						
actual work situations and						
environments						Х
Assign duties for plan remedies						
from after-action						
recommendations		Х		Х	Х	Х
Manage Improvement Plan		Х				

 Table 13-2:
 Improvement Program Planning Events

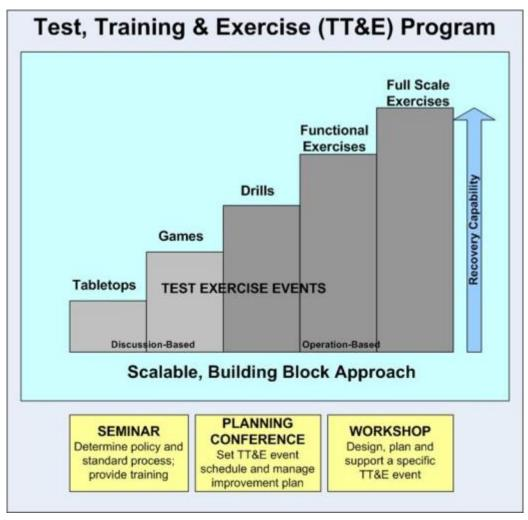


Figure 13-1: Types of TT & TT&E Formats

10.5 ROLES AND RESPONSIBILITIES

Table 13-3 depicts typical roles in improvement planning events and common responsibilities for event design, production, facilitation, and reporting.

Exercise Role	Responsibility	
Improvement	This individual or committee manages all objectives, designs, plans,	
Planning Coordinator	developments, and assessments.	
or Committee	Sets MBP improvement planning program objectives.	
	Develops TT&E Concept of Operations for improvement planning.	
	Implements MBP policies and directives.	
	Directs or oversees TT&E event planning.	
	Approves TT&E event objectives.	
	Manages MBP improvement planning resources and funding.	
	Encourages participation and coordination of TT&E event activities.	
Event Planner	Directs and budgets event resources.	
	Implements event objectives received from the planning conference and event	
	workshop.	
	Develops a suitable test emergency scenario.	
	Designs the TT&E format and agenda.	
	Develops discussion topics to target test objectives.	
	Designs and produces event documents (participant's, facilitator's, and	
	observer's guides).	
	Designs and produces a participant assessment survey and Exercise Evaluation	
	Guide.	
Facilitator	Provides pre-event guidance, leads the test exercise events, leads discussions,	
	and generally guides events toward stated objectives.	
	Executes the event plan as determined by the workshop.	
	Directs event staff and instructs observers.	
	Keeps proceedings to planned agenda and objectives.	
	Inserts emergency scenario information into the test event.	
	Keeps proceedings on schedule and within scope.	
	Offers questions and leads discussions.	
	Encourages input and records responses from participants, leads review of	
	"Lessons Learned."	
Controller	Directs all or a select area/component of on-site response events during	
	functional or full-scale exercises.	
Evaluator	Judges responses in real time during functional or full-scale exercises.	
Observer	Observes actions and discussions during functional or full-scale exercises.	
Players	Also referred to as participants, these individuals are the subjects of the	
	training and testing; during the event , they are immersed into a fictitious	
	emergency scenario and asked to respond appropriately according to their	
	responsibilities.	
Simulators (actors)	Actors with a script to "act out" during an functional or full-scale exercises (e.g.	
	playing perpetrator or victim roles).	

Table 13-3: Improvement Planning Roles and Responsibilities

10.6 TT&E EVENT PLANNING

Improvement planning personnel adopt a "crawl-walk-run" or "building-block" approach in designing long-term objectives and event schedules. Early TT&E events focus on basic skills, knowledge, requirements, and capabilities, and successive events build in additional test demand as capabilities are proven. For all events, test design and emergency scenarios establish realistic and achievable goals for participants.

For each TT&E event, planners must ask:

- What objectives should be accomplished?
- How should these objectives be accomplished?
- Who should be responsible for the objectives?
- How effective are plans in obtaining required information and guiding planning and response actions?

The answers to these questions change as capabilities and test challenges increase.

Test event planning requires decisions on planning components:

- Event type and format
- Event date, timeframe, and location
- Person or persons designated as event planner(s)
- Personnel invited as participants
- Primary test objectives
- Personnel invited as observers
- Event documentation for reference and reporting
- Logistics (documents, refreshments, etc.)
- Evaluation of event activities and outcomes

10.7 TEST EXERCISE DOCUMENTATION

Develop effective exercise documentation for all facilitators, controllers, exercise players, and observers.

Document	Purpose
Situation Manual	Participant handbook for discussion-based exercises, particularly
	table top exercises. Includes background information on exercise
	scope, schedule, and objectives and presents the scenario narrative
	to drive participant discussion.
Exercise Plan	Used for operations-based exercises. As an exercise synopsis is
	distributed to players and observers in advance; addresses objectives
	and scope, assigns roles and responsibilities. Does NOT reveal
	detailed scenario information like the hazard.
Controller and	Supplements the Exercise Plan with more detailed information about
Evaluator Handbook	the exercise scenario and describes exercise controllers' and
	evaluators' roles and responsibilities. Distribution closely controlled.
Master Scenario	Chronological timeline of expected actions and scripted events (i.e.,
Events List	injects).
Player Handout	A 1 to 2 page quick reference for exercise players (distributed before
	exercise) on safety procedures, logistical considerations, exercise
	schedule, and other essentials.
Exercise Evaluation	Help evaluators collect and interpret relevant exercise observations.
Guides	Briefs evaluators on tasks they should see completed or discussed
	during the exercise; includes space to record observations and
	questions to address after the exercise as a first step in the
	development of the After Action Report/Improvement Plan.

Table 13-4: Test Exercise Documentation

10.8 CORRECTIVE ACTION PLANS

The after action report documents TT&E event outcomes and incorporates observations into a formal set of recommendations for improvements. An after-action conference informs participants, planning committees, and stakeholders of after action report priority recommendations.

- Analyze strengths and areas for improvement in formally evaluating biosecurity; report in the after action report lessons learned from exercise data.
- Develop a corrective action plan to track needed improvements and related responsibilities.

11 LITERATURE CITED

- AFPMB. 2008. Retrograde washdowns: Cleaning and inspection procedures. Armed Forces Pest Management Board. Technical Guide No. 31. March.
- Agoramoorthy, G., and M. J. Hsu. 2005. Religious freeing of wildlife promotes alien species invasion. BioScience 55:5-6.
- Agoramoorthy, G., and M. J. Hsu. 2007. Ritual releasing of wild animals threatens island ecology. Human Ecology 35:251-254.
- Aguon, M. 2009. GEDA seeks opinion on Shipyard matter. Retrieved from http://www.kuam.com/Global/story.asp?S=11489753
- AirNav. 2010a. Francisco C. Ada Saipan International Airport. Retrieved August 24, 2010 from http://www.airnav.com/airport/GSN
- AirNav. 2010b. Guam International Airport. Retrieved August 24, 2010 from http://www.airnav.com/airport/PGUM
- AirNav. 2010c. Rota International Airport. Retrieved July 26, 2010 from http://www.airnav.com/airport/PGRO
- AirNav. 2010d. Tinian International Airport. Retrieved July 26, 2010 from http://www.airnav.com/airport/TNI
- ALSC. 2009. Wood packaging material enforcement regulations. American Lumber Standard Committee Incorporated. November 13. 16 pp.
- Anderson, L. J. 1985. The pet in the military family at transfer time: It is no small matter. Marriage and Family Review 8(3-4):205-222.
- ANSTF and NISC. 2007. Training and implementation guide for pathway definition, risk analysis and risk prioritization. The Aquatic Nuisance Species Task Force and The National Invasive Species Council. January.
- Arano, B., G. Llorente, M. García-Paris, and P. Herrero. 1995. Species translocation menaces Iberian waterfrogs. Conservation Biology 9:196-198.
- Athens, J. S., H. D. Tuggle, J. V. Ward, and D. J. Welch. 2002. Avifaunal extinctions, vegetation change, and Polynesian impacts in prehistoric Hawai'i. Archaeology in Oceania 37:57-78.
- Atkinson, I. A. E. 1978. Evidence for effects of rodents on the vertebrate wildlife of New Zealand islands. Pages 7–31 in P. R. Dingwall, I. A. E. Atkinson, and C. Hay, editors. The Ecology and Control of Rodents in New Zealand Nature Reserve. Department of Land and Survey. Wellington.

- Australian Government. 2009. Import Risk Analysis Handbook 2007 (update 2009). Department of Agriculture Fisheries and Forestry. Biosecurity Australia.
- Baker, A. E. 1994a. Stowaway transport rates of house mice (*Mus domesticus*) and deermice (*Peromyscus maniculatus*). Pages 106-112 in Sixteenth Vertebrate Pest Conference. University of California, Davis, University of Nebraska-Lincoln.
- Baker, A. E. M. 1994b. Stowaway transport rates of House Mice (*Mus domesticus*) and Deermice (*Peromyscus maniculatus*). Pages 106-112 in Proceedings of the 16th Vertebrate Pest Conference. Lincoln, Nebraska.
- Barry, J. E., and R. E. Knab. 2005. ReVista. Nature and Citizenship: Can an international community provide long-term protection to Galapagos? Retrieved from http://www.drclas.harvard.edu/publications/revistaonline/fall-2004-winter-2005/nature-and-citizenship
- Beard, K. H., and W. C. Pitt. 2005. Potential consequences of the coqui frog invasion in Hawai`i. Diversity and Distributions:8.
- Berringer, D. 2010. Personal communication between Dallas Berringer, United States Department of Agriculture, Port Director in Guam, and Olivia Lenahan regarding potting soil importation. May 19, 2010, 2010.
- Berthoud, C. 2009. Personal communication by Cheryl Berthoud, U.S. Department of Agriculture, APHIS-PPQ, Veterinary Regulatory Support, Senior Staff Veterinary Medical Officer. December 9, 2009.
- Biosecurity Australia. 2006. Technical justification for Australia's requirement for wood packaging material to be bark free.
- Bodry, C. 2007. Snakes on a Plane-Almost. Retrieved October, 2010 from http://www.gadling.com/2007/08/14/snakes-on-a-plane-almost/
- Bodry, C. 2008. Eight mice found-dead and alive-on United Airlines flight. Retrieved July 26, 2010 from http://www.gadling.com/2008/01/09/eight-mice-found-dead-and-alive-on-united-airlines-flight/
- Boland, C. R. J. 2004. Introduced cane toads Bufo marinus are active nest predators and competitors of rainbow bee-eaters Merops ornatus: Observational and experimental evidence. Biological Conservation 120:53-62.

Brown, Troy, 2010. PPQ PHSS, USDA Guam Plant Inspection Station.

BTS Technical Working Group. 2009. Draft Brown Treesnake Control Plan.

- BTSCC. 1996. Brown treesnake control plan. The Brown Treesnake Control Committe, Aquatic Nuisance Species Task Force.
- Buden, D. W. 2009. *Carlia ailanpalai* (Reptilia: Scincidae): An invasive species of lizard in the Federated States of Micronesia. Pacific Science 63(2):243-251.
- Burgiel, S., G. Foote, M. Orellana, and A. Perrault. 2006. Invasive alien species and trade: Integrating pevention measures and international trade rules. Center for International Environmental Law (CIEL) and Defenders of Wildlife.
- Burridge, M. J., L. A. Simmons, B. H. Simbi, S. M. Mahan, P. E. Fournier, and D. Raoult. 2002. Introduction of the exotic tick *Amblyomma hebraeum* into Florida on a human host. Journal of Parasitology 88(4):800-801.
- Burroughs, N.F. and V. Marie. 1995. Speaking in English Scares Me: A Cross-Cultural Comparison of Native and Non-native Language Use on Communication Orientations in Micronesia. Annual Meeting of the Western States Communication Association. Portland, OR.
- Campbell, R. K. 2010. Personal communication by Russel Campbell, Guam entomologist, Guam Plant Inspection Facility. January 20, 2010.
- Carette, M. and Tella J.L. 2008. Wild-bird trade and exotic invasions: a new link of conversation concern? Frontiers of Ecology and the Environment. 6: 466-467.
- Case, T. J., and D. T. Bolger. 1991. The role of introduced species in shaping the distribution and abundance of island reptiles. Evolutionary Ecology 5(3):272-290.
- Caut, S., E. Angulo, and F. Courchamp. 2008. Dietary shift of an invasive predator: rats, seabirds and sea turtles. Journal of Applied Ecology 45:428-437.
- CDF and WWF. 2002. A biodiversity vision for the Galapagos Islands. Page 147 in R. Bensted-Smith, editor. Charles Darwin Foundation, World Wildlife Fund. Puerto Ayora, Galapagos.
- CEQ 2011. Council on Environmental Quality; Appropriate Use of Mitigation and Monitoring and Clarifying the Appropriate Use of Mitigated Findings on No Significant Impact; January 14, 2011.
- Chen, Y-R., K. Chao, and M.S. Kim. 2002. Machine vision technology for agricultural applications. Computers and Electronics in Agriculture. 36 (2-3): 173-191.
- Christy, M. T., C. S. Clark, D. E. Gee II, D. Vice, D. S. Vice, M. P. Warner, C. L. Tyrrell, G. H. Rodda, and J. A. Savidge. 2007a. Recent records of alien anurans on the Pacific island of Guam. Pacific Science 61(4):469-483.

- Christy, M. T., J. A. Savidge, and G. H. Rodda. 2007b. Multiple pathways for invasion of anurans on a Pacific island. Diversity and Distributions 13(5):598-607.
- CIA World Factbook. 2010. Available at https://www.cia.gov/library/publications/the-world-factbook/
- CIA World Factbook. 2013. Available at https://www.cia.gov/library/publications/the-world-factbook/geos/gq.html
- Claiborne, W. 1997. Unwanted serpents enter Hawai`i, snakeless island fights onslaught. The Tech Online Edition. 23 August, 1997.
- Cole, N. C., C. G. Jones, and S. Harris. 2005. The need for enemy-free space: The impact of an invasive gecko on island endemics. Biological Conservation 125(4):467-474.
- Colvin, B. A., M. W. Fall, L. A. Fitzgerald, and L. L. Loope. 2005. Review of Brown Treesnake problems and control programs: Report of Observations and Recommendations U.S. Department of Interior, Office of Insular Affairs for the Brown Treesnake Control Committee. March 2005.
- Conover, M.R. 2002. Resolving human-wildlife conflicts: the science of wildlife damage management. CRC Press, LLC. Boca Raton, Florida.
- Conry, P. J. 1988a. Ecology of the wild (feral) pig (*Sus scrofa*) on Guam. Division Aquatic and Wildlife Research, GDOA.
- Conry, P. J. 1988b. Management of feral and exotic game species on Guam. Transactions of the Western Section of the Wildlife Society 24:26-30.
- Corlett, R. T. 2010. Invasive aliens on tropical East Asian islands. Biodiversity Conservation 19:411–423.
- Courchamp, F., J. L. Chapuis, and M. Pascal. 2003. Mammal invaders on islands: Impact, control and control impact. Biological Reviews of the Cambridge Philosophical Society 78(3):347-383.
- CPA. 2007a. Commonwealth Ports Authority. Rota International Airport. Retrieved July 26, 2010 from http://www.cpa.gov.mp/rotarpt.asp
- CPA. 2007b. Commonwealth Ports Authority. Saipan International Airport. Retrieved April 23, 2010 from http://www.cpa.gov.mp/spnapt.asp
- CPA. 2007c. Commonwealth Ports Authority. Saipan International Airport. Retrieved April 23, 2010 from http://www.cpa.gov.mp/spnapt.asp
- Crook, I. G. 1973. The tuatara, *Sphenodon punctatus* (Gray), on islands with and without populations of the Polynesian rat, *Rattus exulans* (Peale). Proceedings of the New Zealand Ecological Society 20:115-120.

- CRS Report. 2001. CRS Report to Congress-Foot and Mouth Disease: A Threat to U.S. Agriculture, Segarra, Rawson. Retrieved from http://www.nationalaglawcenter.org/assets/crs/RS20890.pdf
- Cruz, B. 2010. Senator Benjamin J.F. Cruz, Chairman, Committee on Tourism, Cultural Affairs, Youth and Public Broadcasting; Personal communication, February 12, 2010.
- Deposa, M. 2010. Saipan Tribune. Only eight airlines using CNMI airport runways. Retrieved July 27, 2010 from http://www.saipantribune.com/newsstory.aspx?newsID=97672
- Dickman, C.R. Denny, E. and Buckmaster, T. 2010. Identification of sites of high conservation priority impacted by feral cats. Report for the Australian Government Department of the Environment, Water, Heritage and the Arts. Canberra, Australia.
- DoD. 1992. Quarantine regulations of the Armed Forces. Department of Defense. Departments of the Army, the Air Force, and the Navy. AR 40–12/SECNAVINST 6210.2A/AFR 161–4.
- DoD. 2002. Department of Defense Postal Manual. Deputy Under Secretary of Defense (Logistics and Material Readiness). DoD 4525.6-M. August 15.

DoD. 2003. Logistics - International Department of Defense Airfreight Tenders. Department of Defense.

DoD. 2004. DoD Customs and Border Clearance Program. Department of Defense.

- DoD. 2010b. Personal property consignment instruction guide. Department of Defense and Surface Deployment and Distribution Command. General instruction Guam (GQ). June 10. 6 pp.
- DSCC. 2008. Defense Supply Center Columbus. Wood packing material notice. Attention suppliers: Please read! Retrieved May 18, 2010 from http://www.dscc.dla.mil/Offices/Packaging/palletization_WPMnotice.html
- DTR 511 Part V, Chapter 5 of the Defense Transportation Regulation Part V, Department of Defense (DoD). Retrieved December 8, 2009 from http://www.transcom.mil/j5/pt/dtr_part_v.cfm
- DTR 4500.9; Defense Transportation Regulation, 4500.9, Part V, Requirements for agricultural cleaning and inspection, and the assignment of DoD personnel as agricultural and customs inspectors for preclearance programs. Retrieved December 8, 2009 from http://www.transcom.mil/j5/pt/dtr_part_v.cfm
- Duncan, K., and R. Holdaway. 1989. Footprint pressures and locomotion of moas and ungulates and their effects on the New Zealand indigenous biota through trampling. New Zealand Journal of Ecology 12 (supplement):97-101.

- Duplantiera, J.M., J.B. Ducheminc, S. Chanteauc, and E. Carnield. 2005. From the recent lessons of the Malagasy foci towards a global understanding of the factors involved in plague reemergence. Veterinary Research 36:437-453.
- EEA. 2010. European Environment Agency. Towards an early warning and informationsystem for invasive alien species (IAS) threatening biodiversity in Europe.
- EPA. 2013. Environmental Protection Agency, regulations for waste disposal. Retrieved from http://www.epa.gov/osw/
- Ericksen, E. A. 2010. Personal communication between Erling Ericksen, Guam postmaster, and Lisa Kohl regarding mail flow, parcel volumes, and postal inspection on Guam. March 25, 2010.
- Estrada-Peña, A., A. A. Guglielmone, A. Bouttour, J. Camicas, I. Horak, A. Latif, R. Pegram, P. Preston, A. R. Walker, D. Barros-Battesti, M. B. Labruna, J. M. Venzal, and A. Nijhof. 2004. Integrated Consortium on Ticks and Tick-borne Disease. Virtual tick museum. Retrieved August 4, 2009 from http://www.icttd.nl/index.php?id=11
- Fiedler, L. 2010. Personal communication by Lisa Fiedler, Joint Guam Program Office, regarding relocation of military personnel. June 10, 2010, 2010.
- Fowler, S.V., P. Syrett, and R.L. Hill. 2000. Success and safety in the biological control of environmental weeds in New Zealand. Austral Ecology. 25: 553-562.
- Fowler, G., Y. Takeuchi, R. A. Sequeira, G. Lougee, W. Fussell, M. Simon, A. Sato, and X. Yan. 2008. Pathway-initiated pest risk assessment: Asian gypsy moth (Lepidoptera: Lymantriidae: Lymantria dispar (Linnaeus)) from Japan into the United States on maritime ships. United States Department of Agriculture, Animal and Plant Health Inspection Service, Plant Protection and Quarantine. May 6, 2008.
- FQD. 2010. Fiji Quarantine and Inspection Division. Administering Fiji Island's biosecurity. Retrieved April 1, 2010 from http://www.quarantine.gov.fj/default.aspx
- Frank, J. H., and E. D. McCoy. 1995. Introduction to insect behavioral ecology: The good, the bad, and the beautiful: Non-indigenous species in Florida. Invasive adventive insects and other organisms in Florida. Florida Entomologist Online 78:1-15.
- Freedom Air. 2010. Chartered Air Cargo Services on Guam. Retrieved 28 September, 2010 from http://www.freedomairguam.com/cargo.htm
- Fritts, T. H., and D. Leasman-Tanner. 2001a. United States Geological Survey. The brown treesnake on Guam: How the arrival of one invasive species damaged the ecology, commerce, electrical systems, and human health on Guam: A comprehensive information source. Retrieved May 12, 2010 from www.fort.usgs.gov/resources/education/bts/bts_home.asp

- Fritts, T. H., and D. Leasman-Tanner. 2001b. How the arrival of one invasive species damaged the ecology, commerce, electrical systems, and human health on Guam: A comprehensive information source. Retrieved May, 2010 from http://www.fort.usgs.gov/resources/education/bts/bts_home.asp
- Fritts, T. H., M. J. McCoid, and D. M. Gomez. 1999. Chapter 14: Dispersal of snakes to extralimital islands: Incidents of the Brown Treesnake (*Boiga irregularis*) dispersing to islands in ships and aircraft. Page 209 in G. H. Rodda, Y. Sawai, D. Chiszar, and H. Tanaka, editors. Problem Snake Management: The Habu and the Brown Treesnake. Cornell University Press. Ithaca N.Y.
- Fritts, T. H., M. J. McCoid, and R. L. Haddock. 1990. Risks to Infants on Guam from Bites of the Brown Treesnake (*Boiga irregularis*). American Society of Tropical Medicine and Hygiene 42(6):607-611.
- Fritts, T. H., and G. H. Rodda. 1998. The role of introduced species in the degradation of island ecosystems: A case history of Guam. Annual Review of Ecology and Systematics 29(1):113-140.
- Funasaki et al., 1988. G.Y. Funasaki, P.Y. Lai, L.M. Nakahara, J.W. Beardsley and A.K. Ota, A review of biological control introductions in Hawai'i: 1890 to 1985. In: Proc. Hawai'ian Entomological Society. 28: 105–160.
- GEDA. 2010. Guam Economic Development Authority. Commercial ports of Guam. Retrieved July 27, 2010 from http://www.investguam.com/index.php?pg=transportation

Ginsburg, J. 2004. Dinner, pets, and plagues by the bucketful. The Scientist 18:28-29.

- GISD. 2010. Global Invasive Species Database. Retrieved August 11, 2010 from http://www.issg.org/database/species/search.asp?st=100ss
- Gottwald, T., J. V. da Grapa, and R. B. Bassanezi. 2007. Citrus Huanglongbing: the pathogen and its impact. Plant Health Progress: published online.
- GovGuam. 1995. Guam commodity imports report for fiscal year 1995. Government of Guam. October 19.
- Govindarajulu, M., P.E. Pfeffer, H. Jin, J. Abubaker, D. D. Douds, J.W. Allen, H. Bucking, P.J. Lammers, and Y. Shachar-Hill. 2005. Nitrogen transfer in the arbuscular mycorrhizal symbiosis. Nature. 435 (9) 819-823.
- Grotto, A. J., and J. B. Tucker. 2006. Center for American Progress. Biosecurity A comprehensive action plan. Retrieved May 13, 2010 from www.americanprogress.org
- Guam BSP. 2009. Guam Bureau of Statistics and Plans. Reports. Retrieved September 28, 2009 from http://bsp.guam.gov/index.php?option=com_search&searchword=stati

Guam Contractors Association. Date ?. Personal communication.

- Guam OPA. 2010. Office of Public Accountability Guam. Executive Summary. Department of Public Works Solid Waste Management Division, Report No. 10-04, June 2010. Retrieved from www.guamopa.com/docs/Executive_Summary.pdf
- Guam pet retailer. 2010. Personal communication with anonymous pet retailer. Hagatna, Guam. J.M. Gaudioso.
- Haack, R. A. 2006. Exotic bark- and wood-boring Coleoptera in the United States: recent establishments and interceptions. Canadian Journal of Forest Research 36(2):269-288.
- Haddock, R. L., F. A. Nocon, E. A. Santos, and T. G. Taylor. 1990. Reservoirs and vehicles of Salmonella infection on Guam. Environment International 16:11-16.
- Hart, T. 2010. Military not exempt from local customs and quarantine inspections. Mariana Variety Guam Edition. 6 Oct, 2010.
- Hattori, S. 1999. Capture and Detection. Pages 496-498 in G. H. Rodda, Y. Sawai, D. Chiszar, and H. Tanaka, editors. Problem Snake Management. Cornell University Press Ithaca, NY.

Hawley, N., R. Campbell, J. Miles, and F. Liyeg. 2006. Micronesia invasive species guide 2006. 29 pp.

Helber, Hastert, and Fee. 2006. Guam integrated military development plan. Joint Guam Development Group and U.S. Pacific Command.

Holt, A. 1997. Brown treesnake. Retrieved from http://www.hear.org/articles/btsworldcon1997/

- Howald, G., C. J. Donlan, J. P. Galván, J. C. Russell, J. Parkes, A. Samaniego, Y. Wang, D. Veitch, P. Genovesi, M. Pascal, A. Saunders, and B. Tershy. 2007. Invasive rodent eradication on islands. Conservation Biology 21(5):1258-1268.
- Hughey, K. F. D., and G. J. Hickling. 2006. Ecologically based policy evaluation: Application to ungulate management in New Zealand. Environmental Science and Policy 9:639-651.
- Hulme, P. E. 2009. Trade, transport and trouble: Managing invasive species pathways in an era of globalization. Journal of Applied Ecology 46(1):10-18.
- Hulme, P. E., S. Bacher, M. Kenis, S. Klotz, I. Kühn, D. Minchin, W. Nentwig, S. Olenin, V. Panov, J. Pergl,P. Pyek, A. Roques, D. Sol, W. Solarz, and M. Vilà. 2008. Grasping at the routes of biological invasions:a framework for integrating pathways into policy. Journal of Applied Ecology 45(2):403-414.
- Hunt, T. L. 2007. Rethinking Easter Island's ecological catastrophe. Journal of Archaeological Science 34:485-502.
- Islam, K. 1997. Cornell Laboratory of Ornithology. Java sparrow (*Padda oryzivora*). Retrieved August 17, 2010 from http://bna.birds.cornell.edu/bna/species/304

ISPM No. 15. 2009. International Standards for Phytosanitary Measures. Available at www.ippc.int

- ISSG. 2005. Aliens. International Union for Conservation of Nature, Species Survival Commission, Invasive Species Specialist Group. 22.
- Jimenez, D., C. Berthoud, G. Brickler, B. Corso, and K. Stone. 2009. Site visit notes from trip to Guam, Saipan, Tinian, Palau, and Pohnpei. United States Department of Agriculture, Animal and Plant Health Inspection Service, Veterinary Services. November 9-23, 2009.
- Kaiser, B., and K. Burnett. 2006. Economic impacts of E. coqui frogs in Hawai'i. Environmental Reviews 8:1-11.
- Kearney, M., B. L. Phillips, C. R. Tracy, K. A. Christian, G. Betts, and W. P. Porter. 2008. Modelling species distributions without using species distributions: the cane toad in Australia under current and future climates. Ecography 31 (4):423-434.
- Kennedy, T. A. 1998. Patterns of an invasion by Argentine ants *(Linepithema humile)* in a riparian corridor and its effects on ant diversity. American Midland Naturalist 140(2):343-350.
- Koopman, M. E., and W. C. Pitt. 2007. Crop diversification leads to diverse bird problems in Hawai'ian agriculture. Human Wildlife Conflicts 1(2):235–243.
- Kraus, F. 2003. Invasion pathways for terrestrial vertebrates. Pages 68-92 in G. M. Ruiz and J. T. Carlton, editors. Invasive species: Vectors and management strategies. Island Press. Washington, D.C.
- Kraus, F. 2009a. Alien reptiles and amphibians: A scientific compendium and analysis. Springer, New York, New York. 564 pp.
- Kraus, F. 2009b. Intentional Modes of Major Pathways for Vertebrate Introductions. The Bishop Museum, Honolulu, Hawai'i.
- Kraus, F., and E. W. Campbell III. 2002. Human-mediated escalation of a formerly eradicable problem: The invasion of Caribbean frogs in the Hawai'ian Islands. Biological Invasions 4(3):327-332.
- Kraus, F., and D. Cravalho. 2001. The risk to Hawai'i from snakes. Pacific Science 55:409-417.
- Kraus, F., and D. C. Duffy. 2009. A successful model from Hawai'i for rapid response to invasive species. Journal for Nature Conservation:Pages 1-7.
- Lafferty, K. D., and C. J. Page. 1997. Predation on the endangered tidewater goby, *Eucyclogobias newberryi*, by the introduced African clawed frog, *Xenopus laevis*, with notes on the frog's parasites. Copeia 1997:589-592.
- LeBlanc, D. 1994. Nutria. Pages B-7 B-80 in S.Hygnstrom, R. Timm, and G. Larson, editors. Prevention and Control of Wildlife Damage.

Chapter 11: Literature cited

- Leonard, P. 2006. Biological Opinion on the Establishment and Operation of an Intelligence, Surveillence, Reconnaissance, and Strike Capability Project on Andersen Air Force Base, Guam USFWS.
- Lever, C. 1994. Naturalized animals: the ecology of successfully introduced species. Poyser Natural History, London, Great Britian.
- Lever, C. 2001. The cane toad: The history and ecology of a successful colonist. Westbury Academic and Scientific Publishing, West Yorkshire, England. 289 pp.
- Long, J. L. 1981. Introduced birds of the world. Universe Books, New York City, New York. 528 pp.
- Long, J. L. 2003a. Introduced mammals of the world: Their history, distribution and influence. CSIRO Publishing, Collingwood, Australia. 612 pp.
- Long, J. L. 2003b. Rodentia. Pages 133-246 in Introduced mammals of the world their history, distibution and influence. CABI Publishing. Wallingford, United Kingdom.
- Loope, L. L. 1997. Miconia calvescens. Hawai'ian Ecosystems at Risk Project. March 29.
- Loope, L. L., O. Hamann, and C. P. Stone. 1988. Comparative Conservation Biology of Oceanic Archipelagoes: Hawai'i and the Galápagos. BioScience 38(4):272-282.
- MARPOL 2006. Guidelines for the Implementation of Annex V of MARPOL, 2006 Edition; International Maritime Organization.
- Martin, C. 2007. Promoting awareness, knowledge and good intentions. Pages 57-62 in USDA National Wildlife Research Center Symposia, Managing Vertebrate Invasive Species. University of Nebraska, Lincoln.
- Matthews, H. D., and S. E. Turner. 2009. Of mongooses and mitigation: Ecological analogues to geoengineering. Environmental Research Letters 4:1-9.
- McConnell, J. 2010. Collection, evaluation and culture of ornamental plants in Guam. University of Guam.
- McFadyen, R. E. C. 1989. Siam weed: A new threat to Australia's north. Plant Protection Quarterly 4:3-7.
- Mehrhoff, L. 2009a. Amendment to the Biological Opinion for the Mariana Islands Range Complex, Guam, and the Commonwealth of the Northern Mariana Islands 2010 to 2015. USFWS.
- Mehrhoff, L. 2009b. Biological Opinion for the Mariana Islands Range Complex, Guam and the Commonwealth of the Northern Mariana Islands 2010-2015. USFWS.
- Meissner, H., A. Lemay, C. Bertone, K. Schwartzburg, L. Ferguson, and L. Newton. 2009. Evaluation of pathways for exotic plant pest movement into and within the greater Caribbean region. Caribbean

Chapter 11: Literature cited

Invasive Species Working Group and United States Department of Agriculture, Animal and Plant Health Inspection Service, Plant Protection and Quarantine, Center for Plant Health Science and Technology, Plant Epidemiology and Risk Analysis Laboratory. January 9, 2009. Revised June 4, 2009.

- Merfalen, D. 2010. Personal communication by Major Darlene Merfalen, Guam Customs and Quarantine Agency. January 22, 2010.
- Messing, R. H., and M. G. Wright. 2006. Biological control of invasive species: solution or pollution? 4(3): 132-140. Frontiers in Ecology and the Environment 4(3):132-140.
- Meyerson, L. A., and H. A. Mooney. 2007. Invasive alien species in an era of globalization. Frontiers in Ecology and the Environment 5(4):199-208.
- Meyerson, L. A., and J. K. Reaser. 2002. Biosecurity: Moving toward a Comprehensive Approach. BioScience 52(7):593-600.
- Micronesia Challenge. 2009. Preserving biodiversity in Micronesia. Retrieved from http://micronesiachallenge.org/about-us/
- Mishima, S., H. Tanaka, and Y. Sawai. 1999. The Biology of the Habu. Pages 29-43 in G. H. Rodda, Y. Sawai, D. Chiszar, and H. Tanaka, editors. Problem Snake Management. Cornell University Press. Ithaca, NY.
- Mulugeta, D., and D. E. Stoltenberg. 1997. Increased weed emergence and seed bank depletion by soil disturbance in a no-tillage system. Weed Science 45(2):234-241.
- Murphy, R. T. 1983. A postal history cancellation study of the U.S. Pacific islands (including the trust territories). American Philatelic Society Inc., State College, Pennsylvania. 362 pp.
- NISC. 2001. Meeting the invasive species challenge: Management plan. National Invasive Species Council.
- NISC. 2008. 2008-2012 National Invasive Species Management Plan. August 2008. Available at http://www.invasivespeciesinfo.gov/council/mp2008.pdf
- Norman, D. J., and J. O. Strandberg. 1997. Survival of *Colletotrichum acutatum* in soil and plant debris of leather leaf fern. Plant Disease 81(10):1177-1180.
- NWPCA. 2009. Export wood packaging materials fumigation enforcement regulations. National Wooden Pallet and Container Association. June.
- NZ MAF. 2003. Tiakina Aotearoa Protect New Zealand: The biosecurity strategy for New Zealand. Wellington. 63 pp.

- NZ MAF. 2008. Review of the Current State of the Biosecurity Surveillance System. Ministry of Forestry and Agriculture. Crown.
- NZ MAF. 2009. Biosecurity surveillance strategy 2020. Ministry of Agriculture and Forestry.
- Osborn , L. 2010. Species Are Spreading Like Never Before. Retrieved May, 2010 from http://www.currentresults.com/Invasive-Species/species-712311.php
- Ota, H. 1999a. Introduced amphibians and reptiles of the Ryukyu Archipelago, Japan Pages 439-452 in G.
 H. Rodda, Y. Sawai, D. Chiszar, and H. Tanaka, editors. Problem Snake Management: Habu and Brown Treesnake Examples. Cornell University Press. Ithaca, New York.
- Ota, H. 1999b. Introduction of Amphibians and Reptiles of the Ryukyu Archipelago. Page 445 in G. H. Rodda, Y. Sawai, D. Chiszar, and H. Tanaka, editors. Problem Snake Management. Cornell University Press Ithaca, NY.
- Ota, H. 1999c. Tropical island herpetofauna. Origin, current diversity, and conservation. H. Ota, editor. Diversity of Reptiles, Amphibians, and Other Terrestrial Animals on Tropical Islands: Origin, Current Status, and Conservation. Elsevier, Okinawa, Japan.
- Pagano, A., A. Dubois, D. Lesbarrères, and T. Lodé. 2003. Frog alien species: A way for genetic invasion? Comptes Rendus Biologies 326:S85-S92.
- Pagano, A., and D. Schmeller. 1999. Is recombination less negligible than previously described in hybridogenetic water frogs? Pages 351-356 in C. Miaud and R. Guyetant, editors. Societas Europaea Herpetologica. Le Bourget du Lac, France.
- Pearson, A.B. 2004. Review of New Zealand's biosecurity surveillance systems. Prime Consulting International. Final Report. August.
- Perry, G., R. Powell, and H. Watson. 2006. Keeping invasive species off Guana Island, British Virgin Islands. Iguana 13(4):273-277.
- Perry, G., and D. Vice. 2009. Forecasting the Risk of Brown Treesnake Dispersal from Guam: a Mixed Transport-Establishment Model. Conservation Biology 23(4):992-1000.
- Pitt, W. C., and G. W. Witmer. 2007. 12. Invasive Predators: a synthesis of the past, present, and future.
 Pages 265-293 in E. Ashraf M.T. Elewa, editor. Predation in organisms : a distinct phenomenon.
 Springer. Berlin ; New York.
- POI. 2010. POI Aviation Services. Retrieved July 27, 2010 from http://www.poiaviation.com/

- Poole, T. 2009. Personal communication between Tom Poole, Territorial Veterinarian, Guam
 Department of Agriculture, and the USDA APHIS Guam risk assessment Veterinary Services sub-team.
 2009.
- Port of Guam Master Plan Update. 2008. PB International. March 5, 2008. Retrieved from <u>http://www.portguam.com/docs/modernization/presentations/overview-for-public-comment-march-2008.pdf</u>
- PPQ PRA 2010. APHIS-Plant, Protection and Quarantine Pest Risk Assessment, USDA-APHIS: Appendix A of this plan.
- Pyšek, P., V. Jarošík, P. E. Hulme, I. Kühn, J. Wild, M. Arianoutsou, S. Bacher, F. Chiron, V. Didžiulis, F. Essl, P. Genovesi, F. Gherardi, M. Hejda, S. Kark, P. W. Lambdon, M.L. Desprez-Loustau, W. Nentwig, J. Pergl, K. Poboljšaj, W. Rabitsch, A. Roques, D. B. Roy, S. Shirley, W. Solarz, M. Vilà, and M. Winter. 2010. Disentangling the role of environmental and human pressures on biological invasions across Europe. Proceedings of the National Academy of Sciences.
- Quinn, J., and D. Whisson. 2004. The mongoose in the Carribean: past management and future challenges. Pages 31-36 in Proceedings of the Vertebrate Pest Conference.
- Reaser, J. K., L. A. Meyerson, Q. Cronk, M. De Poorter, L. G. Eldrege, E. D. Green, M. Kairo, P. Latasi, R. N. Mack, J. Mauremootoo, D. O'Dowd, W. Orapa, S. Sastroutomo, A. Saunders, C. Shine, S. Thrainsson, and L. Vaiutu. 2007. Ecological and socioeconomic impacts of invasive alien species in island ecosystems. Environmental Conservation 34(2):98-111.
- Reaser, J. K., and J. D. Waugh. 2007. Denying entry: Opportunities to build capacity to prevent the introduction of invasive species and improve biosecurity at U.S. ports. The World Conservation Union (IUCN).
- Rodda, G. H., and T. H. Fritts. 1992. The impact of the introduction of the colubrid snake Boiga irregularis on Guam's lizards. Journal of Herpetology 26(2):166-174.
- Rodda, G. H., T. H. Fritts, M. J. McCoid, and E. W. Campbell III. 1999. Chapter 2: An overview of the biology of the Brown Treesnake (*Boiga irregularis*), a costly introduced pest on Pacific islands. Pages 44-80. Page 534 in G. H. Rodda, Y. Sawai, D. Chiszar, and H. Tanaka, eds., editors. Problem Snake Management: The Habu and the Brown Treesnake. Cornell University Press. Ithaca, N.Y.
- Rodda, G. H., T. H. Fritts, and J. D. Reichel. 1991. The distributional patterns of reptiles and amphibians in the Mariana Islands. Micronesica 24:195-210.
- Roy, S. S., C. G. Jones, and S. Harris. 2002. An ecological basis for control of the mongoose Herpestes javanicus in Mauritius: Is eradication possible? Pages 266-273 in C. R. Veitch and M. N. Clout, editors. Turning the tide: The eradication of invasive species. IUCN SSC Invasive Species Specialist Group. Gland, Switzerland.

Saipan Tribune, 2010. 12/17/10; http://www.saipantribune.com/newstory.aspx?cat=1&newsID=105491

- Saunders, A., S. Blaffart, C. Morley, J. Kuruyawa, V. Masibalavu, and E. Seniloli. 2007. A "Community" approach to invasive species management: some Pacific case studies. G. W. Witmer, W. C. Pitt, and K. A. Fagerstone, editors. Managing Vertebrate Invasive Species: Proceedings of an International Symposium USDA-APHIS-WS, National Wildlife Research Center, Fort Collins, CO.
- Sawyer, G. 2006. Frogwatch report on the Community Cane Toad Control project. Proceedings of the Invasive Animals CRC/CSIRO/Qld NRM&W Cane Toad Workshop. Brisbane, Australia.
- SCBD. 2001. Review of the efficiency and efficacy of existing legal instruments applicable to invasive alien species. Secretariat of the Convention on Biological Diversity.
- Severinghaus, L. L., and L. Chi. 1999. Prayer animal release in Taiwan. Biological Conservation 89:301-304.
- Shaw, C. E. 1946. The stump-toed gecko, *Peropus mutilates*, introduced into the San Diego California area. Herpetologica 3:125-126.

Sheppard, A. 2010. Biosecurity in the new bioeconomy: Threats and opportunities. Aliens(29):29-33.

- Sherley, G., and S. Lowe. 2000. Towards a regional invasive species strategy for the South Pacific: issues and options. South Pacific Regional Environment Programme.
- Shiu, H., and L. Stokes. 2008. Buddhist animal release practices: historic, environmental, public health and economic concerns Contemporary Buddhism 9:181-196.
- Simberloff D. 1992. Conservation of pristine habitats and unintended effects of biological control. In Selection Criteria and Ecological Consequences of Importing Natural Enemies, ed. WC Kauffman, JE Nechols, pp. 103–17. Lanham, MD: ESA.
- Simberloff, D. and B. Von Holle. 1999. Positive interactions of nonindigenous species: invasional meltdown? Biological Invasions 1: 21-32.
- Sin, S., K. H. Beard, and W. C. Pitt. 2008. An invasive frog, Eleutherodactylus coqui, increases new leaf production and leaf litter decomposition rates through nutrient cycling in Hawai`i. Biological Invasions 10:335-345.
- Smith, S., and A. Moore. 2008. Early detection pest risk assessment coconut rhinoceros beetle. United States Department of Agriculture, Forest Service. R5-FHP-2008-01. March.
- Sommer, J. H., H. Kreft, G. Kier, W. Jetz, J. Mutke, and W. Barthlott. 2010. Projected impacts of climate change on regional capacities for global plant species richness. Proceedings of the Royal Society B: Biological Sciences Published online.

- SPREP. 2000. Invasive species in the Pacific: A technical review and draft regional strategy. South Pacific Regional Environment Programme. June 2000.
- Stanford, J. W., and G. H. Rodda. 2007. Brown treesnake rapid response team. Pages 175-217 in W. C. P.
 G. W. Witmer, K. A. Fagerstone, Eds, editor. Managing Vertebrate Invasive Species: Proceedings of an International Symposium. USDA-APHIS-WS, National Wildlife Research Center, Fort Collins, CO.

Stanford, J. 2010. Personal communication by James Stanford, United States Geological Survey. 2010.

- Stenseth, N. C., H. Leirs, A. Skonhoft, S. A. Davis, R. P. Pech, H. P. Andreassen, G. R. Singleton, M. Lima, R. S. Machang'u, R. H. Makundi, Z. Zhang, P. R. Brown, D. Shi, and X. Wan. 2003. Mice, rats, and people: the bio-economics of agricultural rodent pests. Frontiers in Ecology and the Environment 1(7):367-375.
- Stone, C. P. 1985. Alien animals in Hawai'i's native ecosystems: Toward controlling the adverse effects of introduced vertebrates Pages 251-297 in C. P. Stone and J. M. Scott, editors. Hawai'i's terrestrial ecosystems: Preservation and management. Cooperative National Park Resources Studies Unit. Honolulu.
- Stratos. 2010. Stratos Jet Charter Services-Guam. Retrieved from http://www.stratosjets.com/jetcharter-airports/GUAM/GUAM
- Suiter, K. and S. Sferrazza. 2007. Monitoring the sale and trafficking of invasive vertebrate species using automated Internet search and surveillance tools. Managing Vertebrate Invasive Species:
 Proceedings of an International Symposium, USDA-APHIS-WS, University of Nebraska- Lincoln, Lincoln, Nebraska.
- Tack, A. 2010. JHSV Fast Catamaran Transport Program Moves Forward. Retrieved 28 September, 2010 from http://www.militaryphotos.net/forums/showthread.php?139300-JHSV-Fast-Catamaran-Transport-Program-Moves-Forward
- Takahashi, M. A. 2005. Are the kiwis taking a leap? Learning from the biosecurity policy of New Zealand. Temple Journal of Science, Technology & Environmental Law 24(2):461-477.
- Takahashi, M. A. 2006. A comparison of legal policy against alien species in New Zealand, the United States, and Japan. Can a better regulatory system be developed? Pages 45-55 in F. Koike, M. N. Clout, M. Kawamichi, M. De Poorter, and K. Iwatsuki, editors. Assessment and control of biological invasion risks. Shoukadoh Book Sellers and the International Union for Conservation of Nature. Kyoto, Japan.
- Takahashi, M. A. 2009. Overview of the structure and the challenges of Japanese wildlife law and policy. Biological Conservation 142:1958–1964.

- Taylor, R. and G. Edwards. 2005. A review of the impact and control of cane toads in Australia with recommendations for future research and management approaches : a report to the Vertebrate Pests Committee From the National Cane Toad Taskforce.
- Thomas, J. E., M. L. Iskra-Caruana, and D. R. Jones. 1994. Banana bunchy top disease. International Network for the Improvement of Banana and Plantain. No. 4. 2 pp.
- Timm, R. M. 1994a. House mice. Cooperative Extension Division, Institute of Agriculture and Natural Resources, University of Nebraska–Lincoln; United States Department of Agriculture, Animal and Plant Health Inspection Service, Animal Damage Control; and Great Plains Agricultural Council, Wildlife Committee.
- Timm, R. M. 1994b. Norway rats. Cooperative Extension Division, Institute of Agriculture and Natural Resources, University of Nebraska–Lincoln; United States Department of Agriculture, Animal and Plant Health Inspection Service, Animal Damage Control; and Great Plains Agricultural Council, Wildlife Committee.
- TNC and NRDC. 1992. The Alien Pest Species Invasion in Hawai'i background study and recommendations for interagency planning. The Nature Conservancy of Hawai`i and The National Resources Defense Council.
- Toda, M., H. Takahashi, N. Nakagawa, and N. Sukigara. 2010. Ecology and Control of the Green Anole (Anolis carolinensis), an Invasive Alien Species on the Ogasawara Islands. Pages 145-152 in K.
 Kawakami and I. Okochi, editors. Restoring the Oceanic Island Ecosystem. Springer Japan.
- Todeno, J. P. 2009. Guam-Guam-Guam. Hocog: Military training on Rota to benefit island. Retrieved July 27, 2010 from http://jgpo-guam-cmtf.blogspot.com/2009/02/hocog-military-training-on-rota-to.html
- Towns, D. R., I. A. E. Atkinson, and C. H. Daugherty. 2006. Have the harmful effects of introduced rats on islands been exaggerated? Biological Invasions 8:863-891.
- University of Florida. 2010. Distance Diagnostic and Identification System. Retrieved from http://ddis.ifas.ufl.edu/ddisx/home.jsp
- Urban, M. C., B. L. Phillips, D. K. Skelly, and R. Shine. 2007. The cane toad's (*Chaunus [Bufo] marinus*) increasing ability to invade Australia is revealed by a dynamically updated range model. Proceedings of the Royal Society B: Biological Sciences 274(1616):1413-1419.
- USAF. 2007. Brown Treesnake management at Andersen Air Force Base: publication of mandatory compliance, by order of the Commander, 36th air expeditionary wing 36 WG instruction 32-7004. United States Air Force.
- USAF. 2010. U.S. Air Force Transient Alert Services-Solicitation Number: TA-Andersen-Air-Force-Base-Guam. Retrieved from

Chapter 11: Literature cited

https://www.fbo.gov/index?s=opportunity&mode=form&id=e2454583c63df77a6c6c271646ecc828& tab=core&_cview=0

- U.S. Animal Health Report, 2008. USDA-APHIS, Agriculture Information Bulletin No. 805; http://www.aphis.usda.gov/animal_health/animal_health_report/downloads/AHR_08/08ahr_web.pdf
- USDA. 2000. Importation of horses, ruminants, swine and dogs: Inspection and treatment for screwworm: Interim rule and request for comments. United States Department of Agriculture. 2010–13444. 31745–31746 pp.
- USDA-APHIS. 2006. APHIS Factsheet.Combating illegal bird importation. June 2006. Available at http://www.aphis.usda.gov/publications/aphis_general/content/printable_version/fs_illegalbirdimp ort6-06.pdf
- USDA-APHIS. 2007. United States Department of Agriculture, Animal and Plant Health Inspection Service. Plant import, wood packing materials. Retrieved May 18, 2010 from http://www.aphis.usda.gov/import_export/plants/plant_imports/wood_packaging_materials.shtml
- USDA-APHIS. 2009a. United States Department of Agriculture, Animal and Plant Heath Inspection Service. Animal and animal product import. Animal disease status. Retrieved May 14, 2010 from http://www.aphis.usda.gov/import_export/animals/animal_disease_status.shtml
- USDA-APHIS. 2009b. Risk Assessment: Introduction of new world screwworm into the United States, Mexico, and Central America from the Caribbean. United States Department of Agriculture, Animal and Plant Heath Inspection Service.
- USDA-APHIS-PPQ. 2008. Treatment Manual. United States Department of Agriculture, Animal and Plant Health Inspection Service Plant Protection and Quarantine. Available at: http://www.aphis.usda.gov/import_export/plants/manuals/ports/downloads/treatment.pdf.
- USDA-APHIS-PPQ. 2010a. United States Department of Agriculture, Animal and Plant Health Inspection Service, Plant Protection and Quarantine. Agriculture quarantine activity systems-Pest Interception Data (ID) Database. Retrieved August, 2010 from https://mokcs14.aphis.usda.gov/aqas/login.jsp
- USDA-APHIS-PPQ. 2010b. Fresh fruits and vegetables import manual. United States Department of Agriculture, Animal and Plant Health Inspection Service, Plant Protection and Quarantine. 01/2010-93.

USDA-APHIS-PPQ. 2010c. Combined Animal and Plant Health Risk Ratings for Countries, October 2010.

USDA-APHIS-PPQ. 2012. Miscellaneous and Processed Products Manual. Regulating the importation of miscellaneous and processed products regulated by Plant Protection and Quarantine. Revised 2012.

Available at

http://www.aphis.usda.gov/import_export/plants/manuals/ports/downloads/miscellaneous.pdf

- USDA-APHIS PPQ. 2013. Manual for agricultural clearance. United States Department of Agriculture, Animal and Plant Health Inspection Service Plant Protection and Quarantine. 634 pp. Revised April 13, 2013. Available at http://www.aphis.usda.gov/import_export/plants/manuals/ports/downloads/mac.pdf.
- USDA-APHIS-WS. 2010. Risk Assessment for Terrestrial Vertebrate Species in the Micronesian Region. United States Department of Agriculture, Animal and Plant Health Inspection Service, Wildlife Services.
- USFWS. 2010. Biological Opinion for the Joint Guam Program Office Relocation of the U.S. Marine Corps from Okinawa to Guam and Associated Activities on Guam and Tinian, U.S. Department of the Navy.
- USGS. 2005. Brown Treesnake colonization and dispersal events on Guam. Retrieved April, 2010 from http://www.fort.usgs.gov/resources/education/bts/invasion/colonize.asp
- Usher, M. B. 1989. Ecological effects of controlling invasive terrestrial vertebrates. Pages 463-489 in J. A. Drake, editor. Biological invasions: A global perspective. Wiley & Sons.
- U.S. Navy. 2005a. Brown treesnake control and interdiction plan. United States Navy. COMNAVMarianas instruction 5090.10A.
- U.S. Navy. 2005b. COMNAVMARIANAS Instruction 5090.10A: Brown treesnake control and interdiction plan in regards to Executive Order 13112 Invasive Species, OPNAVINST 5090.1B, and COMNAVMARIANASINST 3500.4. C. o. U. S. N. F. Marianas. United States Navy.
- U.S. Navy. 2005c. Employment of of Amphibious Assault Vehicles (AAVs). Marine Corps Logistics Base. U.S. Navy.
- U.S. Navy. 2009a. Draft environmental impact statement/overseas environmental impact statement; Guam and CNMI military relocation; relocating Marines from Okinawa, visiting aircraft carrier berthing, and Army air and missile defense task force. United States Department of the Navy, Joint Guam Program Office. Vols. 1-9 of 9. November 2009.
- U.S. Navy. 2009b. U.S. Navy Military aircraft and ships are exempt from inspections by the Guam Customs and Quarantine Agency. United States Department of the Navy. Point Paper. 5820 Ser JOOL/1150. November 10.
- U.S. Navy. 2010a. Final environmental impact statement/overseas environmental impact statement; Guam and CNMI military relocation; relocating Marines from Okinawa, visiting aircraft carrier berthing, and Army air and missile defense task force. United States Department of the Navy, Joint Guam Program Office. Vols. 1-10 of 10. July.

- U.S. Navy. 2010b. U.S. Navy Mariana Islands Range Complex Environmental Impact Statement/Overseas Environmental Impact Statement - Volume I, II, III. United States Department of the Navy. Prepared for Commander, United States Pacific Fleet, Executive Agent in accordance with the National Environmental Policy Act and Executive Order 12114. July 2010.
- U.S. Navy BMS. 2004. Navy entomology and pest control technology. United States Navy, Bureau of Medicine and Surgery. 0510-LP-103-1874.
- USPS. 2007. Administrative support manual. United States Postal Service. Issue 13. July 1999. Updated September 27, 2007.
- USPS. 2009. United States Postal Service. Postal information and resources. Retrieved November 10, 2009 from http://pe.usps.com/text/dmm300/608.htm
- Vice, D. 2009. Personal communication by Dan Vice, USDA-WS Hawai'i, Guam and Pacific islands. November 28, 2009.
- Vice, D. 2010a. Brown treesnake aircraft inspection procedures by USDA-APHIS-WS on Guam email correspondence. 28 July, 2010.
- Vice, D. 2010b. Personal communication by Daniel Vice concerning brown treesnake aircraft inspection procedures by USDA-APHIS-WS on Guam. 28 July, 2010.
- Vice, D. L. 2010c. Update on a few biosecurity-related matters of interest 17 March, 2010.
- Vice, D. S., and M. E. Pitzler. 2008. Draft Summary of Guam's Outbound Cargo Handling Process: Preventing the Spread of the Brown Treesnake. United States Department of Agriculture, Animal and Plant Health Inspection Service, Wildlife Services.
- Vice, D. S., D. L. Vice, C. S. Clark, N. B. Hawley, B. Tibbatts, and C. Calaustro. In preparation. A review of non-native reptiles and amphibians arriving in the Mariana Islands, tropical western Pacific Ocean, 2003-2009.
- Vidal, J. 2008. Guardian News and Media. From stowaway to supersize predator: The mice eating rare seabirds alive. Retrieved July 27, 2010 from http://www.guardian.co.uk/environment/2008/may/20/wildlife.endangeredspecies
- Vorburger, C., and H. U. Reyer. 2003. A genetic mechanism of species replacement in European waterfrogs. Conservation Genetics 4:141-155.
- VPC. 2004. Guidelines for the import, movement and keeping of exotic vertebrates in Australia. Vertebrate Pests Committee.

- VPC. 2007a. Australian pest animal strategy: A national strategy for the management of vertebrate pest animals in Australia. Department of the Environment and Water Resources Invasive Species.
- VPC. 2007b. List of Exotic Vertebrate Animals in Australia. Vertebrate Pests Committee.
- VS PRA 2010. APHIS-Veterinary Services Pest Risk Assessment, USDA-APHIS; Appendix A of this plan.
- Wang, S. 2009. Citrus greening disease and Asian citrus psyllid. Nevada Department of Agriculture, Plant Pathology Program. March. 2 pp.
- Ward, N. L., and G. J. Masters. 2007. Linking climate change and species invasion: an illustration using insect herbivores. Global Change Biology 13(8):1605-1615.
- Wardle, D. A., G. M. Barker, G. W. Yeates, K. I. Bonner, and A. Ghani. 2001. Impacts of introduced browsing mammals in New Zealand forests on decomposer communities, soil biodiversity, and ecosystem properties. Ecological Monographs 71:587-614.
- Watari, Y., S. Takatsuki, and T. Miyashita. 2008. Effects of exotic mongoose (*Herpestes javanicus*) on the native fauna of Amami-Oshima Island, Southern Japan, estimated by distribution patterns along the historical gradient of mongoose invasion. Biological Invasions 10(1):7-17.
- Westphal, M. E., M. Browne, K. MacKinnon, and I. Noble. 2008. The link between international trade and the global distribution of invasive alien species. Biological Invasions 10:391-398.
- Whinam, J., N. Chilcott, and D. M. Bergstrom. 2005. Subantarctic hitchhikers: Expeditioners as vectors for the introduction of alien organisms. Biological Conservation 121(2):207-219.
- WHO. 2005. International Health Regulations, World Health Organization (WHO); http://www.who.int/ihr/en/
- World Health Organization, Global Alert and Response (GAR); http://www.who.int/csr/disease/avian_influenza/en/
- WHO/HQ. 1995. Report of the informal consultation on aircraft disinsection. World Health Organization.
- Wiles, G. J. 2005. A checklist of the birds and mammals of Micronesia. Micronesica 38(1):141-189.
- Wiles, G. J., T. O. Lemke, and N. H. Payne. 1989. Population estimates of fruit bats (*Pteropus mariannus*) in the Mariana Islands. Conservation Biology 3(1):66-76.
- Williams, L. 2007. Invasive Species: a National Perspective and the Need for a Coordinated Response. G.
 W. Witmer, W. C. Pitt, and K. A. Fagerstone, editors. Managing Vertebrate Invasive Species:
 Proceedings of an International Symposium. USDA-APHIS-WS, National Wildlife Research Center, Fort Collins, CO.

- Wilson, L. D., and L. Porras. 1983. The ecological impact of man on the South Florida herpetofauna. University Kansas Museum of Natural History Special Publications 9:1-89.
- Witmer, G. W., and J. W. Fantinato. 2003. Management of rodent populations at airports. Pages 350-358 in K.A. Fagerstone and G.W. Witmer, editors. Proceedings of the 10th Wildlife Damage Management Conference. Lincoln, Nebraska.
- World Bank. World Development Indicators.2009. Available at: http://data.worldbank.org/country/guam.
- WS Diseases PRA 2010. APHIS-Wildlife Services Diseases Pest Risk Assessment, USDA-APHIS: Appendix A of this plan.
- WSTV PRA 2010. APHIS-Wildlife Services Terrestrial Vertebrates Pest Risk Assessment, USDA-APHIS; Appendix A of this plan.
- Zhang, Z., Y. Xie, and Y. Wu. 2006. Human disturbance, climate, and biodiversity determine biological invasion at a regional scale. Integrative Zoology 1(3):130-138.

Appendix A: Terrestrial Risk Assessment Details

- 3 This is an edited version of the original appendix submitted to DoD.
- 4 The original document was a collection of four risk assessments that were completed independently by
- 5 four teams of staff from the offices listed below.
- 6 Plant Protection and Quarantine
- 7 Center for Plant Health Science and Technology
- 8 Plant Epidemiology and Risk Analysis Laboratory
- 9 1730 Varsity Drive, Suite 300
- 10 Raleigh, North Carolina 27606
- 11
- 12 Wildlife Services
- 13 National Wildlife Research Center
- 14 Hawai'i Field Station
- 15 Methods and Strategies to Manage Invasive Species Impacts to Agriculture, Natural Resources, and
- 16 Human Health and Safety Project
- 17 P.O. Box 10880
- 18 Hilo, Hawai'i 96721
- 19
- 20 Wildlife Services
- 21 National Wildlife Research Center
- 22 Ecology of Emerging Viral & Bacterial Diseases in Wildlife Project
- 23 4101 Laporte Avenue
- 24 Fort Collins, Colorado 80521-2154
- 25
- 26 Veterinary Services
- 27 Centers for Epidemiology and Animal Health
- 28 2150 Centre Avenue, Building B
- 29 Fort Collins, CO 80526
- 30
- 31
- 32

1 TABLE OF CONTENTS

2	A1	Introduc	tion A	۱-1
3	A1	.1 Ove	rview of the Proposed Military Relocation	۹-3
4	A1	2 Poli	tical Relations and Relevant Legislation	۹-5
5		A1.2.1	Guam and the Commonwealth of the Northern Mariana Islands	۹-5
6 7		A1.2.2	The Freely Associated States: Federated States of Micronesia, Republic of the Marshall Islands, and Palau	۹-7
8	A2	Traffic ar	nd Trade Data	۹-9
9	A2	2.1 Peo	ple	۹-9
10		A2.1.1	Micronesian Region: Population and Visitors	۹-9
11		A2.1.2	GuamA	۹-9
12		A2.1.3	Commonwealth of the Northern Mariana IslandsA-	11
13		A2.1.4	Federated States of MicronesiaA-	11
14		A2.1.5	PalauA-	12
15		A2.1.6	Republic of the Marshall IslandsA-	13
16		A2.1.7	Population Impacts of Proposed ActionsA-	15
17	A2	2.2 Mar	itime Traffic and CargoA-	18
18		A2.2.1	Civilian PortsA-	18
19		A2.2.2	CargoA-	21
20		A2.2.3	Military SeaportA-	22
21	A2	2.3 Air T	Fraffic and CargoA-	22
22		A2.3.1	Civilian Air Traffic and Air CargoA-	22
23		A2.3.2	Military Air Traffic and CargoA-	23
24	A2	2.4 Agri	cultural CommoditiesA-	24
25		A2.4.1	Plants and Plant Products: ImportsA-	24
26		A2.4.2	Plants and Plant Products: Domestic Production and ExportsA-	28
27		A2.4.3	Animals and Animal Products: ImportsA-	31
28		A2.4.4	Animals and Animal Products: Domestic Production and ExportsA-	41
29	A2	2.5 Con	structionA-	43
30		A2.5.1	EquipmentA-	43
31		A2.5.2	HousingA-	44

1	A2.5.3	Apra HarborA-44
2	A2.6 Ma	il
3	A2.7 Reg	gulated Garbage and Solid Waste
4	A3 Plant Pe	ests A-48
5	A3.1 Sur	nmaryA-48
6	A3.2 Inti	roductionA-48
7	A3.3 Ris	k Assessment
8	A3.3.1	Pathway: PeopleA-50
9	A3.3.2	Pathway: Conveyances, Containers, and EquipmentA-56
10	A3.3.3	Pathway: Wood Packaging MaterialA-62
11	A3.3.4	Pathway: Construction Materials and EquipmentA-66
12	A3.3.5	Pathway: Plant propagative materialA-70
13	A3.3.6	Pathway: MailA-74
14	A3.3.7	Pathway: Agricultural Commodity ImportsA-79
15	A3.3.8	Pathway: Regulated GarbageA-81
16	A3.3.9	Overview of Pathways and Associated Safeguarding ChallengesA-82
17	A3.3.10	Safeguarding Challenges–General ObservationsA-84
18	A3.4 Rec	commendationsA-86
19	A3.4.1	Staffing and Infrastructure
20	A3.4.2	Point-of-entry Activities (Cleaning, Inspection, Treatment)A-86
21	A3.4.3	Regulations, Guidelines, and ComplianceA-87
22	A3.4.4	Education and TrainingA-88
23	A3.4.5	Additional Safeguarding Practices
24	A4 Terrestr	ial Vertebrates A-91
25	A4.1 Un	intentional Pathways
26	A4.1.1	SummaryA-91
27	A4.1.2	IntroductionA-92
28	A4.1.3	Risk Assessment
29	A4.2 Inte	entional PathwaysA-187
30	A4.2.1	SummaryA-187
31	A4.2.2	IntroductionA-187
32	A4.2.3	Risk AssessmentA-191

1	A4.3	Ackr	nowledgments	.A-210
2	A5 W	'ildlife [Diseases	A-211
3	A5.1	Intro	oduction	.A-212
4	A	5.1.1	Threat of Wildlife-Associated Diseases	.A-212
5	A	5.1.2	Current Situation	.A-216
6	A	5.1.3	Areas of Concern	.A-234
7	A5.2	Risk	Assessment	.A-260
8	A	5.2.1	General Approach	.A-260
9	A	5.2.2	Assumptions	.A-265
10	A	5.2.3	Pathways of Introduction and Spread Associated With the Military Relocation	.A-265
11	A	5.2.4	Risk Assessment Steps	.A-268
12	A5.3	Disc	ussion and Conclusions	.A-301
13	A	5.3.1	General Threat of Wildlife-Associated Diseases	.A-302
14	A5.4	Reco	ommendations	.A-302
15	A	5.4.1	Adaptive Management	.A-302
16	A	5.4.2	General Recommendations	.A-302
17	A	5.4.3	Specific Recommendations	.A-303
18	A5.5	Ackr	nowledgments	.A-304
19	A6 Liv	vestock	and Poultry Diseases	A-305
20	A6.1	Sum	mary	.A-305
21	A6.2	Intro	oduction	.A-306
22	A6.3	Risk	Assessment	.A-307
23	A	5.3.1	Methods	.A-307
24	A	5.3.2	Hazard Identification	.A-313
25	A	5.3.3	Pathways Risk Analysis	.A-319
26	A6.4	Disc	ussion and Conclusions	.A-388
27	A6.5	Reco	ommendations	.A-390
28	A	6.5.1	Staffing and Infrastructure	.A-390
29	A	6.5.2	Point-of-entry Activities (Cleaning, Inspection, Treatment)	.A-391
30	A	6.5.3	Regulations, Guidelines, and Compliance	.A-391
31	A	6.5.4	Education and Training	.A-391
32	A	6.5.5	Additional Safeguarding Practices	.A-392

1	A6.6	Ack	nowledgments	A-392
2	A7 Exc	otic p	lant Pests With the Potential To Be Introduced Into the Micronesian Region	A-394
3	A7.1	Spe	ecies Accounts	A-465
4	A7.	.1.1	Amphibians	A-465
5	A7.	.1.2	Birds	A-484
6	A7.	.1.3	Mammals	A-491
7	A7.	.1.4	Reptiles	A-500
8	A7.2	Crit	teria Questions Used To Evaluate Risk of Transporting Vertebrate Invasive Speci	esA-540
9	A7.3	Um	brella Category Pathway Outline	A-543
10	A8 Ref	feren	ces	A-544
11				

1 LIST OF FIGURES

3	Figure A1-1:	Map of the Micronesian RegionA-2
4	Figure A1-2:	Projected Military Population Changes on Guam and TinianA-4
5	Figure A2-1:	Estimated Population on Guam from Off-Island, 2010-2020A-15
6	Figure A2-2:	Shipping Routes in the Micronesian RegionA-19
7	Figure A2-3:	Trends in the Importation of Live Birds to Guam, FY 1991 to FY 1996A-32
8	Figure A2-4:	Foreign Meat Imports To Guam By Continent of Origin, 2005-2009A-35
9	Figure A2-5:	Annual Volumes of Foreign Meat Imports to Guam, 2005-2009A-36
10	Figure A2-6:	Annual Volumes Foreign Dairy Imports to Guam by Continent of Origin, 2005-
11		2009A-37
12	Figure A2-7:	Annual Value of Imported Animal Feed and Intermediary Products to Guam,
13		1990-2009A-40
14	Figure A3-1:	Weed Seeds Found on Airline Passengers Entering Hawai'i from New Zealand (A, B).A-51
15	Figure A3-2:	Live Giant Rhinoceros Beetles, Trypoxylus dichotomus (Coleoptera: Scarabaeidae)
16		Intercepted in Portland, Oregon, in Passenger Baggage from JapanA-54
17	Figure A3-3:	Shipping Containers Stored at Maritime Ports in Kosrae (A, B) and in Palau (C)A-57
18	Figure A3-4:	Air Cargo ContainersA-58
19	Figure A3-5:	Snails on a Maritime ContainerA-59
20	Figure A3-6	Marines Decontaminating Military Equipment Returning from Kuwait at a Special
21		Quarantine Decontamination site in GuamA-61
22	Figure A3-7:	ISPM No. 15-stamped WPM with live cerambycid larvae (A) and Monochamus sp.
23		detected in dunnage (B)A-64
24	Figure A3-8:	Commercial Potting Soil Packaged In Plastic Bags (A) and Plants Growing Out Of a Closed
25		Bag of Commercial Potting Soil in Guam (B)A-72
26	Figure A3-9:	Route for Packages Sent from the U.S. Mainland to the Micronesian RegionA-78
27	Figure A5-1:	General Strategy Used For Identifying and Mitigating Threats of Introduction of Wildlife-
28		Associated Pathogens to the Micronesian RegionA-215
29	Figure A5-2:	Distribution of Pacific Sheath-Tailed Bat (A) and Flying Foxes (B) in the Micronesian
30		RegionA-230
31	Figure A5-3:	Fruit Bat Offered on Restaurant Menus and Fruit Bat Soup in Restaurant In Palau,
32		Where Fruit Bats are Served Whole, Including Entrails and FurA-231
33	Figure A5-4:	Global Distribution of HantavirusesA-243
34	Figure A5-5:	Global Distribution of Rabies, Based on Risk to TravelersA-244
35	Figure A5-6:	Global Distributions of WNVA-245
36	Figure A5-7:	Global Distributions of JEVA-246
37	Figure A5-8:	Global Distribution of Asian-Strain H5N1 AIV Detected In Poultry and Wild Birds,
38		Including FatalitiesA-250
39	Figure A5-9:	Global Distribution of Asian-Strain H5N1 AIV Detected In Human Cases, Including
40		FatalitiesA-251

1	Figure A5-10:	Known Distribution of Henipavirus Outbreaks, Mostly Nipah Virus and Hendra	A 255
2	Figure AE 11.	Virus Geographic Distribution of Henipavirus Outbreaks Currently Confined to Northeas	
3 4	Figure A5-11:	Australia	
4 5	Figure A5-12:	Global Distribution of Human Cases of Plague, 2002–2005	
6	Figure A5-12:	General Procedure Used for Assessing the Probability of Infection from an Infectio	
7	ngule AJ-13.	Pathogen Associated with Wildlife into the Micronesian Region	
, 8	Figure A5-14:	General Procedure Used for Assessing the Impact of Infection from an Infectious	. 4-202
9		Pathogen Associated with Wildlife into the Micronesian Region	Δ-264
10	Figure A5-15:	Meat Intercepted during Customs Inspections on Saipan from 2003 to 2009	
10	Figure A5-16:	Meat Intercepted during Customs Inspections on Salpan noin 2009 to 2009	
12	Figure A5-17:	Probability of Infection with Hantaviruses	
13	Figure A5-18:	Impact of Infection with Hantaviruses in the Micronesian Region	
14	Figure A5-19:	Probability of Infection with Rabies Virus	
15	Figure A5-20:	Impact of Infection with Rabies Virus in the Micronesian Region	
16	Figure A5-21:	Probability of Infection with WNV	
17	Figure A5-22:	Impact of Infection with WNV	
18	Figure A5-23:	Probability of Infection with Highly Pathogenic Avian Influenza Virus in the Micron	
19	inguie //3 23.	Region	
20	Figure A5-24:	Impact of Infection with HPAIV in the Micronesian Region	
21	Figure A5-25:	Probability of Infection with Japanese Encephalitis Virus in the Micronesian	
22	118010713 23.	Region	Δ-284
23	Figure A5-26:	Impact of Infection with JEV in the Micronesian Region	
24	Figure A5-27:	Probability of Infection with Avian malaria Parasites in the Micronesian Region	
25	Figure A5-28:	Impact of Infection with Avian Malaria Parasites in the Micronesian Region	
26	Figure A5-29:	Probability of Infection with Henipaviruses in the Micronesian Region	
27	Figure A5-30:	Impact of Infection with Henipaviruses in the Micronesian Region	
28	Figure A5-31:	Probability of Infection with Newcastle Disease Virus in the Micronesian Region	
29	Figure A5-32:	Impact of Infection with NDV in the Micronesian Region	
30	Figure A5-33:	Probability of Infection of <i>Yersinia pestis</i> (Plague) in the Micronesian Region	
31	Figure A5-34:	Impact of infection with <i>Yersinia pestis</i> (Plague) in the Micronesian Region	
32	Figure A5-35:	Probability of Infection with TBEV in the Micronesian Region	
33	Figure A5-36:	Impact of Infection with TBEV in the Micronesian Region	
34	Figure A6-1:	Risk Assessment: Release, Exposure, and Consequence Assessments	
35	Figure A6-2:	Risk Estimation	
36	-		

1 LIST OF TABLES

3	Table A2-1:	Population Size and Number of Visitors to the Micronesian Region	A-9
4	Table A2-2:	Visitors to Guam, by Region of Residence of Visitor; Air Arrivals	A-10
5	Table A2-3:	Visitors to Guam, by Purpose; Air Arrivals	A10
6	Table A2-4:	Cruise Ship Arrivals in Guam, 2005-2009	A-10
7	Table A2-5:	Visitors to CNMI, by Region of Origin of Visitor	A-11
8	Table A2-6:	Visitors to FSM, by Region of Residence of Visitor	A-12
9	Table A2-7:	Visitors to FSM, by Purpose	A-12
10	Table A2-8:	Visitors to Palau, by Region of Residence of Visitor	A-13
11	Table A2-9:	Visitors to Palau, by Purpose	A-13
12	Table A2-10:	Visitors to Majuro, RMI, by Region of Residence of Visitor	A-14
13	Table A2-11:	Visitors to Majuro, RMI, by Purpose	A-14
14	Table A2-12:	Estimated Population on Guam from Off-island, 2010-2020	A-16
15	Table A2-13:	Japan Self Defense Forces Training in the Micronesian Region	
16	Table A2-14:	Vessel and Container Traffic at Jose D. Guerrero Commercial (Maritime) Port .	A-19
17	Table A2-15:	Vessel traffic at ports in Guam, the CNMI, Palau, RMI, and FSM	A-20
18	Table A2-16:	Forecast Number of Sea Cargo Containers Entering Guam	A-21
19	Table A2-17:	Number of Flight Arrivals at A.B. Won Pat International Airport, by Month, Sep	otember
20		2008 to September 2009	A-23
21	Table A2-18:	Commercial Air Cargo Processed through A.B. Won Pat International Airport	A-23
22	Table A2-19:	Cereal Imports to Guam, 2006-2008	A-27
23	Table A2-20:	Non-Animal Agricultural Production on Guam, 1998-2008, by Hectare	A-28
24	Table A2-21:	Non-Animal Agricultural Production on Guam, 1998-2008, by Metric Ton	A-30
25	Table A2-22:	Plant Product Exports from Guam, June 2008 to March 2010	A-31
26	Table A2-24:	Annual Percent Volume of Foreign Meat Imports to Guam, 2005-2009	A-34
27	Table A2 25:	Annual Percent Volume of Foreign Meat and Other Edible Animal Product Imp	oorts To
28		Guam By Country and Continent of Origin, 2005-2009	A-36
29	Table A2-26:	Annual Percent Volume Dairy Imports to Guam By Country and Continent of C	Drigin,
30		2005-2009	
31	Table A2-27:	Foreign Dairy Product Imports to Guam, 2005-2009	A-38
32	Table A2-28:	Percent of Egg Product Imports to Guam by Country of Origin, 2005-2009	A-38
33	Table A2-29:	Value (USD) Foreign Imports of Raw Hides, Skins, and Leathers to Guam, 1997	-2008A-
34		40	
35	Table A2-30:	Guam Livestock Inventory, 1998-2007	A-41
36	Table A2-31:	Numbers of Poultry and Poultry Farms in Guam, 1998-2007	A-42
37	Table A2-32:	Numbers of Livestock and Livestock Farms in CNMI, 1998-2007	A-42
38	Table A2-33:	Number of Poultry and Poultry Farms in CNMI, 1998-2007	A-43
39	Table A2-34:	Equipment Needed for the Commercial Port Improvements	A-43
40	Table A3-1:	Pest Interceptions From Airline Passenger Baggage of Visitors Traveling From	1
41		Japan, South Korea, and the Philippines to Honolulu, Hawai'i in 2009	A-52

1	Table A3-2:	Pest Interceptions From Airline Passenger Baggage of Visitors Traveling From	
2		Within the Micronesian Region to Honolulu, Hawai'i in 2009	A-53
3	Table A3-3:	Estimated Number of Sea Cargo Containers and of Sea Cargo Containers With	
4		Contamination (Pests, Pathogens, Soil, Weeds) entering Guam	A-62
5	Table A3-4:	Regulations Pertaining to Construction Materials and Equipment Entering	
6		Guam	A-68
7	Table A3-5:	Plants Recommended in the DoD Landscape Plan That Are Invasive in the	
8		Micronesian Region or Information Is Insufficient to Determine Invasive	
9		Potential	A-73
10	Table A3-6:	Pest Insects Intercepted From Packages Mailed From the Micronesian Region D	estined
11		to Hawai'i between 2003 and 2008	A-74
12	Table A3-7:	Examples of Prohibited Items Purchased from Online Auction Sites Seized In	
13		International Mail Entering the United States in 2009	A-75
14	Table A3-8:	Percentage of Agricultural Commodity Imports to Guam by Country of Origin	
15		in 2002	A-79
16	Table A3-9:	Pests Not Known To Occur or of Limited Distribution in the Micronesian Region	that
17		Were Intercepted in Hawai'i on Domestic Shipments of Agricultural Commoditi	
18		From the Continental United States	A-80
19	Table A4-1:	Whole Number Risk Level Determination Used For Assessing Each of the 16 Eva	luation
20		Criteria	A-93
21	Table A4-2:	Whole Number Ratings of Uncertainty in Risk Assessments	A-94
22	Table A4-3:	General Basis for Uncertainty in Risk Assessment Ratings	A-94
23	Table A4-4:	Invasive Species Transported in the Air Transportation Pathway	A-99
24	Table A4-5:	Examples of BTS Transport in Military Aircraft	A-99
25	Table A4-6:	Airport Operational Statistics for Guam and CNMI International Airports	A-100
26	Table A4-7:	Representative Flights to and From Guam on United Airlines and Its Affiliates	A-101
27	Table A4-8:	Range Activities on Tinian Utilizing Aircraft	A-102
28	Table A4-9:	Invasive Species Transported in the Water Transportation Pathway	A-110
29	Table A4-10:	Estimates of Time in Transit for Various Shipping Companies and Routes	A-112
30	Table A4-11:	Invasive Species Transported In Military Cargo and Equipment	A-123
31	Table A4-12:	Invasive Species Transported in the Cargo Container Pathway	A-127
32	Table A4-13:	Invasive Species Transported in the Wood Packaging Material Pathway	A-138
33	Table A4-14:	Invasive Species Transported in the Household Goods and Personal Vehicles	
34		Pathways	A-144
35	Table A4-15:	Invasive species transported in or on construction materials, equipment, or	
36		vehicles	A-147
37	Table A4-16:	Invasive Species Transported in the Plant Pathways	A-151
38	Table A4-17:	Invasive Species Transported in the Aquaculture Pathway	A-166
39	Table A4-18:	Invasive Species Transported in Plants and Plant Parts Used as Food	A-170
40	Table A4-19:	Invasive Species Moved in the Ecosystem Disturbance Pathway	A-173
41	Table A4-20:	Invasive Species Moved in the Garbage Pathway	A-175

1	Table A5-1:	Wildlife-Associated Diseases and Their Pathogens That Have Been Found on one	
2		or More Islands in the Micronesian Region on at Least One OccasionA	-221
3	Table A5-2:	Some OIE-listed Diseases and Other Diseases Important to Animal Trade that could	d
4		have a Wildlife ComponentA	-223
5	Table A5-3:	Avian Species and Numbers Sampled for Pathogens in 2010 on Guam, Saipan, and	
6		PalauA	-224
7	Table A5-4:	Samples Collected from Mammals in the Micronesian RegionA	-225
8	Table A5-5:	Exotic Terrestrial Mammalian Vertebrate Species Known or Thought to Occur on	
9		GuamA	-225
10	Table A5-6:	Other Exotic Terrestrial Mammalian Vertebrate Species Known or Thought to	
11		Occur on Guam in Reasonable NumbersA	-226
12	Table A5-7:	AIV Surveillance Results for U.S. Department of Interior and USDA Testing for the	
13		Detection of HPAIV, 2006-PresentA	-228
14	Table A5-8:	Imports of Fruit Bats (Pteropus Spp.) into Guam Before and After 1989A	-232
15	Table A5-9:	Important Wildlife-Associated Diseases, Listed with their Pathogens, Hosts, and	
16		Distribution, that Could Be Introduced into the Micronesian RegionA	-236
17	Table A5-10:	Native and Introduced Mosquito Species in Guam and CNMIA	-247
18	Table A5-11:	Major HPAI Outbreaks in PoultryA	-252
19	Table A5-12:	Summary of Risks for Introduction of Wildlife-Associated Pathogens into the	
20		Micronesian RegionA	-300
21	Table A6-1:	Summary of Risk Analysis ResultsA	-306
22	Table A6-2:	Risk Assessment Estimation Terms and DefinitionsA	-310
23	Table A6-3:	Disease Agents Known or Suspected To Be Present in the Micronesian RegionA	-313
24	Table A6-4:	Disease Agents not Known or Suspected to be Present in the Micronesian	
25		RegionA	-314
26	Table A6-5:	Vectors Known or Suspected to be Present in the Micronesian RegionA	-316
27	Table A6-6:	Vectors Not Known or Suspected to be Present In the Micronesian RegionA	-318
28	Table A6-7:	Pathways and the Effect of the Military Relocation on Pathway Traffic Volume A	-320
29	Table A6-8:	Hazards Associated with the Livestock Pathway (Domesticated Equids)A	-322
30	Table A6-9:	Hazards Associated with the Poultry PathwayA	-326
31	Table A6-10:	Hazards Associated With the Non-Poultry Birds PathwayA	-334
32	Table A6-11:	Hazards Associated With the Cats and Dogs PathwayA	-340
33	Table A6-12:	Country of Origin and Total Numbers of Cats and Dogs Imported to Guam, 2002 .A	-342
34	Table A6-13:	Hazards Associated with the Other Animals Pathway (Small Mammals, Reptiles,	
35		and Amphibians)A	-346
36	Table A6-14:	Hazards Associated with the Humans PathwayA	-355
37	Table A6-15:	Hazards Associated with the Animal Products PathwayA	-359
38	Table A7-16:	Summary of Risk Analysis ResultsA	-389

1 A1 INTRODUCTION

2 This risk analysis was developed by the U.S. Department of Agriculture (USDA) Animal and Plant Health

3 Inspection Service (APHIS) at the request of the U.S. Department of Defense (DoD). It is intended to

4 serve as a basis for the development of the biosecurity plan to mitigate plant and animal health risks

5 posed to the Micronesia Region by a planned U.S. military relocation in the Region as referred to in the

- 6 Environmental Impact Statement/Overseas Environmental Impact Statement (EIS/OEIS) prepared by the
- 7 Department of the Navy for the proposed military relocation (U.S. Navy 2010a). For the purposes of this

8 risk analysis, the Micronesia Region is defined as Guam, the Commonwealth of the Northern Mariana

9 Islands (CNMI), the Federated States of Micronesia (FSM), the Republic of the Marshall Islands (RMI),

- 10 and the Republic of Palau (Figure A1-1).
- 11 The objectives of this risk analysis are to
- Identify exotic terrestrial vertebrates, animal disease agents, and plant pests and diseases that may pose a threat to terrestrial animal and plant health if introduced into the Micronesia Region;
 Identify the pathways by which these organisms may be moved;
 Evaluate the relative importance of these pathways with regard to the likelihood that these
- Evaluate the relative importance of these pathways with regard to the likelihood that these organisms will be moved; and
- Evaluate the expected impact of pest introductions on terrestrial animal and plant health in
 the Micronesia Region.

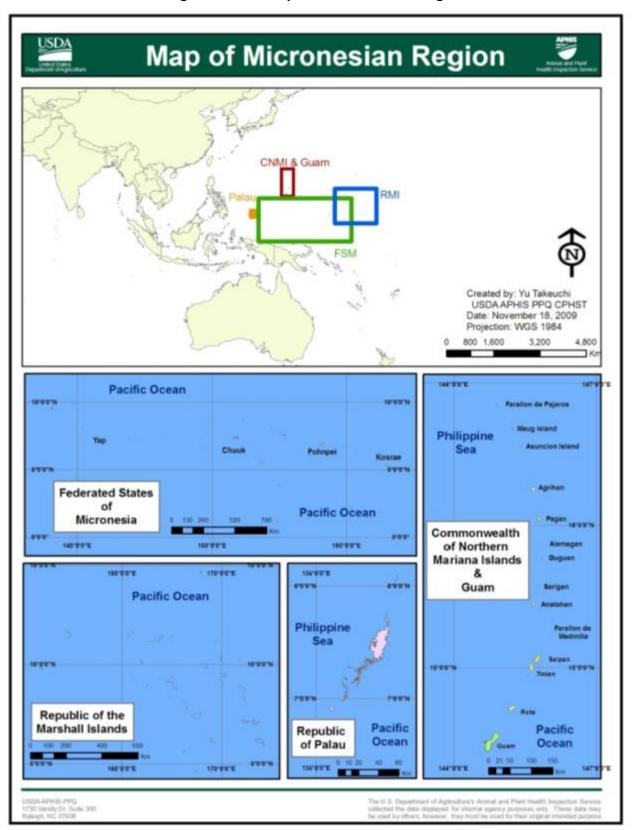
20 This risk analysis was conducted collaboratively between APHIS-Plant Protection and Quarantine (PPQ),

21 APHIS-Wildlife Services (WS), and APHIS-Veterinary Services (VS). The document is organized into four

22 main sections: plant pests, terrestrial vertebrates, wildlife diseases, and livestock diseases. While a

23 general approach was coordinated among the collaborating groups, each group selected the specific

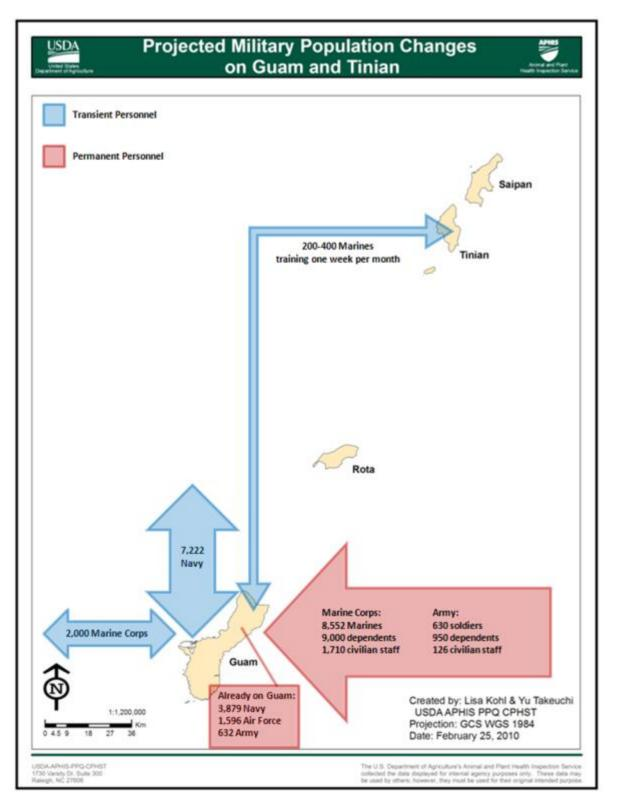
- 24 methodology most appropriate to their primary focus.
- 25 While the scope of this risk analysis includes the entire Micronesia Region, many of the perspectives
- 26 presented herein focus on Guam. The majority of DoD activities will occur directly on Guam, making this
- 27 the area for which the most specific information exists and where consequences will be felt most
- immediately. Guam is the largest point of entry for the Micronesia Region, serving as both the gateway
- and bellwether for the rest of the Region; one assumption of this analysis is that exotic species issues
- 30 significant in Guam are relevant throughout the Micronesia Region.



1 A1.1 OVERVIEW OF THE PROPOSED MILITARY RELOCATION

- 2 The three main components of the military relocation as proposed by the DoD are: 1) relocation of U.S.
- 3 Marine Corps forces to Guam; 2) construction of a nuclear-powered aircraft carrier transient berthing
- 4 facility in Apra Harbor, Guam; and 3) establishment of an Army Air and Missile Defense Task Force on
- 5 Guam (U.S. Navy 2010a). The expected consequence of these actions is an increase in the number of
- 6 people living on Guam and, consequently, increased traffic to and from Guam, increased construction
- 7 activities, and increased commodity imports.
- 8 Approximately 8,600 Marines and 9,000 dependents will be relocated to Guam (Figure A1-2) (U.S. Navy
- 9 2009f). In addition, there will be a transient population of approximately 2,000 personnel (U.S. Navy
- 10 2009h). Port capacity will be expanded to accommodate transient berthing of a nuclear-powered
- aircraft carrier in Apra Harbor (U.S. Navy 2009b). The aircraft carrier is part of a Carrier Strike Group,
- 12 which includes aircraft and escort ships. In total, a Carrier Strike Group includes more than 7,000
- 13 personnel. The Carrier Strike Group would be in port for a maximum of 63 days per year, for up to 21
- days per visit (U.S. Navy 2009b). An Army Air and Missile Defense Task Force (U.S. Navy 2009e),
- requiring movement of approximately 630 Army personnel, 126 civilians, and 950 dependents to Guam,
- 16 is also proposed. The U.S. Armed Forces personnel stationed in Guam will originate from a variety of
- 17 duty stations.
- 18 Infrastructure improvements on Guam will be needed to accommodate the relocation (U.S. Navy
- 19 2009h). Utility, roadway, housing, and port expansion construction projects related to the proposed
- 20 actions are expected to result in population increases due to an influx of workers. The size of the
- 21 population on Guam from off-island is forecast to peak at almost 40,000 in 2014, resulting in an increase
- in movement of people and goods into and throughout the Micronesia Region.





Source: U.S. Navy 2009h

1 A1.2 POLITICAL RELATIONS AND RELEVANT LEGISLATION

2 Several U.S. federal laws are directly applicable to the proposed action, including the National 3 Environmental Policy Act (Title 42, United States Code [U.S.C.] section 4321) which requires federal 4 agencies to address the impact of invasive species on their actions; the Endangered Species Act (16 5 U.S.C. § 1531 et seq.) which requires federal agencies, in consultation with the U.S. Fish and Wildlife 6 Service (USFWS) and/or the National Oceanic and Atmospheric Administration, to ensure that actions 7 they authorize, fund, or carry out are not likely to jeopardize the continued existence of any listed 8 threatened or endangered species or result in the destruction or adverse modification of designated 9 critical habitat of such species; and the Federal Noxious Weed Act (7 U.S.C. § 2814), which requires 10 federal agencies to develop management programs for the control of weeds. The Federal Seed Act 11 authorizes USDA to regulate the trade of seeds, and the Plant Protection Act authorizes USDA to 12 regulate the trade of plant materials to control and minimize the economic, ecological, and human 13 health impacts that harmful plant pests can cause. The Animal Health Protection Act (8 U.S.C. § 8301 et 14 seq.) authorizes USDA to regulate the import, export, and interstate movement of animals and articles 15 to prevent the introduction or dissemination of livestock pests or diseases. APHIS uses these authorities 16 to protect U.S. agriculture, forests, and other natural resources from harmful pest species. USDA 17 implementing regulations include those listed in Titles 7 and 9 of the U.S. Code of Federal Regulations 18 (CFR): 7 CFR § 319.56 for regulation of agricultural commodities for consumption; 7 CFR 319.37 for 19 regulation of plants for propagation; 7 CFR § 319.69 for regulation of agricultural packing materials, and 20 9 CFR § 70-99 for regulation of import, export, and interstate movement of animals and animal

21 products.

22 A1.2.1 Guam and the Commonwealth of the Northern Mariana Islands

23 Guam is an unincorporated, organized territory of the United States, and its people are citizens of the 24 United States. The powers of the government of Guam are set forth in the Organic Act of Guam, and 25 part of the U.S. Constitution applies to its governance. The Act permits the Governor to establish 26 agencies and regulations as needed to protect public health and prevent the spread of disease (Guam 27 2004). The Guam Department of Agriculture (GDOA) carries out pest survey and control programs 28 (Berringer 2009). Guam law authorizes GDOA to guarantine, inspect, fumigate, disinfect, destroy, or 29 exclude commodities infested with pests or any article that is or may be injurious to the agricultural 30 industries and forest resources of the territory (Guam CQD 1997; 9 GARR, Division 1, Chapter1). GDOA is 31 further authorized to enforce applicable regulations governing the importation into Guam of any 32 agricultural commodities from anywhere outside of the territory, at any time or place within the

- 33 territory (Guam CQD 1997; 9 GARR, Division 1, Chapter 1).
- 34 The Director of GDOA issues permits required for importation of regulated plants and plant products
- 35 into Guam. Phytosanitary certificates are required for the importation of rooted plants and seedlings;
- 36 cuttings and grafts of woody plants; ornamental plants and other horticultural plants; cut flowers;
- 37 flower bulbs, corms, tubers, rhizomes, and other vegetative plant propagating materials; fresh fruits of
- regulated plants; seeds meant for propagation purposes; and soil. These certificates must be issued by
- 39 the Plant Protection Service of the country of origin of the plants. If the country from which a

Appendix A: APHIS Terrestrial Risk Assessments

- 1 consignment is imported into the territory of Guam is not the country of origin, the consignment must
- 2 be accompanied by a phytosanitary certificate of the country of origin; in case of importation of fruits,
- 3 the certificate may also have been issued by the country from which the consignment was last
- 4 dispatched (9 GARR, Division 1, Chapter 1).

5 Each shipment of plants into the territory of Guam must be marked to show name and address of 6 shipper or owner, name of consignee, contents, and the state and country where the contents were 7 grown. Any person transporting, receiving, or importing plants, plant products, or soil must have an 8 import permit. All shipments of plants are examined at their port of entry and, if found infested with any 9 pest liable to be detrimental to agriculture, the shipments are destroyed, treated, or processed at the 10 owner's expense. All plants shipped into the territory of Guam must be free of soil, and all regulated 11 articles (9 GARR, Division 1, Chapter 1) are subject to inspection upon arrival in Guam. Shipment or 12 transport of live insects, plant pathogenic agents, and all other plant pests into the territory of Guam is 13 prohibited. Specific commodities from various countries are also regulated (9 GARR Division 1, Chapter

14 1).

15 All importations of domestic animals into the territory of Guam from foreign countries are subject to the

- 16 regulations of, and require permits from, USDA. In general, no permits are required for animals
- 17 imported from the United States. Feral animals, reptiles, insects, and birds may only be imported into
- 18 the territory with a permit issued by USDA (9 GARR, Division 1, Chapter 1). All animals are subject to
- 19 inspection upon their arrival in the territory; those animals that have been exposed to, are suffering
- 20 from, or appear to have the symptoms of a contagious or infectious disease are subject to quarantine.
- 21 Animals must enter the territory through commercial ports or the international airport. Specific animal
- types are further regulated (9 GARR, Division 1, Chapter 1).
- 23 The CNMI is an unincorporated, organized commonwealth, and its people are citizens of the United
- 24 States. The constitution of the CNMI can be modified only with consent of both the U.S. Congress and
- 25 CNMI (DOI OIA 2007; 2009b). Citizens of the CNMI elect a non-voting member to the U.S. House of
- 26 Representatives, but they have no vote in the electoral college (110th Congress 2008).
- 27 Port operations in both Guam and the CNMI are guided by U.S. federal regulations. Agricultural
- 28 inspectors at Guam and CNMI ports of entry have access to USDA inspection manuals that specify the
- 29 percentage of cargo to be inspected and additional risk management principles. While these resources
- 30 are available, specific requirements are determined by locality, not the United States. The municipalities
- comprising the CNMI create and enforce local laws, including laws that regulate agricultural materials;
- 32 local laws do not preempt those of the Commonwealth. The GDOA Biosecurity Division, Guam Customs
- and Quarantine Agency (GCQA), and CNMI Department of Lands and Natural Resources Division of
- 34 Agriculture are charged with preventing the introduction and establishment of alien species in their
- respective territories (Guam CQD 1997; GDOA 1997). GDOA, GCQA, and the CNMI Department of Lands
- 36 and Natural Resources collaborate with U.S. federal agencies to prevent the introduction of invasive
- 37 pests. USDA-APHIS-PPQ provides oversight and support for agricultural quarantine and inspection
- 38 activities for both Guam and the CNMI. However, the actual work associated with agricultural

- 1 quarantine and border inspection activities is carried out by GCQA and the CNMI Department of Lands
- 2 and Natural Resources, each providing officers that serve as APHIS cooperators.

A1.2.2 The Freely Associated States: Federated States of Micronesia, Republic of the Marshall Islands, and Palau

5 FSM and RMI became independent nations in 1979, followed by Palau in 1994 (DOI OIA 2009c, d, a).

6 After gaining their independence, FSM, RMI, and Palau each entered into a Compact of Free Association

7 with the United States. As part of this agreement, the United States has unlimited access to the land and

8 waterways belonging to each of these nations. In return, the United States provides financial assistance

- 9 and defense (DOI OIA 2009c, d, a). Unlike territories or commonwealths, nations in free association are
- 10 not bound by the U.S. Constitution, but they have agreed to be bound by certain U.S. laws such as the
- 11 National Environmental Policy Act.

12 A1.2.2.1 Federated States of Micronesia

13 FSM is composed of more than 600 islands which are organized into four states: Chuuk, Kosrae,

- 14 Pohnpei, and Yap (DOI OIA 2009d). The Code of the Federated States of Micronesia (FSMC) (updated
- 15 1997) describes authorities to regulate agriculture and livestock (FSMC Title 18, Chapter 2 § 206). Key

16 provisions include authorization of a coconut development authority to engage in manufacture,

17 processing, trading, marketing, and quality control of all products derived from the coconut tree,

18 reflecting the importance of coconut in the Micronesia Region.

- 19 Quarantines may be used to prevent the introduction and further dissemination of injurious insects,
- 20 pests, and diseases into and within FSM. The Secretary of Resources and Development issues plant and
- animal quarantines and regulations relating to their administration and enforcement. Agricultural
- 22 quarantine inspectors appointed by the Secretary of Resources and Development enforce the provisions
- 23 of plant and animal quarantine controls, quarantines, and regulations. The Secretary of Resources and
- 24 Development possesses the power to deputize anyone to serve and enforce the FSM laws including
- 25 customs and immigration inspections (FSMC Title 18, Chapter 2 § 206).
- All animals and plants or parts thereof, including seeds, fruits, vegetables, and cuttings entering or
- 27 transported within FSM are subject to inspection by agricultural guarantine inspectors and may be
- treated, destroyed, or refused entry into or movement within FSM if they are known to be, or are
- suspected of being, infected or infested with disease or pests (FSMC Title 18, Chapter 2 § 206). All
- aircraft and vessels or their cargoes, including baggage, ship's stores, and ballast, entering or moving
- within FSM are subject to inspection by agricultural quarantine inspectors; U.S. Armed Forces aircraft
- 32 and vessels are subject to existing military security regulations. Vessels and aircraft traveling into or
- 33 within FSM and known or suspected to be harboring plant pests are subject to spraying with insecticides
- or other treatment. FSM inspectors also monitor the shipment of vehicles. It is possible that the
- 35 shipment of used vehicles may have assisted with the spread of Giant African Snails to Kosrae.
- Any animals, plants, or other quarantine material in transit through FSM on aircraft or vessels must be
- kept aboard while in port. If it is necessary to transfer quarantine material from one vessel or aircraft to

Appendix A: APHIS Terrestrial Risk Assessments

- 1 another, such transfer must be made under the direction of an agricultural quarantine inspector, and
- 2 with safeguards as deemed necessary.

3 A1.2.2.2 Republic of the Marshall Islands

4 RMI consists of more than 1,200 islands and atolls, most of which are uninhabited (RMI EPPSO 2005b).

- The RMI Chief of Agriculture administers plant and animal quarantine controls and regulations (PacLII
 2004a). Agricultural guarantine inspectors, under the direction of the Chief of Agriculture, enforce said
- provisions. All animals and plants or parts thereof, including seeds, fruits, vegetables, cuttings, etc.,
- 8 entering or transported within RMI are subject to inspection and may be treated, destroyed, or refused
- 9 entry into or movement within RMI if they are known to be, or are suspected of being, infected or
- 10 infested with disease or pests. All aircraft and vessels or their cargoes, including baggage, ship's stores,
- and ballast, entering or moving within the Republic are subject to inspection; U.S. Armed Forces aircraft
- 12 and vessels are subject to existing military security regulations (PacLII 2004a). Vessels and aircraft
- 13 traveling into or within RMI and known or suspected to be harboring insects or other agricultural pests
- 14 are subject to spraying with insecticides or other such treatment (PacLII 2004a).
- 15 Any animals, plants, or other quarantine material in transit through RMI on aircraft or vessels must be
- 16 kept aboard while in port, unless such material is otherwise enterable. If it is necessary to transfer such
- 17 guarantine material from one vessel or aircraft to another, such transfer must be made under the
- 18 direction of an agricultural guarantine inspector with safeguards as deemed necessary.

19 A1.2.2.3 Palau

20 Palau consists of more than 340 islands, nine of which are inhabited (Palau OPS 2008). Palau Animal and 21 Plant Quarantine Regulations (Palau BAMR 2006) stipulate that every conveyance and all of its cargo, 22 people, baggage, garbage, and provisions are subject to inspection and examination, treatment, or 23 quarantine. Garbage is prohibited entry to Palau without express permission and may require treatment 24 or destruction. Plants and plant material are prohibited from Palau without a permit, and plants and 25 plant material in transit through Palau are subject to quarantine or safeguarding measures; permission 26 to transit is required. Imported plants and plant parts must be free from soil; timber imports are subject 27 to inspection and treatment upon arrival and timber with bark attached is prohibited entry, unless 28 treated for pests. Grass, bamboo, and palm fronds are prohibited entry into Palau; soil, sand, and gravel

29 must have a permit in order to be allowed entry (Palau BAMR 2002; 2006).

1 A2 TRAFFIC AND TRADE DATA

2 A2.1 PEOPLE

- 3 Below, we summarize population sizes and movement patterns of people to and within the Micronesia
- 4 Region. We compiled these data from the November 2009 Guam and CNMI Military Relocation draft
- 5 EIS/OEIS and final EIS/OEIS (U.S. Navy 2009a; 2010a); government tourism and statistics office reports;
- 6 and other publicly available sources. Comparison of statistics among the island groups and among data
- 7 sources is complicated by differences in data availability, definition of terms such as visitor and tourist,
- 8 and data collection and analysis methods. However, the information that we present below should
- 9 provide insight into the current and forecast volumes and patterns of people movement to and within
- 10 the Micronesia Region.

11 A2.1.1 Micronesia Region: Population and Visitors

- 12 The total population of the Micronesia Region in 2009 was approximately 423,000 (Table A2-1) (USCB
- 13 2010). Most of the population lives in Guam or FSM (USCB 2010). The number of visitor arrivals in the
- 14 island groups in recent years has totaled more than 1.7 million annually, with most accounted for by
- 15 arrivals in Guam or the CNMI (RMI EPPSO 2008; SPC 2008).

	Population ^a		Visi	Visitors ^b	
Region	Number	Percent	Number	Percent	
Guam	178,430	42	1,225,323	71	
SM	107,434	25	20,150	1	
RMI	64,522	15	6,959	<1	
CNMI	51,484	12	389,261	22	
Palau	20,796	5	93,031	5	
Total	422,666	99c	1,734,724	99c	

16 Table A2-1: Population Size and Number of Visitors to the Micronesia Region

- ^b Visitor arrivals. Guam, CNMI, Palau, FSM: 2007 (SPC 2008). RMI: fiscal year (FY) 2007, visitors to Majuro (RMI EPPSO 2008).
- ^c Due to rounding, total does not equal 100.
- 20 21

17 18

19

22 A2.1.2 Guam

- 23 Most visitors to Guam arrive by air (BSP 2009a). Of those, most are from Japan or Korea (Table A2-2),
- and most are traveling for pleasure (Table A2-3). Of the visitors who arrive on passenger vessels by sea,
- 25 most are from Japan or the U.S. mainland (PB International 2008). Approximately 20% of international
- arrivals in Guam by sea are from cruise ship visits (Green 2004). In recent years, 4 to 10 cruise ships have
- visited Guam per year, carrying an average annual total of approximately 2,900 passengers and crew,
- and generally remaining in port for less than 24 hours (Table A2-4) (PAG 2010a). Most other
- 29 international arrivals by sea are from military and merchant ships, including traffic from U.S. Navy ships
- and courtesy calls from the navies of Australia, New Zealand, and various Asian countries (Green 2004).

а

1

2

3

4

5

	Visitors (2008) ^a		
Region of residence	Number	Percent	
Japan	849,831	78	
Korea	110,548	10	
United States	52,797	5	
CNMI/Micronesia	30,315	3	
Taiwan	22,592	2	
Philippines	10,867	1	
Hong Kong	4,270	<1	
Other	10,687	1	
Total	1,091,907	100	

Visitors to Guam, by Region of Residence of Visitor; Air Arrivals Table A2-2:

> Arrivals by air; excludes transit arrivals and crew; includes civilians and military personnel (BSP 2009a).

	Visit	ors (2008) ^a
Purpose	Number	Percent
Pleasure	749,436	69
Get married	22,711	2
Business	22,531	2
Honeymoon	21,781	2
Golf	19,791	2
Friends/relatives	19,631	2
Government/military	15,191	1
Convention	8,266	1
Medical care	1,724	<1
Employment	1,254	<1
School	321	<1
Other	24,076	3
No response	175,194	16
Total	1,091,907	100

Table A2-3: Visitors to Guam, by Purpose; Air Arrivals

Arrivals by air; excludes transit arrivals and crew; includes civilians and military personnel (BSP 2009a).

Table A2-4: Cruise Ship Arrivals in Guam, 2005-2009

	Total number of arrivals				
Year	People ^a	Cruise ships			
2005	1,749	4			
2006	2,521	6			
2007	3,009	7			
2008	4,625	10			
2009	2,433	5			
Total	14,337	32			

6

7

8

9

11

Source: PAG 2010a.

^a Passengers and crew.

¹⁰

1 A2.1.3 Commonwealth of the Northern Mariana Islands

- 2 Most (90%) of the population of the CNMI lives on Saipan, with 5% each on Tinian and Rota (U.S.
- 3 Department of Commerce 2001). Some areas within the CNMI are very sparsely populated, with a total
- 4 of six individuals counted in the 2000 Census on one such area, The Northern Islands municipality.

5 Most visitors to the CNMI arrive in Saipan, mainly as tourists from Japan or Korea (Table A2-5) (CNMI

- 6 Department of Commerce). Much of the economic activity on Tinian is associated with a casino, tourism
- 7 related to the island's role in World War II, or marine activities (U.S. Navy 2010a). Most of the visitors to
- 8 the casino are from Asia, mainly from China, Japan, and Korea. The comparatively few visitors to Rota
- 9 are predominantly visitors from Guam or elsewhere in the United States, or from Japan.
- 10

Table A2-5: Visitors to CNMI, by Region of Origin of Visitor

	Visitors (2002) ^a			
Region of origin	Number	Percent		
Japan	293,921	69		
Korea	77,665	18		
United States including Guam	34,306	8		
Hong Kong	3,359	1		
Taiwan	1,440	<1		
Other	14,241	3		
Total	424,932	99 ⁶		

11 12 Source: CNMI Department of Commerce 2002

^a Fiscal year.

^b Due to rounding, total does not equal 100.

13 14

15 A large proportion of the movement of people within the CNMI occurs by sea (Green 2004). The ports of

16 Rota and Tinian each handle a large volume of passenger ferry traffic daily. Most of the international

arrivals by sea are from merchant vessels or cruise liners. In general, merchant vessels carry few people

18 on frequent port calls, whereas cruise liners carry more people on fewer port calls.

19 A2.1.4 Federated States of Micronesia

20 Most of the population of FSM lives in Chuuk (50%) or Pohnpei (32%) (FSM Division of Statistics 2013).

21 Most visitors to FSM are from the United States or Asia (Table A2-6), traveling as tourists or on business

- 22 (Table A2-7). It is worth noting that the information in these tables may very well only be from visitors
- arriving via aircraft, although this has not been ascertained. Most movement of people and goods
- among the islands of FSM occurs by ship (Green 2004) (This may be less true in 2013 than a decade ago
- when this information was published). International arrivals by sea are mainly from fishing vessels and
- 26 merchant ships.

	Visitors	s (2006)
Region of residence	Number	Percent
United States ^a	8,053	42
Japan	3,071	16
Europe	2,398	13
Asia (excluding Japan and Philippines)	1,525	8
Philippines	1,347	7
Pacific islands	1,158	6
Australia	1,077	6
Canada	203	1
New Zealand	183	1
Other	121	1
Total	19,136	101 ^b

Table A2-6: Visitors to FSM, by Region of Residence of Visitor

Source: FSM Division of Statistics 2007

- ^a Whether the reported number of visitors from the United States includes visitors from Guam and the CNMI is unclear.
- ^b Due to rounding, total does not equal 100.

5 6

2

3

4

1

7

	Visitors (2006)		
Purpose	Number	Percent	
Tourism and visits	13,345	70	
Business/employment	4,529	24	
Seamen and crew	493	3	
Volunteer, religious, other	626	3	
Not stated	143	1	
Total	19,136	100	

Table A2-7:Visitors to FSM, by Purpose

8 9

Source: FSM Division of Statistics 2007

10 A2.1.5 Palau

- 11 Most of the population of Palau lives in Koror (64%) or Airai (14%) (Palau OPS 2006). Approximately 80%
- of visitors to Palau are from Asia, mainly from Japan and Taiwan (Table A2-8) (Palau OPS 2009b). More
- 13 than 90% of visitors to Palau are tourists Table A2-9 (Palau OPS 2009a). Similar to the case for CNMI and
- 14 FSM, much of the movement of people and goods among the islands of Palau occurs by sea, mostly by
- 15 inter-island trading vessels and ferries (Green 2004). Most international arrivals by sea are from fishing
- 16 vessels and cruise ships. The cruise ships arrive primarily from Guam and Asia.

	Visitors	(2007)
Region of residence	Number	Percent
Japan	29,476	32
Taiwan	29,298	31
Korea	14,440	16
U.S. mainland/Canada	6,250	7
Philippines	4,009	4
Guam	1,870	2
Europe	1,818	2
People's Republic of China	970	1
Australia/New Zealand	755	1
FSM	686	1
Germany	480	1
Hong Kong	473	1
CNMI	320	<1
Other	2,186	2
Total	93,031	101 ^a

 Table A2-8:
 Visitors to Palau, by Region of Residence of Visitor

Source: Palau OPS 2009b

^a Due to rounding, total does not equal 100.

3 4

2

1

5

Table A2-9:Visitors to Palau, by Purpose

	Visitors	(2007)
Purpose	Number	Percent
Tourism	84,566	91
Employment	4,641	5
Business	3,610	4
Other	214	<1
Total	93,031	100
Source: Palau OPS 2009a		

6 7

8

A2.1.6 Republic of the Marshall Islands

9 Most (68%) of the population of RMI lives in Majuro or Kwajelein (RMI EPPSO 2005a). Kwajalein is home

10 to the Ronald Reagan Ballistic Missile Defense Test Site, which is owned by the U.S. government and is

11 home to approximately 75 U.S. government personnel, 1,600 contractor staff, and 1,000 family

12 members (GAO 2002). Approximately half of the visitors to Majuro are from Asia, mainly Japan; almost

13 one-fourth are from the Americas (Table A2-10) (RMI EPPSO 2008). Most visits to Majuro are for

business or holiday (Table A2-11) (RMI EPPSO 2008). As is the case for other island groups in the

15 Micronesia Region, much of the domestic movement of people and goods in RMI occurs by sea (Green

16 2004). Most of the international arrivals by sea are from fishing vessels and merchant ships.

	Visitors (2007)		
Region of residence	Number	Percent	
Americas	1,690	24	
Japan	1,600	23	
Other Pacific island countries	1,024	15	
Australia/New Zealand	496	7	
Other Asian countries	320	5	
Taiwan	311	4	
Europe	275	4	
Philippines	255	4	
People's Republic of China	157	2	
Other/not stated	831	12	
Total	6,959	100	

Table A2-10: Visitors to Majuro, RMI, by Region of Residence of Visitor

Source: RMI EPPSO 2008.

Table A2-11: Visitors to Majuro, RMI, by Purpose

	Visitor	s (2007) ^a
Purpose	Number	Percent
Business	2,218	32
Holiday/vacation	2,060	30
Transit/stopover	1,415	20
Visiting friends/relatives	718	10
Other/not stated	548	8
Total	6,959	100

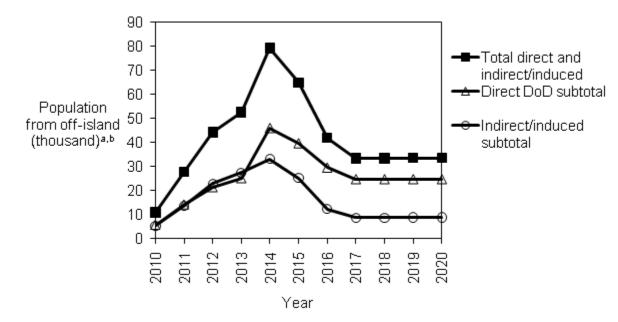
5 6 Source: RMI EPPSO 2008

2

3

1 A2.1.7 Population Impacts of Proposed Actions

2 The estimated changes in Guam's population size from 2010 to 2020 are shown in Figure A2-1.





4

3

5

6 7 ^a Does not include transient population of up to 7,222 personnel associated with aircraft Carrier Strike Group, and transient population of up to 6,213 personnel associated with Marine Corps vessels berthed at Apra Harbor (U.S. Navy 2010a).

8 9 ^b Source: U.S. Navy 2010a

The population from off-island is forecast to grow through 2014,⁷ concurrent with the planned increase 10 in DoD project construction work and the planned arrival in 2014⁷ of most of the Marines that are to be 11 relocated to Guam (U.S. Navy 2010a). The total number of individuals from off-island is estimated to 12 peak in 2014⁷ at almost 80,000. From 20142 to 2017, the DoD and non-DoD populations from off-island 13 are forecast to decrease with the completion of construction projects. In 2017,⁷ the population from off-14 15 island is estimated to decrease to approximately 33,400. The changes in estimated population size on Guam from off-island from 2010 to 2020⁷ are shown by population category in Table A2-12 (U.S. Navy 16 17 2010a).

¹The National Defense Authorization Act (NDAA) for Fiscal Year 2012, signed into United States law on December 31, 2011, by President Barack Obama, imposed restrictions on the Secretary of Defense's usage of funds to develop infrastructure associated with the U.S. Marine Corps relocation to Guam. Additionally, Congress did not authorize or appropriate funding for the Guam realignment in FY 12. As the pace of construction is subject to the availability of funds, it is anticipated that the realignment will proceed at a slower rate than originally anticipated.

Year	2010	2011	2012	2013	2014	2015	2016	2017	2018	2019	2020
opulation ^{a,b}											
Direct DoD											
Marines											
Active duty	510	1,570	1,570	1,570	10,552	10,552	10,552	10,552	10,552	10,552	10,552
Dependents	537	1,231	1,231	1,231	9,000	9,000	9,000	9,000	9,000	9,000	9,000
Navy											
Active duty	0	0	0	0	0	0	0	0	0	0	0
Dependents	0	0	0	0	0	0	0	0	0	0	0
Army											
Active duty	0	50	50	50	50	630	630	630	630	630	630
Dependents	0	0	0	0	0	950	950	950	950	950	950
DoD civilians											
Workers	102	244	244	244	1,720	1,836	1,836	1,836	1,836	1,836	1,836
Dependents	97	232	232	232	1,634	1,745	1,745	1,745	1,745	1,745	1,745
Non-DoD construction workers, Do	D projects										
Workers	3,238	8,202	14,217	17,834	18,374	12,140	3,785	0	0	0	0
Dependents	1,162	2,583	3,800	3,964	4,721	2,832	1,047	0	0	0	0
Subtotal, direct DoD	5,646	14,112	21,344	25,125	46,051	39,685	29,545	24,713	24,713	24,713	24,713
ndirect/induced											
Workers	2,766	7,038	11,773	14,077	16,988	12,940	6,346	4,346	4,346	4,482	4,482
Dependents	2,627	6,685	11,184	13,373	16,138	12,293	6,028	4,372	4,372	4,413	4,413
Subtotal, indirect/induced	5,393	13,723	22,957	27,450	33,126	25,233	12,374	8,718	8,718	8,895	8,895
Total direct and indirect/ induced	11,038	27,835	44,301	52,575	79,178	64,918	41,919	33,431	33,431	33,608	33,608

Table A2-12: Estimated Population on Guam from Off-island, 2010-2020

Source: Modified from U.S. Navy 2010a

^a Does not include transient population of up to 7,222 personnel associated with aircraft Carrier Strike Group, and transient population of up to 6,213 personnel associated with Marine Corps vessels berthed at Apra Harbor (U.S. Navy 2010a).

3 4 5

2

- 1 From 2010 to 2014,² the largest proportions of the estimated total population from off-island are
- 2 accounted for by non-DoD workers and their dependents for DoD construction projects, and workers
- 3 and their dependents for indirect and induced jobs. Most of the estimated increases from 2015 to 2020
- 4 are due to increases in the number of Marine Corps and Army personnel, DoD civilians and their
- 5 dependents, and workers and their dependents for indirect and induced jobs. The non-DoD construction
- 6 worker and indirect or induced populations are forecast to decrease sharply after peaking in 2014 with
- 7 the peak in construction activity. These decreases might not be as sharp or as large as forecast,
- 8 depending on the number of workers who remain on Guam (U.S. Navy 2010a).
- 9 The population estimates described above do not include an estimated maximum number of 7,222
- 10 personnel in port at any given time associated with the aircraft Carrier Strike Group, and a transient
- 11 population of up to 2,000 personnel associated with Marine Corps vessels berthed at Apra Harbor (U.S.
- 12 Navy 2010a). These two groups are not expected to be in port concurrently.
- 13 The estimates also do not include training visits to the Micronesia Region by Japan Self Defense Forces
- 14 personnel. The training is expected to include various types of ground, air, and maritime training in

15 Guam, the CNMI, and surrounding sea and airspace. Each type of training exercise could involve

- approximately 500 to 3,000 personnel, training for 1 to 4 weeks, 1 to 6 times per year (Table A2-13).
- 17

 Table A2-13:
 Japan Self Defense Forces Training in the Micronesia Region

Total number of personnel ^a	Duration (weeks per visit)	Frequency (times per year)	Training Location	Military Service
3,000	4	1		
3,000	1	3	Guam, Tinian, Pagan, and	
3,000	1	3	surrounding sea and	Japan Self Defense Forces, U.S. forces
3,000	1	3	airspace	
3,000	1	3	-	
600	4	1	Beaches of Guam, Tinian, and Pagan	Japan Ground Self Defense Force, U.S. Marine Corps
1,050	2	4	Guam, Tinian, and sea and	Japan Maritime Self Defense
490	4	1	airspace surrounding Guam and CNMI	Force, U.S. Navy
700	2	6	Guam and CNMI airspace, Farallon de Medinilla range, Andersen Air Force Base	Japan Air Self Defense Force, U.S. Air Force

18 Source: U.S. Navy 2010a

^a Maximum training requirements for the Japan Self Defense Forces in the Micronesia Region; rough estimates
 prepared for the Guam and CNMI Military Relocation EIS/OEIS.

² Ibid. pA2-6.

1 A2.2 MARITIME TRAFFIC AND CARGO

- 2 The Micronesia Region is well connected through maritime shipping routes to Asia (China, Japan, and
- 3 Korea) and the United States (Figure A2-2). The majority of maritime traffic in the Region moves
- 4 between the U.S. west coast and Guam, between Asia and Guam, and within the Region (Figure A2-2)
- 5 (PB International 2008). On a less frequent basis, vessels operate between Australia, Papua New Guinea,
- 6 and Guam (PB International 2008). Container ships, larger vessels such as break-bulk cargo ships, and
- 7 smaller regional vessels usually operate on routine schedules in the Micronesia Region. Waterways to
- 8 the east/northeast connect with Hawai'i and the continental United States, while the waterways
- 9 running north and west connect to the CNMI and with ports in Asia. Horizon Lines and Matson
- 10 Navigation Company operate large container ships that navigate the route from China to California,
- returning to China by way of Hawai'i and Guam, with potential stops at other Micronesian ports, such as
- 12 RMI and FSM.

13 A2.2.1 Civilian Ports

- 14 The Jose D. Leon Guerrero Commercial (Maritime) Port of Guam is the main port in the Micronesia
- 15 Region, handling almost 90% of all imports to Guam (PB International 2008) and serving as the
- 16 transshipment hub for the Region; the port also receives cargo for the military bases on Guam (Table
- A2-14). Data availability is very limited, especially regarding military vessels, and port statistics often do
- 18 not differentiate between vessel types (e.g., container vessels, break-bulk cargo vessels, and petroleum-
- 19 carrying vessels). Horizon Lines and Matson Navigation Company operate the majority of large ships in
- 20 the Region (Horizon Lines 2010b, c; Matson 2010a, b). The military relocation is expected to increase
- 21 maritime vessel traffic to Guam (PB International 2008) by an estimated 149 container vessels per year
- 22 (U.S. Navy 2009a), in addition to a substantial increase in the number of break-bulk vessels (PAG 2010b)
- 23 (Table A2-14). Container volumes will also increase (Tables A2-14 and A2-15).

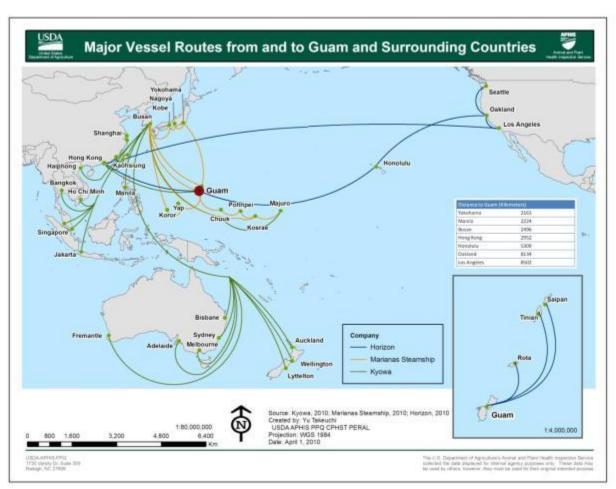


Figure A2-2: Shipping Routes in the Micronesia Region

2 3

1

Note that this is a representative figure and some ship lines are not included.

4 Source: Horizon Lines 2010b, c, d, a; Kyowa Shipping Company 2010a, b; Mariana Express Lines 2010a; b

5

6 Table A2-14: Vessel and Container Traffic at Jose D. Guerrero Commercial (Maritime) Port

Fiscal year								
2006	2007	2008	2009	2015 ^a				
Number of vessels (arrivals and departures)								
109	151	165	161	310				
299	165	171	192	_b				
17	21	17	21	-				
6	7	10	5	20-30				
771	651	566	499	-				
Number of containers handled (loaded or unloaded)								
84,321	99,630	99,908	94,073	190,000				
15,009	14,994	15,008	15,023	89,000				
	ivals and 0 109 299 17 6 771 handled (1 84,321	20062007ivals and departure10915129916517216771651handled (loaded or84,32199,630	2006 2007 2008 ivals and departures) 109 151 165 299 165 171 17 21 17 6 7 10 771 651 566 handled (loaded or unloaded 84,321 99,630 99,908	2006200720082009ivals and departures)1091511651612991651711921721172167105771651566499handled (loaded or unloaded)84,32199,63099,90894,073				

7 8 9

10

Source: PB International 2008; PAG 2010b

Projected peak traffic year during the military relocation; numbers are estimates.

- ^b N/A: Estimate not available.
- ^c Estimates.

		Number of port visits per year ^a						
	Guam	CNMI–Saipan	Palau–Koror		FSM ^b			
International shipping a	tivity							
Merchantmen ^c	560	460	36	84	178			
Cruise	12	8	2	0	2			
Warships	- ^d	58	13	19	-			
Fishing-oceanic	260	10	185	360	852			
Yachts	25	25	20	20	55			
Domestic shipping activi	ty							
Inter-island traders	-	-	300	300	300			
Inter-island ferries	55	750	-	-	6			
Tourist charter boats	6,000	5,000	100	400	610			
Fishing–local	-	1,000	500	200	4,000			
Local work boats	600	600	-	250	230			
Local craft	-	4,000	-	15,000	12,500			

Table A2-15: Vessel traffic at ports in Guam, the CNMI, Palau, RMI, and FSM

2 3

4

5

6

7

8

1

Source: Nawadra et al. 2002; Green 2004

^a Estimates based on 2002 to 2004 data.

- ^b Traffic numbers for FSM are totals for the ports of Pohnpei, Weno, Yap, and Okat. These figures may include "double-counting" if vessels were included in more than one port's total.
- ^c Merchantmen vessels are those carrying commercial cargo and include container ships, bulk cargo, and roll-on roll-off vessels. In Saipan, 330 container vessels arrive per year. In Palau, mostly containerized cargo arrives from vessels originating in Guam.
- 9 10

^d N/A: Data not available.

11 The Cargo Preference Act of 1904 (10 U.S.C. § 2631) requires that all supplies purchased for the U.S.

12 Armed Forces be transported on U.S. flag vessels when transported by vessels at sea (US DOT 2009).

13 Waivers for cargo moving between elsewhere in the United States and Guam can only be granted by the

14 Secretary of the U.S. Department of Homeland Security (US DOT 2009). Of interest, Matson Navigation

15 Company (a leading U.S. flag ship carrier operating in the Pacific) has purchased four new vessels for an

16 Asian service that conducts weekly service to Guam (PB International 2008). The types and volumes of

17 maritime vessel traffic at ports in the Micronesia Region are summarized in Table A2-15.

18 The Port of Saipan clears approximately six cargo vessels (250 cargo containers) per week; the Port of

19 Tinian clears up to two cargo vessels per week and two daily inter-island passenger vessels (Berringer

20 2009). Cargo vessels occasionally arrive at the Port of Rota. Most vessels arriving in Saipan and Tinian

21 carry transshipments from Guam. Vessels from Guam calling in Saipan often stop in Tinian first.

Palau is well connected to Asia and the mainland United States, as well as to other islands in the region.

23 Shipping lines service Malakal Commercial Dock, operating on a 30-day interval, bringing cargo from the

U.S. west coast, Japan, Australia, Taiwan, Hong Kong, the Philippines, Guam, and elsewhere. Another

shipping line operates mostly in Asia and brings cargo from Korea, Japan, the Philippines, Hong Kong,

26 Taiwan, Saipan, Guam, and Yap. Transshipments between Guam and Palau are routine (Berringer 2009).

27 Small vessels, including privately owned outboard motor boats, move freight between the islands of

- 28 Palau. These vessels are multipurpose, moving people and freight together. The exact number of small
- 29 vessels involved in transport is not known, but at least several hundred outboard motorboats operate in

Appendix A: APHIS Terrestrial Risk Assessments

1 the area (Jimenez et al. 2009). Freight often consists of firewood and perishable commodities including

2 fruits and vegetables.

3 A2.2.2 Cargo

- 4 Break-bulk cargo volumes are expected to substantially increase due to the amount of construction
- 5 materials that will arrive on Guam in response to the proposed military relocation (PB International
- 6 2008). The Port of Guam processed 155,000 revenue tons of break-bulk cargo during 2007. It is
- 7 anticipated that the volume of break-bulk cargo processed through the Port of Guam will increase from
- 8 current levels to 270,000 to 320,000 revenue tons per year during 2010 through 2013 (PB International
- 9 2008). However, these figures may change if construction plans change.
- 10 The maritime port in Guam processes more containers than any other port in the Region and serves as
- 11 the main transshipment hub. Approximately 94,000 sea cargo containers arrived at the Port of Guam in
- 12 2009. This number is expected to more than double by 2015 (approximately 95,900 more containers
- 13 arriving), mostly due to the military relocation (Tables A2-14 and A2-16) (PAG 2010b). The number of
- 14 containers associated with construction projects and military container shipments (e.g., household
- 15 goods, private vehicles, and commissary products) is anticipated to increase and peak in 2015, after
- 16 which the majority of the construction is expected to be finished and the relocation of military
- 17 personnel to Guam completed (PB International 2008). DoD containers are expected to account for
- 18 approximately one-fourth of total container volume processed through the Port of Guam (PB
- 19 International 2008). The number of containers handled to support imports for the local/tourist market is
- 20 projected to steadily increase. Little change is projected for the volume of transshipment containers
- 21 coming into Guam (PB International 2008). Detailed data regarding container traffic at other maritime
- 22 ports in the Micronesia Region were unavailable.

23

24

Table A2-16: Forecast Number of Sea Cargo Containers Entering Guam

	Number of containers					
		Туре				
Year	Total	Transshipment	DoD	Local and tourism		
2010	129,000	12,000	39,000	78,000		
2011	149,000	11,000	58,000	80,000		
2012	172,000	11,000	78,000	83,000		
2013	178,000	11,000	81,000	86,000		
2014	182,000	11,000	85,000	86,000		
2015	190,000	11,000	89,000	90,000		
2016	180,000	11,000	76,000	93,000		
2017	152,000	11,000	46,000	95,000		
2018	146,000	12,000	38,000	96,000		
2019	148,000	12,000	38,000	98,000		
2020	150,000	12,000	38,000	100,000		
2021	151,000	12,000	38,000	101,000		
2022	153,000	12,000	38,000	103,000		
2023	155,000	12,000	38,000	105,000		
2024	157,000	12,000	38,000	107,000		
2025	158,000	12,000	38,000	108,000		

Source: PAG 2010b

- 1 Transshipped containers enter a country through one port, are then loaded onto a different vessel, and
- 2 exit for their final destination in a different country (PB International 2008; PAG 2010b).

3 A2.2.3 Military Seaport

- 4 Approximately four contract cargo vessels per week arrive at Naval Base Guam, as well as naval ships
- 5 carrying personnel and cargo (Berringer 2009). Currently, the number of U.S. Navy ships operating in
- 6 and around Guam at any given time ranges from 0 to 10; ship lengths range from 110 meters (361 feet)
- 7 for a nuclear submarine (SSN) to 333 meters (1,093 feet) for a nuclear aircraft carrier (CVN). The number
- 8 of naval ships operating in and around Guam may increase with the military relocation; specific
- 9 estimates were not provided in the EIS/OEIS. Training activities involving vessel movements occur
- 10 intermittently and are short in duration, ranging from several hours to several weeks (U.S. Navy 2009b).

11 A2.3 AIR TRAFFIC AND CARGO

12 A2.3.1 Civilian Air Traffic and Air Cargo

- 13 From September 2008 to September 2009, there were 20,985 flight arrivals, about 20 daily flights, at
- 14 A.B. Won Pat International Airport, of which fewer than 2% were dedicated cargo flights (Table A2-17)
- 15 (GIAT Operations Division Records 2009). The amounts of air cargo processed through the airport in
- 16 2003 to 2008 are summarized in Table A2-18. Passenger arrivals and departures at A.B. Won Pat
- 17 International Airport are projected to increase 3% to 4% per year from 2008 to 2023 and air cargo (in
- 18 metric tons), which includes shipments of agricultural commodities, is projected to increase 7% per year
- 19 during the same time period (Tagawa and Torres 2007) which may increase the number of dedicated
- 20 cargo flights arriving at the airport. The airport hosts several flights to Japan, Korea, China, Taiwan, the
- 21 Philippines, Indonesia, Australia, and Hawai'i.
- 22 Within the Micronesia Region, A.B. Won Pat International Airport provides air service to the CNMI (Rota
- and Saipan), FSM (Chuuk, Kosrae, Pohnpei, and Yap), Palau (Koror), and RMI (Kwajalein and Majuro).
- 24 Saipan International Airport services approximately 13 flights daily; Rota International Airport averages
- 25 2 to 3 inter-island flights per day, as well as one direct flight from Japan per month; and Tinian
- 26 International Airport services inter-island flights (Berringer 2009). The Palau airport provides 7 weekly
- turn-around services between Guam and Palau, with stops on Yap and Saipan (Law-Byerly 2010b).

Table A2-17: Number of Flight Arrivals at A.B. Won Pat International Airport, by Month,September 2008 to September 2009

flights ^a 1,541 1,509 1,592 1,737 1,769 1,525	Dedicated cargo flights293411450
1,509 1,592 1,737 1,769 1,525	34 1 1 45
1,509 1,592 1,737 1,769 1,525	34 1 1 45
1,592 1,737 1,769 1,525	1 1 45
1,737 1,769 1,525	45
1,769 1,525	45
1,525	-
1,525	-
· ·	0
1,683	31
1,559	34
1,684	29
1,394	33
1,576	27
1,721	34
1,695	26
	324
	1,576 1,721 1,695 20,985

3

4

5

-

6 7

Table A2-18:	Commercial Air Cargo Processed through A.B. Won Pat
	International Airport

Wide-body jets, standard jets, small jets, and propeller aircraft.

Source: Jacobs Consultancy 2007, GIAT Operations Division Records 2009

	Cargo weight (metric tons) ^a			
Year	All cargo	Imports	Exports	
2003	31,479	17,587	13,892	
2004	34,266	18,837	15,429	
2005	32,016	17,917	14,099	
2006	31,926	16,904	15,022	
2007	28,378	15,380	12,998	
2008	29,144	17,528	11,616	

8

9

10

11 A2.3.2 Military Air Traffic and Cargo

12 Andersen Air Force Base (AFB) is located on the northern end of Guam and is home to the 734th Air

13 Mobility Squadron, 36th Operations Group, and the Helicopter Sea Combat Squadron (HSC-25) (U.S.

14 Navy 2009a). Aircraft arrivals at Andersen AFB include military flights, contract flights for military

Commercial air cargo.

15 dependents, and approximately 10 cargo flights per week (Berringer 2009). Civilian and military air

16 traffic will increase to accommodate the population increase associated with the military relocation. The

17 percent increase in commercial flight traffic during the relocation is unknown. However, the number of

18 flight operations of helicopters, jets, and propeller aircraft at Andersen AFB is projected to increase 45%

Appendix A: APHIS Terrestrial Risk Assessments

- by 2014 (U.S. Navy 2009a). In addition to flight traffic, air cargo traffic will increase to accommodate the
 increase in population and relocation activities.
- 3 Andersen AFB supports Air Mobility Command flights for military personnel and their dependents. In
- 4 2006, 29,524 flight operations were conducted at Andersen AFB (U.S. Navy 2009a). The Air Force plans
- 5 on increasing its use of the base, bringing the total number of annual airfield operations up to 68,139 by
- 6 2014. Of these airfield operations, 18,951 are expected to involve the HSC-25 Squadron's MH-60S
- 7 Knighthawk helicopters, and 732 are expected to be transient operations generated by the air wing
- 8 associated with the visiting aircraft carrier. The remainder will be local and transient operations.
- 9 Of the flight operations conducted in 2006, only 18,951 operations involved equipment based at
- 10 Andersen AFB (all helicopters) (U.S. Navy 2009a). In addition, 602 jet operations, 52 rotary wing
- 11 operations, and 78 helicopter operations were conducted with equipment associated with visiting
- 12 aircraft carrier wings. Finally, 9,841 local and transient operations were conducted. Under the proposed
- 13 actions, additional aircraft would be based at Andersen AFB by the Marine Corps. Equipment based at
- 14 Andersen AFB would be used in 23,416 operations in 2014³ (18,852 helicopter; 4,564 jet) (U.S. Navy
- 15 2009a). Under the proposed actions, 1,704 jet operations, 156 rotary wing operations, and 234
- 16 helicopter operations would be conducted in 2014⁴ using equipment associated with visiting aircraft
- 17 carrier wings. The addition of these aircraft would result in 25,510 sorties at Andersen AFB in 2014 .
- 18 Under the proposed actions, up to 59 aircraft would reside at Andersen AFB on a space-available basis
- 19 when a CVN is in port. A typical air wing might include 20 Hornet aircraft, 10 Super Hornet aircraft, five
- 20 EA-6B aircraft, four E-2C aircraft, and six SH-60 aircraft.

21 A2.4 AGRICULTURAL COMMODITIES

22 A2.4.1 Plants and Plant Products: Imports

- 23 Some of the main types of plant products imported to Guam include fruits and vegetables, cut flowers,
- and wood. Because Guam is a domestic trading partner with the rest of the United States, neither the
- 25 federal government nor Guam now systematically collects data regarding the specific amounts of
- commodity trade between the two locations. As opposed to current practices, in 2002 (and before)
- 27 GDOA personnel collected such data. Data collected during these activities illustrate both the diversity
- of plants and plant products imported into Guam and the diversity of their origins. These data are
- summarized in the list below; the values in parentheses are the weight of the imported commodity in kg
- and pounds rounded to the nearest pound. The total weight imported in 2002 was 13,148 metric tons
- 31 (28,986,463 pounds). It should be noted that these data do not include imported furniture from
- 32 Indonesia. It is worth noting that while the information presented below is interesting, it is outdated,
- 33 some locations which do export plant products to Guam such as Kosrae and Yap are not included and
- 34 some of the information is simply incorrect, for example Pohnpei does not produce alfalfa sprouts.

³ Ibid. p. A2-9.

⁴ Ibid.

- 1 Australia–oranges (9,099/20,060); live plants (306/676); onion (24,040/53,000); strawberry (503/1,109)
- 2 **China**–cut flowers (354/781); china garlic (998/2,200); china ginger (5,953/13,125)
- 3 **Chuuk**–banana hearts (38/83); banana/plantain (43,601/96,124); kava (45/99)
- 4 **CNMI**–green bean (69/152); string bean (44/97); coconut (23/50); cucumber (381/841); cut flowers
- 5 (5/11); eggplant (143/316); live plants (29/65); beef (18/40); pork (2,622/5,780); okra (11/24); chili
- 6 pepper (28/61); sweet potato (6,355/14,010); taro (6,600/14,551)
- 7 Hong Kong–garlic (39,022/86,029)
- 8 **Japan**–apple (1,284/2,830); asparagus (164/362); avocado (8/18); bamboo shoots (35/78); basil (2/5);
- 9 bean (49/109); blackberry (17/37); blueberry (20/45); bok choy (14/30); broccoli (30/66); burdock
- 10 (446/983); green cabbage (11/24); nappa cabbage (4/9); carrot (495/1,092); cherries (18/40); chervil
- 11 (5/11); chive (13/29); chrysanthemum (667/1,471); cilantro (28/62); grapefruit (4/8); kumquat (1/3);
- 12 lemon (5/12); lime (3/6); oranges (2,135/4,706); tangerine (14,553/32,084); cucumber (751/1,656); dill
- 13 (8/18); eggplant (808/1,782); endive (5/10); Belgian endive (23/50); garlic (33/72); ginger (22/48); grape
- 14 (74/163); kale (25/55); kay choy/yu cho (71/156); lemon grass (5/10); lettuce (21/46); frisse (6/13);
- 15 green lettuce (4/9); red lettuce (68/151); lily root (9/20); lotus root (20/45); mango (28/62); marjoram
- 16 (0.5/1); marsh mallow (2/4); bitter melon (10/23); cantaloupe (32/70); Crenshaw melon (3/7);
- 17 honeydew (3/7); mint (45/100); mizuna (0.5/1); mushrooms (4,334/9,554); mustard greens (34/74);
- 18 nectarine (20/44); okra (32/71); onion (726/1,601); green onion (649/1,430); leek (135/297); shallot
- 19 (34/74); oregano (0.5/1); papaya (15/32); parsley (395/870); pea pod (4/9); sugar pea (24/52); peach
- 20 (120/264); bell pepper (1,356/2,989); chili pepper, (16/35); jalapeño pepper (1/2); perilla (413/910);
- 21 plum (29/63); potato (45/100); sweet potato (183/404); pumpkin (556/1,226); radicchio (14/30); radish
- 22 sprouts (300/661); radish/daikon (5,525/12,181); rosemary (3/6); sage (1/2); seeds (5/10); spinach
- 23 (740/1,631); squash (95/210); strawberry (210/462); taro (0.5/1); tarragon (1/2); thyme (1/2); tomato
- 24 (845/1,862); turnip (123/271); watercress (18/40); yam (459/1,011); *Zanthoxylum* spp. (1/2)
- 25 **Korea**–alfalfa sprouts (4/9); apple (27,809/61,309); apricot (40/88); bean (449/989); green bean (12/26);
- 26 bean, soy (10/22); bean, sprouts (1,489/3,283); bok choy (158/349); bracken fern (24/53); burdock
- 27 (239/526); green cabbage (1,501/3,310); nappa cabbage (29,460/64,948); pechay cabbage (260/573);
- 28 red cabbage (49/108); carrot (50/110); Swiss chard (82/180); cherries (65/144); chestnut (315/694);
- chicory (239/528); Chinese bellflower (14/31); chrysanthemum (1,740/3,835); grapefruit (40/88); lemon
- 30 (25/55); orange (11,513/25,382); tangerine (37,450/82,563); collard greens (2/4); corn (61/135);
- 31 cucumber (21,281/46,916); cut flowers (3,965/8,741); dandelion green (28/62); eggplant (3,045/6,713);
- 32 gai lon (31/68); garlic (2,120/4,674); bottled garlic (83/184); wild garlic (2/4); ginger (57/126); gingko nut
- 33 (3/7); ginseng (4/9); grape (4,683/10,324); kale (2/4); kay choy/yu cho (4/9); seaweed (6/13); lettuce
- 34 (4,364/9,620); frisse (20/44); green lettuce (1,329/2,930); lolla lettuce (20/44); red lettuce
- 35 (1,383/3,050); lo bok (3/7); lotus root (78/171); marsh mallow (87/192); bitter melon (210/462);
- 36 cantaloupe (3,703/8,163); Crenshaw melon (17/37); honeydew (80/176); mugwort (35/77); mushrooms
- 37 (5,610/12,369); mustard greens (4/9); olive (16/35); onion (1,952/4,303); green onion (981/2,162); leek
- 38 (117/258); shallot (9/20); parsley (75/166); green pea (6/13); peach (3,193/7,039); pear

- 1 (44,455/98,007); bell pepper (8,523/18,790); chili pepper (1,521/3,354); jalapeño pepper (260/574);
- 2 perilla (1,028/2,267); persimmon (21,039/46,383); plum (1,335/2,943); potato (713/1,571); sweet
- 3 potato (4,023/8,870); pumpkin (5,230/11,530); pumpkin leaf (82/180); radicchio (2,096/4,620); radish
- 4 sprouts (184/405); radish/daikon (16,693/36,802); sage (5/11); sesame leaf (288/634); spinach
- 5 (7,406/16,327); squash (96/211); strawberry (111,964/246,838); taro (31/68); tomato (5,904/13,015);
- 6 turnip (2/4); processed vegetables (15/33); watercress (79/174); watermelon (14,032/30,936); yam
- 7 (20/44)
- 8 Malaysia–wood (11,693/25,780)
- 9 Netherlands-cut flowers (20,544/45,292)
- 10 **New Zealand**–apple (13,679/30,156); grapefruit (154/340); lemon (272/600); cut flowers (2,442/5,384);
- 11 green lettuce (169/372); cantaloupe (483/1,064); mushrooms (3,119/6,876); onion (141,074/311,015)
- 12 Palau–live plants (2/5)
- 13 **Philippines**–bamboo handicrafts (48/105); cut flowers (375/827); eggplant (34/75); handicrafts
- 14 (57/125); live plants (15/32); mango (180,261/1,279,256)
- 15 **Pohnpei**–alfalfa sprouts (1,711/3,772); banana/plantain (32,795/72,300); betelnut (196/433); cucumber
- 16 (49/108); cut flowers (100/220); kava (25,811/56,903); papaya (74/162); piper leaf (71/157); spinach
- 17 (3/7); taro (71/156)
- 18 **Singapore**–cut flowers (1,855/4,090)
- 19 **Taiwan**–apple (11/25); bamboo shoots (16/36); bean (15/34); carrot (88/194); celery (53/117); chive
- 20 (361/795); cut flowers (30,985/68,311); kale (27/59); live plants (406/894); mushrooms (167/368); onion
- 21 (7/16); green onion (7/15); green pea (103/227); pea pod (80/176); snow pea (36/80); sugar snap pea
- 22 (68/151); spinach (122/270); taro (2/5); processed vegetables (13/29); watercress (56/124)
- 23 **Thailand**–carrot (2/4); celery (5/10); chive (28/62); cut flowers (5,467/12,052); live plants (748/1,649);
- 24 pea pod (21/46); spinach (5/10); processed vegetables (3/7); watercress (5/10)
- 25 United States–alfalfa sprouts (886/1,953); anise (292/644); apple (575,315/1,268,353); apricot
- 26 (2,405/5,304); artichoke (1,496/3,298); arugula (2/4); asparagus (101,014/222,698); avocado
- 27 (14,036/30,945); bamboo handicrafts (70/154); banana hearts (23/50); banana/plantain
- 28 (929,204/2,048,544); basil (172/379); bay leaf (12/26); bean (2,279/5,020); green bean (4,214/9,291);
- 29 mongo/mun bean (181/400); bean sprouts (15/34); string bean (479/1,057); beet (2,092/4,611);
- 30 betelnut (412/909); blackberry (1,228/2,707); blueberry (1,510/3,328); bok choy (22,123/48,775);
- bracken fern (1/2); broccoli (310,839/685,282); Brussels sprout (383/844); green cabbage,
- 32 (581,827/1,282,708); nappa cabbage (258,750/570,446); pechay cabbage (9,392/20,706); red cabbage
- 33 (19,788/43,624); savoy cabbage (1,081/2,384); carrot (411,791/907,843); cauliflower (53,882/118,789);
- 34 celery (168,996/372,572); Swiss chard (437/964); chayote (1,404/3,095); cherimoya (136/300); cherries
- 35 (26,192/57,743); cherry (10,209/22,506); chervil (4/8); chicory (182/401); chive (88/195); Christmas

trees (23,243/51,241); chrysanthemum (14/30); cilantro (4,564/10,062); grapefruit (96,162/212,002); 1 2 kumquat (5/10); lemon (161,961/357,062); lime (12,047/26,558); orange (600,186/1,323,183); 3 tangerine (90,323/199,129); collard greens (3,054/6,733); corn (22,168/48,872); cranberry (124/274); 4 cucumber (46,675/102,901); cut flowers (34,741/76,590); date/jujube (57/126); dill (143/316); eggplant 5 (2,504/5,521); endive (1,357/2,991); Belgian endive (562/1,239); chicory endive (215/475); escarole 6 (444/979); fennel (72/159); fig (108/237); gai lon (1,163/2,565); garlic (49,841/109,880); bottled garlic 7 (299/660); wild garlic (8/18); ginger (49,479/109,082); grape (419,840/925,589); grass stolons 8 (327/720); guava (91/200); jicama (536/1,181); kale (1,104/2,435); kava (132/291); kay choy/yu cho 9 (664/1,464); kiwi (26,306/57,995); lemon grass (54/120); lettuce (27,427/60,466); butter lettuce 10 (7,845/17,295); cello lettuce (633,654/1,396,969); frisse (1,364/3,008); green lettuce (26,519/58,465); 11 lolla lettuce (134/295); red lettuce (13,015/28,694); Romaine lettuce (311,463/686,659); live plants 12 (76,907/169,550); lo bok (20,506/45,208); lotus root (23/51); lychee (105/231); mango 13 (210,986/465,145); marjoram (15/34); marsh mallow (1/2); cantaloupe (499,679/1,101,604); honeydew 14 (287,472/633,768); mice (152/336); mint (221/488); mushrooms (33,736/74,375); mustard greens 15 (842/1,857); nectarine (19,915/43,905); nuts (680/1,500); okra (247/545); onion (991,166/2,185,147); 16 green onion (129,404/285,287); leek (4,118/9,078); shallot (733/1,617); oregano (30/66); palm 17 (138/304); papaya (845/1,883); parsley (40,690/89,705); parsnip (18/40); green pea (71/156); pea pod 18 (52/115); pea shoot (7/15); snow pea (4,046/8,919); sugar snap pea (2,710/5,974); peach 19 (13,154/29,000); peanut (1,637/3,610); pear (309,135/681,527); bell pepper (287,602/634,054); chili 20 pepper (1,161/2,559); jalapeño pepper (1,088/2,399); perilla (22/49); persimmon (3,712/8,183); 21 pineapple (404,374/891,491); piper leaf (5/10); plum (33,362/73,550); pomegranate (1,384/3,052); 22 potato (1,493,325/3,292,218); sweet potato (1,872/4,128); pumello (6,953/15,329); pumpkin 23 (11,283/24,874); pumpkin leaf (1/2); quince (5/10); radicchio (2,761/6,087); radish sprouts 24 (1,828/4,029); radish/daikon (20,466/45,119); raspberry (1,524/3,360); rhubarb (47/104); rosemary 25 (147/325); rutabaga (252/555); sage (16/36); sesame leaf (4/9); spinach (17,362/38,277); squash 26 (47,062/103,755); star fruit (13/29); strawberry (57,790/127,405); taro (12,269/27,049); tarragon 27 (12/26); thyme (59/130); tomatillo husk (271/598); tomato (474,596/1,046,305); turnip (570/1,257); 28 turnip greens (345/760); processed vegetables (43,339/102,160); watercress (355/782); watermelon

- 29 (302,733/667,412); yam (9,091/20,043); yucca (472/1,041); zucchini (2,547/5,616)
- 30 **Yap**-betelnut (110,647/243,935); kava (266/587); piper leaf (3,323/7,327); taro (16/36)
- An important caveat to the data presented above is the omission of many cereal crops. Data regarding the volume and value of cereals imported from the United States to Guam are not available. However, imports of cereals from non-U.S. origins to Guam totaled more than \$3 million in 2008, with the majority
- of shipments originating from Thailand, Japan, and Taiwan (Table A2-19) (GTIS 2010).

35

Table A2-19:	Cereal	Imports to	Guam,	2006-2008
--------------	--------	------------	-------	-----------

Reporting country	U.S. dollars					
or region	2006 2007 2008					
Thailand	871,307	2,067,395	3,198,206			
Japan	3,341	2,045	14,918			
Taiwan	62	182	2,874			

India	5,533	0	0
Philippines	136,526	0	0
South Korea	0	42	0
0 0 0 0 0 0 0 0 0			

1 Source: GTIS 2010

2 In 2002, the United States was the largest source of live plants for propagation imported into Guam,

3 which totaled 76,907 kg (169,550 pounds) (see above). Hawai'i and Florida are significant sources of

4 ornamental plants. Orchids are imported primarily from Thailand and Taiwan, while most bromeliads

5 are imported from the Philippines. As shown in the list above, relatively small amounts of live plants are

6 imported from the FSM, CNMI, and Palau (Campbell 2010d). Cut flowers imported into Guam likely

7 originated from South America (Colombia and Ecuador) with some originating from Asia (USDA-APHIS-

- 8 PPQ 2010a).
- 9 Wood imports to Guam from foreign trading partners totaled more than \$3 million in 2007 (GTIS 2010).
- 10 The majority of these imports were finished products or building materials from neighboring Asian

11 nations. In 2008, trading partners within the Micronesia Region exported fruit and vegetable

12 commodities to Guam worth \$1.3 million (GTIS 2010).

13 FSM imported \$2 million to \$4 million in cereals each year from 2007 to 2009 from the United States

14 (GTIS 2010). Data for other areas within the Micronesia Region were not available.

15 Another important caveat to the list above is the lack of information regarding informal imports such as

16 the importation of taro from Palau and the FSM. These items are typically imported by family members

- 17 for home consumption or by the small scale markets that cater to the various island and Asian groups
- 18 now living on Guam. As an example, the Alii Fish Market in Dededo, Guam regularly imports Colocasia
- and Cyrtosperma taro and other Palauan food items for sale to its mainly Palauan clientele. The same
- 20 generalizations regarding food imports to the informal sector also can be made for the other
- 21 Micronesian island groups who reside on Guam. The import of taro plants and fresh taro products is

prohibited to Guam, in order to prevent the dissemination of taro diseases. Per regulations, the Alii Fish

23 Market imports taro (both Colocasia and Cyrtosperma) that has been cooked, frozen and wrapped in

24 plastic.

25 A2.4.2 Plants and Plant Products: Domestic Production and Exports

- 26 Guam produces a variety of fruit, including coconuts, melons, papaya, guavas, mangoes, mangosteens,
- 27 and nuts (FAO 2010a) (Tables A2-20 and A2-21).

Table A2-20: Non-Animal Agricultural Production on Guam, 1998-2008, by Hectare

	Number	Number of hectares harvested, by year				
Commodity	1998	2003	2008			
Bananas	10	15	15			
Coconuts	9,300	9,300	9,600			
Cucumbers and gherkins	10	15	15			
Fruit, fresh	200	300	300			
Maize	10	15	15			
Nuts	45	50	70			

Commodity	Number	Number of hectares harvested, by year					
Onions, dry	1	1 1 5					
Roots and tubers	100	100 120 170					
Sweet potatoes	4	4 6 10					
Tomatoes	5	10	15				
Vegetables, fresh	165	165 170 200					
Total	9,850	10,002	10,415				

Source: Data are estimates of FAO 2010a

	Number	Number of metric tons harvested,				
	by year					
Commodity	1998	2003	2008			
Bananas	230	345	350			
Cabbages and other Brassica	90	100	120			
Citrus	80	90	110			
Coconuts	51,875	52,000	53,200			
Cucumbers and gherkins	260	390	400			
Eggplants	20	30	35			
Fruit, fresh	1,400	2,100	2,100			
Maize	20	30	35			
Mangoes, mangosteens, guavas	50	60	70			
Nuts	114	126	180			
Onions, dry	2	2	10			
Oranges	60	70	90			
Other melons	340	350	370			
Roots and tubers	1,500	1,800	2,500			
String beans	94	95	110			
Sweet potatoes	50	75	130			
Tomatoes	60	120	160			
Vegetables, fresh	1,500	1,550	1,900			
Watermelons	2,200	2,300	2,500			
Total	59,945	61,633	64,370			

1 Table A2-21: Non-Animal Agricultural Production on Guam, 1998-2008, by Metric Ton

2

Source: Data are estimates of FAO 2010a

3

4 Of these commodities, some percentage is exported, although the majority of production is consumed

5 by the domestic market. Historically, the primary recipients of exported fruit and vegetable commodities

6 are Canada, the United Kingdom, and the Netherlands (GTIS 2010). The majority of exported vegetables

7 are legumes; Canada, Iceland, and the Netherlands are primary recipients (GTIS 2010). Wood is also

8 exported from Guam, and is sent to India and the Philippines (GTIS 2010). The primary destination for

9 Guam plant product exports is FSM (Table A2-22).

Number of			Total weight
shipments	Destination	Commodity	(pounds)
3	CNMI, Rota	Fruits and vegetables	445
10	CNMI, Rota	Live plants	142
56	CNMI, Saipan	Cut flowers	11,855
8	CNMI, Saipan	Live plants	452
1	CNMI, Saipan	Seeds	10
1	CNMI, Tinian	Cut flowers	152
1	FSM	Fruits and vegetables	8,511
1	FSM, Chuuk	Cut flowers	203
13	FSM, Chuuk	Fruits and vegetables	14,774
1	FSM, Pohnpei	Cut flowers	2
7	FSM, Pohnpei	Live plants	74
1	FSM, Yap	Cut flowers	4,983
33	FSM, Yap	Fruits and vegetables	271,799
1	Massachusetts	Chilled algae	39
77	Palau	Cut flowers	4,429
10	Palau	Fruits and vegetables	9,982
1	Palau	Live plants	12
1	Philippines	Live plants	4
1	RMI, Majuro	Fruits and vegetables	960
1	Texas	Coconut	52

 Table A2-22:
 Plant Product Exports from Guam, June 2008 to March 2010

1

Source: Data provided by GCQA

4 Coconut is the largest crop, in number of metric tons harvested in RMI (GTIS 2010); production totaled

5 27,500 metric tons (60,627,122 pounds) in 2008 (FAO 2010a). Export data for FSM and RMI were not

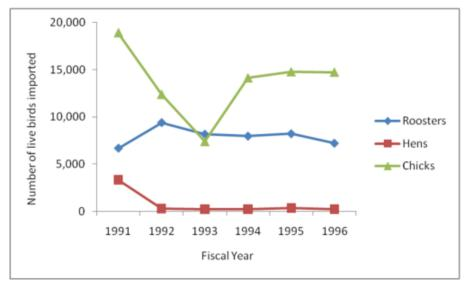
6 available.

7 A2.4.3 Animals and Animal Products: Imports

- 8 Data on livestock imports were available from the Global Trade Atlas (GTIS 2010). Guam has
- 9 experienced a decline in annual live animal imports after a peak in 2003 and 2004 totaling more than
- 10 10,000 per year. The number of animals imported dramatically declined to about 100 animals per year
- 11 between 2004 and 2007 and remains below 10 per year at present. Imported animals originated
- 12 primarily from Australia (84%) with the rest being sourced from Asia (the Philippines, South Korea,
- 13 Thailand, Japan, Indonesia, and Singapore), Canada, and Denmark. The majority of import records in the
- 14 Global Trade Atlas do not include the animal species. According to the territorial veterinarian, no
- 15 livestock have been imported to Guam over the last 5 years (Poole 2009). Additionally, according to
- 16 published reports, no cattle have been imported in the last two decades (Duguies et al. 2000). Swine
- 17 semen has been imported in the past, but no records were found to indicate recent importations (Poole
- 18 2009).
- 19 Importation of poultry breeding stock to Guam is restricted and subject to U.S. federal regulations; most
- 20 poultry breeding stock have been imported from the continental United States and Hawai'i. During fiscal
- 21 years 1991 to 1996, most of the imported birds were day-old chicks, with some roosters and few hens

- 1 (Figure A2-3). The number of bird imports declined following the imposition of restrictions on transit of
- 2 birds after the outbreak of West Nile fever in the continental United States. According to a GCQA 2002
- 3 report on animal imports, no chicks or hens were imported in 2002 (GovGuam 2002). Global Trade
- 4 Information Services reported one shipment of 14,000 live chickens from Denmark in 2003 (GTIS 2010).
- 5 No data are available from GCQA on animal importations after 2002 (Campbell 2010a). Current demand
- 6 for poultry breeding stock is partially met by GDOA, which runs an experimental farm that hatches and
- 7 raises poultry for local farmers. We were not able to identify data specific to the number of hatching
- 8 eggs and day-old chicks imported, but nearly all of these imports are from Hawai'i and the continental
 9 United States (USDA-APHIS-PPQ 1997; GovGuam 2002; DNRL 2003; Dela Cruz 2009; Poole 2009).
- 9 United States (USDA-APHIS-PPQ 1997; GovGuam 2002; DNRL 2003; Dela Cruz 2009; Poole 2009).

10 Figure A2-3: Trends in the Importation of Live Birds to Guam, FY 1991 to FY 1996



11

12

Source: USDA-APHIS-PPQ 1997

13 The GCQA 2002 report documents animal imports and indicates that on average, 9,400 roosters were 14 imported annually during the 1990s. These numbers have declined, starting shortly after the West Nile 15 fever outbreak in the continental United States. Only 12 roosters were imported to Guam in 2002 from 16 CNMI (GovGuam 2002). While more current data are not available from GCQA, there is reason to believe 17 that the trend reversed shortly after, with increasing numbers of roosters brought in and used to supply 18 a burgeoning cock fighting industry (Poole 2009). In unpublished reports, Guam Animals In Need 19 indicated that approximately 6,000 roosters were imported between 2003 and 2005; these increasing 20 numbers of rooster imports are also consistent with the increasing popularity of cock fighting on Guam 21 as discussed in a 2008 Honolulu newspaper article (Boylan 2008). However, in 2002, a federal law was 22 implemented that prohibits the interstate transit of birds used for fighting, and United Airlines recently 23 banned the air freight transportation of adult poultry (Huemer 2007), suggesting the trend will be 24 reversed once again with far fewer roosters imported.

- In the past, the annual number of pet birds imported ranged from 42 to 6,505 (FY 1991 to FY 1996)
- 26 (USDA-APHIS-PPQ 1997). These numbers drastically declined after the implementation of importation
- 27 and quarantine requirements designed to prevent the introduction of West Nile virus (WNV) from the

- 1 continental United States. Based on the last available Guam-specific animal import data, there are no
- 2 records of pet birds having been imported into Guam in 2002 (GovGuam 2002). Since GCQA took over
- 3 inspection responsibilities in 2003, animal import numbers have not been reported. However, according
- 4 to the territorial veterinarian on Guam the approximate number of pet birds coming to Guam is
- 5 currently less than a dozen per year (Poole 2009).
- 6 The number of dogs and cats imported into Guam annually is low, with estimates ranging from 10 to 100
- 7 animals a year (Poole 2009). In the GCQA 2002 animal report, 113 dogs and 29 cats were imported to
- 8 Guam in 2002 (GovGuam 2002). The majority of imports originated from the continental United States
- 9 and Australia, with a few animals imported from Japan and CNMI (USDA-APHIS-PPQ 1997).
- 10 Most food imports originate in the continental United States. In FY 2009, imports from the rest of the
- 11 United States accounted for more than 85% of meat products, 98% of egg products, and 75% of dairy
- 12 products imported into Guam. Data for imports of animal products and byproducts from foreign sources
- 13 over the period 2005 to 2009 were obtained from the Global Trade Atlas (GTIS 2010) and are
- 14 categorized by the harmonized schedule (HS) codes. The volume of foreign meat imports increased from
- 15 2005 to 2009, mostly due to a steady annual increase in the volume of imported pork over the last 5
- 16 years as shown in Table A2-24, and in Figure A2-4 and Figure A2-5.

Table A2-24: Annual Percent Volume of Foreign Meat Imports to Guam, 2005-2009

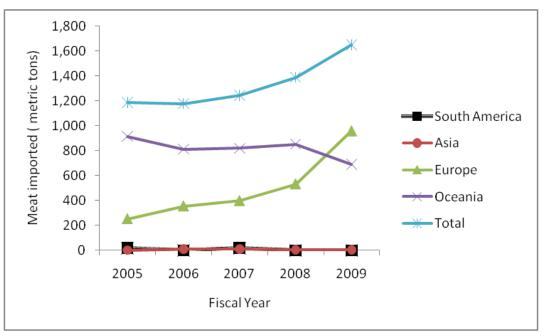
				Year			Countries or
HS							regions of
code	Commodity	2005	2006	2007	2008	2009	origin
Percen	it of total foreign mea	at imports, by w	veight ^a		1	1	1
	Bovine meat,						Australia,
0201	fresh and chilled	<1	0	<1	<1	<1	Japan
	Bovine meat,						Australia,
0202	frozen	50	39	38	36	20	New Zealand
	Bovine, edible						Australia,
	offal (also from						New
	swine, sheep,						Zealand,
0206	goats, equines)	3	2	3	2	1	Japan
	Bovine meat and						
	edible offal						
	salted, dried and						
0210	flour and meal	1	<1	<1	<1	<1	Australia
							Australia,
	Swine meat,						Denmark,
0203	fresh and chilled	11	21	26	34	53	Sweden
	Sheep and goat,						
	meat, fresh and						Australia,
0204	chilled	3	2	1	1	2	New Zealand
	Poultry, meat						
0207	and offal, edible	0	0	0	0	0	None
0208	NESOI ^b	0	<1	<1	<1	<1	Taiwan
							Philippines,
	Sausages and						Denmark,
1601	similar products	<1	<1	<1	0	0	South Korea
							Australia,
	NESOI, meat,						New
	offal or blood,						Zealand,
	prepared or						Denmark,
1602	preserved	31	35	32	27	24	Brazil
Total ir	mports (metric						
tons)		1,188,131	1,178,731	1,246,523	1,390,422	1,651,126	
ource:	Official trade data fo	or partner coun	tries exporting	to Guam; GTI	S 2010		

2 3 4

b

NESOI: Not elsewhere specified or indicated.

Figure A2-4: Foreign Meat Imports To Guam By Continent of Origin, 2005-2009





4

1

Source: Official trade data for partner countries exporting to Guam; GTIS 2010

5 Volumes of beef imports decreased from 2006 to 2009 (GTIS 2010). No foreign imports of poultry

6 products were recorded, indicating that all or nearly all poultry products were sourced from the United

7 States. Meat from goats and sheep constituted less than 5% of total meat imports and was imported

8 exclusively from Australia and New Zealand. Other edible preparations, including preserved or prepared

9 meat, blood, sausages, and similar products, represented 24% of total meat imports for 2009. Most

10 foreign-origin meat was imported from Denmark (58%), Australia (21.8%), and New Zealand (19.9%),

11 with less than 1% imported from elsewhere (the Philippines, Japan, and Taiwan) (Table A2-25). Imports

12 of beef came primarily from New Zealand and Australia (99%) and less than 1% from Japan.

1,200 Meat imported (metric tons) 1,000 Beef 800 600 Pork 400 -Goat & sheep meat 200 Other edible meat 0 products 2005 2006 2007 2008 2009 Year

4

5

6

7

8

9

Source: Official trade data for partner countries exporting to Guam; GTIS 2010 Includes: HS codes for bovine (0201, 0202, 0206, 0210), pork (0203), and sheep (0204) sources. No poultry product imports were reported for the period. Other edible meat products include HS codes 160220, 160290, and 1601.

Table A2 25: Annual Percent Volume of Foreign Meat and Other Edible Animal ProductImports To Guam By Country and Continent of Origin, 2005-2009

		Year					
Continent	Reporting country or region	2005	2006	2007	2008	2009	
Percent of t	cotal meat imports, by weight ^a						
Americas	Brazil	2	0	1	0	0	
	Total	2	0	1	0	0	
Asia	Philippines	<1	<1	<1	<1	<1	
	Japan	0	0	0	<1	<1	
	South Korea	<1	0	0	0	0	
	Taiwan	0	<1	<1	<1	<1	
	Total	<1	<1	<1	<1	<1	
Europe	Denmark	21	30	32	34	58	
	Netherlands	0	0	0	4	0	
	Total	21	30	32	38	58	
Oceania	Australia	38	39	32	33	22	
	New Zealand	39	29	36	29	20	
	Total	77	68	68	62	42	
<i>Total,</i> all co	untries (kilograms)[kg]	1,188,131	1,178,731	1,246,523	1,390,422	1,651,126	

- 10 Source: Official trade data for partner countries exporting to Guam; GTIS 2010
- 11 Volumes of imports of meat (includes HS codes for meat (160210, 160220, 160239, 160241, 160242, 160249,
- 12 160250, 160290) and other edible animal products (160100).
- 13 ^a Due to rounding, not all totals equal 100.

Non-U.S. imports of dairy products have remained relatively stable over the last 4 years, with annual
 volumes averaging approximately 1800 metric tons (Figure A2-6).

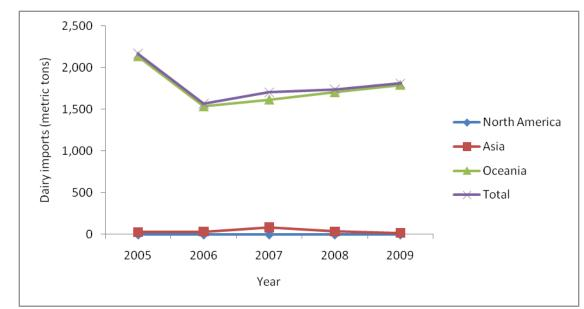


Figure A2-6: Annual Volumes Foreign Dairy Imports to Guam by Continent of Origin, 2005-2009

5

7

6 Source: Official trade data for partner countries exporting to Guam; GTIS 2010

Each year from 2005 to 2009, New Zealand and Australia supplied more than 95% by weight of all dairy
imports to Guam from foreign origins. During the same time period, 1% or less of all dairy imports were

10 from each of several other regions, including the Philippines, Japan, Taiwan, and Canada (Table A2-26).

11Table A2-26: Annual Percent Volume Dairy Imports to Guam By Country and Continent of12Origin, 2005-2009

				Year		
Continent	Reporting country or region	2005	2006	2007	2008	2009
Percent of	total dairy imports, by weight ^a					
Americas	Canada	0	0	1	<1	<1
	Total	0	0	1	<1	<1
Asia	Philippines	1	2	4	1	1
	Japan	<1	<1	<1	<1	<1
	Taiwan	<1	<1	0	0	0
	South Korea	0	0	<1	<1	<1
	Total	2	2	4	1	<2
Oceania	New Zealand	77	83	87	89	90
	Australia	21	15	9	9	9
	Total	98	98	96	98	99
Total, all co	ountries (kg)	2,167,695	1,568,790	1,703,495	1,741,506	1,812,721

13 Source: Official trade data for partner countries exporting to Guam; GTIS 2010

^a Due to rounding, not all totals equal 100.

- 1 From 2005 to 2009, 80% to 90% of dairy imports were non-sweetened and non-concentrated dairy
- 2 products; the rest were cheeses and sweetened or concentrated milk products (Table A2-27).
- 3 Sweetened and concentrated milk products and cheese represented on average 12 and 4% of imports
- 4 from Asia respectively.

с

Table A2-27: Foreign Dairy Product Imports to Guam, 2005-2009

		Year					Countries of
HS code	Commodity	2005	2006	2007	2008	2009	Origin
Percent of	foreign dairy prod	luct imports, l	by weight ^a				
0401	Milk and	62	78	82	74	88	Australia, New
	cream, not						Zealand, South
	concentrated						Korea, Philippines,
	or sweetened						Thailand
0402	Milk and	20	11	12	15	7	Australia, New
	cream,						Zealand, Japan,
	concentrated						South Korea,
	or sweetened						Philippines,
							Thailand, Canada
0406	Cheese and	18	11	7	10	6	Australia, New
	curd						Zealand, Japan,
							Philippines
Total prod	uct imports (kg)	2,167,695	1,568,790	1,703,495	1,741,506	1,812,721	

6 Source: Official trade data for partner countries exporting to Guam; GTIS 2010

^a Due to rounding, not all totals equal 100.

7 8

9 In the last 5 years, all foreign imports of egg products have come from Asia (Thailand, Japan, and

10 occasionally from Taiwan) with the volume of imported egg products oscillating between 20 and 30

11 metric tons. In 2005, almost 80% of foreign imports of egg products were from Japan (Table A2-28).

12 However, from 2007 to 2009 an increasingly large proportion of egg product imports have come from

13 Thailand (Table A2-28).

14 Table A2-28: Percent of Egg Product Imports to Guam by Country of Origin, 2005-2009

	Year							
Reporting country or region	2005	2006	2007	2008	2009			
Percent of egg product imports, by weight ^a								
Thailand	21	22	61	81	100			
Japan	79	75	31	19	0			
Taiwan	0	3	7	0	0			
Total egg product imports (kg)	35,476	31,347	21,567	31,778	22,134			

15 16 Source: Official trade data for partner countries exporting to Guam; GTIS 2010 ^a Due to rounding, not all totals equal 100. The volumes of egg product imports for years with no

reported imports are assumed to equal zero.

17 18

19 Limited veterinary services throughout Micronesia and lack of inspection for slaughter activities

20 preclude the possibility of commercial trade of locally produced animal products, including meat, eggs,

21 and milk.

1 A2.4.3.1 Animal Product Imports by the U.S. Armed Forces

- 2 The Defense Commissary Agency provides groceries to military personnel, retirees, and their
- 3 dependents (Melton 2009). All perishable food products procured by the Defense Commissary Agency,
- 4 including meat, eggs, and fresh dairy products, come into Guam from other parts of the United States.
- 5 All meat products procured by the Defense Commissary Agency require USDA certification (Melton
- 6 2009). Military food comes into the military port where it is inspected by military veterinarians prior to
- 7 distribution. These food commodities are inspected to assure the product matches the paperwork, and
- 8 for quantity and approved source. Most of the distributors are based in California.
- 9 Currently there are over 200 domestic and foreign sources of food for which the U.S. Army Veterinary
- 10 Corps must provide inspection services for the military bases on Guam (VETCOM 2009). In 2010, there
- 11 will be an increase in the number of approved foreign sources. Some of the new suppliers will be located
- 12 in Vietnam and China. Locally sourced food items are limited to some fruits and vegetables and are
- 13 provided by less than 20 local retailers or businesses. Animal products are not sourced from local
- 14 suppliers. Most suppliers of locally procured food products are located in CNMI (Saipan and Rota) (DeCA
- 15 2009; Melton 2009).
- 16 To accommodate the expected increase in the number of military personnel on Guam, the Defense
- 17 Commissary Agency expects to increase business operations to 7 days a week and increase the
- 18 quantities of imported products procured from current suppliers (Melton 2009). It is important to note
- 19 that the Defense Commissary Agency does not resupply the Carrier Group, which is expected to harbor
- in Guam for up to 120 days each year. However, the commissary would be available to military
- 21 personnel disembarking from these ships.

22 A2.4.3.2 Animal Byproducts

- 23 The value of hide and skin imports to Guam has increased significantly during the last decade, with most
- products coming from Europe and Asia (Table A2-29). The highest import value was recorded in 2003
- 25 from Colombia. All imports were of treated products. The importation of leather and treated hides,
- 26 skins, and capes is permitted without restriction (Poole 2009, 9 CFR § 95).
- 27

		Value (USD) of imports, by year							
Continent	Country	1997	1999	2003	2006	2007	2008		
Asia	Thailand	0	0	0	0	0	315		
	Indonesia	0	622	0	0	0	0		
Europe	France	0	0	0	2,281	2,562	0		
	Italy	0	0	0	0	0	5,975		
	United Kingdom	0	0	0	0	4,496	0		
America	Colombia	0	0	101,015	0	0	0		
Oceania	Australia	704	0	0	0	0	0		
Total		704	622	101,015	2,281	7,058	6,290		

Table A2-29: Value (USD) Foreign Imports of Raw Hides, Skins, and Leathersto Guam, 1997-2008

3 Source: Official trade data for partner countries exporting to Guam; GTIS 2010

Data restricted to the years for which importations were recorded; HS codes for the commodities included in
this list are 4113 (leather of other animals, no hair); 4114 (chamois leather, patent, laminated, and metallized
leather); 4106 (goat or kidskin leather, no hair); 4107 (leather of bovine/equine, no hair). HTSTUS, chapter 41:
raw hides, skins, and leather.

8

9 Most commercial pet food and livestock feed sold in Guam is produced in the United States and is a

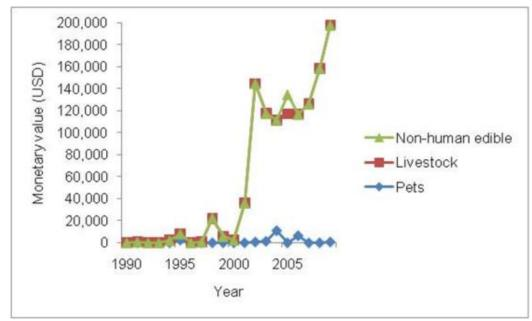
10 domestic import (Poole 2009). Only a small portion is imported from foreign sources. In Figure A2-7, we

11 present the amounts, in U.S. dollars, of animal feed and intermediary products imported to Guam for

12 the last two decades.

13 14

Figure A2-7: Annual Value of Imported Animal Feed and Intermediary Products to Guam, 1990-2009



15

16 Source: Global Trade Atlas (GTIS 2010)

17 Most foreign imports of pet food and animal feed during the last 5 years were preparations for animals

18 other than dogs and cats. Commercial food for dogs and cats and animal products unfit for human

- 1 consumption represent less than 0.1% of the total volume of foreign feed imports from 2000 to 2009,
- 2 with the exception of 2005 where they accounted for approximately 15%. Foreign imports of dog and
- 3 cat food started in 2002, but dropped after 2005, reflecting a preference for U.S.-produced feed. Taiwan
- 4 was the main foreign source for dog and cat food, with one importation each from the Philippines
- 5 (2003) and Australia (2004).

6 A2.4.4 Animals and Animal Products: Domestic Production and Exports

- 7 The livestock inventory for Guam was obtained from the U.S. Census of Agriculture (2007) (USDA NASS
- 8 2009a). Over the last decade, both the number of farms and the total number of livestock have
- 9 declined. The biggest declines have been in the pig and goat populations with reductions of 70% and
- 10 30%, respectively. Cattle and carabaos (water buffalo) are less important as production animals and
- 11 their populations have always been relatively small (Table A2-30). Swine are the most important
- 12 production animal for Guam, with around 600 domestic pigs on the island.

13

Table A2-30: Guam Livestock Inventory, 1998-2007

							Percen	t change
Livestock	1998		2	2002		2007		to 2007
	Farms	Animals	Farms	Animals	Farms	Animals	Farms	Animals
Carabaos	4	60	8	97	4	12	0	-80
Cattle	18	(D) ^a	12	154	13	112	-28	N/A ^b
Dairy	1	(D)	2	(D)	1	(D)	0	N/A
Non-dairy	18	150	12	134	13	110	-28	-27
Hogs and pigs	75	2,287	34	675	22	635	-71	-72
Goats	19	179	6	81	10	124	-47	-31
Horses	1	(D)	1	(D)	2	(D)	100	N/A

14 Source: 2007 Census of Agriculture, 1998 Census of Agriculture

^a (D): data withheld to avoid disclosing data for individual farms.

^b N/A indicates data withheld and thus unavailable for calculation.

16 17

15

18 Semi-feral and feral pigs are distributed island-wide with greater numbers found in the secondary

19 limestone forests of the north and ravine forest of the south (Conry 1988a). The estimated feral pig

20 density in Northwest Field on Andersen AFB was 110 pigs/square kilometer (km²) in 1987 (0.44

21 pigs/acre) (Conry 1988a), and had not significantly changed by the late 1990s (Lujan and Wiles 1997).

Approximately 300 wild carabaos inhabit Guam (U.S. Navy 2009f). To control the carabao population,

the Navy, in cooperation with the U.S. Geological Survey and the Wildlife Defense Fund, has in the past

used a contraceptive drug and supported an adoption program, and the Navy culled 126 animals (U.S.

25 Navy 2009f). Other wildlife species include the Philippine deer. Recent surveys estimate deer density

26 15.3 deer/km² at the Naval Magazine and around the Andersen munitions storage area, respectively

- 27 (Brooke 2009).
- 28 In the Micronesia Region, most poultry farming consists of small commercial or backyard operations
- 29 (Duguies et al. 2000). Guam limits residents to no more than 20 birds in residential areas (GCA 2010c).
- 30 Chickens comprise the largest poultry population on Guam (Table A2-31). Most poultry for human
- consumption is imported from the continental United States (Jimenez et al. 2009). Small flocks of feral

chickens are commonly seen on Guam. The number of feral chickens is high, although there are no 1

2 precise estimates of population size (USDA-APHIS WS 2009).

	1998 2002		002	2007		Percent change, 1998 to 2007		
Poultry	Farms	Animals	Farms	Animals	Farms	Animals	Farms	Animals
Chicken hens,								
4 months old or older	42	11,540	26	1,046	8	182	-81	-98
Chickens,								
less than 4 months old	28	2,002	17	1,657	6	272	-79	-86
Roosters and pullets	32	805	17	271	6	79	-81	-90
Fighting roosters	20	445	11	224	2	(D) ^a	-90	N/A ^b
Ducks	25	2,021	11	450	2	(D)	-92	N/A
Pigeons	10	459	1	(D)	1	(D)	-90	N/A
Other poultry	6	252	-	_	-	-	N/A	N/A
Total	163	17,524	83	3,648	25	533	-85	-97

Table A2-31: Numbers of Poultry and Poultry Farms in Guam, 1998-2007

4 Source: 1998 Census of Agriculture, USDA-NASS 2009a

5 Note that data referred to as 1998 data were for the 12-month period of July 1, 1997, through June 20, 1998. 6

(D): data withheld to avoid disclosing data for individual farms. Data indicated by dashes were not reported.

b N/A indicates data withheld and thus unavailable for calculation.

7 8

3

9 No published reports exist on the number of pet bird owners or pet birds on Guam. Based on American

- 10 Veterinary Medical Association estimates for areas of similar size, there may be approximately 4,000 pet
- 11 birds on Guam (AVMA 2007). We could not find estimates for the number of pet dogs and cats on
- 12 Guam, nor could we find estimates of the current size of the stray population. The number of stray dogs
- and cats on Guam was last estimated in 1967 as between 20,000 and 60,000 (Glosser and Yarnell 1970). 13

14 The numbers of livestock and poultry in CNMI in 1998 to 2007 were larger than those in Guam. They are

- summarized in Table A2-32 and Table A2-33. 15
- 16

Table A2-32: Numbers of Livestock and Livestock Farms in CNMI, 1998-2007

	1998		2	2002		007	Percent change, 1998 to 2007		
Livestock	Farms	Animals	Farms	Animals	Farms	Animals	Farms	Animals	
Cattle	29	1,789	55	1,319	63	1,395	117	-22	
Dairy	3	14	_ ^a	-	7	83	133	493	
Non-dairy	28	1,775	55	1,319	62	1,312	121	-26	
Hogs and pigs	24	831	61	2,242	62	1,483	158	78	
Goats	10	249	15	198	19	276	90	11	
Horses	1	(D) ^b	2	(D)	1	(D)	0	N/A ^c	

17 Source: 1998 Census of Agriculture, USDA-NASS 2009a

18 Note that data referred to as 1998 data were for the 12-month period of July 1, 1997, through June 20, 1998.

19 Data for dairy were unavailable for the year 2002.

b 20 (D): data withheld to avoid disclosing data for individual farms.

С 21 N/A indicates data withheld and thus unavailable for calculation.

	1998		2002		2007		Percent change, 1998 to 2007	
Poultry	Farms	Animals	Farms	Animals	Farms	Animals	Farms	Animals
Chicken hens,								
4 months old or older	14	29,409	68	7,027	41	6,381	193	-78
Chickens,								
less than 4 months old	8	4,885	52	4,463	46	3,319	475	-32
Roosters and pullets	5	228	57	884	41	951	720	317
Fighting roosters	6	60	41	898	26	1,025	333	1,608
Ducks	4	460	12	186	10	351	150	-24
Pigeons	4	251	17	711	9	343	125	37
Other poultry	_ ^a	-	5	21	3	20	N/A ^b	N/A
Total	41	35,293	252	14,190	176	12,390	329	-65

Table A2-33: Number of Poultry and Poultry Farms in CNMI, 1998-2007

2 Source: 1998 Census of Agriculture, USDA-NASS 2009b

3 Note that data referred to as 1998 data were for the 12-month period of July 1, 1997, through June 20, 1998.

4 ^a Data for other poultry were not available in the 1998 census.

^b N/A: data were not available for 1998 and thus not available for calculation of the percent change for the period 1998 to 2007.

6 7

5

8 A2.5 CONSTRUCTION

9 A2.5.1 Equipment

10 Equipment in excess of what is currently available will be needed on Guam to complete construction of

11 new military facilities, civilian infrastructure, and port improvement and expansion. Approximately 50

12 logistics elements (bulldozers, trucks, and forklifts, for example) will be transported to Guam to support

relocation and post-relocation activities (U.S. Navy 2009h) A range of equipment will be imported for

14 commercial port improvements (Table A2-34); some of this equipment is currently available and some

15 will be moved onto Guam.

16

Table A2-34: Equipment Needed for the Commercial Port Improvements

Туре	Quantity
Container quay cranes	4
Top picks	5
Yard tractors	22
Yard chassis	50
Side picks (empties)	6
Break bulk ship cranes	2
Mafi trailers	8
Forklifts, 30 ton	1
Forklifts, 10 ton	1
Forklifts, 7.5 ton	2
Forklifts, 5 ton	6
Source: PB International 2008	

17 18

19 Grading equipment, trucks, cranes, and specialty hopper trucks used to move cement will likely be

20 imported to accomplish land clearing and construction goals (U.S. Navy 2009h). Specifically, equipment

- 1 will be needed for clearing, grading, grubbing, and demolition of existing road pavement, earthwork,
- 2 and landscaping (U.S. Navy 2009f). In addition to equipment used for clearing land, equipment will also
- 3 be needed for building construction.

4 A2.5.2 Housing

- 5 Housing demand estimates we consider here represent an approximation of the number of housing
- 6 units required for the Guam civilian population (U.S. Navy 2009h) under the proposed action. We
- 7 assume temporary foreign construction workers will live in the dormitory housing provided by
- 8 contractors and active-duty military personnel will be housed on base or on ships (U.S. Navy 2009i).
- 9 The forecast housing demand for the relocation is large. One source suggests that housing demand will
- significantly increase during the relocation, to 11,893 units by 2014, and decrease to 3,205 units after
- 11 construction ceases in 2017 (U.S. Navy 2009i). At an earlier date, Guam was thought to have available
- 12 housing (approximately 2,800 units) to offset some of this anticipated housing demand, which was
- 13 thought to be sufficient for private-sector housing needs during 2010 (U.S. Navy 2009i). If additional
- 14 housing is developed, large quantities of excess housing may be realized when the construction phase is
- 15 completed (U.S. Navy 2009i).
- 16 For much of the construction for the proposed relocation, foundations, walls, and roofs would be
- 17 primarily made from concrete (U.S. Navy 2009h). Concrete batch plants may be established on large
- 18 construction sites for cast-in-place construction, although precast facilities at additional sites may also
- 19 be utilized (U.S. Navy 2009h). Some wall construction may use concrete masonry units, which would be
- 20 produced at an offsite facility and subsequently moved to the construction sites (U.S. Navy 2009h). For
- 21 family housing (presumably military), one source suggests that the military may favor the use of precast
- 22 concrete panels that will be transported to Guam as needed for new housing units (PB International
- 23 2008).

24 A2.5.3 Apra Harbor

- 25 Approximately 1.1 million cubic yards of dredged material will need to be removed from Apra Harbor to
- accommodate military vessels (U.S. Navy 2009h). As part of the overall construction process for the
- harbor, some fill could be mixed with stone that could be used to support the shoreline and the wharf
- piles (U.S. Navy 2009h). In addition, the Port Authority of Guam recently proposed filling several acres of
- 29 currently submerged land to provide space for port expansion (U.S. Navy 2009b). Should this expansion
- 30 project be conducted, the U.S. Navy has a memorandum of agreement with the Port Authority of Guam
- to provide fill from proposed dredging projects, dependent on material suitability and logistics (U.S.
- 32 Navy 2009h). Nonetheless, due to concerns over the potential of liability from this material, the
- 33 preferred use of dredged material has been proposed to have it be stored on DoD lands (U.S. Navy
- 34 2009d).

35 A2.6 MAIL

- 36 The U.S. Postal Service (USPS) provides public mail service to the Micronesia Region. Mail sent between
- 37 the United States, Guam, CNMI, RMI, Palau, and FSM is considered domestic (USPS 2009).

- 1 Approximately 95% of Guam's incoming mail is domestic (Berthoud 2009) originating from Hawai'i and
- 2 the mainland United States (Ericksen 2010). Several private shipping companies also operate in the
- 3 Micronesia Region. These companies consider mail traveling between the United States and the
- 4 Micronesia Region to be international mail.
- 5 Guam's main post office, located in Barrigada, is the service hub for USPS mail in the Micronesia Region.
- 6 Surface mail and airmail destined for the Micronesia Region are sorted at this facility for Guam, CNMI,
- 7 RMI, Palau, and FSM. The majority of international mail destined for Guam arrives from Japan and the
- 8 Philippines. All domestic mail from the mainland United States and most international mail destined for
- 9 the Micronesia Region is processed in Honolulu, Hawai'i, before being sent to Guam (Ericksen 2010).
- 10 Military personnel stationed in Guam receive mail through one of the four USPS post office branches
- 11 that are located within military installations (Law-Byerly 2010a). Military mail is sent to Army Post Office
- 12 (APO) or Fleet Post Office (FPO) addresses through the USPS distribution network and through the
- 13 Military Postal Service Agency (MPSA) 2010).
- 14 In 2008, approximately 1,104 metric tons (2,433,903 pounds) and 4,111 metric tons (9,063,204 pounds)
- of mail were sent from and received in Guam, respectively (BSP 2009a). Approximately 20,000 to 30,000
- 16 packages arrive in Guam each week, and the majority of parcels are addressed to businesses in Guam
- 17 (Ericksen 2010). The USPS does not keep records of mail volumes for any of the other locations in the
- 18 Micronesia Region (USPS 2010a), but these locations likely receive and send much smaller volumes of
- 19 mail. For example, RMI received 0.238 metric tons (525 pounds) of mail during the 2008 fiscal year
- 20 (Marshall Islands Journal 2008). The APO/FPO addresses in Okinawa currently receive about 1,587.5
- 21 metric tons (3,499,838 pounds) of mail total per year from the United States and Japan (Berthoud 2009).
- 22 Mail volumes on Guam are expected to greatly increase as a result of the military relocation; an
- additional 18,000 packages per week, or 900,000 packages per year, may be delivered to the Naval Base
- 24 alone (Ericksen 2010).

25 A2.7 REGULATED GARBAGE AND SOLID WASTE

- 26 To protect against the introduction of exotic animal and plant pests and diseases, importation of
- 27 garbage from all foreign countries except Canada into the United States is prohibited. Movement of
- 28 garbage from Hawai'i, Puerto Rico, American Samoa, CNMI, FSM, Guam, the U.S. Virgin Islands, RMI, and
- 29 Palau to any other state is prohibited with few exceptions. As discussed below, the term "garbage"
- 30 refers to all waste material that is derived in whole or in part from fruits, vegetables, meats, or other
- plant or animal (including poultry) material, and other refuse that has been associated with any such
- 32 material. The term "agricultural waste" refers to byproducts generated by the rearing of animals and the
- production and harvest of crops or trees. Animal waste, a large component of agricultural waste,
- 34 includes waste (feed waste, bedding and litter, and feedlot and paddock runoff, for example) from
- livestock, dairy, and other animal-related agricultural and farming practices (9 CFR § 94).
- 36 Garbage is regulated if it is on or removed from a conveyance that has been in any port outside the
- 37 United States and Canada within the previous 2 years. Garbage generated during international or

- 1 interstate transit including food scraps, table refuse, galley refuse, food wrappers or packaging
- 2 materials, and other waste material from stores, food preparation areas, passengers' or crews' quarters,
- 3 or dining rooms, is regulated; this also includes meals and other food that were available for
- 4 consumption by passengers and crew on an aircraft but were not consumed (9 CFR § 94).
- 5 All regulated garbage must be contained in tight, covered, leak-proof receptacles during storage on
- 6 board a conveyance while in the territorial waters, or while otherwise within the territory of the United
- 7 States. Per Presidential Proclamation 5928 (1988), territorial seas extend 12 nautical miles offshore,
- 8 while the Submerged Lands Act places state property boundaries 3 miles offshore for most states. Given
- 9 the unique relationship between the United States, Guam, and countries within the Micronesia Region,
- 10 alternate interpretation of these different boundaries may occur. If unloaded, regulated garbage must
- 11 be moved under the direction of an inspector to an approved facility for incineration, sterilization, or
- 12 grinding into an approved sewage system. Any person or entity engaged in the business of handling or
- disposing of regulated garbage must first enter into a compliance agreement with APHIS unless the
- regulated garbage is handled under the direct supervision of an APHIS inspector (9 CFR § 94).
- 15 Garbage management practices can affect the likelihood that pests in waste will escape into the
- 16 environment, or that the waste will serve as a source of disease transmission (Novak 1995; Gale 2004;
- 17 Auclair et al. 2005; Gould and Huamán Maldonado 2006; McCullough et al. 2007; Wichuk and
- 18 McCartney 2007; Graiver et al. 2009; Jacobson et al. 2009). Garbage management options at sea include
- disposal at sea, incineration, shredding, compaction, and storage for disposal on land (Nawadra et al.
- 20 2002). Within the Micronesia Region, port demand for waste reception facilities is highest in Guam
- 21 (Nawadra et al. 2002). Most of this demand is accounted for by domestic inter-island passenger and
- 22 cargo vessels, tourist boats, and commercial fishing boats. Waste, including regulated garbage, from
- 23 large merchant vessels is generally not accepted in Guam, and the commercial port generally does not
- 24 accept waste from international vessels. At the commercial port, commercial marinas, and fisheries
- wharves in Guam, waste is collected by private waste collection companies under compliance
- agreements with APHIS and is subject to Port Authority and government policies and regulations. In
- 27 general in the Micronesia Region, waste from international vessels that contains food waste is treated as
- 28 quarantine garbage. In Guam, regulated garbage and rejected cargo seized from international vessels
- 29 are incinerated.
- 30 Solid waste generated on land can be broadly categorized as municipal, commercial, or industrial.
- 31 Detailed, reliable data regarding the composition of each of these waste streams in the Micronesia
- Region, and waste generation rates for each stream, are not available. However, domestic solid waste
- 33 generated on Pacific islands, including islands of the Micronesia Region, has been estimated to include
- 34 large proportions of packaging waste, food waste, and garden waste (WHO 1996). Municipal,
- 35 commercial, and industrial waste in Guam is disposed of at Ordot Dump, an unlined, uncapped landfill
- that is scheduled to be closed in 2011 (GSWRIC 2010). A new landfill is under construction. The civilian
- 37 solid waste management system includes waste collection services, three waste transfer stations, and
- two hardfills for disposal of demolition debris (U.S. Navy 2010a). Household food waste is fed to pigs

- 1 and chickens, or used as fertilizer (Nawadra et al. 2002). Quarantine and hospital waste is incinerated
- 2 (Nawadra et al. 2002).
- 3 DoD waste is disposed of at the Navy Sanitary Landfill located on the Navy base, or at the landfill located
- 4 at Andersen AFB (U.S. Navy 2010a). At both of these landfills, waste is buried daily. Wood, such as
- 5 crates, and other green waste at the Andersen AFB landfill is shredded; the shredded waste is used for
- 6 landscaping on and off base. Waste from Navy ships berthed at Apra Harbor is disposed of at the Navy
- 7 Sanitary Landfill.
- 8 The U.S. Navy is responsible for all waste reception and disposal at the naval port. Commercial garbage
- 9 skips are used for waste reception, and the naval facility has its own landfill for all garbage. All items
- 10 must be disposed of in accordance with U.S. federal laws (7 CFR § 330.400). Garbage is separated for
- 11 recycling at the ports and all items for recycling are stored separately at the military landfill site (located
- 12 on the base) and, in general, are shipped off island on military vessels. Oil, metals, plastics, batteries,
- 13 and paper wastes are recycled. Toxic wastes are stored while awaiting removal from the island.

1 A3 PLANT PESTS

- 2 This section of Micronesian Biosecurity Plan—Methods and Strategies to Manage Invasive Species
- 3 Impacts to Agriculture, Natural Resources, and Human Health and Safety Project—was prepared by
- 4 APHIS-PPQ, Center for Plant Health Science and Technology; APHIS Policy and Program Development,
- 5 Environmental and Risk Analysis Services; and North Carolina State University. The suggested citation for
- 6 this section is: Meissner, H., R. Ahern, T. Culliney, A. Lemay, A. Hiser, L. Kohl, O. Lenahan, A. Suazo, and
- 7 Y. Takeuchi. 2010. Plant pests. In Terrestrial plant and animal health risks associated with the U.S.
- 8 military relocation in the Micronesia Region. United States Department of Agriculture, Animal and Plant
- 9 Health Inspection Service. Washington, D.C.

10 A3.1 SUMMARY

- 11 Our objective was to evaluate the risk of exotic plant pest introduction into the Micronesia Region as a
- 12 result of the planned military relocation on Guam, identify safeguarding gaps, and provide suggestions
- 13 for improved safeguarding. We evaluated pest risk based on pathways of introduction. The pathways
- discussed are: people; containers, conveyances, and equipment; wood packaging material (WPM);
- 15 construction materials; plant propagative material; mail; agricultural commodity imports; and garbage.
- 16 Our evaluation is qualitative. Due to an overall lack of quantitative data, we did not consider it
- 17 scientifically justifiable to rate risk, even in semi-quantitative terms (e.g., by assigning "high", "medium",
- and "low" ratings). Such ratings are only meaningful when they are clearly defined and assigned with
- 19 legitimate confidence. If these conditions cannot be met, such ratings are likely to mislead the reader
- 20 and promote poor decision-making.
- 21 We do not expect the military relocation to lead to a fundamental change in the types of pests
- introduced into the Micronesia Region. Similar types of pests to those that currently enter the Region
- 23 could potentialy be introduced more frequently and may thus establish sooner than they would have
- 24 otherwise.

25 A3.2 INTRODUCTION

- 26 The introduction of exotic plant pests can have enormous economic and ecological consequences. Exotic
- 27 plant pests may destroy crops, change landscapes, and drive native species to extinction. Not only
- agricultural production but also forestry, tourism, and even local climate can be impacted by exotic
- 29 species. Most exotic species introductions have been facilitated by humans, either inadvertently or
- deliberately (Baker 1986b; Mack et al. 2000; Ruiz et al. 2000; Mack and Lonsdale 2001; Naylor et al.
- 31 2001; Reichard and White 2001; Fuller 2003; Kraus 2003).
- 32 Agriculture is not a particularly large economic sector in Guam or the rest of the Micronesia Region, but
- many subsistence farmers rely on crop production and various plant species have great cultural value.
- 34 Most notable among these plants are coconut, numerous varieties of banana, taro, papaya, avocado,
- breadfruit, and mango. The introduction of pests affecting any of these plant species may have a serious
- impact on the people and the culture of the Region.

- 1 Guam has undergone extensive development, particularly over the last 60 years. Numerous exotic
- 2 species have been introduced over the years and have taken their toll on Guam's native fauna and flora.
- 3 The rest of the Micronesia Region, however, possesses a more intact natural environment, with
- 4 numerous indigenous plant and animal species existing on many of the islands. Guam serves as a
- 5 gateway to the Micronesia Region, and any exotic species introduced into Guam may from there reach
- 6 other parts of the Region.
- 7 The objective of this section was to assess the risk of exotic plant pest introductions into the Micronesia
- 8 Region associated with the planned military relocation on Guam. In the context of this section, we
- 9 define plant pests as all terrestrial invertebrates, plant pathogens, and weeds that affect plants of
- 10 economic, ecological, or cultural significance. Thus, plant pests include arthropods, mollusks,
- 11 nematodes, fungi, viruses, viroids, bacteria, phytoplasmas, and weeds.

12 Approach

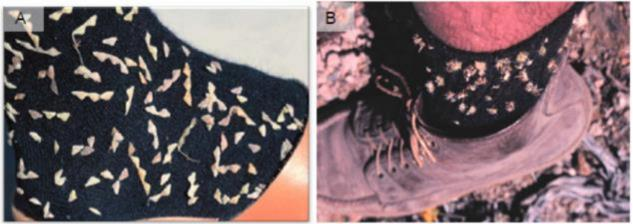
- 13 This is a qualitative risk assessment, organized by pathways of introduction through which plant pests
- 14 may enter the Micronesia Region. While it was not feasible to address every possible pathway, we
- discuss those of likely importance, as identified through expert solicitation and preliminary literature
- 16 research. The pathways discussed are movement of people; containers, conveyances, and equipment;
- 17 WPM; construction materials; plant propagative material; mail; agricultural commodity imports; and
- 18 garbage. Soil contamination (on containers, vehicles, etc.), while a very important and common means
- 19 of spreading plant pests, was not considered an independent pathway, but was instead discussed in the
- 20 context of the other pathways. For each of these pathways, we describe pest risk in general terms and
- 21 then evaluate the additional pest risk created as a direct or indirect result of the military relocation
- 22 (both during and after the relocation activities).
- 23 For the evaluation of pest risk, we used information from a variety of sources, including published
- 24 scientific literature, public and government-internal databases, expert interviews, and our personal
- 25 observations during site visits to the Micronesia Region. In general, relevant data were scarce, especially
- 26 data specific to the Micronesia Region and data suitable for quantitative analysis. Because of this lack of
- 27 information, we did not consider it meaningful to formally employ a quantitative or semi-quantitative
- 28 rating system to categorize any components of pest risk (likelihood of introduction, likelihood of
- 29 establishment, severity of impact).
- 30 Based on our assessment of pest risk and biosecurity challenges associated with each pathway, we offer
- a list of suggested safeguarding measures. The purpose of these suggestions is not to provide detailed
- 32 operational guidance but, rather, to contribute insights as a basis for developing a comprehensive
- 33 biosecurity plan.
- 34 Due to the large number of plant pests potentially threatening the Micronesia Region, it was not feasible
- to discuss each individual pest in detail. Instead, we present an annotated list of potential pest threats
- 36 (Section A7). While we identified the most obvious potential invaders, it is important to note that the
- 37 universe of plant pests that may enter the Micronesia Region is largely unknown.

1 A3.3 RISK ASSESSMENT

2 A3.3.1 Pathway: People

- 3 The likelihood of pest introduction increases with the number of visitors to a location (Lonsdale 1999).
- 4 People may spread plant pests by unknowingly carrying pests on themselves, their clothing, or their
- 5 shoes; by inadvertently transporting pests on objects such as household items, handicrafts, or
- 6 agricultural products; or by moving pests deliberately. A large number of people will enter the
- 7 Micronesia Region as a result of the proposed military relocation (Figure A3-1), increasing the frequency
- 8 of plant pest introductions. Specifically, DoD estimates that the number of people on Guam from off-
- 9 island will increase eight-fold to almost 80,000 by 2014. While some of these people will leave again
- 10 after the relocation phase, an estimated 33,000 will remain on the island permanently (Table A3-1).
- 11 Because the majority of these people will be military and their dependents, there will be a turnover of
- 12 people approximately every 2 years. This turnover has a potential multiplying effect on pest pressure.
- 13 Plant pathogens are easily transported on clothing and boots (Wellings et al. 1987; Cushman and
- 14 Meentemeyer 2008), where they can remain viable for several months (Norman and Strandberg 1997).
- 15 Young et al. (2007) reported a large number of fungi and bacteria in soil on air passengers' shoes. Soil on
- 16 shoes can facilitate the spread of nematodes (Boag 1985), mollusks (Cowie 2001), and weeds (DiTomaso
- 17 2000; Wichmann et al. 2009). Many plant seeds are adapted to adhere to the fur of animals (Bullock and
- 18 Primack 1977); these adaptations also facilitate adherence to clothing (Vibrans 1999) (Figure A3-1).
- 19 Whinam et al. (2005) list 981 propagules (seeds and fruits) and five moss shoots representing 90 plant
- 20 species from 15 families that were transported to overseas locations on the clothing and equipment of
- 21 44 Australian expeditioners; clothing and outdoor items with Velcro[®] fasteners were identified as the
- highest risk items. Mount and Pickering (2009) also found seeds adhering to uncovered socks, boots,
- and laces. Some of the most aggressive introduced grasses on Guam, *Cenchrus echinatus, C. browneri*,
- 24 Paspalum conjugatum, and Triumfetta semitriloba (Space and Falanruw 1999; Motooka et al. 2003), are
- thought to have spread throughout Guam and CNMI on military personnel' clothing during World War II
- 26 (Fosberg 1960).

Figure A3-1: Weed Seeds Found on Airline Passengers Entering Hawai'i from New Zealand (A, B)



Photos courtesy of USDA-APHIS-PPQ

6 Military training exercises, as well as popular outdoor activities like hiking and bicycling, facilitate pest

- spread by bringing people into close contact with the natural environment. Military training exercises
 are of special concern as they often cause movement of relatively large numbers of people over
- 9 extensive areas, involve frequent changes of location, and extend over relatively long time periods. In
- 10 addition, military exercises tend to create large areas of disturbed land, which may facilitate the
- 11 establishment of introduced species. Studies of disturbed military training sites have shown that exotic
- 12 plant species can rapidly colonize these areas (Lozon and MacIsaac 1997; Hirst et al. 2003; Leis et al.
- 13 2005; Yager et al. 2009). Space et al. (2000) list 69 species of invasive plants that are present on Guam
- 14 but not on Tinian. Tinian is the main site for planned military exercises, and propagules of these plants
- 15 could potentially be carried there by military personnel.
- 16 People often transport plant pests or plant materials deliberately, although usually without being aware
- 17 of the potential biological consequences of their actions. For example, seeds, plants, and flower bulbs
- 18 are frequently intercepted in airline passenger baggage (Liebhold et al. 2006; McCullough et al. 2006;
- 19 USDA-APHIS-PPQ 2010a). These items may themselves be pests (if they are invasive plants), or they may
- 20 be infested with pests. Table A3-1 lists quarantine pests intercepted from the baggage of commercial
- airline passengers traveling to Hawai'i from Japan, South Korea, and the Philippines, among the main
- origins of visitors to Guam and CNMI. Table A3-2 lists interceptions from the baggage of airline
- 23 passengers traveling to Hawai'i from within the Micronesia Region (USDA-APHIS-PPQ 2010a),
- 24 demonstrating the possibility of pest introductions to Hawai'i from Micronesia. Among the intercepted
- 25 pests were organisms that would almost certainly have severe negative impacts if introduced into the
- 26 Micronesia Region, such as certain ants and fruit flies. Agricultural materials have also been found in the
- 27 duffle bags of military personnel traveling to Guam (Jimenez et al. 2009).

Origin	Plant inspected	Plant part	Associated pest	Pest type
Japan	Brassica species	leaves	Thysanoptera, species of	thrips
Japan	Citrus sp.	fruit	Aonidiella sp.	scale insect
Japan	Citrus reticulata	fruit	Unaspis yanonensis	scale insect
Japan	Diospyros kaki	fruit	Aphididae, species of	aphid
Japan	Diospyros kaki	fruit	Tetranychus sp.	mite
Japan	Diospyros kaki	fruit	Pyralidae, species of	moth
Japan	Diospyros kaki	fruit	Aleyrodidae, species of	whitefly
Japan	Diospyros kaki	fruit	Pseudococcidae, species of	scale insect
Japan	Spinacia oleracea	leaves	Coleoptera, species of	beetle
Japan	Pyrus pyrifolia	fruit	Pseudococcidae, species of	scale insect
Japan	Spinacia oleracea	leaves	Thysanoptera, species of	thrips
Japan	Zea mays		Thrips sp.	thrips
Philippines	Adenium sp.	propagative material	Coccidae, species of	scale insect
Philippines	Allium sativum	bulb	Acari, species of	mite
Philippines	Allium sativum	bulb	Frankliniella sp.	thrips
Philippines	brooms	dried leaves	Phoma sp.	fungus
Philippines	brooms	dried leaves	Pestalotiopsis sp.	fungus
Philippines	Citrus maxima	fruit	Unaspis sp.	scale insect
Philippines	Citrus reticulata	fruit	Diaspididae, species of	scale insect
Philippines	Euphorbia sp.	propagative material	Phlaeothripidae, species of	thrips
Philippines	Euphorbia sp.	propagative material	Prostigmata, species of	mite
Philippines	Euphorbia sp.	propagative material	Cicadellidae, species of	leafhopper
Philippines	Ipomoea aquatica	seed	Ipomoea aquatica	weed
Philippines	Ipomoea batatas	tuber	Curculionidae, species of	weevil
Philippines	Lansium domesticum	fruit	Thysanoptera, species of	thrips
Philippines	Lansium domesticum	fruit	Pseudococcidae, species of	scale insect
Philippines	Lansium domesticum	fruit	Diptera, species of	fly
Philippines	Lansium domesticum	fruit	Heteroptera, species of	insect
Philippines	Lansium domesticum	fruit	Phomopsis sp.	fungus
Philippines	Lansium domesticum	fruit	Bostrichidae, species of	beetle
Philippines	Mangifera indica	fruit	Diaspididae, species of	scale insect
Philippines	Manilkara zapota	fruit	Diaspididae, species of	scale insect
Philippines	Momordica charantia	fruit	Bactrocera cucurbitae	fruit fly
Philippines	Momordica cochinchinensis	fruit	Tephritidae, species of	fruit fly
Philippines	Musa acuminata	fruit	Dysmicoccus sp.	scale insect
Philippines	Nephelium sp.		Formicidae, species of	ant
Philippines	Pachyrhizus erosus	leaves	Formicidae, species of	ant
Philippines	Pandanus sp.	leaves	Pseudococcidae, species of	scale insect
Philippines	Pandanus sp.	leaves	Thysanoptera, species of	thrips
Philippines	Pandanus sp.	leaves	Formicidae, species of	ant
Philippines	Psidium guajava	fruit	Tephritidae, species of	fruit fly

Table A3-1:Pest Interceptions From Airline Passenger Baggage of Visitors Traveling FromJapan, South Korea, and the Philippines to Honolulu, Hawai'i in 2009

Appendix A: APHIS Terrestrial Risk Assessments

1

Origin	Plant inspected	Plant part	Associated pest	Pest type
Philippines	Solanum melongena	fruit	Frankliniella sp.	thrips
South Korea	Artemisia sp.	leaves	Thrips sp.	thrips
South Korea	Artemisia sp.	leaves	Diptera, species of	fly
South Korea	Castanea sativa	seeds	Cydia sp.	moth
South Korea	Castanea sativa	seeds	Curculio sp.	weevil

Source: USDA-APHIS-PPQ 2010a

Table A3-2: Pest Interceptions From Airline Passenger Baggage of Visitors Traveling From
 Within the Micronesia Region to Honolulu, Hawai'i in 2009

Origin	Plant inspected	Plant part	Associated pest	Pest type
Guam	Areca catechu	fruit	Frankliniella sp.	thrips
Guam	Areca catechu	fruit	Formicidae, species of	ant
Guam	Citrus aurantifolia	fruit	Diaspididae, species of	scale insect
CNMI	Areca catechu	fruit	Pseudococcidae, species of	scale insect
CNMI	Capsicum sp.	fruit	Thysanoptera, species of	thrips
CNMI	Capsicum sp.	fruit	Diptera, species of	fly
FSM	Anthurium sp.	propagative material	Vinsonia stellifera	scale insect
FSM	Areca catechu	fruit	Aphididae, species of	aphid
FSM	Areca catechu	fruit	Pseudococcidae, species of	scale insect
FSM	Areca catechu	fruit	Formicidae, species of	ant
FSM	Areca catechu	fruit	Frankliniella sp.	thrips
FSM	Areca catechu	fruit	Diaspididae, species of	scale insect
FSM	Areca catechu	fruit	Fiorinia sp.	scale insect
FSM	Areca catechu	fruit	<i>Pinnaspis</i> sp.	scale insect
FSM	Cananga odorata	flower	Pseudococcidae, species of	scale insect
FSM	Cananga odorata	flower	Formicidae, species of	ant
FSM	Cananga odorata	flower	Heteroptera, species of	insect
FSM	Capsicum sp.	fruit	Thysanoptera, species of	thrips
FSM	Capsicum sp.	fruit	Diptera, species of	fly
FSM	Citrus sp.	fruit	Diaspididae, species of	scale insect
FSM	Citrus sp.	fruit	Lepidosaphes sp.	scale insect
FSM	Citrus sp.	fruit	<i>Pinnaspis</i> sp.	scale insect
FSM	Cocos nucifera	leaves	<i>Phyllosticta</i> sp.	fungus
FSM	<i>lxora</i> sp.		Phlaeothripidae, species of	thrips
FSM	<i>lxora</i> sp.		Aphididae, species of	aphid
FSM	<i>Plumeria</i> sp.		<i>Thrips</i> sp.	thrips
FSM	Piper betle	leaves	Pseudococcidae, species of	scale insect
FSM	Piper betle	leaves	Formicidae, species of	ant
FSM	<i>Tabernaemontana</i> sp.		Thysanoptera, species of	thrips
FSM	Unidentified plant	leaves	Thysanoptera, species of	thrips
FSM	Unidentified plant	flower	Pseudococcidae, species of	scale insect
RMI	Citrus sp.	fruit	Diaspididae, species of	scale insect
RMI	Cocos nucifera	fruit	Diaspididae, species of	scale insect
RMI	Pandanus sp.	propagative material	Tineidae, species of	moth
RMI	Unidentified plant	leaves	Thysanoptera, species of	thrips
Palau	Areca catechu	fruit	Thysanoptera, species of	thrips

Origin	Plant inspected	Plant part	Associated pest	Pest type
Palau	Piper betle	leaves	Lepidoptera, species of	moth/butterfly
Palau	Unidentified plant	leaves	Thripidae, species of	thrips
			Thysanoptera, species of	thrips

Source: USDA-APHIS-PPQ 2010a

3 People moving to new areas often bring plants with them to provide a sense of familiarity and home.

4 Plants and other organisms may also be brought along to maintain a customary diet (McNeely 2001). In

5 countries such as Japan and the Philippines, insects are commonly reared as pets (Kabuto 1997; Endo

6 1998) and may be very valuable. For example, four live giant rhinoceros beetles, Trypoxylus dichotomus

7 (Coleoptera: Scarabaeidae) intercepted in Portland, Oregon, in passenger baggage from Japan (Figure

8 A3-2) were valued at about U.S.\$2,500 each (Nelson 2010).

9 Figure A3-2: Live Giant Rhinoceros Beetles, Trypoxylus dichotomus (Coleoptera: 10

Scarabaeidae) Intercepted in Portland, Oregon, in Passenger Baggage from Japan



11 12 13

Source: Customs and Border Protection

14 Personal effects that will be brought to Guam by the military and the civilian workforce may be

- 15 contaminated with pests or pest-containing soil, especially items that have been stored or used
- 16 outdoors, for example barbeque grills, outdoor furniture, bicycles, boats, cars, trailers, motorcycles,
- 17 outdoor play sets, or yard decorations (USDA-APHIS 2007a). In addition, wooden objects such as
- 18 outdoor furniture can harbor wood-boring pests (Mauldin 1984; Brown et al. 2004), which easily escape
- 19 detection and cannot be removed by standard sanitation procedures, such as power washing.
- 20 Handicrafts such as baskets, floor mats, figurines, and hats, made from natural materials (e.g., coconut
- 21 and Pandanus fibers or local woods) may be infested with pests. Wood-boring pests have been found in
- 22 decorative wood carvings (Haugen and Lede 2001), and the red palm mite, Raoiella indica (Acari:
- 23 Tenuipalpidae), was brought from the Dominican Republic to Florida on palm frond hats purchased by
- 24 cruise ship passengers (Apgar 2007; Welbourn 2009). Hats are of particular concern because people may
- 25 wear them during their travels and thus may spread plant pests between locations.

- 1 The proposed military relocation in Guam will move an estimated 11,000 permanent military personnel
- 2 along with 10,000 dependents to Guam by 2014 (U.S. Navy 2009h) . These people will arrive on Guam
- 3 with their baggage and household items, including outdoor equipment and vehicles (cars, motorbikes,
- etc.). Up to 8,164 kg (18,000 pounds) of household items are allowed per person (DoD 2010b). The
- 5 associated potential for introducing pests is significant. Standard practice in military relocations is to
- 6 allow military personnel to complete their assignment in their current location, and then have their
- 7 replacement report to the new duty station (Fiedler 2010). This means there will not be a mass
- 8 movement of military personnel from Okinawa to Guam; rather, most military personnel to be stationed
- 9 on Guam will move there from the United States (including Hawai'i). Therefore, any pests brought along
- 10 in the baggage or personal effects of arriving military personnel will more likely originate in the United
- 11 States than in Japan or other foreign countries.
- 12 DoD currently relies on individual military personnel to clean and inspect their own clothing and
- personal property in order to prevent the introduction of plant pests (U.S. Navy 2009j; DoD 2010f;
- 14 Houston 2010). While military personnel receive some information about the risks of moving plant pests
- 15 into Guam and around the Micronesia Region, this information may not be sufficient. For example,
- 16 military personnel do not generally receive training in pest detection, and thus may not know how to
- 17 search for pests, nor to recognize pests if found. A DoD guide for military personnel relocating to Guam
- 18 does not make any mention of plant pests (DoD 2010b). In addition, no oversight, compliance checks, or
- 19 quality control processes seem to exist to ensure that military personnel are following guidelines and
- 20 that procedures are effective in removing pests (Meissner et al. 2010).
- 21 GCQA inspects some portion of civilian and military passenger baggage for prohibited items, including
- agricultural items; however, opening and searching every bag is not feasible, and functional x-ray
- 23 machines are not always available to screen passenger baggage (Meissner et al. 2010). In addition, as for
- similar agencies elsewhere, drugs and weapons take priority over agricultural threats for GCQA.
- 25 **Expected impact of military relocation**. Apart from the additional military personnel stationed on
- 26 Guam, military exercises will lead to movement of military personnel within the Micronesia Region and a
- temporary influx of foreign and U.S. Armed Forces for joint operations. Approximately 200 to 400
- 28 Marines are expected to train for 1 week at a time, 12 times per year on the island of Tinian (CNMI) (U.S.
- Navy 2009g). In addition, the Japan Self Defense Forces plan to send 500 to 3,000 military personnel to
- train on Guam, Tinian, and Pagan for 1 to 4 weeks, one to six times per year (U.S. Navy 2009c). While
- 31 USDA-APHIS has in the past set up cleaning operations on Tinian for military equipment returning to
- 32 Guam, no comparable phytosanitary efforts have been carried out for equipment moving from Guam to
- 33 Tinian or other locations within the Micronesia Region.
- 34 In addition to military personnel arriving on Guam, approximately 20,000 temporary workers are
- expected to enter Guam for employment in construction (U.S. Navy 2009h), and approximately 17,000
- 36 workers will be hired for jobs in other fields such as healthcare (GMANews.TV 2009; U.S. Navy 2009h).
- 37 More than 20,000 dependents are expected to accompany these workers. The majority of the workers
- will likely come from the Philippines, with smaller percentages coming from other Asian countries, from
- elsewhere in the United States, and from within the Micronesia Region (U.S. Navy 2009h).

- 1 While these people are unlikely to bring large amounts of personal belongings, there are few safeguards
- 2 in place to ensure that what they do bring is free of pests. An overall elevated demand for specialty
- 3 ethnic items has the potential to increase the amount of plants and plant pests smuggled into the
- 4 Micronesia Region. Additionally, some of the temporary workers moving to Guam from within the
- 5 Micronesia Region may travel home regularly to visit family and friends, potentially facilitating the
- 6 spread of plant pests throughout the Micronesia Region. No processes are in place for educating
- 7 incoming workers about biosecurity and the potential impacts of introducing plant pests (Martinez
- 8 2010).
- 9 The effects the military relocation will have on tourism are unknown. Currently, Guam receives more
- 10 than a million tourists annually, mainly families and young couples from Japan. While the majority of the
- 11 temporary workforce on Guam would not be very likely to engage in tourist activities outside of Guam, a
- 12 small part of the workforce may travel around the Micronesia Region or visit Hawai'i on the way to the
- 13 U.S. mainland. In addition, military personnel stationed on Guam may be visited by friends and family
- 14 who would not otherwise travel to Micronesia. At the same time, it is possible that an increased military
- 15 presence on Guam may make Guam less attractive to its traditional visitors.

16 A3.3.2 Pathway: Conveyances, Containers, and Equipment

- 17 Many types of organisms can be inadvertently transported as contaminating pests on or in conveyances
- 18 (aircraft, maritime vessels, personal vehicles) and shipping containers, as well as on equipment and
- 19 machinery. Plant pests may get onto or into a conveyance, container, or piece of equipment either
- 20 accidentally (e.g., weed seeds blown in by the wind) or because they are attracted by certain conditions.
- 21 For example, flying insects may be attracted by lights during nighttime loading (Caton et al. 2006; Fowler
- et al. 2008), and arthropods or mollusks may find shelter on or in cargo containers. In addition, pests
- that were originally associated with an agricultural commodity may be left behind in a container or
- 24 conveyance after unloading. Conveyances and containers tend to be relatively unmitigated and
- 25 unregulated as pathways for plant pests, in part because they are notoriously difficult to inspect and to
- 26 clean. Guam is the major hub for cargo and passengers entering and leaving the Micronesia Region.
- 27 Most cargo arrives from the U.S. mainland and Hawai'i, China, Korea, and Japan.

28 A3.3.2.1 Pests on Aircraft

29 Live pests have been intercepted in aircraft cabins and cargo holds (Evans et al. 1963; Rainwater 1963; 30 Russell et al. 1984; Goh et al. 1985). Aircraft cargo holds may be cooled to accommodate perishable 31 cargo, such as fruits, vegetables, and live plants, but these temperatures are not lethal to most plant 32 pests. Russell (1987) reported very high survival rates of mosquitoes, *Culex quinquefasciatus* (Diptera: 33 Culicidae); house flies, Musca domestica (Diptera: Muscidae); and flour beetles, Tribolium confusum 34 (Coleoptera: Tenebrionidae) in unpressurized wheel bays of a Boeing 747B at altitudes greater than 35 10,500 meters. Caton (2003) reported an average of two flights daily arriving in Miami from Central and 36 South America with quarantine pests in their cargo holds, estimating that one pest species per year may 37 become established in Florida as a result of this pathway. A large proportion of the interceptions were 38 species attracted to light. Dobbs and Brodel (2004) estimated that pest contamination occurs in about 39 10% of cargo aircraft arriving at Miami International Airport (MIA), Florida; this percentage accounts for

- 1 live pests found in aircraft cockpits, galleys, compartments, and the surfaces of cargo. Between 2006
- 2 and 2009, U.S. Customs and Border Protection (CBP) officers intercepted almost 1,500 live insects from
- 3 82 taxonomic families from aircraft cargo stores, quarters, or holds, demonstrating the large variety of
- 4 pests that are associated with this pathway (USDA-APHIS-PPQ 2010a).

5 A3.3.2.2 Pests on Maritime Vessels

- 6 Ships are not usually inspected for pest organisms; thus, most pest organisms present on ships remain
- 7 undetected. Nevertheless, close to 1,000 live plant pests, mostly insects, were intercepted from ships at
- 8 U.S. ports of entry between 2006 and 2009 (USDA-APHIS-PPQ 2010a). We do not know how many ship 9 inspections were carried out during this time, nor how they were performed. In July of 2010, a ship
- 9 inspections were carried out during this time, nor how they were performed. In July of 2010, a ship
 10 arriving in Guam from Korea with cargo supporting the military relocation was found to be infested with
- 11 thousands of exotic spiders belonging to at least two different species (University of Guam ANRP 2010).
- 12 While data regarding the prevalence of plant pests on maritime vessels are very limited, several
- 13 characteristics of maritime vessels make it likely that they play a role in spreading plant pests: maritime
- vessels often move or anchor close to shore, allowing an exchange between ship and land of flying
- 15 insects and organisms blown in the wind; maritime vessels may be loaded with huge amounts of diverse
- 16 cargo, presenting ample opportunity for plant pests to enter or leave the ship; movement of crew and
- passengers between vessel and land provides a pathway for pests; and, because of the immense size
- 18 and complex shape of maritime vessels, pests are very difficult or impossible to detect.

19 A3.3.2.3 Pests on Shipping Containers

- 20 Like conveyances, shipping containers may harbor plant pests. The type of shipping container used
- depends on the mode of transportation. Standard 20- and 40-foot metal containers (Figure A3-3) are
- used in maritime shipping and have a long documented history of carrying pests. Air cargo containers
- can be specialized to fit a particular type of aircraft and are typically smaller (Figure A3-4); however,
- 24 some aircraft can accommodate standard 20- or 40-foot containers.

25 Figure A3-3: Shipping Containers Stored at Maritime Ports in Kosrae (A, B) and in Palau (C)



- 27 Containers stored on bare ground and weeds growing close by increase the chance of contamination
- 28 with plant pests.



- 2 3
- 4 In a survey of the exterior sides (not the top or bottom) of maritime containers arriving in New Zealand,
- 5 soil was the main external contaminant and was found on about 4% of loaded and 1% of empty
- 6 containers (Border Management Group 2003). Gadgil et al. (2000) also inspected the exterior of
- 7 maritime containers arriving in New Zealand. The amount of contaminating soil found was low (10 to 50
- 8 grams [0.3 to 2 ounces]) in 63%, medium (50 to 500 grams [2 to 18 ounces]) in 29%, and large (greater
- 9 than 500 grams [18 ounces]) in 8% of all contaminated containers. Fungi of taxa containing plant
- 10 pathogens were isolated from 83%, and nematodes were isolated from 81% of the soil samples. Foliage
- and woody material were also common contaminants. Overall, quarantinable contaminants
- 12 (contaminants containing plant pests, plant parasitic nematodes, or fungi of genera that contain plant
- pathogens) were found on 23% of the containers. Containers from the Pacific Islands had one of the
- 14 highest contamination rates (47.5%); containers from Korea, Taiwan, and Japan had a contamination
- 15 rate of 13.7%. The authors concluded that the nature and frequency of contaminants on shipping
- 16 containers represents a pest risk to New Zealand.
- 17 Contamination of the interior (soil, seeds, live arthropods, plant material) was found in approximately
- 18 21% of loaded and 18% of empty sea cargo containers; live insects were present in 15% of loaded and
- 19 7% of empty containers (Border Management Group 2003). In another study, plant pathogenic bacteria
- 20 were isolated from soil on sea cargo containers entering New Zealand (Godfrey and Marshall 2002).
- In contrast to sea cargo containers, only about 1% of air cargo containers arriving in New Zealand were
 contaminated on the outside. However, 24% of these containers had contaminants on the inside, mostly
- 22 Containinated on the outside. However, 2470 of these containers had containinants on the inside, mostly
- fresh plant materials such as leaves and twigs. Potentially quarantinable organisms (live fungi belonging to genera that include plant pathogens, or live insects) were found in 13% of the containers. The
- 25 detection of fresh plant material containing pests, coupled with the fact that newly introduced pests
- have been found in close vicinity to airport sheds, led the authors to conclude that air cargo containers
- 27 may provide a pathway by which exotic organisms can become established (Gadgil et al. 2002).
- 28 Between 2006 and 2009, insects belonging to 14 families, mollusks belonging to three families, and
- 29 weeds belonging to two families were intercepted on or in cargo containers entering the United States.
- 30 The refrigeration units on temperature-controlled containers are frequently contaminated with weed

- 1 seeds. For example, seeds of cogongrass, *Imperata cylindrica* (Poaeceae), an introduced invasive
- 2 throughout much of the Micronesia Region, have been intercepted on the refrigeration components of
- 3 containers entering the United States (CBP 2010a). Terrestrial mollusks are frequently intercepted on
- 4 civilian and military cargo containers worldwide (Cofrancesco Jr. et al. 2007) (Figure A3-5).



Figure A3-5: Snails on a Maritime Container

Source: David Robinson

5

6 7

8

9 The Argentine ant, *Linepithema humile* (Hymenoptera: Formicidae), was brought to Hawai'i on military

10 equipment (Krushelnycky 2009), and species of Solenopsis and Linepithema have been intercepted at

11 U.S. ports of entry on maritime vessels (USDA-APHIS-PPQ 2010a). These and other ant species are an

12 important concern to the Micronesia Region, as they quickly colonize new areas, causing significant

ecological, human health, and economic impacts (Sherley and Lowe 2000; PIAG 2004).

14 A3.3.2.4 Pests on Equipment, Machinery, and Personal Vehicles

15 Weed seeds, insects, mollusks, and soil frequently become attached to equipment and vehicles in the

16 course of military operations, and are difficult to remove (Moerkerk 2006). Between 2006 and 2009,

17 pests belonging to the insect families Cerambycidae, Cochlicellidae, Lymantriidae, Miridae,

18 Pentatomidae, and Scarabaeidae; the mollusk family Hygromiidae; and the plant families Poaceae and

- 19 Asteraceae were intercepted at U.S. ports of entry on equipment and vehicles. Cogongrass is believed to
- 20 have been introduced into the Micronesia Region on heavy equipment (Hawley et al. 2006), and the
- Argentine ant, Linepithema humile, was introduced into Hawai'i with military equipment (ISSG 2010).
- 22 Vehicles and equipment imported into New Zealand were found to be contaminated with soil containing
- viable plant pathogenic fungi and nematodes (Biosecurity New Zealand 2007); of used vehicles
- 24 inspected, almost half were found to be contaminated with soil, some of it containing intact plant
- 25 material. In another study, soil 132 kilograms (kg) (291 pounds) was removed from wheels, tracks, body
- work, and attachments of four construction vehicles, and an estimated 40,000 seeds were found in that
- soil, in addition to bacteria, fungi, and intact plants (Hughes et al. 2010). The spread of the plant
- 28 pathogen *Phytophthora lateralis* (Oomycetes: Pythiales) in Oregon has been linked to vehicular
- 29 movement, including equipment used in logging activities (Jules et al. 2002). Ecologically disturbed sites,

- 1 such as those caused by military and construction activities, tend to provide good establishment
- 2 opportunities for pests, and especially weeds (Hobbs and Huenneke 1992).

3 A3.3.2.5 Safeguards

- 4 Per a compliance agreement with USDA, GCQA has the authority to inspect any incoming containers,
- 5 equipment, and conveyances for pests. However, some disagreement exists about naval ships, and it is
- 6 not clear whether GCQA officers (rather than only federal officers) will be permitted by the DoD to
- 7 conduct inspections (U.S. Navy 2009k). Regardless, thorough inspection for pests on containers and
- 8 conveyances very rarely occurs. This is due to the logistical difficulty and the time intensiveness of such
- 9 inspections and is consistent with the situation at most other U.S. ports of entry.
- 10 In addition, because of limited space at the maritime port in Guam, inspection of incoming sea cargo
- 10 does not take place at the port itself, but at various off-site locations (Meissner et al. 2010). It is unclear
- 12 if these off-site locations are sufficiently equipped to prevent the escape of pests (Jimenez et al. 2009). It
- 13 is also unknown what safeguards, if any, are in place to prevent the escape of pests during transit
- 14 between port and off-site locations. While Guam's commercial air and maritime ports have sealed
- 15 surfaces, reducing the likelihood that containers become contaminated with soil and other pests, off-
- 16 site locations and other ports in the Region may not.
- 17 DoD protocols require equipment and machinery to be cleaned prior to entry (AFPMB 2008; DoD 2009b)
- 18 (Figure A3-6). DoD protocols also instruct Marines to clean their own personal vehicles and equipment
- 19 (such as bikes and lawnmowers) before moving them into Guam (DoD 2010b, c). However, DoD does
- 20 not seem to have a functioning quality control program in place on Hawai'i and Micronesia installations
- 21 to ensure compliance with and effectiveness of these protocols, and no records of pests or
- 22 contaminations detected are available (Meissner et al. 2010). It also appears there may be differences in
- 23 the interpretation and application of DoD guidelines, as pointed out in a study on the transfer of exotic
- 24 species on U.S. Armed Forces equipment from U.S. bases in foreign countries to the United States,
- 25 which found that not all military bases cleaned outgoing material and equipment or inspected and
- 26 cleaned incoming material and equipment (Cofrancesco Jr. et al. 2007)

Figure A3-6 Marines Decontaminating Military Equipment Returning from Kuwait at a Special Quarantine Decontamination site in Guam



3 4 5

1 2

Source: USDA-APHIS-PPQ

6 A3.3.2.6 Expected Impact of Military Relocation.

7 Given that the number of pest interceptions is positively correlated with traffic volumes (Liebhold et al.

8 2006), expected increases in the number of incoming airplanes, maritime vessels, cargo containers,

9 military and construction equipment, and personal vehicles and equipment will lead to more frequent

10 exotic pest introductions.

11 In 2009, close to 100,000 containers were processed at Guam's maritime port; during the peak year of 12 the military relocation, the number of arriving containers is expected to be twice that number (see Table 13 A2-14 and Table A2-16) (PB International 2008). If approximately one quarter of arriving sea cargo 14 containers are contaminated with pest organisms (based on Gadgil et al. 2000; Border Management 15 Group 2003), we estimate that between 2010 and 2025, one quarter of a million contaminated sea 16 cargo containers will arrive in Guam as a direct or indirect result of the military relocation (Table A3-3). 17 The proportion of containers accounted for by the military sector is expected to increase from currently 18 15% to 50% during the peak of the military relocation, and to remain at between 30% and 40% after the 19 relocation (PB International 2008). Data regarding container traffic at other maritime ports in the 20 Micronesia Region were unavailable.

- 21 The number of air cargo containers entering Guam's international airport will rise to accommodate the
- projected annual 7% increase (in metric tons) of air cargo from 2008 to 2023 (Tagawa and Torres 2007).
- 23 While we do not know the exact numerical increases in airplanes, maritime vessels, equipment, and
- vehicles entering Guam and the Micronesia Region as a result of the military relocation, there is little
- 25 doubt that the increases will be considerable.

	1 1					[]
			Contaminated containers by type		Contaminated	
						containers due to
		Contaminated				military
Year	Containers	Containers ^a	Transshipment ^b	DoD	Non-DoD	relocation ^c
2010	129,000	30,186	2,760	8,970	17,940	8,019
2011	149,000	34,866	2,530	13,340	18,400	12,699
2012	172,000	40,248	2,530	17.940	19,090	18,081
2013	178,000	41,652	2,530	18,630	19,780	19,485
2014	182,000	42,588	2,530	19,550	19,780	20,421
2015	190,000	44,460	2,530	20,470	20,700	22,293
2016	180,000	42,120	2,530	17,480	21,390	19,953
2017	152,000	35,568	2,530	10,580	21,850	13,401
2018	146,000	34,164	2,760	8,740	22,080	11,997
2019	148,000	34,632	2,760	8,740	98,000	12,465
2020	150,000	35,100	2,760	8,740	23,000	12,933
2021	151,000	35,334	2,760	8,740	23,230	13,167
2022	153,000	35,802	2,760	8,740	23,690	13,635
2023	155,000	36,270	2,760	8,740	24,150	14,103
2024	157,000	36,738	2,760	8,740	24,610	14,571
2025	158,000	36,972	2,760	8,740	24,840	14,805

1Table A3-3:Estimated Number of Sea Cargo Containers and of Sea Cargo Containers With2Contamination (Pests, Pathogens, Soil, Weeds) entering Guam⁵

7

8

9

10

^a Estimated based on a 0.23 container contamination rate (Gadgil et al. 2000).

^b Transshipped containers enter a country only to be loaded onto a different vessel and then shipped to a different country.

^c Calculated by subtracting the number of containers in 2009 from the forecast number and multiplying by the contamination rate (0.23). The 2009 container traffic volume is assumed to represent what the traffic volume would have been in Guam if there was no military relocation; thus, increases in container traffic are assumed to be due to the military relocation and do not take into account regular growth in trade. Source: PB International 2008. Contaminated container values are based solely on historical contamination rates and do not consider change in inpectiopn protocols, personel, or technology.

11 12

13 A3.3.3 Pathway: Wood Packaging Material

14 WPM such as pallets, crates, and dunnage is widely used for shipping a large variety of cargo, including

15 military cargo. WPM is a known pathway for exotic species introductions (Pasek 2000; Allen and Humble

16 2002). In addition to wood-boring pests found inside WPM, a broad range of plant pests are routinely

17 detected as contaminants on WPM, including arthropods, nematodes, mollusks, weed seeds, and fungi

18 (Gu et al. 2006; USDA-APHIS-PPQ 2010a).

19 WPM is a circulating product, routinely reused, reconditioned, and reimported (Bush et al. 1997); thus,

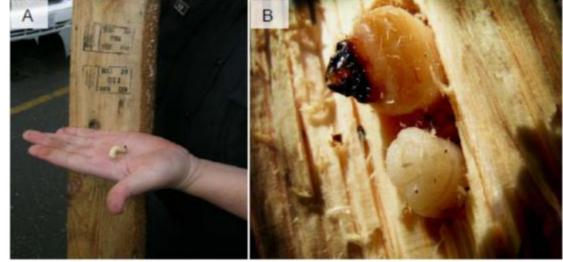
20 the origin of WPM often differs from the origin of the commodity with which it is being moved. To

- 21 reduce the pest risk associated with WPM worldwide, the International Plant Protection Convention
- 22 (IPPC) developed the International Standards for Phytosanitary Measures (ISPM) No. 15, "Guidelines for
- 23 Regulating Wood Packaging Material in International Trade" (IPPC 2009), which prescribes either

⁵ Ibid.

- 1 fumigation or heat treatment according to specific treatment schedules for all WPM entering a country.
- 2 Treated WPM must display a specified ISPM No. 15 stamp in a visible location to facilitate compliance
- 3 checks at ports of entry. There is no requirement to repeat the treatment each time the WPM is re-
- 4 used. The United States began enforcement of regulations in accordance with ISPM No. 15 on July 5,
- 5 2006 (USDA-APHIS-PPQ 2006). However, even though ISPM No. 15 stipulates that the wood used for the
- 6 WPM be debarked , U.S. regulations do not require debarking for WPM entering the United States
- 7 (USDA-APHIS 2007b).
- 8 U.S. regulations apply to WPM imported from foreign origins into Guam, FSM, CNMI, and American
- 9 Samoa, in addition to the 50 U.S. States, Puerto Rico, and the U.S. Virgin Islands. However, movement of
- 10 WPM between the above-mentioned states and territories is considered domestic and is thus not
- subject to these regulations (USDA-APHIS 2007b). Because the majority of cargo entering Guam is from
- domestic locations (GovGuam 1995; 1999; 2000; 2002), this represents a potentially significant gap in
- 13 safeguarding. Palau and RMI are not following ISPM No. 15. In Palau, WPM is "subject to inspection and
- 14 treatment as prescribed, re-shipment or destruction at the expense of the importer or agent"; in
- addition, packing materials that have been previously used for the transport of plant or animal materials
- 16 are not allowed to enter (Palau BAMR 1999). It is not known to what degree these regulations are
- 17 enforced or even can be enforced (ALSC 2010).
- 18 Beyond what is imposed by U.S. regulations, DoD stipulates that all new WPM under DoD contracts or
- 19 otherwise acquired by DoD must meet ISPM No. 15 requirements for shipments both inside and outside
- 20 of the United States (DSCC 2008). In addition, companies providing WPM to DoD are required to comply
- 21 with a quality control program administered by the American Lumber Standard Committee, Inc.,
- 22 through an agreement with APHIS (ALSC 2010). The purpose of this program is to ensure proper
- 23 treatment application and record keeping through audits and oversight.
- 24 While this is a laudable policy, DoD has large amounts of stores inside and outside of the United States
- 25 packaged on or in old WPM not compliant with ISPM No. 15. We do not know if this WPM will be moved
- to Guam and other parts of the Micronesia Region; we also do not know if and how this WPM is
- 27 inspected by DoD. Regardless, a certain percentage of WPM–both military and commercial shipments–
- will always bypass existing regulations and guidelines. While we do not know how large this percentage
- 29 is, random inspections carried out by USDA revealed that approximately 1% of the WPM accompanying
- 30 maritime shipments and approximately 5% of the WPM in air shipments arrived without the required
- 31 ISPM No.15 stamp (Meissner et al. 2009).
- 32 It is generally assumed that WPM marked with the ISPM No. 15 stamp is compliant with ISPM No. 15
- requirements. However, treatments may be applied incorrectly or treatment stamps may be used
- 34 fraudulently. For example, in 2008, CBP found live wood borers in the ISPM No. 15-stamped WPM
- accompanying 14 separate shipments from a single shipper and concluded that the shipper was using
- the stamp fraudulently (CBP 2008) (Figure A3-7).

1Figure A3-7:ISPM No. 15-stamped WPM with live cerambycid larvae (A) and Monochamus2sp. detected in dunnage (B)



3 4

Source: Photo A courtesy of CBP. Photo B courtesy of M. Hitchcox

- 5 There is general agreement that non-compliant WPM carries a considerable pest risk. For example, in a
- 6 USDA pest risk assessment, Pasek (2000) rated 19 insects and fungi known to be associated with WPM
- 7 and assigned a high pest risk potential to 17 of them. A New Zealand Ministry of Agriculture and
- 8 Forestry review of sea containers prior to the implementation of ISPM No.15 found that of 5,000
- 9 containers with WPM, about 30% contained WPM infested with pests (Border Management Group
- 2003). Before China implemented regulations according to ISPM No. 15, a survey focusing on
 nematodes, conducted between 2000 and 2005, found that batches of WPM imported into China f
- nematodes, conducted between 2000 and 2005, found that batches of WPM imported into China from
 Japan, the United States, Korea, and the European Union exhibited infestation with various species of
- nematodes of 21, 17, 24, and 17%, respectively; 6% of batches were infested with species of
- 14 Bursaphelenchus (Nematoda: Aphelenchoididae)—serious plant pests known for their longevity in dead
- 15 wood (Gu et al. 2006). Finally, Allen and Humble (2002) examined dunnage entering Canada from
- 16 Norway and recovered over 2,500 adult insects representing more than 40 species of bark beetles,
- 17 wood borers and their associated parasitoids, predators and scavengers, blue-stain fungi, and
- 18 nematodes from 29 log bolts. These studies underscore the significant pest risk associated with non-
- 19 compliant WPM that may enter Guam.
- 20 In addition to the pest risk presented by non-compliant WPM, live pests are also found on a regular
- 21 basis on WPM bearing the ISPM No. 15 stamp. Subsequent to implementing ISPM No.15, the Australian
- 22 Quarantine and Inspection Service sampled close to 20,000 pieces of WPM and found about 0.5%
- infested with live, wood-boring insects and 0.5% had fungi and/or mold (Biosecurity Australia 2006). A
- survey carried out at several U.S. ports of entry concluded that 0.1% of all WPM marked with the ISPM
- 25 No.15 stamp was infested with live wood-boring insects (Haack 2006). Apart from the possibility of
- 26 incorrectly applied treatments and fraudulent use of the seal, pests may be present in the WPM because
- the prescribed treatments are not completely effective against all pests (Qi et al. 2005), especially plant
- 28 pathogens, and because WPM may be re-infested by pests after treatment (ALSC 2009; Haack and
- 29 Petrice 2009).

1 Pest interception records from routine port-of-entry inspections are not statistically rigorous enough to

- 2 be used for quantifying pest risk, but they can provide qualitative information on the types of pests
- 3 found on WPM. Pests intercepted on WPM at U.S. ports of entry between July 5, 2006 (date of full
- 4 enforcement of ISPM No.15) and February 26, 2010, include a large variety of taxa. More than 2,200
- 5 specimens were collected in about 1,000 interceptions. The majority of the interceptions were insects,
- 6 most frequently cerambycid and curculionid woodborers. Many other taxa were also found. Overall, 80
- 7 families of insects from seven different orders, seven families of mollusks, seeds of 27 plant families, as
- 8 well as mites, spiders, and a scorpion were intercepted (USDA-APHIS-PPQ 2010a); most of the
- 9 intercepted specimens were not identified to the family level. The pest taxa intercepted no doubt
- 10 represent a subset of the taxa actually present in the WPM. Some groups of organisms may be
- 11 overlooked because of their small size and lack of extraction and identification methods. For example,
- no nematodes or fungi were intercepted, but these pests are likely to be present on WPM, as shown by
 Braasch, Gu et al. (2007) and Biosecurity Australia (2006). Similarly, no plant pathogenic bacteria or
- 14 viruses have been reported from WPM, but it is possible that these types of organisms would also be
- viruses have been reported from wPW, but it is possible that these types of organisms would also be
- 15 present.
- 16 It is important to note that not all species present on WPM truly infest the wood. Many are
- 17 contaminating pests, which means that they are on the WPM but have no biological association with it.
- 18 For example, mollusks may seek shelter in WPM, weed seeds may get stuck on WPM, pests may fall
- 19 from agricultural commodities transported on WPM, and nematodes and soil-borne pathogens may be
- 20 present in soil on WPM. Outdoor storage of WPM, a common practice at many shipyards and
- 21 warehouses, facilitates pest infestation, especially if the WPM is stored in direct contact with the soil, if
- 22 weeds are growing close by, and if nighttime lighting attracts flying insects to the site. Contaminating
- 23 pests can settle on WPM after treatment and thus may not be affected by ISPM No. 15 measures.
- Almost any pest species may potentially be present on WPM, and WPM may originate from or may have been in almost any country. To identify species that may present a threat to the Micronesia Region, we compiled a list of species that have been found associated with WPM, are absent from all or some parts of Micronesia, have a distribution range that includes tropical areas, and have host plants that occur in the Micronesia Region. The list is based on the assumption that WPM origin cannot be determined with certainty; thus it encompasses a pest universe of worldwide origin. This list contains numerous species
- from a variety of taxonomic groups, including wood-boring beetles, ants, fungi, nematodes, and
- 31 mollusks.
- 32 While a discussion of the introduction and impact potential for each of these species is beyond the
- 33 scope of this report, there is little doubt that many of these species, if introduced, could cause severe
- damage to the native fauna and flora and/or agricultural production of the Micronesia Region. In
- 35 particular, the introduction of certain ants is extremely worrisome because of their severe ecological
- 36 and human health impacts (PIAG 2004); similarly, the introduction of terrestrial mollusks, usually
- 37 generalist feeders, is likely to have very undesirable consequences for agriculture and biodiversity
- 38 (Cowie 2000); damage caused by wood-boring beetles in many parts of the world is well known; and
- nematodes and fungi, although knowledge about their biology is very limited, are doubtlessly of
- 40 concern.

- 1 As previously stated, some amount of non-compliant WPM will enter Guam, and even compliant WPM
- 2 presents a pest risk. We found that port-of-entry inspection is the only means by which WPM may
- 3 currently be monitored, although in actuality WPM seems to be rarely inspected in Guam and the rest of
- 4 the Micronesia Region due to workload and logistical challenges. When inspection of WPM occurs, it is
- 5 often limited to a verification of the ISPM No.15 stamp rather than a thorough search for pests. This
- 6 seems to be true for both military and non-military shipments. If ports of entry in the Micronesia Region
- 7 are currently understaffed, this situation is only expected to worsen during the military relocation.
- 8 While port-of-entry inspection is a potentially important safeguarding measure, it is not reliable as a sole
- 9 measure for preventing pest entry. For a thorough inspection, cargo must be removed from a pallet or
- 10 crate and repackaged, presenting a considerable logistical challenge. Even thorough inspection will miss
- 11 many of the pests that are present. Wood-boring pests are usually hidden inside the wood and are very
- difficult to find. For some pests, such as nematodes and fungi, special extraction methods and
- 13 identification expertise are needed, and port inspectors are not always sufficiently trained for the
- 14 detection of wood-boring pests.
- 15 We know neither the quantity of WPM currently entering Guam and the Micronesia Region nor the
- 16 quantity that will enter during the military relocation. No precise information on the amount of WPM
- 17 moved in trade exists, and little information is available to make any estimates.
- 18 Expected impact of military relocation. The military relocation will lead to a considerable population
- 19 increase on Guam (see Table A-12). As a result, more consumer goods and construction materials will be
- 20 imported, often on or in WPM. In addition, the increased workload for inspection personnel during and
- after the military relocation may place further strain on the safeguarding system. As a result, the
- frequency of pest introduction through the WPM pathway is likely to increase. However, we do not
- 23 expect a fundamental change in the types of pests introduced; rather, we expect that the same types of
- 24 pests will enter Guam more frequently and may thus establish sooner than they would have otherwise.
- 25 WPM presents a considerable pest risk and strong measures should be taken to protect the Micronesia
- 26 Region against pests introduced through this pathway.

27 A3.3.4 Pathway: Construction Materials and Equipment

- 28 Construction projects have been implicated in the introduction of exotic species. For example, the
- 29 introduction of snails into French Polynesia was linked to the construction of a hydro-electric station;
- 30 and road construction in the Marquesa Islands and water tank construction in the Austral Islands have
- 31 purportedly led to the introduction of exotic plants to these island groups (Shine et al. 2003). On Guam,
- 32 the coconut rhinoceros beetle, *Oryctes rhinoceros* (Coleoptera: Scarabaedidae), a devastating pest of
- 33 coconut palms, is thought to have been introduced on construction material from Asia (Smith and
- 34 Moore 2008). Seeds of cogongrass, *Imperata cylindrica*, and the giant African snail, *Achatina fulica*
- 35 (Gastropoda: Achatinidae), both highly invasive species in the Micronesia Region, are known to spread
- 36 via the movement of construction equipment (Hawley et al. 2006).
- Apart from construction materials and equipment being a pathway for pest introduction, construction
 activities create disturbed environments, where the establishment of exotic pests may be more likely

- 1 (Mulugeta and Stoltenberg 1997). For example, the highly invasive Argentine ant (*Linepithema humile*),
- 2 a species with potentially devastating consequences to the Micronesia Region, preferentially invades
- 3 disturbed sites (Mulugeta and Stoltenberg 1997, Kennedy 1998)
- 4 We do not have precise information on the types and amounts of construction material currently
- 5 entering Guam or expected to enter Guam in the future. The projected peak housing demand of
- 6 between 3,500 and 10,000 homes (PB International 2008, U.S. Navy 2009j) cannot be met by the
- 7 currently available housing on Guam. In addition, a number of utility and training facilities will be built
- 8 (CMTF 2007), and much of the existing infrastructure (roads, landfills, municipal and port buildings) will
- 9 be expanded. Significant construction is also planned at Apra Harbor (CMTF 2007). Construction at
- 10 Andersen AFB alone is estimated to require between 60 and 70 loads of steel weighing approximately
- 12 22,680 kg (50,000 pounds) per load (PB International 2008). Very few construction materials are
- 12 available locally on Guam. In spite of plans to reuse soil, rocks, and other materials (U.S. Navy 2009j), the
- 13 majority of the necessary construction materials such as timber, gravel, sand, steel, tile, granite, cement,
- 14 and concrete will need to be imported. Construction equipment will also be imported in large quantities.
- 15 Overall, it is clear that construction material and equipment imports will increase significantly as a result
- 16 of the relocation and then level off after construction is complete.
- 17 The majority of construction materials will come from the U.S. mainland (Berthoud 2009), with
- 18 significant portions also originating in Asian countries (PB International 2008), mainly in China and Japan
- 19 (Berthoud 2009). Wood has also been imported from Palau in the past (GovGuam 1995), and some
- 20 materials are being imported from the Philippines and Indonesia (Jimenez et al. 2009). Blocks of cement
- 21 and concrete currently come from FSM (Berthoud 2009). We do not know whether materials will be
- 22 imported from any additional countries during the military relocation.
- 23 Timber pests. A large variety of plant pests are associated with timber. From 2003 to 2009, 106 different
- 24 species were found in 194 interceptions on wood entering the United States from Asia, including
- 41families of insects (including wood-boring beetles and ants), 6 families of weeds, 4 families of mites,
- and 3 families of mollusks (USDA-APHIS-PPQ 2010a). Timber from U.S. locations has been found to
- 27 harbor pests as well, including the little fire ant, *Wasmannia auropunctata* (Hymenoptera: Formicidae)
- 28 (Hawley et al. 2006, Berthoud 2009). The little fire ant is currently found on Hawai'i and in other parts of
- 29 the United States, from where it may be introduced on timber (Hawley et al. 2006). It has demonstrated
- 30 an ability to establish on Pacific Islands, and is known to occur in New Caledonia, Vanuatu, Tuvalu, and
- 31 the Cook Islands (Wetterer 2009). Like other fire ants, the little fire ant causes painful stings and harms
- 32 native biodiversity (ISSG 2010).
- 33 Certain safeguarding measures are in place to minimize the spread of pests on timber (Table A3-4).
- 34 Unpeeled saw logs are prohibited from entering Guam, and peeled saw logs and lumber must be
- 35 inspected and found to be free of termites and wood-boring insects (GDOA 1997). Foreign timber is
- 36 required to have an import permit detailing the required treatment, which is fumigation (USDA-APHIS
- 2007c). As with any commodity, GDOA has the authority to quarantine, inspect, fumigate, disinfect,
- destroy, or exclude timber infested with pests (GDOA 1997).

1 2

Table A3-4:Regulations Pertaining to Construction Materials and Equipment Entering
Guam

Material	Treatment Requirements
Timber	Peeled saw logs (no bark material) and lumber from domestic locations are permitted to enter Guam after inspection and verification of freedom from termites and wood-boring insects (GDOA 1997); unpeeled saw logs from domestic locations are prohibited from entering Guam. Timber from foreign locations requires fumigation and an import permit, or must be debarked, heat treated or kiln-dried, permanently marked, and kept separate from other shipments (USDA APHIS 2007c). May be refused entry or subject to order to undergo phytosanitary treatment if found to be contaminated upon port-of-entry inspection (7 CFR § 330).
Tile/granite	May be refused entry or subject to order to undergo phytosanitary treatment if found to be contaminated upon port-of-entry inspection (7 CFR § 330).
Cement/concrete	May be refused entry or subject to order to undergo phytosanitary treatment if found to be contaminated upon port-of-entry inspection (7 CFR § 330).
Sand/gravel	GovGuam requires sand and gravel to be sterilized by approved methods (GEPA 1991, 2009); successful sterilization is verified through testing by the Guam Environmental Protection Agency prior to entry (GEPA 2009). May be refused entry or subject to order to undergo phytosanitary treatment if found to be contaminated upon port-of-entry inspection (7 CFR § 330).
Steel	May be refused entry or subject to order to undergo phytosanitary treatment if found to be contaminated upon port-of-entry inspection (7 CFR § 330).
Construction equipment	The DoD has specific guidelines for the inspection and washing of military equipment and removal of soil and hitchhiker pests (AFPMB 2008). Non-military construction equipment is not generally subject to any cleaning requirements; however, washing or other phytosanitary measures may be required or entry may be refused if construction material is found to be contaminated upon port-of-entry inspection (7 CFR § 330).

3

- 4 However, these measures may not be sufficient to mitigate the pest risk posed by timber imports. A risk
- 5 assessment determined that similar mitigation measures in New Zealand were not sufficient to prevent
- 6 pest introduction (Ormsby 2003). Inspection of wood is often complicated by the size of timber products
- 7 and by the fact that wood-boring pests are usually hidden inside the wood. Prescribed quarantine
- 8 treatments are not completely effective against all pests, and timber may be recolonized after effective
- 9 treatment. For these reasons, and because of the large diversity of pests that may be associated with
- 10 timber, there is a significant risk of pest introduction to Guam through this pathway.

11 A3.3.4.1 Contaminating Pests

- 12 Contaminating pests are those that do not have a biological association with the material they are
- 13 transported on. For example, a snail does not feed or otherwise depend on steel tubes, but may still be
- 14 transported on them. Most construction materials have the potential to transport pests as
- 15 contaminants. For example, a recent shipment of insulation and housing beams entering Guam from
- 16 South Korea was found to be infested with thousands of spiders belonging to at least two different
- 17 species (University of Guam ANRP 2010). From 2003 to 2009, U.S. port-of-entry inspectors intercepted
- 18 355 species on some 1,300 shipments of tile and granite from Asia. These interceptions comprised 96
- 19 families of insects, 25 families of weeds, 8 families of mollusks, 7 families of mites, and 1 family of plant

- 1 pathogens (USDA-APHIS-PPQ 2010a). Among the interceptions was the highly invasive cogongrass,
- 2 Imperata cylindrica, (USDA-APHIS-PPQ 2010a), which has become widespread on Guam, and is under
- 3 eradication in Palau and Yap (LaRosa 2010). While we have no interception records for cement or
- 4 concrete blocks, they presumably have the same types of contaminating pests associated with them as
- 5 tiles or granite.
- 6 Sand and gravel are also known to harbor pests. For example, seeds of the Siam weed, *Chromolaena*
- 7 odorata (Asteraceae), which is currently found in CNMI, Guam, Palau, and Yap, have been detected in
- 8 sand and gravel used in road construction, and can survive for long periods in this medium (Hawley et al.
- 9 2006). Over 130 different plant pest species were found in 394 interceptions on quarry products from
- 10 Asia at U.S. ports from 2003 to 2009 (USDA-APHIS-PPQ 2010a). Similarly, 55 different species were
- found in 79 interceptions on steel and steel bars at U.S. ports of entry from 2003 to 2009, including 19
- 12 families of insects, 6 families of weeds, 2 families of mollusks, and 1 plant pathogen family (USDA-APHIS-
- 13 PPQ 2010a).
- 14 Construction equipment and machinery are also well-known carriers of contaminating pests (AFPMB
- 15 2008); several exotic species in the Micronesia Region have been introduced as contaminants on
- 16 construction equipment (Hawley et al. 2006). Of 271 interceptions from Asia on general equipment,
- 17 machinery, and vehicles at U.S. ports of entry from 2003 to 2009, there were 49 families of insects, 13
- 18 families of weeds, 6 families of mollusks, 3 families of plant pathogens, and 1 family of nematodes
- 19 (USDA-APHIS-PPQ 2010a). Weed contamination is of particular concern on construction equipment; a
- 20 recent Australian study found that 25% of the machinery evaluated (including tractors, graders, and
- 21 other equipment used for local land management) was contaminated with weed seeds (Moerkerk
- 22 2006).
- 23 No USDA regulations specifically address sand or gravel. GovGuam does have quarantine measures in
- 24 place for timber, sand and gravel, and construction equipment (see Table A3-4); federal regulations give
- 25 GCQA the authority to require phytosanitary treatment (including washing) of construction materials
- 26 found to be contaminated with pests or soil through port-of-entry inspection. However, it is unclear how
- 27 efficacious these measures are at preventing pest entry and how consistently they are applied.

28 A3.3.4.2 Expected Impact of Military Relocation

- 29 The planned military relocation on Guam will lead to a significant increase in construction activity, and
- 30 thus to an increase in construction material and equipment imports. These imports will increase
- 31 dramatically during the relocation phase and then level off after most construction is complete.
- 32 Imported materials will comprise a large diversity of items, many of which are likely to be contaminated
- 33 with plant pests. Inspection of these items is difficult and existing safeguards are not sufficient to
- 34 prevent pest introduction. There is little doubt that this pathway will present a significant plant pest risk
- 35 for the duration of the relocation phase. After the relocation, the pest risk is expected to be slightly
- 36 higher than its current level.

1 A3.3.5 Pathway: Plant propagative material

Propagative material used for landscaping on Guam is mainly imported from the United States
(GovGuam 2002, McConnell 2010). Other countries of origin include Thailand, Taiwan, Philippines, Costa
Rica, Ecuador, and Puerto Rico (Campbell 2010d). In addition to importing, Guam also exports plants to
CNMI and FSM, providing a mechanism for pest spread from Guam to other parts of the Micronesia
Region (GovGuam 2010).

7 A3.3.5.1 Pathway for Plant Pests

8 Movement of plant propagative material (whole plants, buds, bulbs, tubers, or seeds) is a primary 9 means by which plant pests invade new areas (Palm and Rossman 2003, Brasier 2008). Propagative 10 materials are usually planted in areas conducive to their growth, greatly facilitating their establishment 11 and that of any associated pests. A large variety of pests are intercepted on propagative materials 12 arriving at U.S. ports of entry (USDA-APHIS-PPQ 2010a). For example, from March 2009 to March 2010, 13 over 16,000 pest specimens were found in some 5,600 interceptions, including insects (86 families), 14 mollusks (16 families), mites (5 families), weeds (13 families), as well as viruses, fungi, bacteria, and 15 nematodes. Mites, plant pathogens, and nematodes only accounted for 23% of interceptions. However, 16 this is almost certainly not due to a low prevalence of these pests on propagative materials; rather, it is 17 likely due to the difficulty of detecting these types of pests. This is supported by a study of Childers and 18 Rodrigues (2005), who washed propagative plant materials in ethanol, and found 81 mites from 11 19 families on only 12 shipments of propagative materials arriving at Miami International Airport. By 20 comparison, routine port-of-entry inspections at the same airport detected only one species of mite in 21 over 40,000 propagative material shipments. Similarly, plant pathogens are often not detected, because 22 the infected plant material may not express noticeable symptoms and appropriate diagnostic tools do

not exist or are not feasible or affordable for plant quarantine purposes (Schaad et al. 2003).

24 Damaging arthropods have been or may be introduced into the Micronesia Region via the propagative 25 materials pathway. The Asian cycad scale, Aulacaspis yasumatsui (Homoptera: Diaspididae), was first 26 introduced into Florida through the importation of cycad plants by a botanical garden; from Florida it 27 was introduced into Hawai'i and from there into Guam through the plant trade (Moore et al. 2005). The 28 scale attacks Cycas micronesica (Cycadaceae), a plant endemic on Guam and the Micronesia Region. 29 Since the scale's introduction, populations of C. micronesica have declined to the point where the 30 situation has been described as an environmental disaster akin to that caused by the brown treesnake 31 (University of Guam 2007). Another exotic insect pest, the coconut rhinoceros beetle, Oryctes rhinoceros 32 (Coleoptera: Scarabaeidae), is devastating betelnut, coconut, and ornamental palms on Guam (Smith 33 and Moore 2008). While this pest was likely introduced on construction materials from Asia, movement 34 of live host plants may further spread it throughout the Micronesia Region (Smith and Moore 2008); 35 improper disposal of infested plants may also spread this pest to new locations on Guam. Movement of 36 propagative material has contributed to the dramatic spread of the red palm mite, Raoiella indica (Acari: 37 Tenuipalpidae), into and throughout the Caribbean region, where it attacks numerous palm species

- 38 (Welbourn 2009). The red palm mite is not known to occur in the Micronesia Region and could have a
- 39 significant impact if introduced.

- 1 Movement of propagative material is also linked to the spread of numerous plant pathogens, such as
- 2 the banana bunchy top virus (Thomas et al. 1994) and the causal agent of the citrus disease
- 3 Huanglongbing (Wang 2009). Finally, Cowie et al. (2008) identified the importance of the horticultural
- 4 trade pathway in facilitating the spread of mollusks, listing 29 non-native species of terrestrial snails and
- 5 slugs found during a survey of nurseries in Hawai'i. Terrestrial mollusks can damage nursery crops,
- 6 displace native species, and vector human and animal diseases (Cowie 2001, Cowie et al. 2009). The
- 7 polyphagous mollusk *Succinea tenella* (Succineidae), invasive in Hawai'i (Cowie et al. 2008), has been
- 8 intercepted multiple times on orchid plants at Guam ports of entry (USDA-APHIS-PPQ 2010a).

9 A3.3.5.2 Plant Propagative Material as Invasive Species

- 10 Plant propagative material may become invasive when introduced into a new location. Certain
- 11 characteristics that are desirable in landscape plants, such as rapid growth, high reproductive capacity,
- 12 and the ability to withstand a range of environmental conditions (Peters et al. 2006), also predispose
- 13 plants to being invasive (SPREP 2000; Richardson et al. 2004). Invasive plants can have devastating
- 14 effects on ecosystems by displacing native species (ISSG 2010), altering the frequency and intensity of
- 15 fires (Brooks et al. 2004), changing the erosion properties of soil (SPREP 2000), and clogging waterways
- 16 (Opande et al. 2004; FLDEP 2009; ISSG 2010), among other impacts.
- 17 There are many examples of plants that have become invasive after being deliberately introduced into
- 18 an area; in fact, most invasive exotic plant species were probably intentionally introduced. Waugh
- 19 (2008) reports that of the 191 invasive plants examined in the insular Caribbean, 66% were introduced
- 20 deliberately through the horticulture pathway; and Frank and McCoy (1995) state that approximately
- 21 one quarter of Florida's flora comprises non-indigenous species, almost all of them introduced
- 22 deliberately.
- 23 Lantana camara (Verbenaceae) was deliberately introduced into the Micronesia Region for use as an
- 24 ornamental plant. However, it is poisonous to livestock (McGinty and Machen 1993) and is now
- 25 considered a damaging invasive species (ISSG 2010). Similarly, *Miconia calvescens* (Melastomataceae)
- 26 was introduced into Hawai'i as an ornamental tree; because of its aggressive growth and interference
- 27 with watershed functions, this species is now listed as a noxious weed (Loope 1997).

28 A3.3.5.3 Potting Media

- 29 Demand for potting media, sometimes referred to as potting soil, is directly related to landscaping
- 30 activity. Movement of potting media, whether intentional or unintentional, is a well-known pathway for
- 31 a wide variety of potentially dangerous organisms.
- 32 In New Zealand, 25 species of exotic weeds were found in imports of coco peat, widely used as a
- 33 growing medium in the nursery and horticulture industries (Biosecurity New Zealand 2009b). Live
- 34 arthropods and weeds have been found in potting media sold at a Garden Center in Guam (Moore 2010)
- 35 (Figure A3-8). Similarly, Cloyd and Zaborski (2004) found a total of 1,245 arthropods in 23 of 96 bags of
- potting media from wholesale distributors in the United States. Cartwright et al. (1995) reported that
- 37 commercial potting media were the source of Pythium infecting tobacco seedlings. Commercially

- 1 packaged potting media can also harbor organisms harmful to humans (Steele et al. 1990; Casati et al.
- 2 2009; Norcini et al. 2010).

Figure A3-8: Commercial Potting Soil Packaged In Plastic Bags (A) and Plants Growing Out Of a Closed Bag of Commercial Potting Soil in Guam (B)



5 6

6 Source: Aubrey Moore 7

8 A3.3.5.4 Safeguards

All plant propagative material imported into Guam, including transshipments to the CNMI, Palau, and
 FSM, is inspected at the Plant Inspection Station operated by GDOA (Campbell 2010d).

11 Plants imported for planting must be free of soil. In addition, plants entering Guam from Hawai'i must

12 be treated with hot water drench or citric acid solution prior to shipment (mainly to prevent the

13 introduction of coqui frogs), and must be inspected for pests of concern to Guam (GDOA 2004). While

14 this regulation may help reduce the plant pest risk posed by propagative material from Hawai'i, the

15 costs associated with the required treatment have caused a shift towards imports from Florida and the

16 Caribbean (Campbell 2010d); no treatment requirements are currently in place for plants from these

- 17 locations.
- 18 Both federal and GovGuam regulations prohibit the entry of certain types of plant propagative material
- 19 from certain locations to prevent the introduction of specific pests of concern. For example, the
- 20 importation of citrus, coconut, banana, taro, and sweet potato planting material is highly restricted; the
- same is true for certain plants from areas infested with the European corn borer, Ostrinia nubilalis
- 22 (Lepidoptera: Pyralidae) (GDOA 1997). While these regulations provide some protection against the
- 23 introduction of pests, the number of regulated pests pales in comparison to all pest species potentially
- associated with propagative materials entering Guam. The invasiveness potential of the propagative
- 25 material itself is not considered in any of the existing regulations.
- 26 DoD drafted a landscape plan for Guam that includes a list of recommended plant species for military
- 27 lands (NAVFAC 2010). It is not clear whether compliance with this plan is mandatory and, if so, how
- 28 compliance will be enforced. The majority of species recommended in this landscape plan are native or

- 1 non-invasive and commonly used in landscapes in Guam. However, the plan also contains some species
- 2 that are invasive in parts of the Micronesia Region (Table A3-5). For example, *Pseuderanthemum*
- 3 *reticulatum* (Acanthaceae) is invasive in Palau, and Space et al. (2003) discourage further planting.
- 4 Another species, *Cynodon dactylon* (Poaceae), is considered one of the most aggressive grasses that has
- 5 been introduced into the Micronesia Region (Space and Falanruw 1999). In addition, the landscape plan
- 6 lists at least 11 species that are potentially invasive. For example, *Duranta repens* (Verbenaceae) is
- 7 believed to have a high potential for invasiveness in the Micronesia Region because it has established
- 8 beyond its natural range in other locations (PIER 2010).

9 Table A3-5: Plants Recommended in the DoD Landscape Plan That Are Invasive in the 10 Micronesia Region or Information Is Insufficient to Determine Invasive Potential

Scientific name	Comments on invasiveness
Duranta repens (syn. Duranta erecta)	High risk of becoming invasive (PIER 2010)
Hedychium coronarium	High risk of becoming invasive (PIER 2010);
	Space et al. (1999) suggest monitoring Hedychium sp. for invasive
	behavior; invasive or potentially invasive in Palau (Space et al. 2009)
Heliconia psittacorum	High risk for becoming invasive (PIER 2010)
Paspalum vaginatum	High risk of becoming invasive (PIER 2010)
Pennisetum clandestinum	High risk of becoming invasive (PIER 2010)
Thevetia peruviana	High risk of becoming invasive (PIER 2010);
	species of concern in Palau (Space et al. 2009)
Alpinia purpurata	Evaluation of invasiveness recommended (PIER 2010)
Chrysalidocarpus lutescens (syn.	Evaluation of invasiveness recommended (PIER 2010)
Dypsis lutescens)	
Clusia rosea	Evaluation of invasiveness recommended (PIER 2010)
Cynodon dactylon	Weedy in Micronesia (Space and Falanruw 1999);
	Evaluation of invasiveness recommended (PIER 2010)
Livistona chinensis	Evaluation of invasiveness recommended (Space et al. 2009, PIER
	2010)
Chlorophytum bichetti	Potential invasiveness unknown
Cordyline fruticosa	Potential invasiveness unknown
Philodendron selloum	Potential invasiveness unknown
Pseuderanthemum reticulatum (syn.	Invasive in Palau; further planting is discouraged (Space et al. 2003)
Pseuderanthemum carruthersii)	

11

12 In addition to regulated commerce, smuggled propagative material presents a potentially serious risk. Of

13 particular concern are live plants sent through the mail or carried in passenger baggage. Various military

14 guidelines for relocating personnel do not mention restrictions concerning plants and plant products. A

15 DoD website for personnel assigned to foreign duty stations explicitly states that there are "No

16 restrictions identified" for plant movement into Guam (DoD 2010d).

17 A3.3.5.5 Expected Impact of Military Relocation

18 The demand for plant propagative material, particularly plants for landscaping, will likely increase during

- 19 the military relocation due to landscaping needs around newly constructed civilian and military housing,
- 20 hotels, and commercial businesses. Apart from plantings on DoD lands, garden centers may increase

- 1 their supply of ornamental plants to meet demands from a larger consumer base (including
- 2 homeowners, hotels, and commercial businesses). Depending on consumer demand, garden centers
- 3 may also increase their supply of novel ornamentals, including plants that have not been tested in
- 4 Guam's landscapes and that could become invasive. Increased sales of commercial potting soil may also
- 5 introduce and facilitate spread of pests from the U.S. mainland on Guam (Berringer 2010a). Increases in
- 6 plant propagative imports will place additional strain on existing safeguarding staff and infrastructure,
- 7 limiting their ability to prevent pests from entering the Micronesia Region.

8 A3.3.6 Pathway: Mail

- 9 Mail is a known pathway for the movement of exotic organisms. Almost two decades ago, a report of
- 10 the U.S. Congress specifically identified mail as a source of invasive species (OTA 1993) and pointed out
- 11 concerns about the potential spread of nematodes, mites, diseases, and parasites in shipments of bee
- 12 and bumble bee colonies.
- 13 Larvae of the Mediterranean fruit fly, *Ceratitis capitata*, the melon fly, *Bactrocera cucurbitae*, the
- 14 Oriental fruit fly, *B. dorsalis*, and the Malaysian fruit fly, *B. latifrons* (Diptera: Tephritidae), among other
- 15 quarantine pests were found during an examination of first-class USPS and United Parcel Service
- 16 packages arriving in California in 1990 to 1991 (McDowell and Krass 1992). Prohibited materials seized in
- 17 public and private mail entering the United States include seeds, fresh fruits and vegetables, propagative
- plant parts, nuts, live insects, and soil (USDA-APHIS-SITC 2005; 2006; 2007; DHS CBP and USDA-APHIS-
- 19 SITC 2008; USDA-APHIS-SITC 2009b; c). Indeed, the relatively low cost of mailing and lax enforcement of
- 20 the regulations make the mail an attractive way of moving plant products, legally or otherwise.
- Specific information about the significance of the mail pathway in Guam and the Micronesia Region is
 scarce, but interceptions from mail packages sent from the Micronesia Region to Hawai'i demonstrate
 the possibility of pests making their way from the Micronesia Region to Hawai'i via the mail pathway
 (Table A3-6). Pests of betelnut, *Areca catechu*, may be of special concern, because betelnuts seem to be
- 25 sent frequently in the mail.

26Table A3-6:Pest Insects Intercepted From Packages Mailed From the Micronesia Region27Destined to Hawai'i between 2003 and 2008

Country of origin	Inspected host	Pest
Guam	Mangifera indica (fruit)	Sternochetus sp. (Curculionidae)
Guam	Unknown seeds	Curculionidae, species of
Guam	Areca sp. (fruit)	Chrysomphalus aonidum (Diaspididae)
RMI	Areca catechu (seeds)	Pseudococcidae, species of
FSM	Psidium sp. (fruit)	Bactrocera sp. (Tephritidae)
FSM	Citrus sp. (fruit)	Lepidosaphes beckii (Diaspididae)
FSM	Citrus sp. (fruit)	Tarsonemidae, species of
FSM	Areca catechu (fruit)	Pseudococcidae, species of
FSM	Areca catechu (fruit)	Diaspididae, species of
FSM	Areca sp. (fruit)	Lepidosaphes similis (Diaspididae)
Palau	Areca sp. (fruit)	Pinnaspis sp. (Diaspididae)

Source: USDA-APHIS-PPQ 2010a

28

- 1 A rise in e-commerce has caused an increase in the number of packages sent through the mail
- 2 worldwide (Hafner 2006). While e-commerce is currently less utilized in the Micronesia Region than in
- 3 other parts of the world, technological advancement and an influx of a large number of people from the
- 4 United States, many of whom are accustomed to online shopping, may lead to increased e-commerce
- 5 activity over time. Internet retailers and online auction sites are easily accessible sources of plants and
- 6 other live organisms (Kay and Hoyle 2001; Derraik and Phillips 2010). Organisms sold online are often
- 7 not identified to the species level or are misidentified (Walters et al. 2006; Keller and Lodge 2007), and
- 8 consumers tend to be unaware of the phytosanitary risks and regulations associated with mail-order
- 9 organisms.
- 10 In spite of steps taken by some Internet auction sites to curb the sale of invasive plants and plant pests
- 11 (eBay 2009), such items, ordered online, are seized in the United States on a regular basis (Table A3-7)
- 12 (USDA-APHIS-SITC 2009a, d). Seeds are the most common type of intercepted material, demonstrating
- 13 the potential for exotic plant species to be mailed into the Micronesia Region from anywhere in the
- 14 world; seeds and other types of mailed propagative material also pose the threat of introducing plant
- 15 pests and diseases. It is worth noting that many of the plants listed in Table A3-7 are already established
- 16 throughout much of Micronesia and the State of Hawai'i and most likely available from local sources (at
- 17 least some varieties).

18	Table A3-7:	Examples of Prohibited Items Purchased from Online Auction Sites Seized In
19		International Mail Entering the United States in 2009

Country of origin	Organism intercepted	Organism type
Australia	Zea mays	seeds
China	bonsai tree	plant
Germany	bamboo	seeds
Malaysia	Ipomoea aquatica	seeds
Malaysia	Zea mays	seeds
Malaysia	Cucurbitaceae, species of	seeds
Malaysia	Vigna sesquipedalis	seeds
Malaysia	<i>Citrus</i> sp.	seeds
Singapore	Ipomoea aquatica	seeds
Singapore	<i>Citrus</i> sp.	seeds
Thailand	<i>Cycas</i> sp.	plant
Thailand	Citrus hystrix	seeds and plants
Thailand	<i>Oryza</i> sp.	seeds
Thailand	Plumeria sp. ^b	plant
Thailand	Euphorbia sp. ^b	plant
Thailand	dwarf bamboo	plant
Thailand	<i>Oryza</i> sp.	seeds
Thailand	Ipomoea aquatica	seeds
Thailand	Citrus aurantifolia	seeds
Thailand	Fortunella sp.	seeds
Thailand	Tacca chantrieri	tubers
Thailand	Jatropha sp.	seeds
Thailand	Nephelium lappaceum	seeds
Thailand	Hylocereus sp.	seeds

Country of origin	Organism intercepted	Organism type
Thailand	<i>Citrus</i> sp.	seeds
Thailand	Thai eggplant	seeds
Thailand	Piper nigrum	seeds
Thailand	Capsicum annuum	seeds
Thailand	Ocimum tenuiflorum	seeds
Thailand	Cucumis sativus	seeds
Thailand	Coriandrum sativum	seeds
Thailand	Citrus amanuensis	seeds
Thailand	Ipomoea aquatica	seeds
USA (GA/LA)	Citrus sp.	plants
USA (FL)	Citrus aurantifolia	plant
USA (FL)	Citrus sp.	seeds and plants
USA (FL)	<i>Fortunella</i> sp.	seeds
USA (FL)	Marisa cornuarietis	snails
Unknown	Coco nucifera	plant
Unknown	Pomacea caniculata	snail
Unknown	Marisa cornuarietis	snail
Unknown	Annona squamosa	seeds
Unknown	Citrus sp.	plants
Unknown	Zea mays	seeds
Unknown	Acer buergerianum	Bonsai plant
Unknown	orchids	plants

1 2 Source: USDA-APHIS SITC 2009a, d.

^a Both plants were infected with *Ceratocystis* sp.

3 Mail service to Guam and the Micronesia Region is provided by the USPS and several private shipping

4 companies. Military mail is handled by the Military Postal Service Agency. The Military Postal Service

5 Agency is the single DoD point of contact with the USPS and is required to adhere to USPS rules, federal

laws, and various international laws and agreements for movement of military mail. The Military Postal
 Service Agency uses USPS mail handling and distribution networks where they exist (MPSA 2010).

8 Guam's Main Post Office, located in Barrigada, is the Micronesian Region's mail service hub, serving as a

9 processing facility and staging area for civilian and military mail entering the Region (Ericksen 2010). In

addition to delivering mail to people on Guam, this facility processes domestic and international mail for

11 CNMI, RMI, Palau, and FSM (Murphy 1983; Jimenez et al. 2009). Mail inspection also takes place at this

12 facility. Thus, this facility's capacity directly affects the entire Region's biosecurity.

13 The Military Postal Service Agency educates military personnel about items that are prohibited in mailed

14 packages, and the Guam Post Office displays educational posters describing prohibited mail items

- 15 (Ericksen 2010).
- 16 Mail sent between the United States, Guam, CNMI, RMI, Palau, and FSM through the USPS is considered
- 17 U.S. domestic mail (USPS 2009), which means that standard domestic rates apply. This makes the USPS a
- relatively inexpensive shipping option (USPS 2010b) compared to private shipping companies, which
- 19 charge international rates on packages sent between the United States and areas in the Micronesia
- 20 Region (FedEx 2010; UPS 2010). Thus, most packages sent to the Micronesia Region from the United
- 21 States are sent through the USPS rather than private companies (Ericksen 2010).

- 1 First-class mail sent via the USPS has legal protection under the Fourth Amendment to the Constitution
- 2 of the United States, making it illegal to delay such mail or to open it without either a search warrant or
- 3 permission from the addressee (DoD 2002; USPS 2007). These protections apply also in Guam, the
- 4 CNMI, RMI, Palau, and FSM. However, of these locations, Guam is the only one where inspection of mail
- 5 takes place. In order to obtain a search warrant for inspecting first-class mail, the Postal Inspector must
- 6 establish probable cause. For this purpose, screening of the mail by detector dogs would be useful;
- 7 however, detector dogs are not being used in the Guam postal facility (Meissner et al. 2010). The actual
- 8 opening and inspection of the mail is carried out by GCQA officers, but a Postal Inspector must be
- 9 present at the time of inspection. Because the postal facility cannot legally slow down the flow of
- 10 domestic mail (39 CFR Title 39), the number of packages that can be inspected with the available
- 11 workforce is very limited.
- 12 In contrast to USPS first-class mail, parcels shipped through private mail are considered cargo and are
- 13 regulated and inspected as such. GCQA has the authority to inspect these packages, and no search
- 14 warrant is needed. Privately shipped mail (with the exception of diplomatic parcels) may be x-rayed by
- 15 GCQA (Shimizu 2010a).
- 16 All mail originating in the United States and most international packages destined for the Micronesia
- 17 Region are processed in Honolulu, Hawai'i, before being sent to Guam (Figure A3-9). The postal facility
- 18 of Honolulu has a compliance agreement in place that facilitates inspection of first-class USPS domestic
- 19 packages. However, it is unclear to what degree mail destined for Guam is actually inspected in
- 20 Honolulu. While Guam postal officials seem to rely on Hawai'i Department of Agriculture inspectors to
- 21 inspect this mail (Ericksen 2010; Shimizu 2010a), postal officials in Hawai'i seem to believe that GCQA is
- 22 carrying out these inspections (Gonzalez 2010). The Hawai'i Department of Agriculture recently
- experienced a drastic decrease in agricultural inspectors due to budget cuts (Advertiser Staff 2009),
- 24 creating a general workforce shortage which also affects postal inspections.

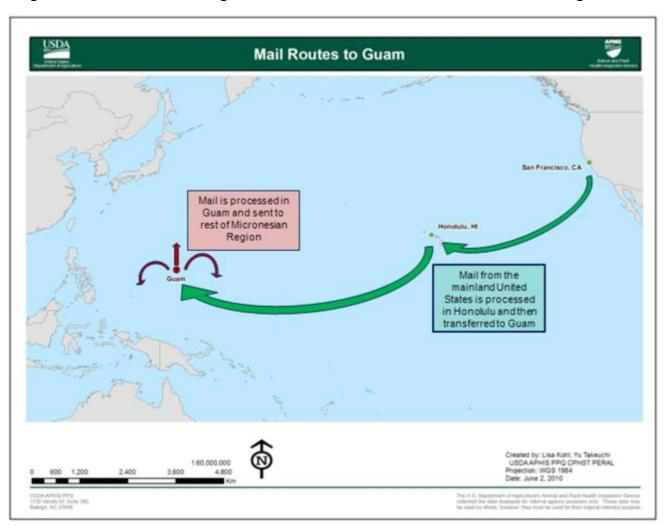


Figure A3-9: Route for Packages Sent from the U.S. Mainland to the Micronesia Region

Source: Murphy 1983; Ericksen 2010

2 3

4

5 Approximately 1.5 million packages currently arrive in Guam; of these, some 100,000-150,000 packages

6 arrive from international locations, mainly Japan and the Philippines (Ericksen 2010). The remainder

7 arrives from domestic locations (Ericksen 2010). The USPS does not keep records of mail volumes for

8 anywhere else in the Micronesia Region (USPS 2010a).

9 In addition to mail arriving from outside the Region, plant pests may also be mailed from Guam to areas

10 within the Micronesia Region. Outgoing packages are not inspected on Guam, and other locations in the

11 Region do not seem to inspect incoming mail (Ericksen 2010).

12 Expected impact of the military relocation. The military relocation is expected to increase mail volumes

- 13 to Guam. An estimated additional 900,000 packages annually may be delivered to military personnel
- alone (Ericksen 2010). While we have no data to determine the percentage of packages entering Guam
- 15 that contain plant quarantine materials, a value of 1% previously calculated based on randomly sampled
- 16 international mail entering the United States (Meissner et al. 2009) serves as a reasonable estimate.

- 1 Based on this estimate, an additional 10,000 packages containing plant quarantine material may arrive
- 2 annually in military mail. In addition, packages mailed to the large expected temporary workforce from
- 3 Southeast Asia also present a risk.

4 A3.3.7 Pathway: Agricultural Commodity Imports

- 5 Most of the agricultural commodities consumed on Guam are imported, and most of these imports
- 6 come from the United States. In 2002, the United States supplied 92% (based on weight) of Guam's
- 7 agricultural imports, and 14 other trading partners provided the remaining 8% (Table A3-8). Some 160
- 8 types of agricultural commodities were imported from the United States, while Korea provided 90 types,
- 9 and FSM provided 11 types.
- 10 11

Table A3-8:Percentage of Agricultural Commodity Imports to Guam by
Country of Origin in 2002

Country of origin	Percentage of imports ^a	
United States	92	
Korea	3	
FSM	2	
New Zealand	1	
All other countries ^b	<1	
Source: GovGuam 1995; 1999; 2000; 2002.		

- 12 13
- 14

^a Fresh agricultural commodity imports exclude animal-based products.
 ^b All other countries: Australia, China, CNMI, Japan, Malaysia, Netherlands, Philippines, Singapore, Taiwan, Thailand, and Palau.

15 16

17 USDA regulations regarding the importation of fresh fruits and vegetables into the United States

18 (including Guam and CNMI) are detailed in 7 CFR (7 CFR § 319; 7 CFR § 318). For any fresh fruits and

19 vegetables from foreign countries, USDA requires pest risk assessments detailing the likelihood and

- 20 potential consequences of exotic plant pest introduction before permitting importation into the United
- 21 States. Guam is almost never explicitly considered in these pest risk assessments; however, all fruits and
- vegetables approved for entry into any part of the United States are also permitted to enter Guam,
- 23 unless they are specifically designated as not approved (which is rare). This leaves Guam vulnerable to
- 24 pest introductions from foreign countries. In addition, commodities prohibited from entering Guam may
- 25 be imported into the continental United States and sent from there to Guam as domestic shipments.
- 26 Domestic shipments from Hawai'i are governed by GovGuam regulations and 7 CFR § 318 federal
- 27 regulations. GovGuam restricts the entry of certain agricultural commodities from domestic locations
- 28 (GDOA 1997); e.g., hosts of the European corn borer from infested U.S. States and hosts of the oriental
- 29 fruit fly, *Bactrocera dorsalis* (Diptera: Tephritidae), from infested areas in Hawai'i are prohibited.
- 30 However, the majority of commodities from the United States are allowed to enter Guam without any
- 31 phytosanitary restrictions, but subject to inspection.
- 32 In 2009, GDOA intercepted pests in agricultural shipments from the mainland United States (Campbell
- 2010c), including mites, aphids, thrips, beetles, flies, Hemiptera, Homoptera, Lepidoptera, fungi, and
- 34 mollusks. Since most of the pests were not identified to the genus level, we were unable to determine

- 1 their quarantine status. A wider variety of pests not known to occur or of limited distribution in the
- 2 Micronesia Region have been found in agricultural shipments entering Hawai'i from the mainland
- 3 United States, further demonstrating the potential of introducing pests from the mainland United States
- 4 into the Micronesia Region (Table A3-9) (HDOA 2007).

5 **Table A3-9:** Pests Not Known To Occur or of Limited Distribution in the Micronesia Region 6 that Were Intercepted in Hawai'i on Domestic Shipments of Agricultural Commodities From 7 the Continental United States

Coleoptera: Chrysomelidae
Diabrotica balteata
Diabrotica undecimpunctata
Microtheca ochroloma
Hemiptera: Aphididae
Aphis coreopsidis
Aphis nasturtii
Aphis menthaeradicis
Aulacorthum magnolia
Greenidea mangiferae
Hyadaphis foeniculi
Macrosiphum euphorbiae
Macrosiphum rosae
Melanaphis sorghi
Myzus ascalonicus
Rhopalosiphum padi
Hemiptera: Diaspididae
Aonidiella aurantii
Chrysomphalus aonidum
Hemiptera: Miridae
Lygus hesperus
Lygus hesperus Lygus lineolaris
Lygus hesperus Lygus lineolaris Hemiptera: Triozidae
Lygus hesperus Lygus lineolaris
Lygus hesperus Lygus lineolaris Hemiptera: Triozidae Bactericera cockerelli
Lygus hesperus Lygus lineolaris Hemiptera: Triozidae Bactericera cockerelli Hemiptera: Pseudococcidae
Lygus hesperus Lygus lineolaris Hemiptera: Triozidae Bactericera cockerelli Hemiptera: Pseudococcidae Dysmicoccus sp. nr. bispinosus
Lygus hesperus Lygus lineolaris Hemiptera: Triozidae Bactericera cockerelli Hemiptera: Pseudococcidae Dysmicoccus sp. nr. bispinosus Dysmicoccus texensis
Lygus hesperus Lygus lineolaris Hemiptera: Triozidae Bactericera cockerelli Hemiptera: Pseudococcidae Dysmicoccus sp. nr. bispinosus Dysmicoccus texensis Ferrisia malvastra
Lygus hesperus Lygus lineolaris Hemiptera: Triozidae Bactericera cockerelli Hemiptera: Pseudococcidae Dysmicoccus sp. nr. bispinosus Dysmicoccus texensis Ferrisia malvastra Planococcus ficus
Lygus hesperus Lygus lineolaris Hemiptera: Triozidae Bactericera cockerelli Hemiptera: Pseudococcidae Dysmicoccus sp. nr. bispinosus Dysmicoccus texensis Ferrisia malvastra Planococcus ficus Rhizoecus americanus
Lygus hesperus Lygus lineolaris Hemiptera: Triozidae Bactericera cockerelli Hemiptera: Pseudococcidae Dysmicoccus sp. nr. bispinosus Dysmicoccus texensis Ferrisia malvastra Planococcus ficus Rhizoecus americanus Rhizoecus cacticans
Lygus hesperus Lygus lineolaris Hemiptera: Triozidae Bactericera cockerelli Hemiptera: Pseudococcidae Dysmicoccus sp. nr. bispinosus Dysmicoccus texensis Ferrisia malvastra Planococcus ficus Rhizoecus americanus
Lygus hesperus Lygus lineolaris Hemiptera: Triozidae Bactericera cockerelli Hemiptera: Pseudococcidae Dysmicoccus sp. nr. bispinosus Dysmicoccus texensis Ferrisia malvastra Planococcus ficus Rhizoecus americanus Rhizoecus cacticans Rhizoecus falcifer
Lygus hesperus Lygus lineolaris Hemiptera: Triozidae Bactericera cockerelli Hemiptera: Pseudococcidae Dysmicoccus sp. nr. bispinosus Dysmicoccus texensis Ferrisia malvastra Planococcus ficus Rhizoecus americanus Rhizoecus cacticans Rhizoecus falcifer Lepidoptera: Gracillariidae
Lygus hesperus Lygus lineolaris Hemiptera: Triozidae Bactericera cockerelli Hemiptera: Pseudococcidae Dysmicoccus sp. nr. bispinosus Dysmicoccus texensis Ferrisia malvastra Planococcus ficus Rhizoecus americanus Rhizoecus cacticans Rhizoecus falcifer
Lygus hesperus Lygus lineolaris Hemiptera: Triozidae Bactericera cockerelli Hemiptera: Pseudococcidae Dysmicoccus sp. nr. bispinosus Dysmicoccus texensis Ferrisia malvastra Planococcus ficus Rhizoecus americanus Rhizoecus cacticans Rhizoecus falcifer Lepidoptera: Gracillariidae

Autographa californica	
Mollusca: Agriolimacidae	
Deroceras reticulatum	
Mollusca: Succineidae	
Succinea tenella	
Source: HDOA 2007	

1 2

- 3 Expected impact of the military relocation. The military relocation will lead to a considerable population
- 4 increase on Guam. As a result, larger amounts of agricultural commodities will be imported. The
- 5 increased workload for inspection personnel during and after the military relocation may place further
- 6 strain on the safeguarding system. As a result, the frequency of pest introduction through the
- 7 agricultural commodity pathway is likely to increase. However, we do not expect a fundamental change
- 8 in the types of pests introduced; rather, we expect that the same types of pests will enter Guam more
- 9 frequently and may thus establish sooner than they would have otherwise. In addition to legal imports,
- 10 increased smuggling of agricultural commodities into Guam may occur, especially via mail or in
- 11 passenger baggage.

12 A3.3.8 Pathway: Regulated Garbage

- 13 Garbage is defined as waste derived from fruits, vegetables, meats, or other plant or animal material.
- 14 This may include unconsumed meals, food scraps, table refuse, galley refuse, food wrappers or
- 15 packaging materials, and other waste material from stores, food preparation areas, passengers' or
- 16 crews' quarters, or dining rooms in ships or airplanes. Garbage is regulated if it is on or removed from
- 17 any conveyance that has been in any port outside the United States and Canada in the past 2 years (9
- 18 CFR § 94; 7 CFR § 330.400).
- 19 Regulated garbage may not be disposed of or removed from a conveyance except in accordance with
- 20 federal Regulations. All regulated garbage must be contained in tight, covered, leak-proof receptacles
- 21 during storage on board the conveyance while in the territorial waters, or while otherwise within the
- legal jurisdiction of the United States. If unloaded, regulated garbage must be moved under the
- 23 direction of an inspector to an approved facility for incineration, sterilization, or grinding into an
- approved sewage system. Any person engaged in the handling or disposing of regulated garbage must
- 25 first enter into a compliance agreement with APHIS (9 CFR § 94; 7 CFR § 330.400). The offloading of
- 26 regulated garbage from all foreign countries except Canada into the United States is prohibited. Hawai'i,
- 27 Puerto Rico, American Samoa, CNMI, FSM, Guam, the U.S. Virgin Islands, RMI, and Palau fall under the
- 28 domestic quarantine notices restricting the offloading of regulated garbage into other States or
- 29 territories.
- 30 Expected impact of the military relocation. If the above regulations are followed, regulated garbage
- poses little to no phytosanitary risk to Guam and the Micronesia Region; thus, changes in this pathway
- 32 resulting from the military relocation are not likely to negatively affect the Micronesia Region.

Pathway	Significance of pathway	Safeguarding challenges
People	People may introduce plant pests intentionally or accidentally. Outdoor activities facilitate pest spread. More people will travel to and around the Region.	 Lack of education about phytosanitary risks and prevention measures Inadequate agricultural inspection staffing and equipment Insufficient agricultural training and focus (inspectors) Smuggling
Personal effects of military personnel	May be contaminated with pests, especially if it has been used or stored outdoors (bicycles, barbecue grills, outdoor furniture, etc.)	 Lack of education about phytosanitary risks and prevention measures Insufficient agricultural training and focus (military personnel conducting inspections) Smuggling Lack of compliance checks and quality assurance program
Shipping containers	External and internal contamination is common. Transported to multiple ports. Storage practices leading to recontamination. Loading practices may attract pests.	 Insufficient equipment, space, and resources for agricultural inspection Inspection of containers is rare Cleaning is difficult and often not feasible
Wood packaging material	Wood-boring pests, contaminating pests, and soil contamination are common. Routinely reused and recycled. Inspection is difficult and rarely occurs.	 Domestic WPM not subject to U.S. phytosanitary regulations Inadequate agricultural inspection staffing and equipment Recontamination due to outdoor storage
Construction materials: wood	Wood-boring pests and contaminating pests are common. Storage practices can lead to recontamination. Contact with disturbed sites facilitates pest establishment.	1. Phytosanitary treatment not required for some types of timber
Construction materials: concrete, sand, steel, etc.	Frequently contaminated with pests and soil. Storage practices can lead to recontamination. Inspection is difficult and rarely occurs. Movement to disturbed sites facilitates establishment.	 Enforcement of existing regulations is lax Insufficient inspection of incoming materials Lack of phytosanitary procedures at construction sites

1 A3.3.9 Overview of Pathways and Associated Safeguarding Challenges

Pathway	Significance of pathway	Safeguarding challenges
Construction and other equipment	External and internal contamination with pests and soil very common. Contact with disturbed sites facilitates pest establishment.	 Enforcement of existing regulations is lax Insufficient inspection of incoming equipment Lack of phytosanitary procedures at construction sites
Soil contamination	Soil that contains plant pests can adhere to containers, machinery, personal effects, agricultural commodities, shoes, and construction equipment. Numerous pests can be found and can survive for a long time in contaminating soil.	 Insufficient resources for agricultural inspection staff Lack of education about phytosanitary risks and prevention measures Soil-cleaning procedures not in place for equipment moving from Guam to CNMI
Aircraft	Often visit multiple ports in short timeframe. Loading practices can attract pests.	 Inadequate agricultural inspection staffing and equipment Pest entry and contamination during loading/storage of aircraft Inspection very difficult due to large size of aircraft
Maritime vessels	Often visit multiple ports in short timeframe. Loading practices can attract pests.	 GCQA officers not allowed to board/inspect military vessels Inadequate agricultural inspection staffing and equipment Inspection is very difficult due to large size of ships
Propagative material	Plant material may become invasive itself or may be infested with pests. Increased landscaping needs of military and civilian population will likely increase imports of propagative materials. Landscaping activities may also facilitate further spread of already established exotic pests.	 Inadequate agricultural inspection staffing and equipment No weed risk assessment is required for plant importation No code of conduct for nurseries, landscaping businesses, or other entities to promote responsible phytosanitary practices Lack of education about phytosanitary risks and prevention measures Smuggling Very few phytosanitary requirements in place for domestic imports

Pathway	Significance of pathway	Safeguarding challenges
Mail	Plant pests are frequently transported through the mail, both intentionally and accidentally. Internet sales facilitate the movement of pests in the mail. Domestic mail volumes will increase as population of Guam increases.	 Majority of domestic mail is not inspected Lack of education about risks of sending agricultural materials in the mail No existing mail inspection system in some parts of the Micronesia Region Inadequate agricultural inspection staffing and equipment Smuggling Federal regulations hinder the inspection of domestic mail
Potting media	Direct contact with landscapes facilitates spread of pests.	1. Enforcement of existing regulations (sterilization)
Agricultural commodities	Most of the fruits and vegetable consumed on Guam are imported; most of these imports are domestic imports from the continental United States. May be contaminated with a multitude of pests. Agricultural commodity imports will increase as the population of Guam increases.	 No phytosanitary requirements for most domestic imports.
Regulated garbage	Contamination with pests possible. Not a big phytosanitary concern if existing regulations are followed.	1. Enforcement of existing regulations

1

2 A3.3.10 Safeguarding Challenges–General Observations

3 Based on our risk assessment, we identified a number of overarching safeguarding challenges that

4 pertain to all of the pathways discussed. Most of these challenges are not specific to Guam, but exist to

5 some degree in any location where safeguarding activities take place.

6 A3.3.10.1 *Regulations, Guidelines, and Standard Operating Procedures*

7 Within the federal regulatory framework, Guam (and CNMI) are often considered part of the United

8 States and fall under APHIS domestic guarantines (7 CFR § 318) as well as foreign guarantine regulations

9 (7 CFR § 319). For example, commodity imports into Guam are subject to the federal risk assessment

10 process; mail sent to Guam from the United States is considered domestic mail; and the movement of

- 11 WPM between Guam and any part of the United States is considered domestic movement. This
- 12 approach does not take into account Guam's special geographic, biological, and political reality and
- 13 leaves Guam vulnerable to exotic pest introductions. While Guam has the authority to protect itself
- 14 through its own regulations, this is neither economically nor political feasible.
- 15 In addition, regulations do not always sufficiently address existing pest threats, in part because the
- 16 regulations are out of date, and in part because they are not based on an accurate assessment of pest

- 1 risk. Moreover, regulations usually do not provide specific guidance on safeguarding actions. For
- 2 example, regulations give GCQA and APHIS the authority to carry out inspections, but do not specify
- 3 what exactly an inspection entails or how it should be conducted. Such details must be provided by
- 4 separate guidelines or standard operating procedures (SOPs); however, guidelines or SOPs do not
- 5 always exist where they are needed. In addition, the language of some guidelines or SOPs is vague
- 6 enough to allow for a broad interpretation.

7 A3.3.10.2 Phytosanitary Inspection

- 8 Inspection presents an immense challenge in a number of different ways. First, the number of incoming
- 9 items and the time required for their inspection do not permit thorough inspection of all incoming
- 10 items. Second, inspection is hindered by logistical challenges, such as the necessity to unload cargo
- 11 containers for thorough inspection and the lack of the necessary space and equipment for inspection.
- 12 Third, the detection of plant pests is inherently difficult, as these pests tend to be minute, hidden, or
- 13 both. Plant pathogens are practically impossible to detect if the infected plant material is asymptomatic,
- 14 which is frequently the case. Also, inaccurate or imprecise information provided on import manifests
- 15 sometimes makes it difficult for inspectors to identify shipments that contain materials of plant
- 16 quarantine significance. Given these shortcomings, a majority of incoming plant pests routinely escape
- 17 detection, and phytosanitary inspection tends to be overrated as a safeguarding tool.

18 A3.3.10.3 Collaboration

- As in other locations, various entities work together to safeguard Guam against the introduction of
 exotic plant pests. GCQA and USDA-APHIS-PPQ collaborate not only with each other, but also with port
- 21 management, the USPS, various other agencies, and industry on the island. Safeguarding success
- depends on productive and efficient collaboration, and there is considerable opportunity for improving
- existing working relationships. Especially regarding the mail pathway, an effort towards improved
- 24 collaborations seems to be advisable.

25 A3.3.10.4 Education

- 26 Education on several levels is an important component of any safeguarding system: safeguarding
- 27 personnel must receive the necessary training to be effective at their job (e.g., training in pest detection
- and pest identification); military personnel must receive adequate training on the potential impact of
- exotic plant pests and on ways to prevent their introduction and spread; similarly, the general public
- 30 must be made aware of the exotic species problem and of opportunities to support safeguarding efforts.

31 A3.3.10.5 Data

- 32 Reliable data is necessary for assessing pest risk, evaluating the efficacy of safeguarding programs,
- 33 weighing costs and benefits of safeguarding actions, and allocating resources. Lack of reliable data is a
- 34 common problem in the United States; however, in Guam and the Micronesia Region this problem is
- 35 much more pronounced. Pest interception data are not consistently recorded; especially on the side of
- the DoD, no pest interception records seem to exist. Import data often do not distinguish Guam from
- 37 the mainland United States, and reliable import data don't exist for the other Micronesian Region
- countries. There is little information on the number of conveyances and containers processed at the

ports of entry, and data on mail volumes are lacking. The number and type of inspections performed is
 generally unknown.

3 A3.4 RECOMMENDATIONS

4 A3.4.1 Staffing and Infrastructure

- 5 Ensure sufficient staffing (e.g., plant safeguarding specialists, identifiers, surveyors) to 6 accomplish all necessary inspection and quarantine activities in the Micronesia Region. 7 Already insufficient staffing levels will become further strained as a consequence of the 8 military relocation as the workload at airports, maritime ports, the mail facility, and the 9 Plant Inspection Station increases. Quarantine officers with plant health expertise should be 10 on duty to clear cargo and conveyances whenever aircraft or maritime vessels arrive. 11 Quarantine officers must be adequately trained in all aspects of their work and should 12 receive periodic refresher training.
- Ensure availability of necessary equipment. Equipment necessary for effective safeguarding,
 such as hand lenses, microscopes, and computers, must be available to quarantine officers.
 X-ray machines or other appropriate scanning technology and cleaning equipment such as
 power washers must be provided where needed. A sufficient number of lifts must be
 available for sea cargo container inspections. All equipment must be maintained in working
 order over the long term. APHIS manuals provide detailed guidance on necessary
 equipment.
- Establish decontamination sites for cleaning military and other equipment. Such sites must
 be available at all locations where military training exercises will take place and at the ports
 of entry. Sites should contain a quarantine area for storing contaminated equipment prior to
 cleaning. Precautions must be taken to prevent contaminated water to run off into the soil.
 Ensure that wash systems used are effective (see Balbach et al. 2008, Flemming 2008).
- Deploy detector dogs and handlers a) to mail facility for efficient screening of mail for plant
 pests and to establish probable cause for inspection of domestic mail, and b) to airports for
 screening baggage for plant pests.
- 28 A3.4.2 Point-of-entry Activities (Cleaning, Inspection, Treatment)
- Conduct phytosanitary inspection of all arriving conveyances, military and non-military, for
 contaminating plant pests. Inspection must include a thorough search for contaminating
 pests on the exterior and the interior of the conveyance. In the case of military vessels,
 either PPQ safeguarding specialists must be made available to inspect military vessels, or
 GCQA officers must be allowed to inspect military vessels instead of PPQ safeguarding
 specialists.
- Conduct phytosanitary inspection of WPM. An adequate percentage of all domestic and
 foreign, military and non-military, WPM accompanying agricultural and non-agricultural
 cargo must be thoroughly inspected for pests. The help of a statistician should be enlisted to
 determine adequate sample size and inspection protocol. SOPs should be developed to

1 2 3		ensure consistent inspection methods. All inspections and pest interceptions should be carefully documented. Pest interceptions should also be recorded in the relevant APHIS database to be available for analysis that may contribute to safeguarding improvements and
4 5 6 7 8	•	quality control. Conduct phytosanitary inspection of all incoming construction materials for contaminating pests, including materials that have been previously treated or cleaned (due to high chance of recontamination after treatment) and including construction material from the United States.
9 10 11 12	•	Clean and disinfect containers and conveyances that arrive in the Micronesia Region contaminated with soil or exotic plant pests. Follow all current APHIS policies and guidelines. Evaluate the effectiveness of current cleaning methods and improve effectiveness as appropriate.
13 14 15 16 17	•	Properly clean all equipment (construction and military) according to APHIS guidelines prior to entry into any part of the Micronesia Region to remove hitchhiker pests and soil contaminations. Equipment must also be cleaned before moving within the Micronesia Region (between countries, between islands of the same country, and, where appropriate, between areas of the same island).
18 19 20 21 22 23 24	•	Establish an effective mail inspection system on Guam. Follow a similar model as Hawai'i to use detector dogs for establishing probable cause for inspection of first-class USPS packages. Use appropriate scanning technology for all other incoming mail. For mail arriving via Hawai'i, either ensure adequate level of inspection in Hawai'i or else carry out inspection in Guam. Establish effective working relationships to ensure that safeguarding personnel can carry out their responsibilities. Safeguarding personnel must have sufficient access to the postal facility.
25 26 27	•	Treat storage areas with mollusicides or install mollusk barriers to prevent mollusks from infesting WPM and shipping containers. Remove weeds and other contaminants from container and WPM storage areas. Storage areas should be hard surface or gravel.
28	A3.4.3 Re	gulations, Guidelines, and Compliance
29 30	•	Strengthen existing regulations and guidelines for all jurisdictions and consider options for improving pre-border activities that may assist in reducing risks.
31 32	•	Require mandatory training of all construction and contracting companies used by both DoD and public sector developers hired by the Military.
33 34	•	Systematically review all guidelines and SOPs of phytosanitary relevance. Ensure that they are clear, complete, and detailed. Develop guidelines or SOPs where they are lacking.
35 36	•	Enforce full compliance with all applicable existing federal, GovGuam, and military regulations, guidelines, and SOPs. Issue adequate fines for violations.

1 2 3 4	•	Require treatment of all WPM according to ISPM No. 15. All domestic and foreign, military and non-military, WPM entering the Micronesia Region should be required to be compliant with ISPM No. 15. Even though these treatments do not fully mitigate pest risk, they help reduce the presence of pests, especially wood-boring pests.
5 6 7	•	Require phytosanitary treatment of all imported timber, including timber from domestic locations in order to mitigate the risk of pest entry on this pathway. Required treatments should have been scientifically shown to be effective in removing pests.
8 9 10 11	•	Require weed risk assessment for the importation of exotic plant species. Prohibit the importation of all plant species exotic to and not yet naturalized on Guam unless they have been deemed unlikely to become invasive by a weed risk assessment. Exceptions may be made for plants that have been historically imported without becoming invasive.
12 13 14 15	•	Develop best management practices for contractors and construction sites. Work with industry and gain their support in helping to prevent the introduction and spread of exotic plant pests. Implement "clean" practices at construction sites to minimize land disturbance and spread of plant pests.
16 17 18	•	Adopt a voluntary code of conduct for nurseries, landscaping companies, hotels, and other businesses as appropriate to promote the sale and use of native and non-invasive plants. This code of conduct should stipulate that the businesses:
19		o ensure that their staff is knowledgeable on the subject of invasive plants
20		o help educate their customers about invasive plants
21		o immediately report any potentially exotic pest organisms found on their premises
22		o use native plants or non-invasive plants locally sourced
23 24 25	•	Revise the DoD landscape plan by removing plant species that are or have the potential to be invasive in the Micronesia Region or Hawai'i. Request technical support from the University of Guam as appropriate.
26	A3.4.4 Ed	ucation and Training
27 28 29 30 31 32	•	Provide adequate education about the potential negative consequences of spreading plant pests and about ways to prevent pest spread. Provide a list of enterable and prohibited materials. Create awareness of the potential legal consequences of violating the law. Educate people on how they can actively contribute to exotic species prevention efforts. Educate military personnel and dependents; non-military workforce; tourists; the general public; and private industry.
33 34 35	•	Provide training to increase inspection and identification expertise. Safeguarding inspectors (both non-military and military) should receive adequate training on a regular basis teaching them the proper techniques for detecting, extracting, recognizing, and identifying pests. A

1 2			communication network for continuously sharing relevant new information is also recommended.
3 4		•	Provide specific and detailed guidance to military personnel on how to inspect clothing and personal effects for plant pests.
5	A3.4.5	Ad	Iditional Safeguarding Practices
6		•	Implement systematic surveillance for exotic pests, following the model of the Cooperative
7			Agriculture Pest Survey. Surveillance should take place both on and outside of military lands.
8			A transparent and well-documented process of pest prioritization, surveillance, data
9 10			collection, and record keeping must be followed. Communication of survey results
10 11			throughout the Micronesia Region would be an essential part of any survey program. Early detection of new pests increases the chances that these pests can be eradicated or
12			controlled. Consider employing the help of qualified volunteers, such as amateur
13			taxonomists or university students to reduce costs.
14		•	Improve record keeping including recording types and quantities of inbound materials for all
15			jurisdictions, such as agricultural products and origins of such products.
16		•	Conduct periodic surveys of ethnic markets and grocery stores to intercept prohibited plant
17			products, following the model of or cooperating with USDA-APHIS-PPQ Smuggling,
18			Interdiction and Trade Compliance.
19		•	Preferentially load conveyances in a way that minimizes pest entry. For example, avoid
20			nighttime loading because lights attract insects.
21		•	Minimize pest contamination of containers and WPM by:
22			o minimizing storage outdoors
23			o sealing surfaces of storage sites
24			o keeping storage sites clean
25			o controlling pests around storage sites
26			o limiting the use of nighttime lighting around storage sites
27		•	Re-export infested or non-compliant WPM (as opposed to chipping it). Chipped WPM may
28			present a pest risk when the chips are re-used or improperly disposed of.
29		•	Carefully inspect plant material recovered from construction sites for plant pests prior to
30			replanting.
31	A.3.5	AC	CKNOWLEDGMENTS

32 We gratefully acknowledge the individuals listed below for their assistance during this project.

- 1 Reviewers from USDA-APHIS:
- 2 Leslie Newton, Rob McDowell, Mitch Nelson, Jim Warren, Maria Borja, and Gary Cave
- 3 We also thank the numerous people who met with us on our site visits to the Micronesia Region to
- 4 share their expertise and answer our questions.

5

1 A4 TERRESTRIAL VERTEBRATES

- 2 This section of Micronesian Biosecurity Plan—*Methods and Strategies to Manage Invasive Species*
- 3 Impacts to Agriculture, Natural Resources, and Human Health and Safety Project—was prepared by
- 4 APHIS-WS, National Wildlife Research Center, Hawai'i Field Station.⁶ The suggested citation for this
- 5 section is: Wildlife Services, National Wildlife Research Center, Hawai'i Field Station, Methods and
- 6 Strategies to Manage Invasive Species Impacts to Agriculture, Natural Resources, and Human Health and
- 7 Safety Project. 2010. Terrestrial vertebrates. *In* Terrestrial plant and animal health risks associated with
- 8 the U.S. military relocation in the Micronesia Region. United States Department of Agriculture, Animal
- 9 and Plant Health Inspection Service. Washington, D.C.

10 A4.1 UNINTENTIONAL PATHWAYS

11 A4.1.1 Summary

- 12 The movement of the 3rd Marine Expeditionary Unit from Okinawa to Guam and associated actions will
- 13 greatly increase maritime and air traffic, cargo movement, and military training exercises. As a result,
- 14 the potential for the unintentional (Section A4.1) and intentional (Section A4.2) transport and
- 15 introduction of terrestrial vertebrate species will also increase. A high management priority is
- 16 preventing movement of the brown treesnake (*Boiga irregularis*) (hereafter, BTS) from Guam and
- 17 Saipan; hence air and seaport biosecurity measures include screening of departing aircraft and cargo
- 18 exports. The transport and introduction of terrestrial vertebrate species within the Micronesia Region
- 19 has the potential to negatively impact the region's human health and safety, economy, and ecology.
- 20 In this section, we conducted a pathway-based risk assessment to determine the means by which
- 21 terrestrial vertebrate species are unintentionally transported from one location to another in
- 22 association with the military relocation. We used methods developed by the National Invasive Species
- 23 Council and the Aquatic Nuisance Species Task Force to identify routes of transport that were related to,
- 24 and affected by, the military mission; these routes were organized as pathways involving air
- transportation (the aircraft itself), water transportation (the vessel itself), cargo and cargo conveyance
- transportation, and transportation of people and baggage. We quantitatively ranked pathways based on
- 27 the numbers and types of species they could transport, frequency of pathway use, species control
- 28 measures currently used, characteristics of the pathway or species, and regulatory procedures currently
- in place governing the specific pathway. Each pathway was assigned to an impact category based on
- 30 whether the species involved could harm human health and safety, the economy, or the ecology of the
- 31 region.
- 32 Most pathways evaluated were rated as high risk because they all had the potential to transport species
- that could harm human health and safety. Species of particular concern are BTS and rodents because
- 34 these species could be transported in the majority of the pathways. Pathways with the highest risks

⁶ We gratefully acknowledge the following reviewers from USDA-APHIS for their assistance during this project: Leslie Newton, Rob McDowell, Mitch Nelson, Jim Warren, Maria Borja, and Gary Cave. We also thank the numerous people who met with us on our site visits to the Micronesian Region to share their expertise and answer our questions.

- 1 were related to the transport of military cargo that is associated with the relocation and for use in
- 2 training exercises and deployment missions; military field missions and training exercises have the most
- 3 potential to place gear and personnel in areas where the BTS occurs or could likely establish if
- 4 introduced. Additionally, there are insufficient resources to meet current inspection requirements and
- 5 demand, and military activities are expected to exacerbate the problems of an already burdened
- 6 biosecurity system. For example, even if communications occur, either formal or informal, between the
- 7 military, customs officials, and agricultural officials on Tinian when an inspection is required, the
- 8 response capabilities do not exist, thereby preventing adequate inspections from occurring. Inspections
- 9 of aircraft and vessels are focused on preventing the movement of agricultural pests and vectors of
- 10 disease; therefore the likelihood of detecting terrestrial vertebrate species is decreased. Short
- 11 transportation durations such as on aircraft and military high-speed vessels increase the probability of
- 12 species survival during transport. Currently, GCQA can inspect military vessels and aircraft, unless the
- 13 craft is carrying classified cargo, is actively engaged in warfare, or has already been pre-cleared. The
- 14 least amount of risk was associated with fruits and vegetables as these are inspected closely, although
- 15 only a portion of each shipment gets inspected.
- 16 Preventing the transport and introduction of terrestrial vertebrate species in the Micronesia Region will
- 17 require a high degree of cooperation among agencies and increased awareness of the risks associated
- 18 with invasive species. Additional resources like funding and enforcement are necessary to improve
- 19 inspection procedures, maintain efficiency in current control measures, and allow for a higher level of
- 20 biosecurity for the region. It is far more cost-effective to prevent the movement of species in the first
- 21 place, than to implement management for the control and eradication of species that become
- 22 established.

23 A4.1.2 Introduction

24 A4.1.2.1 Methods

- 25 The risk analysis process we used was developed jointly by the NISC Prevention Committee and the 26 Aquatic Nuisance Species Task Force (ANSTF) collaborating as the Pathways Work Team in support of 27 the NISC Management Plan (ANSTF and NISC 2007). Although some details of this risk analysis method 28 did not always fit well with data on terrestrial vertebrate invasive species, the stepwise analysis allowed 29 us to elucidate all of the potential risks. Thus, the absolute value of the risk score was not as important 30 as the relative evaluation compared to other pathways and the identification of risk factors. Our risk 31 analysis is pathway-based, meaning it focused primarily on the means by which species are transported 32 and introduced, as well the species being moved. We identified the mission-related pathways in the 33 Micronesia Region (associated with the military relocation), and then assessed those pathways based on
- 34 the species likely to be transported in each.
- 35 The risk of transporting and introducing terrestrial vertebrate species for each pathway is evaluated
- 36 based on a three-step nested process that assigns a risk factor based on aspects like the type of
- pathway, the species that may be transported, and current biosecurity measures in place in the region.
- 38 First, mission-related pathways are identified, and each is then assessed based on a list of potentially
- invasive species that have been, or are likely to be, transported through each pathway. Impact category

- 1 rating for a pathway depends upon the species that may be transported in that pathway; impacts, in
- 2 descending order, are to human health and safety (Impact Category A), the economy (Impact Category
- B), and the ecology (Impact Category C). Thus, a species that poses a human health risk is assigned the
- 4 highest category even though the number of people that are affected by the health risk is small
- 5 compared to those affected economically (ANSTF and NISC 2007). Second, pathway scope level is
- 6 evaluated based on the geographic area potentially affected by species transport and introduction. This
- 7 ranking uses the number of incidents that may occur and how large an area may be affected. A pathway
- 8 that provides for multiple invasive species across international boundaries is ranked the highest,
- 9 whereas a pathway limited to a single potential event in a localized area is ranked the lowest. For
- 10 example, risk could be intra-island (Pathway Scope I), inter-island (Scope II), between island groups
- 11 (Scope III), between regions (Scope IV), and international (Pathway Scope V).
- 12 Third, the pathways are then evaluated according to a fixed set of criteria (16 questions) that capture
- 13 the capacity of the pathway to transport invasive species and the likelihood that the invasive species will
- 14 move through the pathway undetected in sufficient numbers to establish an incipient population. The
- 15 16 questions addressed issues pertaining to a) probability of species transport, b) invasiveness of
- 16 species, c) the attributes of the pathway related to species movement, and d) control-interdiction-
- 17 eradication methods. Each question was rated on a whole number scale of 0-10 (0 = No Risk) (Table A4-
- 18 1). Risk ratings were science based and supported by quantitative datasets, peer-reviewed scientific
- 19 literature, and expert opinion and expertise (NISC 2005; ANSTF and NISC 2007). Information content was
- 20 evaluated in risk assessments by criteria such as if it was out of date, scant in detail, or not available,
- 21 and/or if information was lacking for a pathway, or for a species not typically targeted for detection,
- 22 able to escape detection and/or interdiction methods in use, or detected incidentally and never
- 23 reported. Where species- and pathway-specific information was lacking, indirect information was used
- to supplement assessments. Such information included temperature-monitored shipments of laboratory
- 25 mice in experimental studies on survival rates during air transport, as an indication of thermal conditions
- 26 experienced by a hitchhiker (Syversen et al. 2008), or experiments determining ship stowaway rates of
- 27 rodents within a specific commodity (Baker 1994).

Table A4-1: Whole Number Risk Level Determination Used For Assessing Each of the 16 Evaluation Criteria

Whole number level determination	Level descriptor
Level 0	No Risk
Level 1-2	Extremely Low Level of Risk
Level 3-4	Moderately Low Level of Risk
Level 5-6	Medium Level of Risk
Level 7-8	Moderately High Level of Risk
Level 9-10	Extremely High Level of Risk

- 32 assessment and thus was included in the analyses (Caley et al. 2006; ANSTF and NISC 2007). If there
- 33 were unknowns, we could not be 100% certain of the risks involved; therefore, ratings represented how
- 34 certain we were in our assessment of risks. Uncertainty was rated on a whole number scale of 1-5 (1 =

³⁰

³¹ Critical to the evaluation process was rating uncertainty, which exists to varying degrees in any risk

1 slightly uncertain) (Table A4-2). A general rationale for the uncertainty rating, such as flaws in

- 2 methodology (Table A4-3), was coupled with specific details to provide justification. For example, the
- 3 increased use of technologically advanced military vessels and aircraft in the region is a political
- 4 impediment because biosecurity resources are already taxed, and a reason for biological unknowns
- 5 because pathways are new, hence they lack information such as species-interception data.
- 6

Table A4-2: Whole Number Ratings of Uncertainty in Risk Assessments

Whole Number Uncertainty Level	Uncertainty Descriptor
Level 1	≥ 95 percent confident of assessment (slightly uncertain)
Level 2	80 percent – 94 percent confident of assessment
Level 3	65 percent – 79 percent confident of assessment
Level 4	50 percent – 64 percent confident of assessment
Level 5	≤ 49 percent confident of assessment (highly uncertain)

7

8

Table A4-3: General Basis for Uncertainty in Risk Assessment Ratings

Basis of Uncertainty
Flaws in methodology
Lack of expertise
Lack of issue coherence
Biological unknowns
Insufficient information
Political impediments
Other-Define

9

10 Numerical scores for the 16 questions were averaged for pathway risk rank; uncertainty ratings were

also averaged and factored into risk ratings. Each pathway receives a risk score based on the

12 combination of these three steps: a risk impact category (to human health, economy, ecology), a

13 pathway scope level (local to international), and pathway risk ranking, which were used to determine

14 the scale of invasiveness from a tabulated scoring ranging from 1 to 200; scores below 50 were assumed

to have no harmful impact, from 51 to 100 were considered to be ecologically significant, from 101 to

16 150 economically significant, and from 151 to 200 significant to human health and safety (ANSTF and

17 NISC 2007). The final numerical score provides a rough index to prioritize the pathways for significance.

18 Rationale for each final risk rating was given in brief narrative format, followed by a list of specific risks

19 identified for that pathway.

20 The Pathways Work Team grouped pathways under three umbrella categories of Transportation (T),

21 Living Industry (L), and Miscellaneous (M). Pathways were assessed for the potential to unintentionally

22 transport terrestrial vertebrate hitchhikers, defined as terrestrial vertebrate species unintentionally

23 moved to a different location in cargo, packing material, or a shipping container used for transport, or

- on/in the conveyance of transport (Meissner et al. 2009). These pathways have been linked to the rapid,
- worldwide movement and spread of invasive species (Burgiel et al. 2006; Meyerson and Mooney 2007;
- Westphal et al. 2008; Hulme 2009; Osborn 2010). We defined an invasive species as a nonnative species
 whose establishment causes or is likely to cause harm to human health and safety, the economy
- including agriculture, or the ecology of places where they have been introduced (NISC 2005). Expected

- 1 increased activities in these pathways during and following the proposed military relocation further
- 2 increases the probability of unintentionally transporting invasive terrestrial vertebrate species
- 3 throughout the Micronesia Region (Westphal et al. 2008).
- 4 Unintentional transport of hitchhiking terrestrial vertebrate species occurs in a number of ways.
- 5 Hitchhiking species may initially become attracted to certain physical or chemical conditions. Examples
- 6 include rats (*Rattus spp*.) nesting in aircraft wheel wells (Vice 2010c), BTS sheltering inside shipping
- 7 containers (Fritts et al. 1999), amphibians such as coqui frog (*Eleutherodactylus coqui*) laying eggs
- 8 among nursery plants and associated materials (Christy et al. 2007c), and mice (*Mus spp*.) feeding on
- 9 grain and garbage shipments transported overseas (Baker 1994). Hitchhiking might also result when
- 10 intentionally transported species escape en route from cargo holds (Graglia 2003; TMG 2009). The
- swimming ability of some hitchhiking species, like rats and lizards, enables them to jump ship in
- 12 favorable scenarios, such as when the vessels are close to shore (Perry et al. 2006; Russell et al. 2007;
- 13 Peacock 2010).
- 14 Species lists were generated using those species known to be successful invaders. Only those species
- 15 present at the origin site but not present at the destination site were used except for rodents, which can
- 16 be exposed to a disease present at the origin site that is absent at the destination site, and therefore
- 17 have the potential to spread disease if they reach the destination site. Species presenting a human
- 18 health impact are considered high priority. Species of snakes, particularly BTS, and rodents like rats were
- included due to their impacts on human health, economic interests, and the ecology (Brennan 1980;
- 20 Baker 1994; Stenseth et al. 2003; Kurle et al. 2008; Vidal 2008; CDC 2010e).
- 21 A primary management objective in the Micronesia Region is to prevent the spread of BTS from Guam
- 22 (Vice et al. 2009). The risk assessment accounted for the potential to transport and spread BTS within
- the Micronesia Region (Engeman et al. 1998b; Fritts et al. 1999; Wiles et al. 2003; Rödder and Lötters
- 24 2010; Shwiff et al. 2010). BTS presents a unique circumstance in terms of biosecurity; whereas most
- 25 customs and quarantine inspections occur upon arrival and importation of goods into a country, BTS
- 26 inspections take place upon departure and export of goods (Vice et al. 2009). Many of the small
- 27 amphibians and lizards that could also be potentially transported can also become a prey base for BTS
- 28 (Pitt et al. 2005, Christy et al. 2007a, Christy et al. 2007c).
- 29 Information is gravely lacking on the science of species survival, or the physical environment
- 30 experienced by species during varying transport situations, primarily because the science of biological
- 31 invasions is relatively new (Wonham 2006), the research of species survival is complex in considering
- 32 myriad factors and their combinations (Meyerson and Mooney 2007), and because the global
- 33 movement of species is increasing faster than our ability to understand the consequences (Hulme 2009).
- 34 Assessment of species movement was associated with pathway and species aspects such as the
- 35 conduciveness of a pathway to transport species, the probability of species survival during transport,
- 36 probability of survival in the introduced ecosystem, and the biosecurity measures in place. For example,
- 37 species survival during transport depends upon several factors, including the type of species, an
- 38 individual's fitness, the duration of transport, and the thermal environment experienced by the
- 39 hitchhiker (Syversen et al. 2008; Vice and Pitzler 2008). The type of species and its fitness will determine

- 1 the animal's ability to deal with stressors like temperature extremes, starvation, and dehydration, as
- 2 observed in a cat (Felis catus) that survived 17 days in a goods container shipped overseas from Israel to
- 3 Britain (Associated Press 2006). Reptiles can endure long durations without food and water, as
- 4 evidenced by a BTS that survived 7 months in a crate of household goods on a cargo ship from Guam to
- 5 Texas (USGS 2005a).
- 6 Temperature variations and extremes during transport influence species survival. For ocean transport,
- 7 thermal fluctuations and extremes are more likely in surface-shipped freight than for freight transported
- 8 below decks out of the elements, the latter being more conducive to species survival (Vice and Pitzler
- 9 2008). Monitored air shipments of laboratory mice indicated that temperature variations and extremes
- 10 were more common during international versus domestic flights, when freight handlers used
- 11 commercial over private aircraft, and on transport routes with stopovers (Syversen et al. 2008). Survival
- 12 also depends upon the availability of food and shelter during transport. For example, feral mice can
- 13 stow away in garbage, hay, grain, household goods, dog food, mattresses, and tires (Baker 1994). A
- 14 combination of these factors likely influences the probability of species survival (Vice and Pitzler 2008).
- 15 Several of the species listed in this risk assessment have characteristics that would allow them to survive
- 16 during transport, e.g., the ability to survive periods without food or water, or endure varying thermal
- 17 environments during transport, such as the cold temperatures of aircraft cargo holds. House mice can
- 18 survive short durations without food, and can adapt to gradual, rather than sudden, decreases of water
- 19 intake (Haines et al. 1973; Newsome et al. 1976). In laboratory experiments, musk shrews (*Suncus*
- 20 *murinus*) survived 32 hours of fasting and lived up to 25 days on 25% of their normal daily food
- 21 consumption (Wayne et al. 1991; Yasuhara et al. 1991).
- 22 For the frog species *Hyla cinerea* (American green tree frog), the presence of a cutaneous barrier
- prevents excessive water loss (Wygoda and Williams 1991; Wygoda and Garman 1993); in laboratory
- 24 experiments, this species endured a week of starvation and a 37% loss of body water (Layne Jr. et al.
- 25 1989). Arboreal frogs of the genus Litoria have lower rates of evaporative water loss than arboreal frogs
- in North America, also due to a cutaneous lipid barrier (Main and Bentley 1964; Buttemer 1990;
- 27 Christian and Parry 1997). For *Rana sylvatica* (wood frog), a terrestrial hibernator, the ability to survive
- 28 temperatures ranging from 1.5°C to 15°C and withstand long periods submerged in ice water (Light
- 29 1991; Muir et al. 2007) demonstrates the variable thermal environments tolerated by this species during
- 30 transport.
- 31 The green anole (*Anolis carolinensis*) can also endure periods of starvation. In one laboratory
- experiment, the species was able to withstand up to 12 days of starvation (Windell and Sarokon 1976;
- Brown and Griffin 2005), and in another, they survived a very restrictive food intake regime for 4 weeks
- 34 (Speedy and Mumme 1994). Other laboratory studies indicate green anoles are able to acclimate to and
- 35 withstand temperatures ranging from 10°C to 35°C (Ragland et al. 1981; Art and Claussen 1982). In
- 36 response to conditions of low humidity, the green anole can decrease the rate of cutaneous evaporative
- 37 water loss, possibly through the deposition of lipids in the skin (Kobayashi et al. 1983; Kattan and
- Lillywhite 1989). In laboratory experiments, BTS were able to survive temperatures as low as -5°C for 1
- hour, with half of those surviving temperatures up to 39°C (Christy et al. 2007b). Boa constrictors (*Boa*

- 1 *constrictor*) were able to survive up to 168 days without food in the laboratory (McCue 2008). Southern
- 2 ringneck snakes (*Diadophis punctatus*) withstood temperatures ranging from 3°C to 36°C, but could not
- 3 survive for extended periods of time at 36°C (Henderson 1970). Burmese pythons (*Python molurus*
- 4 *bivittatus*) can go up to a year without eating (Starck and Beese 2001, 2002). Red-sided garter snakes
- 5 (Thamnophis sirtalis parietalis) survived for a month without food at 25°C in the laboratory (Starck and
- 6 Beese 2002). Two species of habu (*Trimeresurus elegans and Trimeresurus flavoviridis*) have been
- 7 reported to go for 2 to 3 years without food (Kamura and Nishimura 1992).
- 8 We factored in the likelihood of species establishing populations at arriving destinations, or the
- 9 opportunity for species to establish extralimital populations in assigning risk ratings (Livo et al. 1998;
- 10 Christy et al. 2007c). The likelihood of species establishing populations focused on either species-related
- 11 or pathway-related aspects. Species-related aspects included assessments of the numbers, types, and
- 12 frequency rates of species being moved, the viability of transported individuals, if species are difficult to
- 13 detect within introduced ecosystems, if species are habitat generalists, and if species are further spread
- by human activity. Pathway-related factors included whether introductions are possible at multiple
- points of entry, frequency of pathway use, the types of screening procedures in practice at an entry or
- 16 departure point, and also whether the pathway itself was conducive to moving the species.
- 17 Risk assessments accounted for cumulative effects of species transport and introduction. Alhough the
- 18 cumulative effects of species introductions remain largely unknown (Baker 1994; Wonham 2006;
- 19 Ricciardi 2007; Caut et al. 2008; Vidal 2008), repeated releases over an extended time period will
- 20 increase the chance of successful invasion simply because the release "experiment" is repeated many
- 21 times under different biotic and abiotic conditions, including different climates and seasons, fitness
- 22 condition of released animals, and numbers of natural enemies present (Bomford 2008). Cumulative
- 23 effects include invasive genes that spread among native populations rapidly and insidiously; invasive
- species hybridizing with native species can have biological, aesthetic, and legal implications. For
- 25 example, populations of threatened California tiger salamanders (Ambystoma californiense) are at risk
- 26 of losing federal protection as a listed species and becoming genetically extinct because of the rapid
- 27 spread and introgression of introduced alleles from barred tiger salamanders (A. *tigrinum mavortium*)
- 28 (Fitzpatrick et al. 2010). Further, it is expected that global climate change will exacerbate the worldwide
- 29 problem of species invasions (Zhang et al. 2006b; Ward and Masters 2007; Sommer et al. 2010),
- 30 resulting in uncertain long-term impacts. Such influence is evident in cane toads (*Rhinella marina*)
- 31 introduced into Australia; the species is rapidly expanding its range in part because of changing
- 32 environmental and habitat conditions (Christy et al. 2007c). Range expansion by introduced species
- allows them the ability to exert greater predation and competition pressures on natural ecosystems
- 34 (White et al. 2008; Greenlees et al. 2010; Martin and Pfennig 2010).
- 35 Because preventive measures are touted as best management practices, the risk assessment took into
- 36 account operational biosecurity measures in place for preventing the introduction of terrestrial
- vertebrate species (CDF and WWF 2002; MAF 2003; VPC 2007; Bomford 2008; Australian Government
- 2009;, Biosecurity New Zealand 2009a; CDF 2009; Galapagos Conservancy 2010). Risks were highest
- 39 where efforts to prevent the transport of species were lowest. Risks were associated with gaps in
- 40 biosecurity measures resulting from factors such as insufficient port screening capabilities (staff,

- 1 equipment, etc.) (Wonham 2006, pg. 298), and regulatory provisions made for the military. For example,
- 2 although military aircraft departing Guam undergo APHIS canine inspection for BTS, for urgent or
- 3 medical missions aircraft may depart immediately without BTS inspection, thereby increasing the risk of
- 4 species transport. The risk assessment also included aspects such as whether control measures are
- 5 known, available, and effective, and whether control and eradication costs are feasible.
- 6 There were varying degrees of overlap among pathways. Overlap between military and civilian pathways
- 7 resulted from the common use of facilities, such as military aircraft using commercial airport facilities
- 8 (DeGuzman 2009). Overlap can occur when a species is able to access another pathway from the one it
- 9 is in currently. For example, species may escape from cargo into a craft's recesses, or vice versa, as for
- 10 escapees from a military aircraft carrier (vessel) to a staged aircraft (cargo). Overlap could also occur if
- animals are being intentionally transported, such as for research or for the pet trade, or as personal
- 12 pets, and escape during transport (unintentionally) into a pathway.
- 13 Limited time and resources dictated the exclusion of some pathway assessment. We chose to focus on
- 14 pathways associated with the relocation that seemed most likely to unintentionally transport terrestrial
- vertebrate invasive species. Cargo was not addressed as a single pathway because cargo and cargo
- 16 conveyance transportation is complex; rather, cargo and conveyances, and their transport means, were
- addressed as they pertain to military activities in the region. Because of time constraints, not all sources
- 18 of cargo were considered in each pathway; e.g., for plants transported in food-related pathways, the
- 19 only source considered was the continental United States. Further, mail was not addressed as an
- 20 unintentional pathway because it was presumed species moving in mail were most likely being
- 21 intentionally transported, either legally or illegally; however, mail cargo and conveyance pathways are
- 22 considered because they are capable of transporting species that escape from other pathways.

23 A4.1.3 Risk Assessment

24 A4.1.3.1 Air Transportation

- 25 The air transportation pathways focus on the aircraft itself as the mode of species transport. The term
- 26 'aircraft' includes both fixed and rotary-wing aircraft in military, commercial, and private sectors.
- 27 Different types of military, commercial, and privately owned aircraft currently visit, are home-based, or
- routinely operate on Guam, with air transportation traffic in all three sectors expected to increase from
- 29 military activities during and after relocation. Plans for the relocation include training and field exercises
- 30 conducted on the islands of Tinian, Rota, and Saipan, which involve aircraft operations from Guam and
- 31 from aircraft carriers.
- 32 Air transportation pathways are capable of unintentionally transporting mammals, reptiles, amphibians,
- 33 and birds (Table A4-4). The Department of Transportation estimates that more than 2 million live
- 34 animals are transported each year in passenger cabins and cargo holds (DOT 2005) as pets, laboratory,
- 35 or medical research animals, or as a commodity in the wildlife trade, demonstrating the conduciveness
- of air transportation pathways in moving species and supporting species survival during transport (IATA
- 2010). Military forces may be required to deploy virtually anywhere in the world, with great potential
- 38 for inadvertently spreading or introducing terrestrial vertebrate species (Dalsimer 2002).

Class	Scientific name	Common name	Risk type ^a	
Amphibians	Eleutherodactylus coqui	Coqui frog	ECN, ECL	
	Kaloula pulchra	Asian painted frog	ECL	
	Polypedates leucomystax	Common tree frog	ECL	
Birds	Padda oryzivora	Java finch	ECN	
Mammals	Mus musculus	Common mouse	H, ECN, ECL	
Reptiles	Boiga irregularis	Brown treesnake	H, ECN, ECL	
H = health, ECN = economic, ECL = ecological.				

Table A4-4: Invasive Species Transported in the Air Transportation Pathway

2 3

1

4 Terrestrial vertebrate hitchhikers have been found aboard military and commercial aircraft (Brink 1968,

5 U.S. Navy 2001). Incidents with military aircraft include BTS, and illustrate the ability of BTS to be

6 transported over a large geographical region on aircraft (Table A4-5) (Claiborne 1997; USGS 2005a).

7 Hitchhikers aboard civilian aircraft include rodent pups discovered by APHIS-WS inspectors in the rear

8 wheel well of an aircraft that had landed on Guam in March 2010 (Vice 2010c). Both live and dead mice

9 have been found within aircraft cabins (Michaels 2005; Bodry 2008; Moriarty 2010). Java finches (*Padda*

10 *oryzivora*) were found within an aircraft cargo hold (Vice 2009). Four, 6-inch-long pythons escaped from

an "appropriate" shipping container during a domestic Qantas flight over Australia and were never

12 found upon arrival by luggage handlers or afterwards by fumigators (TMG 2009). Birds common around

13 airport facilities such as house sparrows (*Passer domesticus*), starlings (*Sturnus vulgaris*), pigeons

14 (Columba spp.), and mynahs (Acridotheres spp.) attract predatory reptiles and rodents that may then

15 enter aircraft (Brink 1968; Christy et al. 2007c; Gandhi 2009; Cohen 2010).

16

Table A4-5: Examples of BTS Transport in Military Aircraft

Location	Year	Number of snakes found	Aircraft type
Kwajalein Atoll	1979	1	Cargo plane
Darwin, Australia	1984	1	B-52 bomber
Kadena AFB, Okinawa	1992	1	unknown
Hickham AFB, Hawai'i	1997	1	Cargo plane

17 18

Source: Claiborne 1997; Rodda et al. 1999b; USGS 2005a

19 Guam's population is expected to increase due to the military relocation in both military and

20 commercial sectors, thereby increasing air transportation activity throughout the region. Such activity

21 includes military travel for training and services deployment. An increase is expected in military and

22 civilian inter-island travel for recreation and tourism in the region, the latter necessary for regional

- economic growth. Travel may also increase for family visits to and from abroad. On Saipan, tourism is an
- economic driver alongside manufacturing. Rota boasts increasing economic development and legalized
- 25 gambling, and has an emerging tourism industry that targets service members. Tinian's primary
- 26 community, San Jose, is agricultural. From 2000 to 2005, 90% of tourists visiting CNMI came from East
- and Southeast Asia (NOAA 2005). The expected increase in commercial air transportation traffic is
- 28 evident in the scope of improvements underway at airports on Saipan, Tinian, Rota, and Guam (CPA
- 29 2007a, b; Todeno 2009; Deposa 2010; Guam ABWPIA 2010; Saipan Tribune 2010). Increased air traffic
- 30 will increase the risk of vertebrate invasive species being transported on aircraft.

1 A4.1.3.1.1 Commercial Air Traffic

- 2 Commercial aircraft arrive and depart Guam at A.B. Won Pat International Airport, hereafter Guam
- 3 International Airport, which serves "over 300 flights per week" (Guam ABWPIA 2010). These flights
- 4 consist of daily international cargo and passenger transport. Traffic consists mainly of local aviators and
- 5 inter-island taxi traffic, combined and referred to herein as commuter traffic (Table A4-6). Seven
- 6 international airlines and six air freight couriers operate out of the Guam International Airport (WPIAA
- 7 2010b, a). Guam's commuter airlines include Freedom Air, Cape Air, and Pacific Island Aviation. Private
- 8 jet planes traveling through the area are provided with full executive jet service and maintenance
- 9 through Aviation Concepts, Airport Group International, and Guam flight services. The airport has 21
- 10 aircraft parking positions with 18 common use terminal gates (GEDA 2010). GCQA is available during
- 11 scheduled aircraft operations and upon prior arrangement with field supervisors.

Table A4-6: **Airport Operational Statistics for Guam and CNMI International Airports** 12

	Guam ^a	Tinian ^b	Saipan ^c	Rota ^d
Aircraft based on the field	83	6	22	_e
Single engine airplanes	20	4	14	-
Multi-engine airplanes	10	2	8	-
Jet airplanes	52	-	-	-
Helicopters	1	-	-	-
Average aircraft operations/day	108	36	108	127
Percent commercial flights	55	<1	18	27
Percent air taxi flights	24	98	61	69
Percent local general aviation flights	21	1	2	3
Percent transient general aviation flights	<1	<1	16	<1
Percent military flights	<1	<1	1	<1

- 13 14

For the 12-month period ending 04 May 2007 (AirNav 2010b).

- b For the 12-month period ending 04 May 2009 (AirNav 2010d).
- с For the 12-month period ending 31 December 2007 (AirNav 2010a).
- d For the 12-month period ending 08 May 2008 (AirNav 2010c). е
- 16 17

15

18

19 The Francisco C. Ada Saipan International Airport houses several major airlines and a commuter

- 20 terminal. Commuter traffic makes up the majority of the flights to and from Saipan (see Table A4-6). The
- 21 major airlines are Asiana, Delta, United Airlines, Northwest Airlines, China Southern, Air China, Shanghai
- 22 Airlines, China Eastern, and All Nippon Airways. They provide direct flights from Guam, Japan, Korea,
- 23 Hong Kong, Manila, and China. Cape Air, Star Marianas, and Freedom Air provide commuter services to
- 24 Tinian, Rota, and Guam (CPA 2007b; Deposa 2010; FlightStats 2010; POI 2010). The airport operates 24
- 25 hours, 7 days a week and has 24-hour availability of operating aircraft rescue personnel and equipment
- 26 (CPA 2007b). Ground-handling services are provided by POI Aviation Services which is affiliated with Tan
- 27 Holdings Company (POI 2010). Immigration and customs officials are available during scheduled
- 28 operations, or by prior arrangements with the chief of Immigration Saipan (AirNav 2010a).
- 29 The majority of flights to and from Tinian are commuter flights (see Table A4-6). Tinian is serviced by
- 30 Freedom Air, operating daily flights, and the privately chartered Star Marianas Air that provides services
- 31 for the Tinian Dynasty Hotel & Casino customers (CPA 2005). Construction of a high-speed taxiway is

Data unavailable.

- 1 currently being advertised for bid and is expected to increase traffic (AirNav 2010d). Ongoing
- 2 construction of a new departure terminal is slated to be finished in September 2010 (Saipan Tribune
- 3 2010). The airport is equipped for night operation, with night flights from Saipan and Guam for the hotel
- 4 and casino (CPA 2005). Immigration and customs officials are available during scheduled operations, or
- 5 by prior arrangements with the chief of Immigration Saipan. The airport is also closed to unscheduled
- 6 flights of carriers with more than 10 passenger seats without 24 hours' written notice to the airport
- 7 manager (AirNav 2010d).
- 8 Traffic at the Rota International Airport also consists mainly of commuter flights, primarily from Saipan
- 9 and Guam (see Table A4-6). Commuter airlines include Freedom Air and Cape Air, the latter a United

10 Airlines Connection partner. Cape Air is suspending flights to Rota as of 5 October 2010 due to required

- scheduled maintenance on the ATR aircraft currently in service (PNC 2010). The airport is equipped for
- 12 nighttime operations (CPA 2007a). Immigration, customs, and quarantine officials are available during
- 13 scheduled aircraft operations and upon prior arrangements with field supervisors (AirNav 2010c).
- 14 United Airlines and its affiliates were selected as representative of these pathways, although other

15 carriers provide similar services (Table A4-7) (United Airlines 2010). The flights listed in Table A4-7 are

16 the flights that were evaluated and are by no means the only flights to and from Guam. Additionally,

17 there are other carriers in the region other than United Airlines; however, many of their flights are

18 similar to United's and are not listed here. From the continental United States, all other major carriers

- 19 route through either Hawai'i or Japan.
- 20 21

Table A4-7:Representative Flights to and From Guam on
United Airlines and Its Affiliates

Flight origin	Flight destination	Number of flights/day
Guam	Tokyo, Japan	3
Honolulu, Hawai'i	Guam	2a
Guam	FSM and RMI	1b
Guam	Palau	1
Guam	Saipan	6

22 23 ^a One flight is nonstop. The other flight makes five stops in Majuro (RMI), Kwajalein (RMI), Kosrae (FSM), Pohnpei (FSM), and Chuuk (FSM).

24

^b Stops in Chuuk (FSM), Pohnpei (FSM), Kosrae (FSM), Kwajalein (RMI), and Majuro (RMI).

25 26

A4.1.3.1.2 Military Air Traffic

27 Military air traffic is expected to increase during and after the relocation as personnel are moved and

- training exercises increase. Military activities using air transportation pathways include those by the U.S.
- 29 Transportation Command which oversees the movement of military personnel and equipment via
- 30 aircraft, the U.S. Air Force Air Mobility Command that provides strategic and tactical airlift support for
- 31 military operations by moving personnel and cargo, and the movement of military cargo not consigned
- 32 to commercial carriers that would be transported by Air Mobility Command aircraft. Aircraft arrivals at
- 33 Andersen AFB on Guam include both military and civilian flights resulting from training exercises,
- 34 transporting military dependents, and moving cargo. Military aircraft are used in medical or other types

- 1 of emergency missions, and these aircraft can depart Guam with little or no advance notice or BTS
- 2 inspection. Aircraft operations for military training purposes are conducted by the Army, Marine Corps,
- 3 Air Force, and Navy (U.S. Navy 2009j). Additional aircraft will be housed on Andersen AFB by the Marine
- 4 Corps associated with the relocation, and additional training activities will occur (U.S. Navy 2009a).
- 5 On Tinian, the Marianas Island Range Complex draft EIS/Overseas EIS (U.S. Navy 2009j) identifies three
- 6 range activities (strike warfare and two amphibious warfare activities) that presently include aircraft
- 7 training (Table A4-8). Aircraft for these activities may come from the airfield or be staged on an aircraft
- 8 carrier. The North Field on Tinian is an abandoned and unmaintained World War II era airfield with four
- 9 runways. Two are abandoned and overgrown, one is used for military fixed-wing and helicopter
- 10 activities, and the other is used for parachute drops and helicopter activities.
- 11

Table A4-8: Range Activities on Tinian Utilizing Aircraft

Training exercise	Type of aircraft utilized	Number of sorties/year ^a
Strike warfare (combat search	SH-60, MH-60, HH-60, CH-53, C-17, C-	≤ 75
and rescue)	130, V-22	
Amphibious assault warfare	H-53, H-46, MV-22, UH-1, AH-1, AV-8	≤ 5
Amphibious raid warfare	H-53, H-46, MV-22, UH-1, AH-1, AV-8	≤ 2

12 13 ^a A sortie is defined as an operational flight by a single aircraft, as in a military operation.

- 14 Training missions associated with various aircraft staged on a carrier are identified in the Marianas
- 15 Island Range Complex draft EIS/Overseas EIS, but actual numbers are difficult to come by (U.S. Navy
- 16 2009j). Should the carrier transit from Guam to CNMI, aircraft can redeploy rapidly with little time for an
- 17 invasive species to leave the aircraft, particularly if this transfer occurs during daylight. Aircraft that are
- 18 unloaded from the carrier while in port are considered cargo (U.S. Navy 2009b).

19 A4.1.3.1.3 Aircraft Inspection

- Currently, biosecurity inspection procedures differ for military and commercial aircraft, between arriving
 and departing crafts, among the region's airport security systems, and according to species of concern.
 Because inspections of any aircraft departing Guam, commercial or military, are primarily designed to
 detect BTS (BTS CEC 1996; USAF 2007), other species not specifically targeted have the potential to be
- 24 missed or overlooked. Arriving military and commercial aircraft are not usually inspected for terrestrial
- vertebrate species by APHIS-WS unless an incident has been reported aboard (Vice 2010a).

26 Inspections for BTS

- 27 A Brown Treesnake Control and Interdiction Plan was developed by the Navy to prevent the movement
- of BTS off of Guam in response to Executive Order 13112, Invasive Species (The White House 1999; U.S.
- Navy 2005b). Executive Order 13112 made it the responsibility of all federal agencies to prevent the
- 30 introduction and spread of invasive species in the United States and elsewhere. The BTS plan requires
- 31 the military to cooperate fully with federal authorities during observations and inspections of cargo
- 32 destined to be shipped from Guam. It also requires a close working relationship with APHIS-WS to
- effectively implement the plan. The plan directs the Department of the Interior and USDA to go through
- 34 a rulemaking process on BTS inspections.

- 1 In general, all aircraft undergo similar inspection processes for BTS, regardless of the aircraft type and
- 2 use. Planes that are not "quick turns" (on the ground for 3 hours or less) are inspected exteriorly using
- 3 both detector dog and visual inspection. Very rarely are internal inspections of planes undertaken. It is
- 4 highly unusual for a plane door to be left open if there is not someone immediately around the aircraft.
- 5 If a plane is down for extended service, it is more likely to have hatches, doors, or exterior
- 6 compartments open for extended periods. Depending upon circumstances, an internal inspection on
- 7 such a plane may be done, but is not the norm (Vice 2010d). Additionally, if cargo is loaded onto a plane
- 8 without prior inspection, an internal inspection of the craft may be conducted. In 2008 APHIS-WS
- 9 inspected 88.6% of all departing commercial aircraft, and more than 98% of all departing military aircraft
- 10 (USDA-APHIS WS 2008a).
- 11 All aircraft departing Guam are required to be inspected by APHIS-WS (U.S. Navy 2005b). APHIS-WS
- 12 maintains dogs and equipment necessary to implement BTS control plans. During major exercises,
- 13 commanders are to work with both Andersen AFB and APHIS-WS personnel to develop an aircraft
- 14 parking plan to minimize BTS entry into aircraft. If APHIS-WS inspects an aircraft which subsequently is
- 15 delayed in scheduled departure (after hours of darkness), WS may require another inspection prior to
- departure. Authority is given to APHIS-WS to stop the departure of aircraft from Guam, with some
- 17 exceptions, if it is suspected to be harboring BTS; e.g., BTS inspections cannot delay medical emergency
- 18 departures.
- 19 Military flight crews are instructed to keep doors of aircraft closed when the aircraft is idling to prevent
- 20 entry of BTS, and to be aware of the potential for BTS presence during pre-flight inspections (U.S. Navy
- 21 2005a). All vehicles being shipped are required to be cleaned prior to departure from Guam. High-risk
- aircraft, such as those used in field exercises, may require additional measures. Such measures may
- 23 include high-pressure washing, steam-cleaning, fumigation, or other methods required by DoD policy.

24 Military Aircraft Inspections

- 25 The Quarantine Regulations of the Armed Forces were written to allow the military to comply with the
- 26 regulations of the U.S. Departments of Health and Human Services, Agriculture, Treasury, Homeland
- 27 Security, Interior, and Commerce (DoD 1992). This was superseded by OPNAVINST 6210.2. The
- regulations are designed to prevent the introduction and spread of disease agents (human, animal, and
- 29 plant), arthropod vectors, and pests of health or agricultural importance. The documents state that the
- 30 military is to cooperate with the agencies listed above to comply with regulations. Inspectors from these
- 31 agencies are authorized to board and inspect aircraft. However, inspectors from foreign countries are
- not allowed aboard aircraft, even to observe an inspection. In these cases, commanding officers certify
- compliance with the quarantine regulations of the foreign country to foreign officials. Certification may
- 34 include a general description of the measures taken to be in compliance.
- 35 Section II, Subsection B of the Quarantine Regulations of the Armed Forces and Section 9b of
- 36 OPNAVINST 6210.2 specifically govern aircraft (DoD 1992). Measures are to be taken prior to departure
- to minimize movement of human disease vectors and arthropod vectors of medical importance. Aircraft
- commanders are to comply with the medical and agricultural quarantine regulations of the destination
- 39 country that are published in the U.S. Air Force Foreign Clearance Guide (AFR 8-5 and OPNAVINST

- 1 3710.2E). Aerosol disinfectants are required when leaving areas known to harbor yellow fever, malaria,
- 2 or plague, unless a World Health Organization (WHO)- or DoD-approved disinfectant has been used and
- 3 the aircraft contains certification to that effect. Commanding officers at the point of departure
- 4 (embarkation) are required to determine whether mosquitoes or other vectors and pests of medical
- 5 importance are near the airport. In addition, officers are required to undertake pest control measures to
- 6 eliminate such pests, and minimize their access to aircraft. Commanding officers at the point of entry
- 7 (debarkation) are required to eliminate breeding places that could be readily accessible to vectors or
- 8 pests of medical importance, and to conduct routine surveillance for such pests.
- 9 Section II, Subsection C of the Quarantine Regulations of the Armed Forces and Section 10 of
- 10 OPNAVINST 6210.2 cover the USDA requirements. These sections govern the movement of animal and
- 11 plant diseases and pests. Aircraft moving between Hawai'i, Guam, Puerto Rico, the U.S. Virgin Islands,
- 12 and the continental United States are required to undergo USDA inspection by a USDA inspector or
- 13 representative. GCQA officers collaborate with USDA-APHIS to enforce federal regulations and have the
- authority to board military aircraft, provided cargo is not classified and the aircraft are not actively
- 15 engaged in warfare (Taijeron 2010c), despite recent military questioning of the authority of GCQA to
- 16 conduct inspections of military aircraft and ships (Delgado 2009, U.S. Navy 2009k). The disinfection
- 17 measures currently available target primarily disease organisms and insects and may not be effective on
- 18 many of the invasive species transported in aircraft. Subsection C requires surveillance aboard aircraft
- 19 that includes spot checking and routine collection and identification of pest organisms.
- 20 The Defense Transportation Regulations, Part V establishes the requirements for agricultural cleaning
- and inspection, and the assignment of DoD personnel as agricultural and customs inspectors for pre-
- 22 clearance programs. USDA-APHIS is responsible for providing DoD with guidance, information, and
- training to perform pre-clearance inspections (DoD 2009a). APHIS remains the final authority on the
- 24 pest risk status of material or equipment. Stores and in-flight meals may not enter the United States and
- 25 garbage must be placed in tight, leak-proof, covered containers and disposed of according to port
- 26 procedures (DoD 2009a).
- 27 To facilitate redeployment operations, DoD can request pre-clearance inspections by CBP and USDA for
- 28 cargo and equipment returning to the Customs territories of the United States (CTUS) (DoD 2009c). Pre-
- 29 clearance inspections may be requested for redeployment from major exercises or contingencies, and
- 30 are performed at the point of origin. Requests for pre-clearance inspections must be submitted no later
- 31 than 75 days prior to when the inspection is needed. Requests must contain the following information:
- dates, times, and place of departure from a foreign country; date, time, and place of arrival in the CTUS;
- number and type of aircraft; identification of all stops between the point of departure and arrival; and
- 34 whether the border clearance integrity of the aircraft will be maintained during en route stops.
- 35 Examples of clearance integrity being breached are the addition or removal of cargo or passengers at
- 36 any stop, crew member changes, off-loading of crew and passengers, or the aircraft remaining in a
- 37 location overnight. Such breaches of integrity will void the pre-clearance authority.
- 38 Both CBP and USDA provide and approve training of Customs Border Clearance Agents for the military
- 39 (DoD 2009c). When the planned destination is in the CTUS, Customs Border Clearance Agents inspect

- 1 aircraft to ensure it is free of plants, animals, or plant and animal products. Equipment must be stored in
- 2 a way that prevents re-infestation by pests. In addition, CBP can establish a Military Customs
- 3 Inspectors–Excepted program at a DoD installation (DoD 2009d). Such a program allows DoD personnel
- 4 to perform the same functions as CBP agents in connection with arriving military or military-chartered
- 5 aircraft from overseas areas. Inspection duties of the DoD personnel under this program include
- 6 customs, immigration, and agricultural inspections or functions.

7 The Armed Forces Pest Management Board published Technical Guide Number 31 to cover the cleaning

- 8 and inspection procedures used in conjunction with retrograde washdowns (AFPMB 2008). Large aircraft
- 9 that remain on the flightline are to have protected areas, such as wheel wells and around cargo and
- 10 passenger doors, cleaned. A visual inspection of cargo and the flight deck is performed to determine
- 11 whether further cleaning is needed. For fixed and rotary wing aircraft, the following areas are cleaned:
- 12 cabin area, cockpit, wheels, wheel wells, skid/runner bars, under deck plates, panels, in flap wells, and
- all other areas where debris may lodge. Cleaning may consist of a water wash or steam as determined
- by the inspector on site. Washing and inspection of aircraft may only occur during daylight hours. We
- 15 had hoped to see the cleaning of aircraft performed while we were on Guam, and specifically requested
- 16 this, but were unable to schedule a demonstration.

17 Commercial Aircraft Inspections

18 The CFR provides some guidance on aircraft inspection and disinfection as it pertains to movement of 19 regulated articles from Hawai'i and the territories, and movement of animals or animal parts. The

- 20 pertinent portions are Title 7 (regulated articles from Hawai'i and the territories), Title 9 (movement of
- animals and animal parts), and Title 42 (public health). Title 7 (Subtitle B, Volume 5, Chapter 3, Part
- 22 3A.13-9 and Part 330.111) requires inspectors be notified prior to departure or arrival of aircraft on
- Guam, giving ample opportunity for the inspection process to occur. Title 9 (Volume 1, Chapter 1,
- 24 Subchapter D, Part 93) allows the inspection of any aircraft from foreign locations without a warrant to
- determine whether the aircraft is carrying any animal or animal part subject to disposal to prevent the
- 26 spread of disease. If the aircraft is found to be contaminated, the operator of the aircraft is responsible
- for disinfection. Title 9 (Volume 1, Chapter 1, Subchapter D, Part 95) also requires the disinfection of an
- aircraft if it has transported restricted items that were not contained in leak-proof containers. The
- 29 method of cleaning prescribed in Title 9 (Part 95) includes the collection of litter and refuse, and
- 30 disposal of that refuse by incineration or other approved method. This is to be followed by cleaning of
- 31 the areas of the aircraft that were exposed to the contaminant and saturation of the contaminated
- 32 surface with an approved disinfectant. The approved disinfectants are sodium carbonate solutions,
- 33 sodium hydroxide solutions, or liquefied phenol. These disinfectants are specifically designed to target
- foot-and-mouth disease, rinderpest, and ticks. Title 42 (Part 71, Subpart E, Section 71.41) of the CFR
- 35 states that carriers arriving at U.S. ports are subject to sanitary inspections to look for rodent, insect, or
- 36 vermin infestation that may spread disease.
- 37 The APHIS-PPQ Manual for Agricultural Clearance contains information on the inspection of aircraft
- 38 (USDA-APHIS-PPQ 2013). The manual instructs inspectors to look for "hitchhiking pests" on the aircraft,
- 39 but does not specify whether this only refers to insects or also includes vertebrates. Inspectors are to

- 1 board the aircraft after passengers have deplaned but prior to airline personnel, such as caterers and
- 2 cleaners, to conduct their inspections. The areas to be inspected are the galley area and areas where
- 3 stores are kept, passenger and crew areas, and cargo holds for cargo and military flights. The manual
- 4 specifically instructs inspectors to look for hitchhiking insects in cargo holds, but does not mention
- 5 vertebrate invasive species. Cargo holds are also to be inspected for plant and animal contamination and
- 6 soil. If contamination or live pests are found, the aircraft must be disinfected. Disinfection procedures
- 7 for animal contamination include treatment with Virkon[®]S or sodium carbonate with sodium silicate.
- 8 Disinfection procedures for live pests are to be determined by a CBP Agricultural Specialist according to
- 9 the APHIS-PPQ Treatment Manual. The treatment manual only contains guidance for treatment when
- 10 khapra beetles, fruit flies, and soft bodied insects are found (USDA-APHIS-PPQ 2008). State aircraft are
- exempt from inspection unless there is a specific agreement in place that allows inspection. State
- 12 aircraft are aircraft that have been given Diplomatic Overflight and Landing Clearance by the
- 13 Department of State, Bureau of Political-Military Affairs, and Office of International Security Operations.
- 14 On July 18, 2007, the United States became a party to the International Health Regulations adopted by
- the WHO to mitigate public health risks associated with international travel (WHO 2005b). In 2009, the

16 WHO published an updated guideline for hygiene and sanitation practices in aviation to protect

- 17 passengers from serious illnesses (WHO 2009b). These regulations prescribe measures for routine
- 18 cleaning of aircraft and procedures to be used when specific disinfection is required due to a known or
- 19 suspected infected person traveling aboard the aircraft. All procedures in this guideline are focused on
- 20 the spread of human disease primarily by humans or contaminated food and water.

21 **Guam**

22 GCQA officers clear aircraft, passengers, and cargo at the airport (Taijeron 2010a). There are seven

officers at the airport to inspect air freight and 16 officers to process passengers (Taijeron 2010a). In

addition to enforcing local regulations, GCQA officers collaborate with USDA-APHIS to enforce federal

regulations (Taijeron 2010c). Inspections by the seven GCQA officers are focused on the interior of the

plane and its compartments specifically to search for smuggled contraband, live animals, cargo with a

- 27 manifest, agriculture violations, and abandoned agricultural items (Taijeron 2010b). In addition, GCQA
- 28 ensures that garbage aboard aircraft meet local and federal requirements. If pests are found aboard the
- aircraft, the aircraft doors are shut, and appropriate measures are taken to handle the infestation (Reyes
- 30 2010).

31

Commonwealth of the Northern Mariana Islands

32 Aircraft from foreign countries arriving in Saipan are cleared by two separate agencies, Saipan Customs 33 and Saipan Quarantine. In CNMI, the Customs Service is under the jurisdiction of the Department of 34 Finance, whereas the Quarantine Service is under the Department of Lands and Natural Resources. All 35 commercial aircraft arriving at the airport in Saipan from Guam are inspected by a BTS detector dog 36 team (Pangolinean 2010). No other inspections are made. There are 14 quarantine officers assigned to 37 operate 24 hours a day, 7 days a week. If a BTS is detected in an aircraft or cargo, Saipan Division of Fish 38 and Wildlife is notified. In addition, if any animals or insects are found, the container is closed and 39 APHIS-PPQ is notified. The Department of Land and Natural Resources, Division of Fish and Wildlife is in

- 1 charge of training BTS detector dogs (Onni 2010). It takes 1 to 2 months to train a dog training 1 day per
- 2 week. To be a certified BTS detector dog, dogs must be able to find 80% of the BTS present. Currently,
- 3 there are four BTS detector dogs on Saipan, and one on Tinian. Funding has been obtained to place a
- 4 BTS detector dog on Rota. There are 50 BTS traps at the airport, operated by the Division of Fish and
- 5 Wildlife which currently must breed their own mice for the traps, that are serviced twice a week.
- 6 Currently, the BTS handler on Tinian only has a snake skin to train the single detector dog. Therefore,
- 7 the dog is accustomed to finding a dead BTS as opposed to a live BTS. Additionally, because there is only
- 8 one skin, the dog is used to finding only a single snake (Castro 2010). Additional training is provided off
- 9 island, but it has been difficult to obtain matching funds from CNMI agencies to send personnel to the
- 10 training. Personnel must breed their own mice for BTS traps, and recently some traps have been
- 11 removed due to a lack of mice. The mouse colony on Tinian collapsed due to disease, and personnel did
- 12 not have the resources to purchase new mice. On Tinian there are two issues; first, customs officials
- 13 there are not always notified when aircraft bound for Tinian depart Guam without a BTS inspection, and
- second, even when notified, there is little or no response capability. Customs officials need
- 15 approximately 12 hours prior notice to enable them to conduct the necessary inspections (Ferrell 2010).

16 Federated States of Micronesia

- 17 According to FSMC Title 18, Chapter 2 § 206, any aircraft entering FSM is subject to inspections by
- 18 customs, immigration, agriculture, and administrative personnel. We were unable to find any
- 19 information regarding exactly what these inspections entail. The immigration regulations of FSM state
- 20 that all aircraft will be inspected for stowaways, presumably human (FSM ORC 2005). FSM developed a
- 21 National Biosecurity Strategy and Action Plan in 2002 (FSM 2002), and each of the four FSM states
- 22 (Kosrae, Pohnpei, Chuuk, and Yap) provided input for the plan. Overall coordination and support is
- 23 provided through the Environmental Management and Sustainable Development Council and the
- 24 Department of Economic Affairs.

25 **Republic of the Marshall Islands**

- 26 Aircraft entering or leaving RMI are subject to inspections by immigration, customs, agriculture, public
- 27 health, or administrative personnel as stated in Title 43, Chapter 2, Section 205 of the Marshall Islands
- 28 Revised Code (PacLII 2003). According to Title 8, Chapter 1, Section 110 of the Marshall Islands Revised
- 29 Code, aircraft known or suspected to be harboring insects or agricultural pests are to be sprayed with an
- 30 insecticide (PacLII 2004a). Any employee of the RMI Ports Authority may enter an aircraft for the
- purpose of inspection according to Title 22, Chapter 1, Section 153 of the Marshall Islands Revised Code
- 32 (PacLII 2004c).

33 **Palau**

No information could be accessed regarding inspections of aircraft in Palau.

35 Japan

36 No information could be accessed regarding inspections of aircraft in Japan.

1 Hawai'i

- 2 Aircraft inspections follow the procedures outlined above for commercial aircraft inspections. There is a
- 3 toll-free pest hotline to call if a BTS or other suspected alien pest is sighted, and various agencies and
- 4 offices throughout Hawai'i have trained responders available.

5 Summary of Findings

- 6 All aircraft pathways were considered high risk because they can transport BTS and other IAS. In
- 7 addition, rodent damage, such as gnawing aircraft electrical wiring, can have dangerous consequences
- 8 (WHO 1995, pg. 7; Song et al. 2003; Moriarty 2010). Risk increased as the probability of species survival
- 9 during transport increased. Higher risk was associated with planes on routes with few or no stops that
- 10 travel over relatively short distances and/or durations, due to the increased probability of survival.
- 11 Risk also increased based on several factors related to the process of inspection. For military aircraft,
- 12 risks were higher for conveyances not inspected, such as those departing on urgent missions, which are
- 13 not delayed for BTS (or other terrestrial vertebrate) inspections. The risk of inspectors missing an
- 14 invasive species increased as time constraints and equipment unavailability (broken or nonexistent
- 15 equipment) increased, or the number of inspectors decreased. Risk rankings also reflected increased
- 16 commercial air traffic without adequate increases in biosecurity needs, such as additional staffing for
- inspections and enforcement, updated equipment and facilities, continued training, and easier reportingcapabilities.
- 19 A4.1.3.1.4 Specific Risk Factors

20	The specific risk factors we found to be associated with the air transportation pathways are as follows:
----	--

- 21 Common Risk Factors
- 22 BTS inspections may not address the movement of other potentially invasive species. ٠ 23 • No rapid response program or formal reporting network exists for introductory detections 24 of vertebrate species other than alien snakes, albeit, the region does utilize informal 25 networking to report potential alien species encounters and to ilicite support from a variety of internal and external resources. Formal reporting mechanisms with jurisdictional and 26 27 regional coordinating offices established and utilitized would be preferable. 28 • 29 Agricultural inspections at the port of entry may not adequately detect a vertebrate invasive 30 species moving in aircraft. 31 There are limited control measures for frogs and snakes that could be moved in aircraft • 32 pathways. 33 There are no rapid lethal control methods for use to control reptile or amphibian infestations on aircraft. 34

1	Ris	sk Factors Associated With Commercial Aircraft
2 3	•	Inadequate financial resources exist in the CNMI, FSM, RMI, and Palau to maintain expensive control programs.
4 5 6 7	•	Staffing is inadequate to meet current quarantine demands. Guam needs a total of 100 staff to meet anticipated demands of the relocation (Campbell 2010c). Saipan presently has 14 inspectors, and needs a total of 28 to meet demands (Pangolinean 2010). Tinian presently has 4 inspectors, and needs a total of 12 to meet demands (Berringer 2010c).
8 9	•	Airports lack adequate screening equipment and facilities for effective and comprehensive inspections.
10	Ris	k Factors Associated With the Military
11 12 13	•	The retrograde washdown and inspection process (AFPMB 2008) is focused on preventing the transport of agriculturally significant pests on vehicles and may not be effective for preventing the transport of vertebrate invasive species.
14 15	•	Aircraft used in urgent missions such as search and rescue and medical evacuations are not delayed for BTS (or other terrestrial vertebrate) inspections.
16 17 18	•	Communication is inadequate between the military and officials on Tinian to allow for proper inspections of aircraft associated with military training to occur, and even when notified, there is little or no response capability.

19 A4.1.3.2 Water Transportation

20 The water transportation pathways focus on the vessel itself as the mode of species transport, and 21 include military, commercial, and private sector vessels. Types of vessels are numerous, including but 22 not limited to rigid inflatable boats, long-line fishing boats, sailboats, amphibious landing craft, high-23 speed catamarans, cruise ships, container ships, cargo ships (bulk, break-bulk, roll-on/roll-off), aircraft 24 carriers, landing craft utility vessels, barges, inter-island ferries, cruise ships and shuttles, platforms, and 25 hovercraft. Different types of military, commercial, and privately owned vessels currently visit, are 26 home-based, or routinely operate on Guam with water transportation traffic in all three sectors 27 expected to increase from military activities during and after relocation. Plans for the relocation include 28 the construction and use of training ranges for field exercises and activities on the islands of Tinian, 29 Rota, and Saipan, which involves water transport of materials, equipment, and vehicles for range 30 construction, operation, and field exercises. Assessment of these pathways excludes evaluating items 31 carried on a ship such as cargo.

- 32 Water transportation vessels pose several risks in transporting terrestrial vertebrate species. The wide
- diversity of vessels operating in the Micronesia Region, along with the current and expected increase in
- 34 vessel traffic due to military relocation, offer a variety of transport opportunities to hitchhiking
- 35 terrestrial vertebrate pests. For example, on high-speed catamarans with long-distance capabilities in
- use by the military (Tack 2010), the probability of species survival during rapid transit times is increased,
- along with the chance for far-ranging spread and dispersal, whereas the same hitchhiker in the hold of a

- 1 commercial cargo ship would typically experience longer transit durations that decrease survival
- 2 probability en route; however, the global trade via the water transportation industry still facilitates the
- 3 widespread movement and dispersal of pest species (Burgiel et al. 2006; Meyerson and Mooney 2007;
- 4 Westphal et al. 2008; Hulme 2009; Osborn 2010). Vessels that are in direct contact with the ground,
- 5 such as vessels in dry storage; are within shipyard facilities; or have technological advances such as
- 6 military amphibious vessels, are vulnerable to species access. Vessels vary in their capacity for harboring
- 7 species, depending upon the vessel's physical size and configuration. For example, a bulk cargo ship
- 8 typically has fewer areas for harboring terrestrial vertebrate species than a break-bulk cargo ship, but
- 9 both will have more discrete hiding places than a barge. All of these aspects increase the probability of
- 10 successful species transport, including their myriad possible combinations.
- 11 Rodents have a history of hitchhiking in water transportation pathways (AQIS 2010), and are therefore
- 12 considered a concern. Rats are a particular concern because rat species have reached about 80% of the
- 13 world's islands and are among the most successful invasive mammals (Caut et al. 2008; Peacock 2010).
- 14 Marine port facilities with rodent infestations have a higher likelihood of introducing them into the
- 15 water transportation pathways (2005). As much as one-quarter of Chinese seaports have rodent
- 16 infestations (Song et al. 2003). Rodent infestations around port facilities can occur from improper
- 17 garbage handling and waste disposal and employees feeding the wildlife, combined with inadequate
- 18 resources to control or eradicate detected populations or educate port staff (WHO 2007b, 2010h).
- 19 Detection systems for rat introductions are lacking overall (Jarrad et al. 2010). Rodents, such as rats, are
- 20 capable of swimming to and from shore in favorable scenarios (Peacock 2010). Other species are also
- 21 capable of being transported in water transportation pathways (Table A4-9). Because rodents are well-
- 22 known vectors of disease and are often well established at ports, this makes their presence on ships a
- 23 special concern (WHO 2007b; Meerburg et al. 2009; WHO 2010h). Due to their confined nature, ships
- are conducive to spreading disease among passengers and crew (WHO 2007b, 2010h). This, combined
- with global travel, presents a risk of spreading infectious diseases to other ports.

26 Table A4-9: Invasive Species Transported in the Water Transportation Pathway

Class	Scientific name	Common name	Risk type ^a
Amphibians	Bufo gargarizans	Asiatic toad	ECL
	Kaloula picta	Slender-digit chorus frog	None foundb
	Rana catesbeiana	American bullfrog	ECN, ECL
	Rhinella marina	Cane toad	H, ECN, ECL
Birds	Columba livia	Rock dove	H, ECN, ECL
	Dicrurus macrocercus	Drongo	ECL
	Padda oryzivora	Java sparrow	ECN
	Passer domesticus	House sparrow	H, ECN, ECL
	Passer montanus	Tree sparrow	ECN
	Pycnonotus jocosus	Red-whiskered bulbul	ECN, ECL
	Streptopelia	Philippine turtle dove	ECL
	bitorquata dusimieri		
Mammals	Herpestes javanicus	Small mongoose	H, ECN, ECL
	Mus musculus	Common mouse	H, ECN, ECL
	Rattus exulans	Pacific rat	H, ECN, ECL
	Rattus norvegicus	Norway rat	H, ECN, ECL

Class	Scientific name	Common name	Risk type ^a
	Rattus rattus	Black rat	H, ECN, ECL
	Rattus tanezumi	Asian house rat	H, ECN
	Suncus murinus	Musk shrew	H, ECN, ECL
Reptiles	Anolis carolinensis	Green anole	ECL
	Boiga irregularis	Brown treesnake	H, ECN, ECL
	Dinodon rufozonatum	Red banded snake	None found
	Elaphe carinata	Taiwan stink snake	None found
	Elaphe taeniura friesi	Taiwan beauty snake	None found
	Gehyra mutilata	Mutilating gecko	None found
	Gekko gecko	Tokay gecko	ECL
	Hemidactylus frenatus	Common house gecko	ECL
	Lepidodactylus lugubris	Mourning gecko	None found
	Naja kaouthia	Monocled cobra	Н
	Trimeresurus elegans	Sakashima habu	Н
	Trimeresurus	Habu	Н
	flavoviridis		
	Trimeresurus mucrosquamatu	Taiwan habu	Н
	Xenochrophis piscator	Asiatic water snake	None found

1 2 a H = health, ECN = economic, ECL = ecological.

b No impacts found in the literature, but undocumented impacts may exist.

3

4 Both commercial and military maritime traffic are expected to increase due to the relocation, thereby 5 increasing the risk of moving invasive species. Commercial maritime traffic plays a significant role in transporting a majority of commodities moved throughout the Micronesia Region, and maritime traffic 6 7 in general will transport a majority of the cargo associated with the relocation on Guam (U.S. Navy 8 2009j, pages 97-112). Military maritime traffic will significantly impact the potential to transport 9 vertebrate invasive species to Guam and CNMI. The complex set of training activities following the 10 relocation on Guam and Tinian combined with the technically advanced types of military vessels used in 11 the region pose significant opportunities for the movement of vertebrate invasive species (U.S. Navy 12 2009a, j). Vessels calling on the Port of Guam do so at Apra Harbor, which comprises both an outer 13 harbor area (Outer Apra Harbor) and an inner harbor area (Inner Apra Harbor). Most of Outer Apra

14 Harbor and the entire Inner Apra Harbor are under the jurisdiction of the Navy.

15 Species may stow away in a vessel's hold or on the superstructure of the ship. Five classes of vessels

16 were evaluated: commercial container ships, commercial barges, commercial fishing vessels, cruise

17 ships, military vessels, and privately owned and operated vessels.

18A4.1.3.2.1Commercial Maritime Traffic

19 The Jose D. Leon Guerrero Commercial Port of Guam is located at the northern end of Apra Harbor, with

20 commercial and recreational facilities located in the outer harbor. The commercial port has six berths

- associated with the main cargo terminal that provide port access to vessels with different draft and
- 22 cargo container handling requirements. The berths are characterized in the Port of Guam Master Plan
- 23 (PB International 2008). Commercial shipping activity and annual container traffic, as well as estimated

- 1 increases due to the military relocation, are also included for both shipping activities and container
- 2 traffic elsewhere in this document.
- 3 Guam also has two marinas, Hagatna Marina (Gregorio D. Perez Marina) and Agat Marina, that are
- 4 administered by the Port Authority of Guam (PB International 2008). Both marinas have chainlink fences
- 5 on their perimeter, but the fences are in generally poor condition, thereby allowing terrestrial
- 6 vertebrate species access to port areas and vessels. Private vessels used for recreation, such as fishing,
- 7 utilize these marinas. There are at least three major recreational fishing events associated with these
- 8 marinas. These include the Guam Marianas International Fishing Derby, the Fisherman's Festival, and
- 9 the Annual Marianas Underwater Fishing Federation Competition (Allen and Bartram 2008). The fishing
- derby averages around 70 boats and 300 fishermen (Allen and Bartram 2008). A total of 75 teams
- 11 participated in the derby departing from both the Agat Marina and the Hagatna Marina in 2009. The
- 12 underwater fishing competition had 13 teams from Guam and two from Saipan in 2005 (Allen and
- 13 Bartram 2008).
- 14 The majority of cargo vessels in the region are operated by Matson Navigation Company and Horizon
- Lines (Horizon Lines 2010b, c, d, a; Matson 2010a, b). The Kyowa Shipping Company also operates in the
- area, shipping from the ports in Busan, South Korea and Yokohama, Japan into the port on Saipan
- 17 (Kyowa Shipping Company 2010a, b). Kyowa Shipping is the transshipment service provider for Horizon
- 18 in the region (PB International 2008). Shipping routes are shown in Figure A2-2 (Section A2). Regional
- 19 shipping from the ports on Guam and Saipan throughout the region are handled by feeder services
- 20 provided by Kyowa, Seabridge Marine, and Micronesia Express Service (PB International 2008). Major
- 21 islands serviced by these providers in the region include Guam; Saipan and Tinian (CNMI); Majuro (RMI);
- 22 Pohnpei, Chuuk, Kosrae, and Yap (FSM); and Palau. Regional shipping via Seabridge or Matson has a
- transit time between Guam and Saipan of approximately 12 hours according the Port Authority of Guam
- 24 Master Plan Update (PB International 2008). We did not attempt to capture every possible shipping
- route in our analysis, but focused instead on the major routes. Therefore, routes from charter vessels,
- 26 fuel vessels, and smaller shipping companies are not captured in the analysis.
- 27 The shipping companies contract with each other and other regional carriers to provide transshipment
- 28 services throughout the region (PB International 2008). The interconnections between the different
- 29 international and regional transshipment services make determining actual transit time for a given
- 30 container difficult to predict. For example, it is possible for a container to be loaded in a port in Asia, be
- 31 unloaded in Busan, reloaded on a regional ship and shipped to Saipan or transshipped further, on the
- 32 same vessel to a port "downstream" of Saipan. A more complex route would have a container loaded on
- a ship in a port on the west coast of the United States, transshipped via Hawai'i to Guam, loaded on a
- 34 Kyowa vessel and transshipped out of Guam to another port in the region. However, some estimates of
- 35 shipping times are shown in Table A4-10 (PB International 2008; Horizon Lines 2010b, c, d, a; Kyowa
- 36 Shipping Company 2010a, b; Matson 2010a, b).

37 Table A4-10: Estimates of Time in Transit for Various Shipping Companies and Routes

Carrier Origination site Destination site Estimated transit time (days)				
	Carrier	Origination site	Destination site	Estimated transit time (days)

Horizon, Matson	U.S. west coast	Hawai'i	4
Horizon, Matson	Hawai'i	Guam	8
Horizon	China	Oakland, California	21
Matson	China	Los Angeles, California	18
Kyowa, Seabridge, Micronesia Express	Busan, Korea	Saipan, CNMI	10
Kyowa, Seabridge, Micronesia Express	Saipan, CNMI	Guam	<1
Kyowa, Seabridge, Micronesia Express	Guam	Chuuk, FSM	3
Kyowa, Seabridge, Micronesia Express	Chuuk, FSM	Pohnpei, FSM	2
Kyowa, Seabridge, Micronesia Express	Pohnpei, FSM	Kosrae, FSM	3
Kyowa, Seabridge, Micronesia Express	Pohnpei, FSM	Yap, FSM	4
Kyowa, Seabridge, Micronesia Express	Yap, FSM	Koror, Palau	2

1

2 A4.1.3.2.2 Military Maritime Traffic

3 The Marianas Island Range Complex is a major naval training area and includes Guam, as well as the 4 islands of Saipan, Tinian, Rota, Farallon de Medinilla, and the training area W-517 (U.S. Navy 2009j). It 5 includes 501,872 square nautical miles of sea space for naval training, as well as 10,074 hectares (24,894 6 acres) of land range. Navy ships that may operate in the area during any major training exercise include 7 nuclear aircraft carriers, cruisers, frigates, landing craft utility vessels, high-speed transport vessels, and 8 amphibious support and assault vessels (U.S. Navy 2009j). Exercises involve 3 to 30 ships and last 5 to 21 9 days. Training events may occur 1 to 5 times per year. The types of ships currently operating in the area 10 attached to the U.S. Navy Military Sealift Command include tanker ships and ships carrying break bulk 11 and containers (U.S. Navy MSC). The southern end of Apra Harbor on Guam has four major wharves 12 available for docking ships: Victor Wharf, Sierra Wharf, Polaris Point, and Kilo Wharf. Navy waterfront 13 facilities are located in both the outer harbor and the inner harbor. Waterfront facilities for the U.S. 14 Coast Guard are located in the inner harbor.

15 A4.1.3.2.3 Ship Inspection Procedures

16 World Health Organization Regulations

On July 18, 2007, the United States became a party to the International Health Regulations adopted by the WHO to mitigate public health risks associated with international travel (WHO 2005b). Article 27 of these regulations states that if a source of contamination or infection is found or suspected on board a ship, authorities are allowed to decontaminate the ship which may include deratting. Article 28 states that, if an infected ship wishes to enter a port that is not equipped to deal with the infection, the port authorities may order the ship to proceed to the nearest suitable port for inspection. Port authorities are required to notify the next known port of entry of the infection.

Article 39 of the International Health Regulations governs Ship Sanitation Control Certificates and Ship
 Sanitation Control Exemption Certificates. Formerly, these certificates were referred to collectively as a

1 Deratting/Deratting Exemption Certificate. With the publication of the 2005 International Health

- 2 Regulations, these certificates were changed to include all public health risks, not just those pertaining
- 3 to rodents (WHO 2007a). Certificates are only valid for 6 months, after which inspection is required for
- 4 renewal. If a port is unable to perform an adequate inspection at the time of renewal, the certificate
- 5 may be renewed for up to 1 month to allow the necessary inspection to be performed. Inspections for
- 6 certification are to be conducted when the ship and holds are empty. Ship Sanitation Control Exemption
- Certificates are issued when an inspection reveals no evidence of a public health risk, and authorities are
 satisfied the ship is free of contamination or disease vectors (WHO 2007a). A Ship Sanitation Control
- satisfied the ship is free of contamination or disease vectors (WHO 2007a). A Ship Sanitation Control
 Certificate is issued when an inspection reveals evidence of a public health risk or sources of
- 10 contamination and appropriate control measures have been undertaken. If appropriate control
- 11 measures cannot be performed at the port of inspection, this is to be noted on the Ship Sanitation
- 12 Control Certificate and the next port of call notified; this does not guarantee response by officials
- 13 receiving notification.
- 14 The third edition of the International Health Regulations Guide to Ship Sanitation was published in
- 15 October 2007. The guide contains both general and specific recommendations to be considered in the
- 16 construction of ship facilities, as well as measures that can be undertaken to minimize problems in ships
- that have already been constructed (WHO 2007b, 2010c). Section 10.7 of the ship sanitation guide
- 18 contains specific recommendations for controlling insect and rodent disease vectors. Essentially, any
- 19 openings larger than 1.25 centimeters (cm) (0.5 inches [in]) should be obstructed with rat-proof
- 20 materials. Insulation that is thicker than 1.25 cm (0.5 in) must also be protected against gnawing by rats.
- 21 The rat-proof materials mentioned in the guide include steel plates, sheet iron or steel, sheet aluminum
- or metal alloy, perforated sheet metal, expanded metal, flattened expanded metal, wire mesh, or
- hardware cloth. These materials must not contain openings greater than 1.25 cm (0.5 in). Non-rat-proof
- 24 materials may be used in rat-proof areas as long as boundaries and gnawing edges are protected. Rat-
- 25 proof material is defined as a material having surfaces and edges that are resistant to gnawing by rats. A
- 26 rat-proof area is defined as an area that is completely isolated from other areas by means of rat-proof
- 27 material. Examples of rat-proof areas include galleys, pantries, cargo holds, storage spaces, and
- shaftways. A rat-tight area is an area bounded by material that contains no hole large enough for the
- 29 passage of rats, and is sufficient only in more frequented areas where rats cannot gnaw undisturbed.
- 30 Examples of rat-tight areas include quarters, dining rooms and mess rooms, and public spaces such as
- 31 lounges, radio rooms, and wheelhouses.
- 32 The ship sanitation guide also recommends delegating at least one person on board a ship to be
- responsible for a rodent trapping program. Traps are to be set after leaving a port where rats could
- possibly have come on board directly or with cargo. If, after 2 days, no rats are caught, the traps can be
- removed. Otherwise, traps are to be left in place until no more rats are caught. Records of when and
- 36 where traps were set along with catch records should be recorded in the ship's log to be available for
- 37 port health inspectors. In addition to trapping, regular inspections should be performed to look for
- evidence of rats, such as droppings. In particular, these inspections should focus on areas where food is
- 39 prepared and garbage is stored, as well as any place rats might potentially hide. Port authority officials
- 40 conduct inspections of the ship to ensure the ship has adequately assessed and addressed potential

- 1 health risks. For larger ships that have monitoring and management programs in place, inspection at the
- 2 port may consist only of auditing records to ensure compliance. Ships that have had an outbreak of
- 3 disease or pests will be inspected by authorities to determine the cause.
- 4 The U.S. government does not require ships to hold a Ship Sanitation Control Certificate or Ship
- 5 Sanitation Control Exemption Certificate (CDC 2009). The authority for compliance with the
- 6 International Health Regulations in the United States is the U.S. Department of Health and Human
- 7 Services. Most of the responsibilities associated with the International Health Regulations are assigned
- 8 to the Centers for Disease Control and Prevention. The United States currently does not provide ship
- 9 sanitation inspections of commercial cargo carriers, and is awaiting further guidance from the WHO
- 10 regarding these inspections (CDC 2009; WHO 2010e).

Federal Regulations

11

12 The CFR provides some guidance on ship inspection and disinfection. The pertinent portions are Title 7 13 (regulated articles from Hawai'i and the territories), Title 9 (movement of animals and animal parts), and 14 Title 42 (public health). Title 7 (Subtitle B, Volume 5, Chapter 3, Part 3A.13-9 and Part 330.111) 15 specifically requires notification of inspectors prior to departure or arrival of ships on Guam, giving the 16 inspector the opportunity to conduct an inspection. Title 9 (Volume 1, Chapter 1, Subchapter D, Part 93) 17 allows the inspection of any ship from foreign locations without a warrant to determine whether the 18 ship is carrying any animal or animal part subject to disposal to prevent the spread of disease. If the ship 19 is found to be contaminated, the operator of the ship is responsible for disinfection. Title 9 (Volume 1, 20 Chapter 1, Subchapter D, Part 95) also requires the disinfection of a ship if it has transported restricted 21 items that were not contained in leak-proof containers. The method of cleaning prescribed in Title 9 22 (Part 95) includes the collection of litter and refuse, and disposal of that refuse by incineration or other 23 approved method. This is to be followed by cleaning of the areas of the ship that were exposed to the 24 contaminant and saturation of the contaminated surface with an approved disinfectant. The approved 25 disinfectants are sodium carbonate solutions, sodium hydroxide solutions, or liquefied phenol. These 26 disinfectants are specifically designed to target foot and mouth disease, rinderpest, and ticks. Title 42 27 (Part 71, Subpart E, Section 71.41) of the CFR states that carriers arriving at U.S. ports are subject to 28 sanitary inspections to look for rodent, insect, or vermin infestation that may spread disease.

- 29 The APHIS-PPQ Manual for Agricultural Clearance contains information on the inspection of ships
- 30 (USDA-APHIS-PPQ 2013). The manual provides a table for determining whether a ship needs to be
- boarded on arrival, boarding can be deferred, or the ship only needs to be monitored. Ships that need to
- 32 be boarded on arrival are generally from known infected areas, have a history of violations, or are
- 33 foreign ships. Ships in the deferred boarding category are usually U.S. Armed Forces vessels not boarded
- on arrival, U.S. flag ships, private ships, or ships that frequent the port and have a low pest risk. Ships
- 35 are monitored on an unannounced, spot-check basis for compliance with garbage regulations and
- 36 adequate safeguarding of stores. Ships that were not previously boarded are monitored when feasible,
- and at least 50% of ships that were previously boarded will also be monitored.
- There are three factors that determine the focus and extent of ship inspections (USDA-APHIS-PPQ 2013), the location of the port, where the ship has traveled and taken on cargo, and whether the ship is on a

- 1 watch list for previous violations or known pest outbreaks. The areas to be inspected include the galley
- 2 and stores, quarters, and deck. These areas are inspected for fresh fruits and vegetables, evidence of
- 3 pests, and compliance with garbage regulations. The manual specifically instructs inspectors to focus
- 4 their inspections of barges on the deck areas. If live or dead animals, contamination, or leaking garbage
- 5 is found, the area is to be cleaned and disinfected. Disinfection procedures for animal contamination
- 6 include treatment with Virkon[®]S or sodium carbonate with sodium silicate. Disinfection procedures for
- 7 live pests are to be determined by a CBP Agricultural Specialist according to the APHIS-PPQ Treatment
- 8 Manual. The treatment manual only contains guidance for treatment when khapra beetles, fruit flies,
- 9 and soft bodied insects are found (USDA-APHIS-PPQ 2008).

10 CBP published a Vessel Inspection Guide in 2009. However, this guide does not contain information on 11 inspection of ships per se. The guide contains instructions for checking the paperwork of crew members

12 and passengers, signs of human trafficking, and how to handle human stowaways (CBP 2009).

13 Commercial Vessel Inspections

14 The Centers for Disease Control and Prevention published a Vessel Sanitation Program Operations 15 Manual in 2005. This manual also provides guidance to the cruise ship industry on methods to minimize 16 public health risks (CDC NCEH 2005). Compliance with the program is voluntary. However, the U.S. 17 Public Health Service has the authority under the Public Health Service Act (Title 42, Part G) to make 18 regulations and take actions to prevent the spread of communicable diseases (FDA 1999a, b). Title 42 of 19 the CFR also gives the Public Health Service the authority to conduct sanitary inspections. The National 20 Center for Environmental Health at the Centers for Disease Control and Prevention became responsible 21 for administering the program in 1986. A fee is charged for the service depending on the size of the ship. 22 The manual contains guidance on keeping food areas free of rodents and other pests, such as using 23 tight-fitting lids on garbage containers. Incoming food supplies are to be inspected for signs of insect, 24 rodent, or other pest infestation. Areas of the ship that are inspected include medical facilities, potable 25 water systems, swimming pools, whirlpools, galleys, dining rooms, child activity centers, hotel accommodations, ventilation systems, and common areas. The manual recommends that any vessel 26 27 with a foreign itinerary carrying more than 13 passengers be inspected twice yearly for food safety and 28 environmental sanitation. However, inspections do not occur every 6 months (WHO 2010e). These are

- 29 to be unannounced inspections if the vessel is available. Inspection reports or summary reports are
- 30 published on the Vessel Sanitation Program website.

31 *Military Vessel Inspections*

- 32 The Quarantine Regulations of the Armed Forces were written to allow the military to comply with the
- regulations of the U.S. Departments of Health and Human Services, Agriculture, Treasury, Homeland
- 34 Security, Interior, and Commerce (DoD 1992). This was superseded by OPNAVINST 6210.2. The
- regulations are designed to prevent the introduction and spread of disease agents (human, animal, and
- plant), arthropod vectors, and pests of health or agricultural importance. The documents state that the
- 37 military is to cooperate with the agencies listed above to comply with regulations. Military vessels are
- exempt from inspections by foreign officials, although they must meet the quarantine requirements of
- and each entry port that are published in the U.S. Air Force Foreign Clearance Guide (AFR 8-5 and

- 1 OPNAVINST 3710.2E). Commanding officers may certify compliance to foreign health officials, which
- 2 may include a general description of the measures taken to be in compliance. Foreign officials are not
- allowed to board a U.S. Armed Forces ship, even to observe inspections.
- Section II, Subsection A of the Quarantine Regulations of the Armed Forces and Section 9a of
 OPNAVINST 6210.2 specifically govern vessels (DoD 1992). Measures are to be taken prior to departure
- 6 to minimize movement of human disease vectors, including insects and rats. As soon as a vessel is
- berthed at a pier, and for the remainder of its stay at the pier, certain preventive measures must be
- 8 taken to minimize the likelihood of rats gaining access to the ship. Ships must be moored at least 6 feet
- 9 from the pier. Gangways and other access points to the ship are to either be well lit and guarded, or
- separated from the shore. Cargo nets or similar devices extending between the ship and the shore will
- be raised or removed unless actually in use. All connecting lines are to be fitted with rat guards. The
- 12 International Health Regulations no longer require the use of rat guards on mooring lines unless the ship
- 13 is berthed in a port where plague is endemic. However, commanding officers or medical department
- 14 representatives can still require their use in ports with a large rodent population. Cargo is only to be
- 15 loaded after it has either been found to be free of rodents or has been treated to remove all rodents.
- 16 Before the ship departs the port, it must be inspected for fleas and rodents and treated to remove these
- 17 pests if found.
- 18 All naval ships are required to have current Ship Sanitation Control or Ship Sanitation Control Exemption
- 19 certificates because they can be deployed anywhere in the world on short notice (U.S. Navy 2001).
- 20 These may be issued either by the U.S. Public Health Service or by a Public Health Service designated
- 21 military quarantine representative (DoD 1992; OPNAVINST 6210.2). According to BUMED 6210, the
- 22 primary medical personnel that are authorized to issue ship sanitation certificates are Navy preventive
- 23 medicine technicians (U.S. Navy 2010b), and inspectors are not allowed to inspect or issue a ship
- sanitation certificate for a vessel where they are part of the ship's company (U.S. Navy 2001, 2010b).
- 25 Navy medical personnel are authorized to issue ship sanitation certificates for Navy, Army, Military
- 26 Sealift Command, Coast Guard, and National Oceanic and Atmospheric Administration vessels. Qualified
- 27 inspectors are issued an official seal from the U.S. Public Health Service to be used in the issuance of
- 28 ship sanitation certificates (U.S. Navy 2010b). According to BUMED 6250.14A, rodent inspections for
- 29 ship sanitation certificates are to be conducted during daylight hours with an empty hold or a hold
- 30 containing only material unattractive to rodents (U.S. Navy 2010b). If rodents are found, BUMED
- 31 6250.14A instructs personnel to continue to conduct control operations for 3 to 5 days after signs of an
- 32 active infestation have ceased before requesting a re-inspection. Deratting should be conducted when
- holds are empty if possible. Ship sanitation certificates are to be issued in duplicate, with one copy going
- to the ship and the medical department retaining the other. Specifications and directions for rat guards
- are also given in BUMED 6250.14A.
- 36 Section II, Subsection C of the Quarantine Regulations of the Armed Forces and Section 10 of
- 37 OPNAVINST 6210.2 cover the USDA requirements. These sections govern the movement of animal and
- plant diseases and pests. Ships moving between Hawai'i, Guam, Puerto Rico, the U.S. Virgin Islands, and
- the continental United States are required to undergo USDA inspection by a USDA inspector or
- 40 representative. GCQA officers collaborate with USDA-APHIS to enforce federal regulations (Taijeron

- 1 2010c). The disinfection measures currently available target primarily disease organisms and insects and
- 2 may not be effective on many of the invasive species transported in ships. Subsection C requires
- 3 surveillance aboard ships that includes spot checking and routine collection and identification of pest
- 4 organisms.
- 5 The Defense Transportation Regulations, Part V establishes the requirements for agricultural cleaning
- 6 and inspection, and the assignment of DoD personnel as agricultural and customs inspectors for pre-
- 7 clearance programs. USDA-APHIS is responsible for providing DoD with guidance, information, and
- 8 training to perform pre-clearance inspections (DoD 2009a).
- 9 To facilitate redeployment operations, DoD can request pre-clearance inspections by CBP and USDA for
- 10 vessels returning to the CTUS (DoD 2009c). Pre-clearance inspections may be requested for
- 11 redeployment from major exercises or contingencies, and are performed at the point of origin. Requests
- 12 for pre-clearance inspections must be submitted no later than 75 days prior to when the inspection is
- 13 needed. Requests must contain the following information: dates, times, and place of departure from a
- 14 foreign country; date, time, and place of arrival in the CTUS; number and type of ships; identification of
- all stops between the point of departure and arrival; and whether the border clearance integrity of the
- 16 ship will be maintained during en route stops. Examples of clearance integrity being breached are the
- 17 addition or removal of cargo or passengers at any stop, crew member changes, or off-loading of crew
- and passengers. Such breaches of integrity will void the pre-clearance authority. Both CBP and USDA
- 19 provide and approve training of Customs Border Clearance Agents for the military (DoD 2009c). When
- 20 the planned destination is in the CTUS, Customs Border Clearance Agents inspect ships to ensure they
- are free of plants, animals, or plant and animal products. Equipment must be stored in a way that
- 22 prevents re-infestation by pests.
- 23 The Armed Forces Pest Management Board published Technical Guide Number 31 to cover the cleaning
- 24 and inspection procedures used in conjunction with retrograde washdowns (AFPMB 2008). Decks of
- 25 ships that held vehicles or equipment are required to be thoroughly cleaned. In particular, recessed
- 26 areas, underneath shelving, corners, and hard to reach places should be cleaned to remove soil.
- 27 Causeways on naval vessels are to be washed with either fresh or salt water during back loading.
- 28 Vessels, such as the Captain's launch or a liberty launch, are not required to be cleaned unless they are
- 29 contaminated. Although the guide recommends that operators of these vessels conduct a thorough
- 30 inspection, it does not require it.
- NAVMED P-5010-8 is the Naval Manual of Preventative Medicine, Chapter 8, Navy Entomology and Pest Control Technology (U.S. Navy BMS 2004). This manual covers the use of preventive measures and oral bait stations and anticoagulants for rodent control. The species of concern that are listed in the manual are the Norway rat (*Rattus norvegicus*), roof rat (*Rattus rattus*), and house mouse (*Mus musculus*). Some general characteristics of each are described to aid in identification. Measures that are mentioned to
- 36 control and prevent rodent infestations include the elimination of food and shelter, rodent proofing
- 37 when feasible, rodenticides, snap traps, and glue boards. The manual contains a specific section on
- 38 controlling and preventing rodents aboard ships which include proper sanitation, pierside inspections,
- rat guards, illumination and movement restrictions, glue boards, and snap traps. Pierside inspections for

- 1 signs of rodents (droppings, hair, gnawing) should be conducted on all subsistence items and cargo. Rat
- 2 guards are required to be a minimum of 91 cm (36 in) in diameter and be mounted at least 1.8 m (6
- 3 feet) from shore or 0.6 m (2 feet) from the ship. Access points to the vessel, such as gangways, are to be
- 4 separated from the shore by at least 1.8 m (6 feet), and cargo nets or similar devices extending between
- 5 ship and shore are to be raised or removed when not in use. Vessels departing from ports where certain
- 6 diseases such as yellow fever, malaria, and plague are endemic or epidemic in the port area must be
- 7 disinfected.
- 8 The U.S. Navy Shipboard Pest Control Manual, NAVMED P-5052-26, provides guidance on inspection and
- 9 deratting procedures to be carried out on ships (U.S. Navy 2008). This manual also lists the Norway rat,
- 10 roof rat, and house mouse as the most common rodents of concern. The commanding officer of a ship is
- 11 to ensure that medical department personnel are trained and certified in shipboard pest control. The
- 12 medical department representative ensures that there is an ongoing pest control program on board the
- 13 ship. This includes maintaining current ship sanitation certificates, conducting inspections, and keeping
- 14 records of pest control activities. Records of activities include pierside and onboard inspection records,
- 15 ship sanitation certificates, and pesticide use records.
- 16 According to the U.S. Navy Shipboard Pest Control Manual, inspections occur pierside for incoming food,
- and surveillance on a ship is to occur at least every 2 weeks (U.S. Navy 2008). If control measures are
- 18 implemented, they should be followed up with surveillance to determine efficacy. Rodent signs to look
- 19 for during inspections include runways and rub marks, tracks, gnawing, droppings, urine, and hairs.
- 20 Prevention measures listed are similar to those provided in NAVMED P-5010-8. In addition to the rat
- 21 guard requirements listed in NAVMED P-5010-8, the pest control manual requires rat guards to have a
- cone angle of 30 degrees and be made of 18 gauge steel or aluminum. Gaps are to be plugged with rags
- that are tightly secured to prevent rodents from pulling them apart. Stray lines are to be kept out of the
- 24 water, and if two lines are close to each other, they are either to be installed through the same rat guard
- or have rat guards installed side by side to prevent rats from jumping from line to line. The U.S. Navy
- 26 Shipboard Pest Control Manual also reiterates the guidelines in the CFR listed above.
- 27 In addition to the U.S. Navy Shipboard Pest Control Manual, MIL-STD-904B provides guidance on the
- detection, identification, and prevention of pest infestations. This standard is provided in full in
- 29 Appendix G of the U.S. Navy Shipboard Pest Control Manual (U.S. Navy 2008). The standard applies not
- 30 only to insects and rodents, but to birds and other animals as well. For preventing cross-contamination
- of pathways (cargo to vessel), the standard requires samples be taken of subsistence items that have a
- 32 history of contamination or infestation or items that have been stored near contaminated or infested
- 33 items. Samples should be taken from the area most likely to be infested, such as the outermost
- 34 containers of a stack, or the area closest to the contaminated or infested items. Closed packages are to
- 35 be inspected for holes made by insects, and rodent, bird, or other animal contamination or damage. If
- 36 signs of contamination or damage are found, the package is to be opened. Opened packages weighing
- less than 4.5 kg (10 pounds) are to be inspected in their entirety. If the opened package weighs more
- than 4.5 kg (10 pounds), a 1.4 kg (3 pounds) sample is to be taken from the top and bottom of the unit
- 39 and adjacent to tears or holes. Subsistence items shipped from tropical environments are to be paid
- 40 special attention and inspected thoroughly. Stored subsistence items are to be inspected at least once

- 1 monthly, as are storage areas. Items are to be stored off the floor on pallets or shelves and be at least
- 2 0.5 m (18 in) from the wall to minimize hiding areas available to rodents, birds, and other animals.

3 **Guam**

4 Commercial ships providing a ship sanitation certificate that arrive in the Port of Guam will have 5 acquired it from a previous port of call on the identified list of ports identified by the WHO (Ames 2010). 6 Guam is listed in the WHO International Health Regulations Authorized Ports List as being able to issue 7 ship sanitation certificates (WHO 2010e). All vessels tying up at the dock must place rodent barriers on 8 mooring lines (Merfalen 2010). All commercial cargo is subject to inspection and is selected based on 9 the manifest associated with the shipment (Merfalen 2010). The process for inspecting the vessel will 10 follow the guidelines established in the International Health Guidelines interim technical advice, but will 11 vary procedurally by the country of issuance (WHO 2007a). Title 10 Chapter 37 of the Guam Code 12 requires docks and wharves to be constructed so as to prevent rodents from gaining access to them 13 during low and high tides. Food stored at docks and wharves must be stored in such a manner to prevent access by rodents. The Director of Public Health and Social Services is to enforce international 14

- 15 quarantine regulations for controlling rodents for all vessels and watercraft arriving on Guam (GCA).
- 16 Perimeter fencing supports traps for BTS (PB International 2008).

17 Commonwealth of the Northern Mariana Islands

- 18 Privately owned vessels returning to Saipan are inspected by CNMI Customs and Quarantine officers for
- 19 rodents and BTS by the detector dog teams. The BTS detector dog teams are part of the CNMI Division
- 20 of Fish and Wildlife, which is a separate agency from the CNMI Customs and CNMI Quarantine agencies.
- 21 Customs personnel accompany the dog detector team aboard the vessel (Guerrero 2010). Saipan is
- 22 listed in the WHO International Health Regulations Authorized Ports List as being able to issue ship
- 23 sanitation certificates (WHO 2010e). We observed perimeter fencing supporting traps for BTS during our
- site visit to the Port of Saipan in January 2010. The Port of Tinian receives cargo ships routed from
- 25 Saipan or Guam and inter-island ferry traffic. We observed perimeter fencing supporting traps for BTS
- during our site visit to the Port of Tinian in January 2010. During the site visit on Tinian there were no
- 27 mice available to use in BTS traps due to collapse in the species' population on the island, and
- 28 insufficient funding to purchase new mice (Castro 2010).

29 Federated States of Micronesia

- According to FSMC Title 18, Chapter 2 § 206, any ship entering FSM is subject to inspections by customs,
- 31 immigration, agriculture, and administrative personnel. We were unable to find any information
- regarding exactly what these inspections entail. The immigration regulations of FSM state that all ships
- 33 will be inspected for stowaways, presumably human (FSM ORC 2005). FSM is a party to the WHO, and
- 34 therefore is bound by the International Health Regulations.

35 **Republic of the Marshall Islands**

- 36 Vessels entering or leaving RMI are subject to inspections by immigration, customs, agriculture, public
- health, or administrative personnel as stated in Title 43, Chapter 2, Section 205 of the Marshall Islands
- 38 Revised Code (PacLII 2003). According to Title 8, Chapter 1, Section 110 of the Marshall Islands Revised

- 1 Code, vessels known or suspected to be harboring insects or agricultural pests are to be sprayed with an
- 2 insecticide (PacLII 2004a). Any employee of the RMI Ports Authority may enter a vessel for the purpose
- 3 of inspection according to Title 22, Chapter 1, Section 153 of the Marshall Islands Revised Code (PacLII
- 4 2004c). RMI is a party to the WHO, and therefore is bound by the International Health Regulations.

5 **Palau**

- 6 No information could be accessed regarding ship inspections in Palau. However, Palau is a party to the
- 7 WHO, and therefore is bound by the International Health Regulations.

8 China

- 9 China is a member state of the WHO, and therefore is bound by the International Health Regulations,
- 10 and according to the WHO International Health Regulations Authorized Ports List, can issue ship
- sanitation certificates (WHO 2010e). Chapter 4 of the Rules for the Implementation of Frontier Health
- 12 and Quarantine Law of the People's Republic of China covers seaport quarantine (Chinese Ministry of
- 13 Public Health 1989). Both entry and exit quarantine inspections are conducted, although what these
- 14 inspections actually entail is not explained. Article 29 states that inspections will occur between sunrise
- and sunset only, unless the port is equipped for night navigation. Inspections will not occur at night if
- 16 the ship is from an area with a known infestation. Ship Sanitation Control Certificates are required for
- 17 entry to ports in China according to Article 30.

18 **Korea**

19 Korea is not listed as a member state of the WHO, and therefore may not follow the International Health

- 20 Regulations. However, the Republic of Korea is listed in the WHO International Health Regulations
- 21 Authorized Ports List as being able to issue ship sanitation certificates (WHO 2010e). No information
- 22 could be accessed regarding ship inspections in Korea.

23 A4.1.3.2.4 Summary of Findings

24 All water transportation pathways were considered high risk due to their ability to transport species, 25 such as BTS and rodents, with potential impacts to human health. Risk increased as the probability of 26 species survival during transport increased, such as for high-speed vessels and vessels transiting short 27 distances. Risk also increased based on several factors related to the process of inspection. Risk 28 increased in ports where the International Health Regulations are not enforced. The risk of inspectors 29 missing an invasive species increased as time constraints and equipment unavailability (broken or 30 nonexistent equipment) increased, or the number of personnel decreased. Risks basically reflected an 31 increase in commercial ship traffic without adequate increases in biosecurity needs, such as additional 32 staffing for inspections and enforcement, updated equipment and facilities, continued training, and 33 easier reporting capabilities.

34 A4.1.3.2.5 Specific Risk Factors

The specific risk factors we found to be associated with the water transportation pathways are as follows:

1	Common Risk Factors
2 3	 Rat guards may not be required or used for prevention in all ports of call on vessels transiting to Guam or the Micronesia Region.
4	• Rat guards may not prevent BTS from accessing the ship by crawling up a mooring line.
5 6	 The ability of the canine inspection to locate BTS in a complex environment may be compromised.
7 8 9	 An inspection/management program focused on preventing introduction of an agricultural pest may not detect or prevent the movement of a vertebrate invasive species to another pathway.
10 11 12	 Regulations pertaining to ships are primarily focused on insects, rodents, and the prevention of spreading human disease. Invasive species that do not fall under one of these categories, such as amphibians, may be missed during inspections.
13 14	 Inadequate financial resources exist in CNMI, FSM, RMI, and Palau to maintain expensive control programs.
15	Risk Factors Associated With Commercial Maritime Traffic
16 17 18	 Commercial carrier vessels from the major shipping lines are cleared rapidly (approximately 30 minutes) by customs and quarantine officers (Merfalen 2010). Emphasis is on regulated waste inspections and reviewing cargo manifests.
19 20	• Cruise ships are not required to comply with the Vessel Sanitation Program and only need to supply ship sanitation certificates if it is required for a port at which the vessel is docking.
21	• Staffing on Guam and CNMI is inadequate to meet current quarantine demands.
22	Risk Factors Associated With Military Maritime Traffic
23 24	 Retrograde washdown procedures primarily target soil and may not remove invasive species hidden in areas not targeted for washing.
25 26 27	 Captain's launches and liberty launches are not required to be inspected or cleaned upon return to a ship unless they are contaminated, increasing the likelihood of moving invasive species undetected.
28	A4.1.3.3 Military Cargo and Vehicles Used In Training Exercises
29 30 31 32 33 34 35	The pathways we evaluated in this analysis are focused on the risk of moving invasive species on cargo associated with military training. Cargo includes equipment, gear, vehicles, vessels, aircraft, and supplies used in training exercises. Current training activities are presented in the Marianas Island Range Complex draft EIS/Overseas EIS (U.S. Navy 2009j). Future training activities following the relocation of the 3rd Marine Expeditionary Unit from Okinawa to Guam are presented in the second and third chapters of Volume 2 of the draft EIS/Overseas EIS (U.S. Navy 2009f, Vol 2, Chap 2, 2009g, Vol 2, Chap 3).

1 Various species can be moved in cargo (Table A4-11). The Marianas Island Range Complex EIS specifically

2 lists tent and camp setup as activities that will occur during field training and force protection exercises

at Northwest Field and Andersen South (U.S. Navy 2009j). There have been documented reports of the

- 4 transport of invasive species of concern in cases of munitions (Vice et al. In preparation). Therefore, we
- 5 evaluated munitions being brought to Guam and spent munitions being shipped from Guam as a result
- 6 of training. Vehicles, such as trucks and tanks, amphibious assault and support vessels, and high-speed
- 7 vessels will be used in training exercises to transport troops and supplies (U.S. Navy 2009j, f).

	-		
•	C.	,	
	1	1	
	•		

Table A4-11: Invasive Species Transported In Military Cargo and Equipment

Class	Scientific name	Common name	Risk type ^a
Amphibians	Bufo gargarizans	Asiatic toad	ECL
	Eleutherodactylus coqui	Coqui frog	ECN, ECL
	Eleutherodactylus planirostris	Greenhouse frog	ECL
	Fejervarya cancrivora	Crab-eating frog	ECL
	Fejervarya limnocharis	Asian cricket frog	ECL
	Kaloula pulchra	Asian painted frog	ECL
	Litoria fallax	Dwarf tree frog	ECL
	Microhyla pulchra	Marbled pygmy frog	ECL
	Polypedates leucomystax	Common tree frog	ECL
	Polypedates megacephalus	Spot-legged tree frog	ECL
	Rana catesbeiana	American bullfrog	ECN, ECL
	Rana guentheri	Guenther's frog	H, ECL
	Rhinella marina	Cane toad	H, ECN, ECL
Birds	None likely	None likely	
Mammals	Mus musculus	Common mouse	H, ECN, ECL
	Rattus exulans	Pacific rat	H, ECN, ECL
	Rattus norvegicus	Norway rat	H, ECN, ECL
	Rattus rattus	Black rat	H, ECN, ECL
	Suncus murinus	Musk shrew	H, ECN, ECL
Reptiles	Anolis carolinensis	Green anole	ECL
	Boiga irregularis	Brown treesnake	H, ECN, ECL
	Dinodon rufozonatum	Red banded snake	None found ^b
	Elaphe carinata	Taiwan stink snake	None found
	Elaphe taeniura friesi	Taiwan beauty snake	None found
	Gehyra mutilata	Mutilating gecko	None found
	Gekko gecko	Tokay gecko	ECL
	Hemidactylus frenatus	House gecko	ECL
	Lepidodactylus lugubris	Mourning gecko	None found
	Naja kaouthia	Monocled cobra	Н
	Trimeresurus elegans	Sakashima habu	Н
	Trimeresurus mucrosquamatu	Taiwan habu	Н
	Xenochrophis piscator	Asiatic water snake	None found
LL Levelate F	CN = oconomic ECI = ocological		•

9 10 11

b

H = health, ECN = economic, ECL = ecological.

No impacts found in the literature, but undocumented impacts may exist.

1 A4.1.3.3.1 Military Cargo and Vehicle Inspection

- 2 A Brown Treesnake Control and Interdiction Plan was developed by the Navy to prevent the movement
- 3 of the BTS off of Guam in response to Executive Order 13112, Invasive Species (The White House 1999;
- 4 U.S. Navy 2005b). Executive Order 13112 made it the responsibility of all federal agencies to prevent the
- 5 introduction and spread of invasive species in the United States and elsewhere. The BTS plan requires
- 6 the military to cooperate fully with federal authorities during observations and inspections of cargo
- 7 destined to be shipped from Guam. It also requires a close working relationship with APHIS-WS to
- 8 effectively implement the plan. The plan directs the Department of the Interior and USDA to go through
- 9 a rulemaking process on BTS inspections.
- 10 The plan requires that 100% of all outbound cargo is to be inspected for BTS using canine detection
- 11 methods; however, the plan also states that military commanders and APHIS-WS personnel must jointly
- 12 decide the extent of inspections based on the nature of the training exercise and the volume of cargo to
- 13 be transported. On Guam, APHIS-WS maintains dogs and equipment necessary to implement BTS
- 14 control plans. APHIS-WS may recommend holding a cargo carrier from departing Guam if it is suspected
- to harbor BTS, and allow commanders to make the decision whether to release the cargo (Vice 2010a).
- 16 Prior to establishing bivouac sites on Guam, APHIS-WS personnel are to be consulted so they can
- 17 recommend areas that have a lower BTS risk. Cargo shipped to Tinian from Guam is tagged following
- 18 inspection and clearance by APHIS-WS and this tag is subject to confirmation by CNMI Quarantine
- 19 inspectors. Untagged cargo may be refused entry and reloaded aboard the conveyance for return to
- 20 Guam. Vehicles are to be cleaned and inspected prior to being moved to an approved cargo staging
- 21 area. Vehicles and equipment that are considered to be higher risk for BTS infestation may be required
- to undergo additional cleaning measures such as high pressure washing, steam-cleaning, or fumigation.
- 23 Once cargo is cleaned and inspected, it is to be immediately loaded onto a vessel or aircraft. If a delay
- 24 will occur between inspection and loading, cargo may be placed in a APHIS-WS approved staging area
- and re-inspection may be required. Cargo staging areas are to be chosen to minimize the likelihood that
- 26 BTS can access cargo. APHIS-WS is to be given complete access to staged cargo and equipment for the
- 27 purposes of BTS inspections. Prior to breaking camp, all personal belongings and tents used in a bivouac
- area are to be inspected by APHIS-WS for the presence of BTS.
- 29 Inspections of baggage and personnel are focused on preventing the movement of drugs, firearms, plant
- and animal products, and undeclared items (DoD CBCPP 2009c). All DoD cargo is to be made available
- for inspection by CBP upon entry to the United States. It is up to the discretion of CBP personnel to
- 32 determine what level of inspection is required.
- 33 To facilitate redeployment operations, the DoD can request pre-clearance inspections by CBP and USDA
- 34 for cargo and equipment returning to the CTUS (DoD 2009c). The Defense Transportation Regulations,
- 35 Part V establishes the requirements for agricultural cleaning and inspection, and the assignment of DoD
- 36 personnel as agricultural and customs inspectors for pre-clearance programs. USDA-APHIS is responsible
- 37 for providing the DoD with guidance, information, and training to perform pre-clearance inspections
- 38 (DoD 2009a). APHIS remains the final authority on the pest risk status of material or equipment.

- 1 Pre-clearance inspections may be requested for redeployment from major exercises or contingencies,
- 2 and are performed at the point of origin. Requests for pre-clearance inspections must be submitted no
- 3 later than 75 days prior to when the inspection is needed. Requests must contain the following
- 4 information: dates, times, and place of departure from a foreign country; date, time, and place of arrival
- 5 in the CTUS; amount and type of cargo; identification of all stops between the point of departure and
- 6 arrival; and whether the border clearance integrity of the aircraft or ship will be maintained during en
- 7 route stops. Examples of clearance integrity being breached are the addition or removal of cargo or
- 8 passengers at any stop, crew member changes, off-loading of crew and passengers, or an aircraft
- 9 remaining in a location overnight. Such breaches of integrity will void the pre-clearance authority.
- 10 Both CBP and USDA provide and approve training of Customs Border Clearance Agents for the military
- 11 (DoD 2009c). When the planned destination is in the CTUS, CBP agents inspect cargo to ensure it is free
- 12 of plants, animals, or plant and animal products. Equipment must be stored in a way that prevents re-
- 13 infestation by pests. In addition, CBP can establish a Military Customs Inspectors–Excepted program at a
- 14 DoD installation (DoD 2009d). Such a program allows DoD personnel to perform the same functions as
- 15 CBP agents in connection with arriving military or military-chartered aircraft from overseas areas.
- 16 Inspection duties of the DoD personnel under this program include customs, immigration, and
- 17 agricultural inspections or functions. Inspectors under the Military Customs Inspection Excepted
- 18 program may not conduct searches of personnel.
- 19 Chapter 511 of the Defense Transportation Regulations Part V states that all cargo entering Guam,
- 20 regardless of origin, is subject to inspection by GCQA. GCQA requires a packing list for all containers, and
- 21 will conduct inspections of containers. What these inspections entail is not described, other than to say
- that inspectors must make sure departing containers are free of BTS. Coordination of inspection
- activities between the military and foreign governments falls to the U.S. Transportation Command (DoD
- 24 CBCPP 2009b). Part II of the Defense Transportation Regulations covers cargo, but contains little
- 25 information regarding inspections (DoD 2008a).
- 26 OPNAVINST 6210.2 states that USDA-APHIS-PPQ personnel may inspect cargo to prevent the
- 27 introduction of plant and animal pests or diseases. No cargo is to be loaded in foreign countries unless it
- is free of soil or pests. Cargo is to be cleaned to remove soil and pests, and packed in such a way as to
- 29 prevent access of pests to cleaned cargo. The Quarantine Regulations of the Armed Forces states that
- 30 cargo is subject to inspection by a representative of USDA to prevent the introduction or spread of
- animal and plant diseases or pests (DoD 1992). For the purposes of these regulations, Guam is
- 32 considered part of the United States. The CFR provides some guidance on military cargo inspection and
- disinfection as it pertains to movement of regulated articles from Hawai'i and the territories, and
- 34 movement of animals or animal parts. Title 7 (Subtitle B, Volume 5, Chapter 3, Parts 3A.13-8 and 3A.13-
- 10) states that cargo moving between Guam, CNMI, Hawai'i, and the continental United States is subject
- 36 to agricultural inspection.
- 37 The Armed Forces Pest Management Board published Technical Guide Number 31 to cover the cleaning
- and inspection procedures used in conjunction with retrograde washdowns (AFPMB 2008). Washing and
- inspection of vehicles and equipment shipped as cargo may only occur during daylight hours. Prior to

- 1 arriving at a washdown area there are several preparations that must take place on vehicles. Vehicles
- 2 are to be prepared by having the cab and all storage and tool compartments swept or vacuumed. The
- 3 battery and battery box should be removed, cleaned, and reinstalled. Outside dual tires and spare tires
- 4 should be removed and placed in the back of the vehicle. Payloads, seat cushions, detachable
- 5 sideboards, canvas dies/tops, and person gear are to be removed and left at the mobile staging area for
- 6 cleaning. Vegetation, insects, or other debris should be removed from the radiator. Trucks that are
- 7 equipped with collapsible sides should have the sides disengaged, and all recessed areas and ledges
- 8 cleaned. Engine packs should be removed from tanks and Bradley fighting vehicles prior to washing.
- 9 Once at the washdown area, vehicles are exposed to either high pressure (minimum 90 psi) fresh water
- 10 or steam.
- 11 After vehicles are washed, they are inspected to ensure all soil has been removed (AFPMB 2008).
- 12 Common areas to be inspected include top and bottom access points, paying particular attention to
- 13 crevices. Top access points are floor boards; battery boxes; storage and tool compartments; wheels and
- 14 tires; windshield bases; front and rear bumper hollows and braces; radiator front; and truck beds.
- 15 Bottom access points are fender wells; rocker panels; fore and aft frames; coil spring wells; transmission
- 16 support beams; rear suspension A-frames; pivot points; and drain holes; trailer hitch bolt recesses; front,
- 17 side, and rear body lips; drive shaft tunnels; power take-offs; axle brackets; fuels tanks; transaxle
- 18 brackets; leaf springs; and air tank braces.
- 19 The troop compartment, crew area, and the crew's personal equipment on amphibious vehicles are
- 20 required to be cleaned. All soil packed into the treads, around the rubber cleats, in the tread connectors,
- and between and behind tread guides and roller supports on tracked vehicles must be removed. The
- interior of tracked vehicles, including the battery box, must also be free of soil. Bilges can contain some
- 23 sand as long as it is mixed with salt water and is not being transported on an aircraft. Tracked vehicles
- can only be cleaned on shore as long as they can be reloaded without recontamination of the treads,
- otherwise they must be cleaned on the ship's well deck. The problem areas of specific vehicles are
- 26 shown in the Appendices of Technical Guide Number 31 (AFPMB 2008).
- 27 Hand brooms, rags, compressed air, and other non-water methods can be used to clean supplies and
- equipment such as mount-out boxes/Hardigg-like cases, field desks, and communications equipment
- 29 (AFPMB 2008). In particular, attention should be paid to cracks, crevices, and recesses. Pallets are to be
- 30 cleaned of soil and vegetation. Tents and canvas should be spread out on a pest free surface and swept
- down on both sides, paying particular attention to the seam and flaps. No water should be used to clean
- 32 tents and canvas, but compressed air may be used to aid in the cleaning process.

33 A4.1.3.3.2 Summary of Findings

- 34 With the exception of transporting hazardous waste from the naval base on Guam to the continental
- 35 United States, all pathways were considered to be high risk due to their potential to transport species
- that can harm human health and safety. The hazardous waste pathway was only likely to vertebrate
- 37 species and species that could be transported in this pathway only had ecological effects. Inspections of
- cargo departing Guam are primarily focused on BTS and pests with agricultural risks; thus, inspections
- 39 may miss some vertebrate invasive species. Detection of BTS relies on a large degree of cooperation

1 among agencies, particularly APHIS-WS and the military. Resources are limited in CNMI to maintain

- 2 expensive prevention and control programs for BTS, increasing the risk that the BTS could become
- 3 established there.

4 A4.1.3.3.3 Specific Risk Factors

5 The specific risk factors we found to be associated with transport of military cargo used in training6 exercises are as follows:

- 7 BTS inspections may not address the movement of other potentially invasive species. ٠ 8 Tent cleaning and inspection processes emphasize agricultural pest risks and may not 9 adequately address the risk of transporting an invasive vertebrate species. 10 The emphasis on preventing the movement of invasive species associated with tent cities is 11 on departure from Guam and BTS. No emphasis is placed on the risk of bringing new 12 invasive species to Guam. 13 No contact networks exist for species other than BTS. This network may be used when other 14 invasive species are located or captured, but this is not always the case. 15 Agricultural inspections of cargo at the port of entry may not adequately detect a vertebrate invasive species moving in vehicles, cargo or equipment. 16 17 There are limited control measures for frogs, toads, lizards, and snakes that could be 18 transported with military cargo. 19 The retrograde washdown and inspection process is focused on preventing the transport of 20 agriculturally significant pests on vehicles and may not be effective for preventing the 21 transport of vertebrate invasive species. 22 Inadeguate financial resources exist in CNMI to maintain expensive prevention and control 23 programs. 24 • Communication is inadequate between the military and officials on Tinian, and response 25 capabilities are lacking on Tinian, to allow for proper inspections of cargo associated with 26 military training to occur.
- 27 A4.1.3.4 Cargo and Container Conveyances
- 28 Movement of invasive vertebrate species in containerized cargo and on the container conveyance itself
- is a significant pathway, capable of moving many types and a large number of species (Table A4-12).
- 30 There is an anticipated increase in the amount of containerized cargo that will be shipped to Guam to
- 31 support the relocation and the provisioning of increased military personnel.
- 32

Table A4-12: Invasive Species Transported in the Cargo Container Pathway

Class	Scientific name	Common name	Risk type ^a
Amphibians	Bufo melanostictus	Asian common toad	None found ^b
	Eleutherodactylus coqui	Coqui frog	ECN, ECL

Class	Scientific name	Common name	Risk type ^a
	Eleutherodactylus planirostris	Greenhouse frog	ECL
	Hyla cinerea	American green tree frog	ECL
	Kaloula pulchra	Asian painted frog	ECL
	Limnodynastes tasmaniensis	Spotted grass frog	ECL
	Litoria aurea	Green and golden bell	H, ECL
		frog	
	Litoria caerulea	Australian green tree frog	ECL
	Litoria chloris	Red-eyed tree frog	None found
	Litoria ewingii	Whistling tree frog	ECL
	Litoria fallax	Eastern dwarf tree frog	ECL
	Osteopilus septentrionalis	Cuban tree frog	H, ECN, ECL
	Polypedates leucomystax	Common tree frog	ECL
	Pseudacris regilla	Pacific tree frog	ECL
	Rana sylvatica	Wood frog	ECL
Birds	None likely	None likely	
Mammals	Didelphis marsupialis	American opossum	H, ECN, ECL
	Mus musculus	Common mouse	H, ECN, ECL
	Myotis lucifugus	Little brown bat	H, ECN
	Pipistrellus javanicus	Javan pipistrelle	H, ECN
	Rattus exulans	Pacific rat	H, ECN, ECL
	Rattus norvegicus	Norway rat	H, ECN, ECL
	Rattus rattus	Ship rat	H, ECN, ECL
	Rattus tanezumi	Asian house rat	H, ECN, ECL
	Suncus murinus	Musk shrew	H, ECN, ECL
Reptiles	Agama agama	Common agama	None found
1	Anolis cristatellus	Common Puerto Rican	ECL
		anole	501
	Anolis distichus	Hispaniolan gracile anole	ECL
	Anolis extremus	Barbados anole	ECL
	Anolis porcatus	Cuban green anole	ECL
	Anolis sagrei	Cuban brown anole	ECL
	Boa constrictor	Boa constrictor	H, ECN, ECL
	Boiga irregularis	Brown treesnake	H, ECN, ECL
	Calotes versicolor	Eastern garden lizard	ECL
	Chondrodactylus bibronii	Bibron's thick-toed gecko	ECN
	Cnemidophorus lemniscatus	Rainbow lizard	ECL
	Cryptoblepharus carnabyi	Spiny-palmed snake-eyed skink	None found
	Cryptoblepharus	Mottled snake-eyed skink	ECL
	peocilopleurus		
	Cryptoblepharus plagiocephalus	Péron's snake-eyed skink	None found
	Cryptoblepharus virgatus	Cream-striped shinning- skink	None found
	Cyrtopodion scabrum	Rough-tailed gecko	ECL
	Elaphe taeniura friesi	Taiwan beauty snake	None found
	Elgaria multicarinata	Southern alligator lizard	None found
	Emoia cyanura	Bluetail emo skink	ECL
	Eulamprus tenuis	Bar-sided forest skink	None found
	Gehyra mutilata	Mutilating gecko	None found

Class	Scientific name	Common name	Risk type ^a
	Gekko gecko	Tokay gecko	ECL
	Gonatodes albogularis	Yellow-headed gecko	None found
	Hemidactylus frenatus	Common house gecko	ECL
	Hemidactylus garnotii	Indo-Pacific gecko	None found
	Hemidactylus platyurus	Flat-tailed house gecko	None found
	Hemidactylus turcicus	Mediterranean house gecko	ECL
	Hemiphyllodactylus typus	Common dwarf gecko	None found
	Lampropholis delicata	Delicate skink	ECL
	Lepidodactylus aureolineatus	Golden scaly-toed gecko	None found
	Lepidodactylus lugubris	Mourning gecko	None found
	Lipinia noctua	Moth skink	None found
	Lycodon aulicus	Common wolf snake	ECL
	Mabuya multifasciata	Rough mabuya	None found
	Python molurus bivittatus	Burmese python	H, ECN, ECL
	Ramphotyphlops braminus	Blind snake	None found
	Sceloporous occidentalis	Western fence lizard	None found
	Sphaerodactylus argus	Ocellated gecko	None found
	Sphaerodactylus elegans	Ashy gecko	None found
	Tarentola mauritanica	Common wall gecko	None found
	Tiliqua scincoides	Common bluetongue	None found
	Trimeresurus flavoviridis	Habu	Н
	Uta stansburiana	Northern side-blotched lizard	None found

1 2 3

4

5

^a H = health, ECN = economic, ECL = ecological.

^b No impacts found in the literature, but undocumented impacts may exist.

Cargo and its conveyances originate from numerous sources, and the actual points of origination for much of this traffic have not been identified. The major shipping companies for containerized cargo

6 transport in the Micronesia Region are Horizon, Matson, Kyowa, and Marianas Express Lines (PB

7 International 2008). Information from these companies was used to determine the routes by which

8 cargo is likely to be shipped. The shipping pathways are taken from the current schedules posted on the

9 websites for Horizon, Horizon Lines of Guam, Kyowa, Mariana Express Lines, and Matson (Horizon Lines

10 2010b, c, d, a; Kyowa Shipping Company 2010a, b; Mariana Express Lines 2010a, b; Matson 2010a, b).

Shipping routes were chosen to capture the risks associated with the movement of containerized cargo in the region with emphasis on the most likely sources for material associated with the relocation. We focused on containerized cargo coming from Asia, specifically that shipped through South Korea by Kyowa, and from the continental United States via the West Coast and Hawai'i to Guam by Matson and Horizon.

16A4.1.3.4.1Cargo Container Inspections

17 International and Federal Regulations

18 The International Health Regulations contain guidance regarding containers and cargo with respect to

- 19 public health concerns (WHO 2005b). Chapter 4, Article 34, governs containers and loading areas.
- 20 Container shippers are responsible for ensuring that containers are kept free of vectors and reservoirs of

1 disease and contamination during the packing process. Loading areas are also to be kept free of disease

- 2 vectors and reservoirs. If containers are used for multiple types of cargo, shippers must ensure that
- 3 cross-contamination does not occur. Countries may determine, at their discretion, that a container is
- 4 sufficiently large to require a sanitary inspection for disease vectors and reservoirs; no guidance is given
- 5 on what "sufficiently large" means. Inspection facilities are to be available at container loading areas if
- 6 practical. Chapter 5, Article 23, allows any country to require inspections of cargo and containers prior
- 7 to departure and arrival if deemed necessary for public health reasons.
- 8 The CFR provides guidance on cargo and cargo container inspection and disinfection as it pertains to
- 9 movement of regulated articles from Hawai'i and the territories, and movement of animals or animal
- parts. Title 7 (Subtitle B, Volume 5, Chapter 3, Parts 3A.13-8 and 3A.13-10) states that cargo moving
- 11 between Guam, CNMI, Hawai'i, and the continental United States is subject to agricultural inspection.
- 12 Title 9 (Volume 1, Chapter 1, Subchapter D, Part 93) allows the inspection of any shipping containers on
- 13 aircraft or ships from foreign locations without a warrant to determine whether the aircraft or ship is
- 14 carrying any animal or animal part subject to disposal to prevent the spread of disease. If the container
- 15 is found to be contaminated, the operator of the aircraft or ship is responsible for disinfection. Title 9
- 16 (Volume 1, Chapter 1, Subchapter D, Part 95) also requires the disinfection of a container if it has
- 17 transported restricted items that were not contained in leak-proof containers. The method of cleaning
- prescribed in Title 9 (Part 95) includes the collection of litter and refuse, and disposal of that refuse by
- 19 incineration or other approved method. This is to be followed by cleaning the areas of the container that
- 20 were exposed to the contaminant and saturation of the contaminated surface with an approved
- 21 disinfectant. The approved disinfectants are sodium carbonate solutions, sodium hydroxide solutions, or
- 22 liquefied phenol. These disinfectants are specifically designed to target foot and mouth disease,
- 23 rinderpest, and ticks.
- 24 The APHIS-PPQ MAC instructs inspectors to inspect cargo if it is of agricultural interest (USDA-APHIS-PPQ
- 25 2013). Cargo of agricultural interest will contain either plant or animal material and is inspected
- 26 primarily for agricultural pests or diseases. The APHIS-PPQ Treatment Manual contains procedures for
- 27 treating cargo with fumigants, phosphine, methyl bromide, aerosols, or micronized dust (USDA-APHIS-
- 28 PPQ 2008).

29 BTS Inspections

- 30 A Brown Treesnake Control and Interdiction Plan was developed by the Navy in response to Executive
- 31 Order 13112, Invasive Species (The White House 1999, U.S. Navy 2005b), to prevent the movement of
- 32 BTS off of Guam. Executive Order 13112 made it the responsibility of all federal agencies to prevent the
- 33 introduction and spread of invasive species in the United States and elsewhere. The BTS plan requires
- 34 the military to cooperate fully with federal authorities during observations and inspections of cargo
- destined to be shipped from Guam. It also requires a close working relationship with APHIS-WS to
- 36 effectively implement the plan. APHIS-WS maintains dogs and equipment necessary to implement BTS
- 37 control plans. The plan directs the Department of the Interior and USDA to go through a rulemaking
- 38 process on BTS inspections.

- 1 The plan requires that 100% of all outbound cargo be inspected by BTS detector dog teams. However,
- 2 the plan also states that military commanders and APHIS-WS personnel must jointly decide the extent of
- 3 inspections based on the nature of the training exercise and the volume of cargo to be transported.
- 4 Cargo shipped to Tinian is tagged following inspection and clearance by APHIS-WS, and this tag is subject
- 5 to confirmation by CNMI Quarantine inspectors; however, the limited resources on Tinian hamper these
- 6 confirmation inspections. Untagged cargo may be refused entry and reloaded aboard the conveyance
- 7 for return to Guam. Once cargo is cleaned and inspected, it is to be immediately loaded onto a vessel or
- 8 aircraft. If a delay will occur between inspection and loading, cargo may be placed in an APHIS-WS
- 9 approved staging area and re-inspection may be required. Cargo staging areas are to be chosen to
- 10 minimize the likelihood that BTS can access cargo. APHIS-WS is to be given complete access to staged
- 11 cargo and equipment for the purposes of BTS inspections.

Military Regulations

- 13 All DoD containerized cargo is to be made available for inspection by CBP upon entry to a U.S. port of
- 14 entry. It is up to the discretion of CBP personnel to determine what level of inspection is required.
- 15 Inspections are focused on preventing the movement of drugs, firearms, plant and animal products, and
- 16 undeclared items (DoD CBCPP 2009c). When the planned destination is in the CTUS, CBP agents inspect
- 17 cargo to ensure it is free of plants, animals, or plant and animal products. Technically, Guam is not
- 18 considered a CTUS.

12

- 19 To facilitate redeployment operations, DoD can request pre-clearance inspections by CBP and USDA for
- 20 containerized cargo and equipment returning to the CTUS (DoD 2009c). The Defense Transportation
- 21 Regulations, Part V, establish the requirements for agricultural cleaning and inspection and the
- assignment of DoD personnel as agricultural and customs inspectors for pre-clearance programs. USDA-
- 23 APHIS is responsible for providing DoD with guidance, information, and training to perform pre-
- 24 clearance inspections (DoD 2009a). Both CBP and USDA provide and approve training of Customs Border
- 25 Clearance Agents for the military (DoD 2009c; DoD CBCPP 2009a, c). In addition, CBP can establish a
- 26 Military Customs Inspectors–Excepted program at a DoD installation (DoD 2009d). Such a program
- allows DoD personnel to perform the same functions as CBP agents in connection with certain cargo as
- 28 laid out in a memorandum of understanding between the installation commander and the local CBP port
- director. Inspection duties of the DoD personnel under this program include customs, immigration, and
- 30 agricultural inspections or functions.
- According to the requirements for agricultural cleaning and inspection (Part 5, Chapter 505), no cargo is
- to be loaded in a foreign country unless it is free from plant and animal contamination or pest
- 33 infestations (DoD 2009a). Pre-clearance inspections may be requested for redeployment from major
- exercises or contingencies, and are performed at the point of origin (DoD 2009c). Requests for pre-
- clearance inspections must be submitted no later than 75 days prior to when the inspection is needed.
- 36 Requests must contain the following information: dates, times, and place of departure from a foreign
- country; date, time, and place of arrival in the CTUS; amount and type of cargo; identification of all stops
- between the point of departure and arrival; and whether the border clearance integrity of the aircraft or
- 39 ship will be maintained during en route stops. Examples of clearance integrity being breached are the

- 1 addition or removal of cargo or passengers at any stop, crew member changes, off-loading of crew and
- 2 passengers, or an aircraft remaining in a location overnight. Such breaches of integrity will void the pre-
- 3 clearance authority. APHIS remains the final authority on the pest risk status of material or equipment.
- 4 Chapter 511 of the Defense Transportation Regulations Part V states that all containerized cargo
- 5 entering Guam, regardless of origin, is subject to inspection by GCQA. GCQA requires a packing list for all
- 6 containers, and will conduct inspections of containers. What these inspections entail is not described,
- 7 other than to say that inspectors must make sure containers are free of BTS. Coordination of inspection
- 8 activities between the military and foreign governments falls to the U.S. Transportation Command (DoD
- 9 CBCPP 2009b). Part II of the Defense Transportation Regulations covers cargo, but contains little
- 10 information regarding inspections (DoD 2008a).
- 11 OPNAVINST 6210.2 states that USDA-APHIS-PPQ personnel may inspect containerized cargo to prevent
- 12 the introduction of plant and animal pests or diseases. For the purposes of these regulations, Guam is
- 13 considered part of the United States. No military cargo is to be loaded in foreign countries unless it is
- 14 free of soil or pests. Cargo is to be cleaned to remove soil and pests and packed in such a way as to
- 15 prevent access of pests to cleaned cargo. The Quarantine Regulations of the Armed Forces states that
- 16 cargo is subject to inspection by a representative of USDA to prevent the introduction or spread of
- 17 animal and plant diseases or pests (DoD 1992).

18 Australia

- 19 The Australia Customs and Border Protection Service operates Container Examination Facilities at
- 20 seaports, which were established to address border risks such as narcotics and terrorism (ACBPS 2009a,
- 21 b). The Australia Customs and Border Protection Service conducts risk assessments for incoming cargo,
- and conducts inspections of all high risk cargo using x-ray machines in combination with physical
- 23 examinations. Containers are x-rayed upon arrival at the port, and a determination is made whether the
- 24 cargo requires an examination. Those requiring examination are physically inspected.
- 25 The Australian Quarantine and Inspection Service also conducts inspections of cargo containers.
- 26 Inspections are designed to exclude exotic pests and diseases, and examine the external and internal
- 27 cleanliness of containers. Containers from areas where the giant African snail (*Achatina fulica*) is found
- 28 undergo a mandatory inspection. Containers are also examined for the presence of soil, plant material,
- and animal products.

30 *China*

- 31 China Customs and the Ministry of Agriculture are responsible for import and export inspections. The
- 32 best information that we could obtain for cargo inspections by China Customs is related to inspection of
- 33 goods. This information was used because goods may be packaged as cargo in containers. All inspections
- are conducted by two or more officers in a Customs control area. Goods are inspected to ensure that
 they match what is listed on the customs declaration. Customs officers have the discretion to determine
- 36 what level of inspection is required. Inspections may be either thorough or selective, and may take place
- by either manual inspection, machine inspection, or both. Manual inspection may be of the exterior of
- packages, the interior of packages, or both (Xinsheng 2005; GAC 2007). Containers may also be

- 1 inspected under the Import and Export Animal and Plant Quarantine Regulations by Ministry of
- 2 Agriculture officials (People's Republic of China State Council 1982). No details could be found as to
- 3 what quarantine inspections entail.

4

Commonwealth of the Northern Mariana Islands

5 The Saipan Customs Division looks for undeclared items, non-English labeled items, drugs, and weapons 6 during its inspections of cargo (Sabian 2010). Saipan Customs has an x-ray machine for container 7 inspections at the Port of Saipan. There is a BTS barrier at the Port of Saipan for containers, but Customs 8 does not currently have a protocol for using it. Cargo that does not come from the continental United 9 States is put in the barrier area for a minimum of 3 days. Personnel from the Department of Land and 10 Natural Resources place traps around the barrier, and inspect the exterior of the containers with BTS 11 detector dogs (Guerrero Jr. 2010). If a BTS detector dog alerts to a container, the container will stay 12 within the barrier longer than 3 days for further inspection. Detector dog inspections are usually only 13 conducted in the morning because the metal of the containers gets too hot during the middle of the day 14 for the dogs. The BTS detector dog teams are part of the Division of Fish and Wildlife, which is a 15 separate agency from the CNMI Customs and CNMI Quarantine agencies. Customs officials at the Saipan 16 Airport receive training and certification for clearing exports (Pangolinean 2010). Staffing is currently inadequate at the airport, and Customs officials lack the necessary safety equipment to conduct

17 inadequate at the airport, and Customs officials lack the necessary safety equipment to conduct

- 18 inspections. The x-ray machine that was in use at the airport is nonfunctional because it is so old that
- 19 replacement parts can no longer be obtained.
- 20 There is also a BTS barrier at the Port of Tinian (Ferrell 2010). Any containers that come from Guam get
- 21 put into the barrier until the BTS detector dog can inspect it. Another BTS barrier is needed at the Tinian
- airport where the military C-130s unload their cargo. The military does not always inform Tinian
- 23 Quarantine when they are coming with cargo; therefore, not all cargo gets inspected. Further, even
- 24 when notification does occur, Tinian lacks the necessary response capabilities. Agricultural inspections in
- 25 CNMI are overseen by APHIS-PPQ.

26 Federated States of Micronesia

- 27 FSMC Title 54, Chapter 2, Subchapter 3 gives Customs officials the right to examine goods. All cargo
- 28 entering at an FSM port is required to be reported to FSM Customs within 1 day of arrival. No
- 29 information could be found regarding Customs inspections of cargo. FSMC Title 22, Chapter 4, governs
- 30 agricultural inspections of cargo, but no information is contained regarding what inspections entail.

31 **Guam**

- 32 Containerized cargo import inspections are to be conducted at designated ports unless otherwise
- authorized by the Director of GCQA (GCA 2010a). Seals on cargo and containers are not to be broken
- except by GCQA officials. There are 78 container freight stations on Guam (Merfalen 2010). Because of
- 35 the volume of traffic, not all containers are selected for inspection. It is unknown how many arriving
- 36 containers are opened and inspected for vertebrate invasive species. However, GCQA does not routinely
- 37 open containers unless they lack proper documentation or are from a country Guam has deemed a
- country of concern (Merfalen 2010). Countries may be considered a concern for a variety of reasons,

- 1 including whether they harbor an agricultural pest of concern, have had a disease outbreak, or have had
- 2 previous customs violations.
- 3 The container freight station at the Guam International Airport currently only has one, two-man team.
- 4 The freight station needs at least two teams to handle the relocation. GCQA has a new facility at the
- 5 airport that will be able to handle the increased cargo flow from the relocation once it is fully
- 6 operational. However, GCQA at the airport is currently understaffed and will need at least 31 additional
- 7 personnel to handle the increased cargo flow due to the relocation (Shimizu 2010b). Guam Customs has
- 8 two x-ray machines at the airport; they were inoperable at the time this was document was written and
- 9 are awaiting replacement RapidScan machines (Berringer 2010b). GCQA relies on a paper trail to identify
- 10 containers likely to require inspection. For example, in the Port of Guam, a container identified as
- 11 requiring an inspection will be tagged by a Guam Customs and Quarantine Agent. This container may
- 12 then be released to a consignee for movement from the port to a container freight station until
- 13 inspection.

14 Hong Kong

15 Containerized cargo export examination is carried out by the Hong Kong Customs and Excise

- 16 Department. Selection for examination is done in such a way as to minimize disruption of the shipping
- 17 process. Hong Kong allows shippers to submit either a paper or an electronic cargo manifest. No specific
- 18 information could be accessed regarding cargo examination procedures (Hong Kong CED 2010). We
- 19 were unable to find any information regarding agricultural inspections of cargo.

20 Indonesia

21 No information could be found regarding inspections of cargo in Indonesia.

22 Japan

- 23 Exporters in Japan must obtain an export permit from Japan Customs, and goods are physically
- examined (Japan Customs and Tariff Bureau , MoF). Cargo is also subject to agricultural inspections by
- 25 personnel from the Ministry of Agriculture, Forestry, and Fisheries. We could not obtain information
- 26 regarding what inspections entail.

27 *Korea*

- 28 In order to promote foreign trade, the Korea Customs Service utilizes a paperless system for exporters
- 29 to file paperwork. Technically, exported goods are exempt from inspection; however, Customs officials
- 30 use risk selection criteria to select a certain percentage of exported containers to inspect. The risk
- 31 selection criteria include shippers with past violations and forged goods or documents (MSF 2009). We
- 32 were unable to find any information regarding agricultural inspections of cargo. The United States
- 33 military has a manual specifically for customs inspections of military cargo in Korea (USFK CLE 2010).
- 34 Military inspectors are to coordinate with the Korea Customs Service to conduct inspections and to
- ensure violations are reported and investigated. Military cargo imports are inspected on a case by case
 basis, with the emphasis placed on preventing military property from entering the black market. In light

- 1 of this emphasis, cargo with a high black market value is considered high risk and is targeted for
- 2 inspection.

3 Malaysia

4 No information could be found regarding inspections of cargo in Malaysia.

5 New Zealand

6 The Ministry of Agriculture and Forestry is responsible for agricultural inspections of cargo, and the New

- 7 Zealand Customs Service is responsible for customs inspections. The only guidance concerning
- 8 agricultural inspections of cargo and cargo containers we could find is related to import requirements
- 9 for companies shipping to New Zealand. The interior of containers is to be inspected prior to being
- 10 packed for animals, insects and other invertebrates, insect egg casings, animal materials, plant
- 11 materials, water, and soil (MAF). During loading, containers are not to be contaminated with soil by
- 12 forklifts or footwear, and are to be loaded on a hard, sealed surface. Containers are not to be left open
- 13 for extended periods of time or overnight to prevent entry by pests. The exterior of containers are to be

14 inspected for egg masses, grass, insects, pests, nests, seeds, snails, soil, and webs. Importers must file a

15 Quarantine Declaration form that includes information about any treatments the container has

16 received; otherwise it will be considered high risk. It is unknown if exported cargo must meet the same

- 17 requirements.
- 18 The New Zealand Customs Service has an online declaration website that exporters can use to clear their
- 19 exports with Customs. Shippers using this service must first be approved by customs officials as a
- 20 registered user of the site. No information could be found regarding whether containers and cargo are
- 21 inspected, how containers and cargo are selected for inspection, or what inspections entail.

22 **Palau**

23 The Bureau of Agriculture is the NPPO of Palau and maintains the legal authority from the Plant and

- 24 Animal Quarantine Regulations (1999) as amended in 2008 to inspect containers and their contents for
- 25 plant pests. The Palau NPPO is not responsible for the issuance of phytosanitary regulations or arranging
- 26 for phytosanitary certification with the objective of ensuring that exported plants, plant produces,
- 27 regulated articles, and consignments are in conformity with the certifying statement that the shipment
- is in compliant IPPC standards (Werner 2012).

29 Philippines

- 30 The Philippine Bureau of Customs regulates exports, but no information could be found regarding
- 31 inspections for cargo other than paperwork requirements. Imported cargo agricultural products ae
- 32 inspected by the Bureau of Customs (BOC) control. A cargo manifest for both incoming vessels and
- airways are shared with the Plant and Animal Quarantine to inform of incoming products. As per
- 34 agreement in different ports of entry all attached government agencies involved in regulating the
- 35 imported agricultural products provide clearance prior to BOC release. Upon arrival of agricultural
- 36 products, BOC notifies plant and animal quarantine section to facilitate inspection and clearance. All
- 37 documentation have to pass and satisfy both agencies prior to release. For export products, all

- 1 agricultural products for export has to comply with the import requirement of the importing countries.
- 2 Plant quarantine will issue a phytosanitary certificate for plants and plant products and international
- 3 veterinary certificate for animals and animal products along with the inspection, treatment and
- 4 compliance to any bilaterally agreed protocol required by the importing country. Documentation and
- 5 treatment requirements of all cargoes with agricultural commodities for export are being done in the
- 6 exporter's premises prior to transport to the port. For hand-carry baggage and small consignments,
- 7 there are plant and animal quarantine inspection booths present in all ports of departure to inspect
- 8 outgoing agricultural products and issue export certifications.

9 **Republic of the Marshall Islands**

- 10 The Marshall Islands Revised Code (Title 48, Chapter 2, Section 216) gives Customs officials the authority
- 11 to examine goods carried on ships and aircraft (PacLII 2004b). No information is given regarding what
- 12 examinations entail. The Marshall Islands Revised Code (Title 8, Chapter 1, Section 106) authorizes
- 13 agricultural inspections of cargo to enforce plant and animal quarantine regulations (PacLII 2004a). No
- 14 detail is given as to what agricultural inspections entail.

15 Singapore

- 16 Cargo that is to be exported requires a Customs permit and is cleared by Singapore Customs officials
- 17 (Singapore Customs 2007a, b). No information was available as to what the clearance procedures entail.
- 18 We were unable to find any information regarding agricultural inspections of cargo.

19 **Taiwan**

- 20 The Directorate General of Customs (DOGC) is the authority to regulate cargo container inspections for 21 both imports and exports for non-agriculture items. Importers are required to provide documents that 22 can prove the authenticity of country of origin, eg. certificate of origin, contract of conveyance, the 23 information of manufacturing factory, export goods declaration form, etc. DOGC will check all the 24 related documents for each cargo to ensure that they match with each other. However, physically 25 examination on cargos are randomly sampled. The number of samples is determined based on entities, 26 types, packages, and quantities of commodities. If dangerous cargo is suspected, then police agencies 27 will jointly inspect the cargo with DOGC. Imported fresh fruit and vegetables, live animals, and plants 28 may be exempted from inspection by DOGC. DOGC do not inspect these items for export. The Bureau of 29 Animal and Plant Health Inspection and Quarantine (BAPHIQ), Council of Agriculture, is the authority 30 responsible for both imports and exports of agricultural inspections of cargo. Food and Drug 31 Administration, Department of Health and BAPHIQ are the authorities responsible for inspection of
- 32 meat for human consumption.

33 United States

34 United States regulations are covered above under federal regulations.

35 Vietnam

- 36 Vietnam Customs is responsible for government inspections related to national security issues and
- inspects both imported and exported cargo (Vietnam Customs 2008a, b). Shippers who have been

- 1 importing goods for 2 years without customs violations are exempt from inspection. It is unknown if this
- 2 exemption also applies to exporters. In addition, there are certain types of goods that are exempt from
- 3 inspection such as equipment and machinery. Ten percent of the cargo containers that do not meet one
- 4 of these two requirements are inspected. Those shippers that have had three or more customs
- 5 violations in the past 2 years will have the entire shipment of cargo inspected. We were unable to find
- 6 any information regarding agricultural inspections of cargo.

7 A4.1.3.4.2 Summary of Findings

8 All pathways were considered high risk due to their ability to transport species that can harm human

- 9 health and safety. The primary risk associated with this pathway is that current inspection procedures
- 10 do not include inspection for vertebrate invasives because they have an agricultural pest or national
- 11 security emphasis. In addition, containers are generally not opened unless they lack proper
- 12 documentation or are from a country with a history of transporting invasive species or other violations.
- 13 Such directed inspections, as opposed to true random inspections, make it more likely vertebrate
- 14 invasive species could get missed. However, the optimal container selection strategy is a topic of current
- research (Eiswerth and Johnson 2002, Horan et al. 2002, Batabyal and Beladi 2006, Batabyal and Lee
- 16 2006, Surkov et al. 2009, Batabyal and Herath 2010).
- 17 A4.1.3.4.3 Specific Risk Factors
- 18 The specific risk factors we found to be associated with the cargo container pathways are as follows:
- Customs agencies are constrained by resources to only inspect a portion of containers.
 These inspections tend to be of material that has insufficient documentation or is from a country of concern.
- The paperwork associated with arriving containers is not automated which does not allow
 for more rapid selection of containers for screening.
- Documentation is lacking with regard to interception of vertebrates in or on cargo
 containers. Often a species is identified as moving in cargo but the specifics are not
 available.
- Container scanners are not available on Guam. They are available on Saipan but not used
 due to funding limitations.
- Not all cargo from Asia is required to be inspected prior to export.

30 A4.1.3.5 Wood Packaging Material

Wood packaging material can be a commodity shipped, used in the shipping process as packing material, and the conveyance used in packing, such as wooden crates. Wood packaging materials are used in almost all major shipments of cargo, and are known pathways for plant pest and pathogen introductions (USDA-APHIS 2003, FAO 2006e). Risk assessments to date have focused primarily on the movement of plant pests and pathogens; however, the WPM pathway can also move terrestrial vertebrates (Table A4-13).

Class	Scientific name	Common name	Risk type ^a
Amphibians	Bufo melanostictus	Asian common toad	None found ^b
	Eleutherodactylus coqui	Coqui frog	ECN, ECL
	Eleutherodactylus planirostris	Greenhouse frog	ECL
	Hyla cinerea	American green tree frog	ECL
	Kaloula pulchra	Asian painted frog	ECL
	Limnodynastes tasmaniensis	Spotted grass frog	ECL
	Litoria aurea	Green and golden bell frog	H, ECL
	Litoria caerulea	Australian green tree frog	ECL
	Litoria chloris	Red-eyed tree frog	None found
	Litoria ewingii	Whistling tree frog	ECL
	Litoria fallax	Eastern dwarf tree frog	ECL
	Osteopilus septentrionalis	Cuban tree frog	H, ECN, ECL
	Polypedates leucomystax	Common tree frog	ECL
	Pseudacris regilla	Pacific tree frog	ECL
	Rana sylvatica	Wood frog	ECL
	Rhinella marina	Cane toad	H, ECN, ECL
Birds	None likely	None likely	
Mammals	Didelphis marsupialis	American opossum	H, ECN, ECL
	Mus musculus	Common mouse	H, ECN, ECL
	Rattus exulans	Pacific rat	H, ECN, ECL
	Rattus norvegicus	Norway rat	H, ECN, ECL
	Rattus rattus	Ship rat	H, ECN, ECL
	Suncus murinus	Musk shrew	H, ECN, ECL
Reptiles	Agama agama	Common agama	None found
-	Anolis cristatellus	Common Puerto Rican anole	ECL
	Anolis distichus	Hispaniolan gracile anole	ECL
	Anolis extremus	Barbados anole	ECL
	Anolis porcatus	Cuban green anole	ECL
	Anolis sagrei	Cuban brown anole	ECL
	Boa constrictor	Boa constrictor	H, ECN, ECL
	Boiga irregularis	Brown treesnake	H, ECN, ECL
	Calotes versicolor	Eastern garden lizard	ECL
	Chondrodactylus bibronii	Bibron's thick-toed gecko	ECN
	Cnemidophorus lemniscatus	Rainbow lizard	ECL
	Cryptoblepharus carnabyi	Spiny-palmed snake-eyed skink	None found
	Cryptoblepharus	Mottled snake-eyed skink	ECL
	peocilopleurus		
	Cryptoblepharus	Péron's snake-eyed skink	None found
	plagiocephalus		
	Cryptoblepharus virgatus	Cream-striped shinning-skink	None found
	Cyrtopodion scabrum	Rough-tailed gecko	ECL
	Elaphe taeniura friesi	Taiwan beauty snake	None found
	Elgaria multicarinata	Southern alligator lizard	None found
	Emoia cyanura	Bluetail emo skink	ECL
	Eulamprus tenuis	Bar-sided forest skink	None found
	Gehyra mutilata	Mutilating gecko	None found
	Gekko gecko	Tokay gecko	ECL
	Gonatodes albogularis	Yellow-headed gecko	None found

Table A4-13: Invasive Species Transported in the Wood Packaging Material Pathway

1

Class	Scientific name	Common name	Risk type ^a
	Hemidactylus frenatus	Common house gecko	ECL
	Hemidactylus garnotii	Indo-Pacific gecko	None found
	Hemidactylus platyurus	Flat-tailed house gecko	None found
	Hemidactylus turcicus	Mediterranean house gecko	ECL
	Hemiphyllodactylus typus	Common dwarf gecko	None found
	Lampropholis delicata	Delicate skink	ECL
	Lepidodactylus aureolineatus	Golden scaly-toed gecko	None found
	Lepidodactylus lugubris	Mourning gecko	None found
	Lipinia noctua	Moth skink	None found
	Lycodon aulicus	Common wolf snake	ECL
	Mabuya multifasciata	Rough mabuya	None found
	Python molurus bivittatus	Burmese python	H, ECN, ECL
	Ramphotyphlops braminus	Blind snake	None found
	Sceloporous occidentalis	Western fence lizard	None found
	Sphaerodactylus argus	Ocellated gecko	None found
	Sphaerodactylus elegans	Ashy gecko	None found
	Tarentola mauritanica	Common wall gecko	None found
	Tiliqua scincoides	Common bluetongue	None found
	Trimeresurus flavoviridis	Habu	Н
	Uta stansburiana	Northern side-blotched lizard	None found

^a H = health, ECN = economic, ECL = ecological.

1

2

3

^b No impacts found in the literature, but undocumented impacts may exist.

4 WPM encompasses such things as crates, pallets, dunnage, packing blocks, drums, cases, load boards,

5 pallet collars, skids, veneer peeler cores, sawdust, wood wool, wood shavings, raw wood cut into thin

6 pieces, and cable spools. Because WPMs differ and are not likely to transport the same types of

7 terrestrial vertebrates, they were grouped into three broad categories for the risk analysis depending on

8 what they were likely to transport. Cable spools, cases, crates, drums, and pallets were grouped

9 together as being likely to transport a variety of amphibians, mammals, and reptiles because of the

10 availability of hiding places. Dunnage, load boards, packing blocks, pallet collars, raw wood cut into thin

11 pieces, skids, and veneer peeler cores were grouped together because they most likely will only

12 transport tree frogs, geckos, and skinks as these species are capable of clinging to various surfaces.

13 Finally, sawdust, wood shavings, and wood wool were grouped together as being likely to only transport

14 rodents that might be attracted to the material as bedding or nesting habitat.

15 Because of the paucity of documentation specifically relating to the movement of invasive species in

16 WPM, species that were listed as having been moved in cargo were used to generate the species lists,

and further, only those that were deemed likely to use a particular type of packing material based on

18 biological information were used. Species selection was based on criteria such as body size, presence of

19 toe pads on amphibians and lizards, ability to walk on vertical surfaces and upside down, whether a

- 20 species tends to be arboreal or terrestrial, and the resting or nesting sites typically utilized. Many
- 21 species are listed as having been moved in cargo, but no specific information is given as to where in the
- 22 cargo they were found. They may have been clinging to the inside of the cargo container itself, clinging
- to WPM such as dunnage, or have found their way inside packing material such as sawdust. There is
- 24 likely to be overlap between the species listed in these pathways and those listed in the cargo container

pathway. Because no good data exist, there is some uncertainty inherent in the list of species for this
 pathway.

- Information from the major shipping companies servicing the Micronesia Region was used to determine
 the routes by which cargo is likely to be shipped. This information was used because no information
 exists explicitly on the transport of WPM, and WPM is likely to be used with specific cargo. The major
- 6 shipping companies used for cargo delivery in the Micronesia Region and their routes are covered
- 7 elsewhere in this document.

8 A4.1.3.5.1 Wood Packaging Material Inspections

- 9 Wood packaging material can be shipped as cargo to companies that then use those materials in the
- 10 packing and shipping of cargo goods. The United States began fully enforcing treatment of WPM being
- shipped as cargo according to the ISPM on July 5, 2006 (USDA-APHIS 2007b). Wood packaging materials
- 12 themselves are subject to ISPM regulations listed in ISPM 15 that were developed by the IPPC (FAO
- 13 2006e). The IPPC is an international agreement regarding plant health and the prevention of the
- 14 movement of plant pests. Currently, it has 173 signatories, making the majority of the countries involved
- 15 in this pathway subject to ISPM 15 regulations (IPPC 2010). These regulations do not apply to WPM used
- 16 in the packing and shipping of cargo goods.
- 17 The regulations allow manufacturers and shippers two options: heat treatment or treatment with
- 18 methyl bromide. For materials to receive the ISPM 15 quality mark, materials being shipped as cargo
- 19 must be inspected by an agency accredited by either the American Lumber Standard Committee for heat
- 20 treatment (ALSC 2009), or the National Wood Pallet and Container Association for methyl bromide
- fumigation (NWPCA 2009). Inspection procedures by both agencies must follow ISPM 15 regulations.
- 22 The regulations were developed to prevent the movement of plant pests such as insects, rather than
- vertebrate invasives. These regulations only apply to pallets, dunnage, crates, packing blocks, drums,
- cases, load boards, pallet collars, and skids that are transported as cargo and not as a conveyance (FAO
- 25 2006e). Materials such as veneer peeler cores, sawdust, wood wool, wood shavings, and raw wood cut
- 26 into thin pieces are not considered pathways of introduction for quarantine pests and thus are not
- 27 regulated (FAO 2006e). These regulations do not apply to movement within the United States or to
- 28 export to U.S. Trust Territories (USDA-APHIS 2008a). Also exempt is WPM used in DoD cargo shipments
- 29 of WPM that are imported for use by the DoD or its contractors, although some contractors may choose
- 30 to implement ISPM procedures (CBP 2010c).
- Although heat treatment and methyl bromide may eliminate many insect and plant pests, both
- 32 treatments are utilized during the manufacturing stage only, and terrestrial vertebrate species may
- enter treated WPM during the packing process. Heat treatment consists of heating wood until the
- 34 minimum wood core temperature is 56°C for at least 30 minutes (FAO 2006e). The methyl bromide
- 35 fumigation procedure is temperature and dosage dependent, but the minimum temperature is not to be
- 36 less than 10°C and the minimum exposure time is not to be less than 24 hours. Minimum monitoring of
- the methyl bromide concentration should be conducted at 2, 4, and 24 hours (FAO 2006e).

1 Customs agents clearing WPM imported as cargo rely on quality marks, the labeling required by ISPM 15

- 2 for WPM. Quality marks allow for clear and easy identification of material that has been properly
- 3 treated and its country of origin. The country of origin is identified by a two letter ISO (International
- 4 Organization for Standardization) country abbreviation (FAO 2006e). Quality marks include information
- 5 such as a trademark, facility identification, and treatment used. The trademark identifies who made the
- 6 inspection, and is an identifying symbol, logo, or name of the accredited agency that provided inspection
- 7 services. The facility identification gives the product manufacturer name, brand, or assigned facility
- number. The treatment used is symbolized as HT for heat treatment and MB for methyl bromide. The
 guality mark contains an approved international symbol for compliant WPM, and an indication of
- 9 quality mark contains an approved international symbol for compliant WPM, and an indication of
 10 whether the material is used as dunnage; dunnage can either be spelled out or abbreviated. Dunnage
- 11 imported as cargo may be specifically singled out for marking because it can be made from wood that
- 12 has or has had bark on it, or it may be recycled and used to build crates or pallets; therefore, it needs to
- 13 be especially clear that it has been treated to avoid movement of insect pests (FAO 2006e). Wood
- packaging material cargo that is recycled must be re-certified and re-marked to ensure that no new
- 15 pests, particularly insects, have entered the material prior to recycling (FAO 2006e).
- 16 Accredited inspection agencies periodically audit WPM manufacturer facilities and provide the quality
- 17 mark to the manufacturer. Audits typically include an inspection of records to ensure compliance with
- 18 ISPM 15, and may or may not include an inspection of the manufacturing floor or operational
- 19 procedures. It is incumbent upon the individual manufacturer to maintain proper records and quality
- 20 assurance procedures. Generally, only representative samples from random lots of material are
- 21 inspected (ALSC 2009, NWPCA 2009). An obvious invasive species might get detected during this
- 22 process, but most invasives listed in this pathway are small and may go undetected. In addition, most
- vertebrate invasives are most likely to enter this pathway when the materials are used post-
- 24 manufacture to cushion other cargo during transport. This screening does nothing to prevent a species
- 25 from entering the material while it is being used in the packing process, post-manufacturing.
- 26 CBP inspects WPM shipped as a commodity for compliance with ISPM 15 and the presence of quality
- 27 marks indicating inspections were completed by an accredited agency (CBP 2010b). CBP does not
- validate quality marks which is the jurisdiction of USDA, but it does check to ensure marks are legible
- and permanent (SAL). Most of the countries involved in this pathway are parties to the IPPC, and require
- 30 adherence to ISPM 15 regulations (USDA-APHIS 2009b).
- Title 7 of the CFR governs the treatment and inspection of WPM being shipped as a cargo commodity.
- 32 Part 305 of Title 7 covers phytosanitary treatments and states that treatments are to occur at APHIS
- 33 certified facilities and are to be monitored by APHIS officials. Part 319 of Title 7 of the CFR defines
- 34 regulated WPM as dunnage, crating, pallets, packing blocks, drums, cases, and skids. All regulated WPM
- are required to have the IPPC quality mark, unless they are a DoD shipment. Regulated WPM is to be
- inspected at the first port of entry. If pests are found, the shipment can either be cleaned and treated or
- 37 refused entry. A minimum of 7 days' advance notice to the APHIS officer in charge is required for all
- 38 regulated WPM coming into a port in the United States.

- 1 The APHIS-PPQ Manual for Agricultural Clearance directs inspectors to check whether regulated WPM is
- 2 compliant or non-compliant, but gives no other information on inspections (USDA-APHIS-PPQ 2013).
- 3 Dunnage on barges is a particular concern because it is more susceptible to becoming flotsam. The
- 4 APHIS-PPQ Treatment Manual contains specific instructions for the treatment of regulated WPM with
- 5 heat or methyl bromide (USDA-APHIS-PPQ 2008).

6 The APHIS Miscellaneous and Processed Products Manual contains inspection guidance that also applies 7 to Guam and CNMI (USDA-APHIS-PPQ 2010d). Inspectors are instructed to look specifically for timber 8 pests, other insects, and unspecified hitchhikers. If the WPM came from the United States, including U.S. 9 territories, or from the DoD, it is to be released but may be inspected. Wood packaging material coming 10 from foreign locations is inspected for the proper ISPM 15 quality mark and for timber pests, other 11 insects, and hitchhikers. Inspection is defined in the manual as a review of documentation and articles to 12 determine compliance with regulations. Logs, lumber, wood crating, and dunnage have special 13 inspection instructions that are related to the safety of the inspector. When no special inspection 14 instructions exist, 2% of the shipment is inspected. In addition, these articles are inspected for beetles, 15 borers, nematodes, termites, and weevils. A list of 28 items that routinely use WPM that should be paid 16 special attention to are given in this manual. These include such items as cast iron products, equipment,

- 17 pottery, and stoneware.
- 18 It is unknown how many containers are opened and the WPM used in the packing and shipping process
- 19 are inspected for terrestrial vertebrate invasive species, or the thoroughness of inspections. GCQA does
- 20 not routinely open containers unless they lack proper documentation or are from a country Guam has
- 21 deemed a concern (Shimizu 2010b). Countries of concern for Guam tend to be in Asia and on smaller
- 22 Micronesian islands that have little or no resources for biosecurity, because these were identified as
- 23 points of origin for cargo and related packing materials, or have had previous violations. Inspection
- 24 protocols similar to Guam's are in place on Saipan and Tinian (Ferrell 2010; Sabian 2010). We were
- 25 unable to find information specifically relating to the inspection of WPM by the other countries listed as
- 26 moving cargo and WPM.

27 A4.1.3.5.2 Summary of Findings

28 All pathways were considered high risk because of their ability to transport species that could harm 29 human health and safety. The primary risk associated with this pathway is that current inspection 30 procedures do not include inspection for terrestrial vertebrate species, nor do they prevent the entry of 31 these species into the material during the packing process. Inspections driven solely by proper 32 documentation and country of origin, as opposed to true random inspections, make it more likely to 33 miss terrestrial vertebrate species inadvertently being transported. Risk increased as the resources of 34 customs agencies decreased. The required ISPM 15 guality marks have been counterfeited or 35 fraudulently used (Brindley 2010; WPA 2010). More data are needed on the interception of vertebrates 36 found specifically in WPM upon arrival with cargo.

37 A4.1.3.5.3 Specific Risk Factors

38 The specific risk factors we found to be associated with the WPM pathways are as follows:

- The inspection process for WPM applies to pre-packaged material manufactured at the plant of
 origin and does not apply to vertebrates that have entered the material while it is being used
 post-manufacturing as packing material for cargo shipments.
- Customs agencies are constrained by resources such as time and finances, to inspect only a
 portion of arriving containers, and may exclude any WPM within.
- It is unclear how thorough inspection of containers is with regard to WPM.
- 7 ISPM 15 quality marks may be counterfeited or fraudulently used.
- 8 Documentation is lacking with regard to interception of vertebrates found in WPM.

9 A4.1.3.6 Relocation: Household Goods and Personal Vehicles Related to Relocation

10 In general, household goods and vehicles are well-known pathways for the movement of invasive

- species (Long 2003, Vice and Pitzler 2008, Kraus 2009). This type of cargo is capable of transporting BTS
- and rodents among other species (Table A4-14). A large number of military personnel and their
- dependents will be relocating to Guam as a result of the military relocation (see Section 0). Personnel
- 14 will be bringing household goods and personal vehicles, increasing the risk of moving vertebrate invasive
- 15 species. Additionally, military and civilian household goods and vehicles are routinely shipped
- 16 commercially throughout the Micronesia Region.
- 17 Military personal property is shipped by the U.S. Transportation Command, who can transport the cargo
- 18 on a military conveyance or book a commercial contract carrier (DoD 2008b, 2010a). To the extent
- 19 possible, personal property is shipped using the services of the Air Mobility Command or the Military
- 20 Sealift Command. Property is commonly packed commercially and moved off base by commercial
- channels as freight (Vice and Pitzler 2008). Additionally, when service members are relocated they are
- 22 entitled to have one vehicle transported to their new duty station at government expense (DoD 2009e).
- 23 Other vehicles may be transported at the service member's expense.
- 24 Regionally, Guam is a commercial center for the Micronesia Region for commodities such as small
- 25 appliances, furniture, and other household goods that are often shipped regionally from Guam
- 26 throughout the region for both private and military purposes. This type of cargo may be containerized or
- 27 palletized. Personally owned vehicles, particularly used vehicles, are also shipped from Guam, often as
- 28 bulk cargo.
- 29 Three major routes for this type of cargo shipment were considered in the analyses: Okinawa to Guam,
- 30 Guam to the continental United States, and Guam to other parts of the Micronesia Region via Saipan.
- Household goods and personally owned vehicles can be shipped commercially from Okinawa via Miike
- Harbor, Japan, once a week. The shipping company is Hueng-A Shipping Company, Limited, and their
- 33 agents for the Okinawa to the Port of Miike route are either Kaniyaku Corporation or Minami Nihon
- 34 Kisen (Port of Miike). Containerized cargo can then be transshipped via Busan by Kyowa to Guam or via
- 35 a port in China to Guam by Matson or Horizon. Arrangements can be made through a freight forwarding
- 36 company. Cargo shipped commercially off Guam by Matson or Horizon to the continental United States
- is transshipped through Asia prior to returning to the continental United States (Matson 2006; Horizon

- 1 Lines 2008). Regional shipping from the ports on Guam and Saipan throughout the Micronesia Region is
- 2 handled by feeder services provided by Kyowa, Seabridge Marine, and Micronesia Express Service (PB
- 3 International 2008).

Class	Scientific name	Common name	Risk type ^a
Amphibians	Eleutherodactylus planirostris	Greenhouse frog	ECL
	Kaloula picta	Slender-digit chorus frog	None found ^b
	Kaloula pulchra	Asian painted frog	ECL
	Litoria fallax	Dwarf tree frog	ECL
	Polypedates leucomystax	Common tree frog	ECL
	Rhinella marina	Cane toad	H, ECN, ECL
Birds	None likely	None likely	
Mammals	Mus musculus	Common mouse	H, ECN, ECL
	Rattus exulans	Pacific rat	H, ECN, ECL
	Rattus norvegicus	Norway rat	H, ECN, ECL
	Rattus rattus	Black rat	H, ECN, ECL
	Rattus tanezumi	Asian house rat	H, ECN, ECL
	Suncus murinus	Musk shrew	H, ECN, ECL
Reptiles	Anolis carolinensis	Green anole	ECL
	Boiga irregularis	Brown treesnake	H, ECN, ECL
	Elaphe taeniura friesi	Taiwan beauty snake	None found
	Gehyra mutilata	Mutilating gecko	None found
	Gekko gecko	Tokay gecko	ECL
	Lepidodactylus lugubris	Mourning gecko	None found

Table A4-14: Invasive Species Transported in the Household Goods and Personal Vehicles Pathways

6 7 H = health, ECN = economic, ECL = ecological.

^b No impacts found in the literature, but undocumented impacts may exist.

8

9 A4.1.3.6.1 Inspection of Household Goods and Personal Vehicles

10 *Military Regulations*

Shipping of military household goods and personally owned vehicles is covered in Part 4 of the Defense 11 12 Transportation Regulations. Other regulations that pertain to these items are covered in Section 0. 13 Personnel are counseled prior to a move as to what is required of them, and they are required to sign 14 form DD 1797 stating they have been counseled as to moving requirements (DoD). Household goods 15 that contain engine power driven equipment must be free of dirt and grease (DoD 2010b). Personal 16 property items are also to be free of soil and pest infestations, such as gypsy moths or BTS (DoD 2010b, 17 c). Any item that can be scratched, broken, or otherwise damaged during shipment is individually 18 wrapped (DoD 2010e). Household goods packed on Guam are inspected by APHIS-WS detector dog 19 teams for BTS during packing for households with more than an estimated 1,814 kg (4,000 pounds) of 20 personal property (Vice and Pitzler 2008). During fiscal year 2008, approximately 70% of all packed 21 household goods were inspected by APHIS-WS BTS detector dogs at Andersen AFB, 80% at the naval 22 base, and 87% at the commercial ports (USDA-APHIS WS 2008a).

1 Shipment of personally owned vehicles is covered in Chapter 408 and Attachment K3. Personnel are

- 2 responsible for ensuring that all exterior surfaces and the undercarriage of the vehicle are free of soil
- and foreign matter (DoD 2009e, f). The vehicle processing center at the naval base on Guam advises
- 4 vehicle owners to make sure their vehicles are free of plants, leaves, seeds, soil, dirt, mud, food,
- 5 beverages, insects, rodents, and animals (Pepka 2010). An inspection is performed of the vehicle by
- 6 personnel at the vehicle processing center to note any damage prior to shipping and to ensure the
- 7 cleanliness of the vehicle (DoD 2009e, f). On Guam, USDA personnel inspect the engine, engine
- compartment, radiator grill, hood, trunk, hatch, door compartments, wheels, wheel areas, and
 undercarriage areas (Pepka 2010), and APHIS-WS BTS detector dogs inspect the vehicles prior to
- 9 undercarriage areas (Pepka 2010), and APHIS-WS BTS detector dogs inspect the vehicles prior to
 10 shipping. If destined for the United States, vehicles are inspected again upon arrival. GCQA inspects
- 11 vehicles coming from foreign locations, but does not inspect vehicles coming from the continental
- 12 United States. During fiscal year 2008, 100% of all vehicles were inspected by APHIS-WS BTS detector
- dogs at Andersen AFB and the naval base, and 99% at the commercial ports (USDA-APHIS WS 2008a).

14 Japan

- 15 Exporters of military household goods and personal vehicles in Japan must obtain an export permit from
- 16 Japan Customs, and goods are physically examined. Cargo is also subject to agricultural inspections by
- 17 personnel from the Ministry of Agriculture, Forestry, and Fisheries. We could not obtain information
- 18 regarding what inspections entail.

19 **Guam**

20 Cargo and vehicles arriving in Guam shipped as commercial freight would be subject to GCQA inspection 21 (Merfalen 2010). Cargo inspections are to be conducted at designated ports unless otherwise authorized 22 by the Director of GCQA (GCA 2010a). Seals on cargo are not to be broken except by GCQA officials. 23 There are 78 container freight stations on Guam where selected containers are moved from the point of 24 entry and staged for inspection (Merfalen 2010). Because of the volume of traffic, not all containers are 25 selected for inspection. It is unknown how many arriving containers are opened and inspected for 26 vertebrate invasive species. However, GCQA does not routinely open containers unless they lack proper 27 documentation or are from a country Guam has deemed a country of concern (Merfalen 2010). 28 Countries may be considered a concern for a variety of reasons, including whether they harbor an 29 agricultural pest of concern, have had a disease outbreak, or have had previous customs violations. 30 The container freight station at the Guam International Airport currently only has one two-person team. 31 The freight station needs at least two teams to handle the relocation. GCQA has a new facility at the 32 airport, which will spatially be able to handle the increased cargo flow from the relocation once it is 33 adequately staffed and equipped and fully operational. Currently, GCQA at the airport is currently 34 understaffed, and will need at least 31 additional personnel to handle the increased cargo flow due to

- 35 the relocation (Shimizu 2010b). Guam Customs has two x-ray machines at the airport; they were
- 36 inoperable at the time this was document was written and are awaiting replacement RapidScan
- 37 machines (Berringer 2010b). GCQA relies on a paper trail to identify containers likely to require
- inspection. For example, in the Port of Guam, a container identified as requiring an inspection will be

- 1 tagged by a Customs and Quarantine Agent. This container may then be released to a consignee for
- 2 movement from the port to a container freight station until inspection.
- 3 Commonwealth of the Northern Marianas Islands

4 The Saipan Customs Division looks for undeclared items, non-English labeled items, drugs, and weapons

- 5 during its inspections of household imports (Sabian 2010). Saipan Customs has an x-ray machine for
- 6 containerized cargo import inspections at the Port of Saipan. There is a BTS barrier at the Port of Saipan
- 7 for containers, but Customs does not currently have a protocol for using it. Cargo that does not come
- from the continental United States is put in the barrier area for a minimum of 3 days. Personnel from
 the Department of Land and Natural Resources place traps around the barrier, and inspect the exterior
- 10 of the containers with BTS detector dogs (Guerrero Jr. 2010). If a BTS detector dog alerts to a container,
- 11 the container will stay within the barrier longer than 3 days for further inspection. Detector dog
- 12 inspections are usually only conducted in the morning because the metal of the containers gets too hot
- during the middle of the day for the dogs. Customs officials at the Saipan Airport receive training and
- 14 certification for clearing exports (Pangolinean 2010). Staffing is currently inadequate at the airport, and
- 15 Customs officials lack the necessary safety equipment to conduct inspections. The x-ray machine that
- 16 was in use at the airport is nonfunctional because it is so old that replacement parts can no longer be
- 17 obtained.
- 18 There is also a BTS barrier at the Port of Tinian (Ferrell 2010). Any containers that come from Guam get
- 19 put into the barrier until the BTS detector dog can inspect it. Another BTS barrier is needed at the Tinian
- airport where the military C-130s unload their cargo. The military does not always inform Tinian
- 21 Quarantine when they are coming with cargo; therefore, not all cargo gets inspected; however, when
- information is relayed, there is typically little or no response capability to perform inspections.
- 23 Agricultural inspections in CNMI are overseen by APHIS-PPQ.

24 A4.1.3.6.2 Summary of Findings

All pathways were considered high risk due to their ability to transport species that could harm human
 health and safety. Household goods that are individually wrapped and/or packed are associated with

- 27 lower risk of transporting vertebrate invasive species because the packing process makes detection
- 28 more likely (Vice and Pitzler 2008). However, the probability of detecting BTS by canine inspection
- teams is greatly decreased once household goods are sealed inside containers or wooden crates (Vice
- and Pitzler 2008). Short shipment times, particularly those within the Micronesia Region, increase the
 probability of species survival during transport (Vice and Pitzler 2008). Higher risk ratings also resulted
- probability of species survival during transport (Vice and Pitzler 2008). Higher risk ratings also resulted
 because resources for implementing biosecurity measures were inadequate to meet even current
- 33 demands.

34 A4.1.3.6.3 Specific Risk Factors

The specific risk factors we found to be associated with the household goods and personal vehicles pathways are as follows:

- 37
- BTS inspections may not address the movement of other potentially invasive species.

1 2 3	•	No contact networks exist for species other than BTS for responding to detections and sightings of invasive species, or when species are captured; however, these networks are not always guaranteed to operate efficiently.	
4 5 6	•	Shipments of household goods and vehicles within the Micronesia Region have a greater risk of transporting terrestrial vertebrate species successfully due to the short transportation time.	
7 8	•	Agricultural inspections at the port of entry may not adequately detect a vertebrate invasive species moving in vehicles or household goods.	
9 10	•	There are limited control measures for frogs, toads, lizards, and snakes that could be moved in these pathways.	
11 12	•	Inadequate financial resources exist in CNMI to maintain inspections and expensive control programs.	
13 14 15	•	There are insufficient numbers of Customs and Quarantine staff to inspect the anticipated quantity of military household goods and vehicles to be shipped to Guam as part of the relocation on Guam (Taijeron 2010a).	
16	A4.1.3.7	Transportation of Construction Materials, Equipment, and Vehicles	
17 18 19	be required materials,	on for military facilities, housing, infrastructure, and improvements at the Port of Guam will d for the relocation (U.S. Navy 2009a). Associated with this construction will be a variety of equipment, and vehicles. Significant numbers and types of invasive vertebrate species are	
20	moved in cargo shipments, and break-bulk cargo like construction equipment and vehicles (Long 2003)		

moved in cargo shipments, and break-bulk cargo like construction equipment and vehicles (Long 2003;
Kraus 2009; ISSG 2010) (Table A4-15). There was a general lack of information regarding amounts, types,

and origins of construction materials, equipment, and vehicles; therefore, this assessment should be re-

23 evaluated once information becomes available.

24 25

Table A4-15:Invasive species transported in or on construction materials,
equipment, or vehicles

Class	Scientific name	Common name	Risk type ^a
Amphibians	Bufo melanostictus	Asian common toad	None found ^b
	Eleutherodactylus coqui	Coqui frog	ECN, ECL
	Eleutherodactylus planirostris	Greenhouse frog	ECL
	Hyla cinerea	American green tree frog	ECL
	Kaloula pulchra	Asian painted frog	ECL
	Limnodynastes tasmaniensis	Spotted grass frog	ECL
	Litoria aurea	Green and golden bell frog	H, ECL
	Litoria caerulea	Australian green tree frog	ECL
	Litoria chloris	Red-eyed tree frog	None found
	Litoria ewingii	Whistling tree frog	ECL
	Litoria fallax	Eastern dwarf tree frog	ECL
	Osteopilus septentrionalis	Cuban tree frog	H, ECN, ECL
	Polypedates leucomystax	Common tree frog	ECL
	Pseudacris regilla	Pacific tree frog	ECL

Class	Scientific name	Common name	Risk type ^a
	Rana sylvatica	Wood frog	ECL
Birds	None likely	None likely	
Mammals	Didelphis marsupialis	American opossum	H, ECN, ECL
	Herpestes javanicus	Small Indian mongoose	H, ECN, ECL
	Mus musculus	Common mouse	H, ECN, ECL
	Rattus exulans	Pacific rat	H, ECN, ECL
	Rattus norvegicus	Norway rat	H, ECN, ECL
	Rattus rattus	Ship rat	H, ECN, ECL
	Rattus tanezumi	Asian house rat	H, ECN, ECL
	Suncus murinus	Musk shrew	H, ECN, ECL
Reptiles	Agama agama	Common agama	None found
	Anolis cristatellus	Common Puerto Rican anole	ECL
	Anolis distichus	Hispaniolan gracile anole	ECL
	Anolis extremus	Barbados anole	ECL
	Anolis porcatus	Cuban green anole	ECL
	Anolis sagrei	Cuban brown anole	ECL
	Boa constrictor	Boa constrictor	H, ECN, ECL
	Boiga irregularis	Brown treesnake	H, ECN, ECL
	Calotes versicolor	Eastern garden lizard	ECL
	Chondrodactylus bibronii	Bibron's thick-toed gecko	ECN
	Cnemidophorus lemniscatus	Rainbow lizard	ECL
	Cryptoblepharus carnabyi	Spiny-palmed snake-eyed skink	None found
	Cryptoblepharus peocilopleurus	Mottled snake-eyed skink	ECL
	Cryptoblepharus plagiocephalus	Péron's snake-eyed skink	None found
	Cryptoblepharus virgatus	Cream-striped shinning-skink	None found
	Cyrtopodion scabrum	Rough-tailed gecko	ECL
	Elaphe taeniura friesi	Taiwan beauty snake	None found
	Elgaria multicarinata	Southern alligator lizard	None found
	Emoia cyanura	Bluetail emo skink	ECL
	Eulamprus tenuis	Bar-sided forest skink	None found
	Gehyra mutilata	Mutilating gecko	None found
	Gekko gecko	Tokay gecko	ECL
	Gonatodes albogularis	Yellow-headed gecko	None found
	Hemidactylus frenatus	Common house gecko	ECL
	Hemidactylus garnotii	Indo-Pacific gecko	None found
	Hemidactylus platyurus	Flat-tailed house gecko	None found
	Hemidactylus turcicus	Mediterranean house gecko	ECL
	Hemiphyllodactylus typus	Common dwarf gecko	None found
	Lampropholis delicata	Delicate skink	ECL
	Lepidodactylus aureolineatus	Golden scaly-toed gecko	None found
	Lepidodactylus lugubris	Mourning gecko	None found
	Lipinia noctua	Moth skink	None found
	Lycodon aulicus	Common wolf snake	ECL
	Mabuya multifasciata	Rough mabuya	None found
	Python molurus bivittatus	Burmese python	H, ECN, ECL
	Ramphotyphlops braminus	Blind snake	None found
	Sceloporous occidentalis	Western fence lizard	None found
	Sphaerodactylus argus	Ocellated gecko	None found
	Sphaerodactylus elegans	Ashy gecko	None found

Class	Scientific name	Common name	Risk type ^a
	Tarentola mauritanica	Common wall gecko	None found
	Tiliqua scincoides	Common bluetongue	None found
	Trimeresurus flavoviridis	Habu	Н
	Uta stansburiana	Northern side-blotched lizard	None found

1 2 H = health, ECN = economic, ECL = ecological.

^b No impacts found in the literature, but undocumented impacts may exist.

3 4

Construction materials are items used in the building process and can consist of packed or containerized

5 cargo goods, and break-bulk items like lumber, wood and metal paneling, molding, plumbing pipes, and

6 fixtures. Construction equipment is items and tools used for building, like generators, compressors,

7 table saws, nail guns, ladders and scaffolding, and machinery parts and accessories. Construction

8 vehicles include earth moving machinery like bulldozers, excavators, and bobcats, as well as forklifts,

9 concrete mixers and their pumps, dump trucks, and all-terrain vehicles. Estimates of construction

10 material, equipment, and vehicle needs were partly based on a projection of the amount of land that

11 would need to be cleared to accommodate military relocation on Guam (Section 0).

12 Construction material shipped as break-bulk cargo is items that exceed the dimensions of a standard

13 cargo container. The carriers Matson and Horizon transport these materials on a 40-foot flat rack system

14 (Matson 2006; Horizon Lines 2008). Cargo that exceeds the dimensions of a flat rack can be

accommodated by these carriers by special arrangement. Kyowa uses a similar system but will ship

16 smaller break-bulk cargo as well (Kyowa Shipping Company 2010a).

17 The actual points of origination for much of the construction materials, equipment, and vehicles have

18 not been identified. We assessed risks posed by construction cargo brought to Guam from elsewhere in

19 the United States or Asia. Construction cargo entering the Micronesia Region is shipped in by boat to the

20 Port of Guam or flown in by air to Guam International Airport (commercial) or Andersen AFB (military).

21 The major shipping companies for cargo in the Micronesia Region are Horizon, Matson, Kyowa, and

22 Mariana Express Lines (PB International 2008). Information from these companies was used to

23 determine the routes by which cargo is likely to be shipped (Horizon Lines 2010b, c, d, a; Kyowa Shipping

24 Company 2010a, b; Mariana Express Lines 2010a, b; Matson 2010a, b). All of these companies provide

25 containerized and bulk cargo transport.

26 A4.1.3.7.1 Inspection of Construction Materials, Equipment, and Vehicles

27 Because construction supplies and some equipment will be shipped as either containerized or break-28 bulk cargo, the cargo regulations provided in Section 0 apply. Details of each regulation can be found in 29 that section. Most cargo undergoes both customs and agricultural inspections upon arrival. The 30 International Health Regulations govern inspections related to human health concerns (WHO 2005b). 31 The CFR gives authority for cargo inspections and disinfection in Titles 7 and 9 (7 CFR 318, 9 CFR). The 32 Brown Treesnake Control and Interdiction Plan makes it the responsibility of all federal agencies to 33 prevent the movement of BTS, and covers inspection of cargo (U.S. Navy 2005b). The military is bound 34 to conduct inspections of cargo by Parts 2 and 5 of the Defense Transportation Regulations, the

35 Quarantine Regulations of the Armed Forces, and OPNAVINST 6210.2 (DoD 1992, DoD 2009b). The

APHIS-PPQ Manual for Agricultural Clearance contains a chapter on clearing cargo (USDA-APHIS-PPQ
 2013).

3 Construction vehicle inspections emphasize agricultural risks for transporting invasive plants, insects, or 4 agriculturally significant diseases vectored in soil. Inspection scrutiny increases with equipment arriving 5 from an origin of concern that may pose an agricultural risk. Agricultural inspections are overseen in 6 Guam and CNMI by APHIS-PPQ. Additionally, construction vehicles shipping from Guam are inspected 7 for the presence of the BTS by an APHIS-WS detector dog team (Vice 2010a). Because construction 8 vehicles are so large, searches by BTS detector dogs may not be as effective as for smaller vehicles. 9 Construction vehicles arriving in CNMI will be placed in a BTS barrier and inspected for BTS (Pangolinean 10 2010).

11 A4.1.3.7.2 Summary of Findings

12 All pathways were considered to be high risk due to their ability to transport species capable of harming 13 human health and safety. The primary risk associated with this pathway is that current inspection 14 procedures do not include inspection for vertebrate invasives because they have an agricultural pest or 15 human health risk emphasis. Inspections are directed at cargo arriving from an origin of concern or 16 cargo that may pose an agricultural risk. Containers likely to be inspected will have a manifest 17 identifying the cargo as an agricultural product. Bulk cargo containing wood or transported on/in wood 18 conveyances such as pallets will be inspected to ensure the wood complies with ISPM 15 requirements 19 (FAO 2006e). Because almost no specific information could be obtained regarding the needs and 20 acquisition of construction cargo for the military relocation on Guam and CNMI, the risk assessment is 21 incomplete.

22 A4.1.3.7.3 Specific Risk Factors

The specific risk factors we found to be associated with the construction materials, equipment, andvehicles pathways are as follows:

25 26 27	•	Customs agencies are constrained by resources to inspect only a portion of cargo or vehicles. These inspections tend to be of material that has insufficient documentation, is from a country of concern, or contains agricultural material.
28 29	•	The paperwork associated with arriving construction cargo needs to be automated to allow for more rapid selection of cargo to be screened.
30 31 32	•	Documentation is lacking with regard to interception of vertebrates in or on break-bulk cargo, construction materials, and construction vehicles. Often a species is identified as moving in cargo or in a vehicle, but the specifics are not available.
33 34	•	X-ray container scanners are not available on Guam. They are available on Saipan but not used due to funding limitations.
35 36	•	The actual origin of much of the break-bulk cargo and construction materials associated with the relocation has not been identified.

1 A4.1.3.8 Plant Pathways: Plant Materials and Plant and Nursery Trade

2 The plant pathways are well-known routes for the transport and introduction of species such as 3 amphibians like the coqui and greenhouse frogs to Hawai'i. Soil may transport anuran eggs, and anurans 4 can be difficult to detect in certain plants such as bromeliads (Kraus et al. 1999; Christy et al. 2007c). The 5 rapid shipment of live plants, and the cool, moist environment plants are shipped in, make survival of 6 invasive species more likely (Christy et al. 2007c). Importation of ornamental plants for landscaping and 7 nursery plants and materials is expected to increase due to the military relocation on Guam. Examples of 8 the types of plants currently imported into Guam are given in Section 0. Although risk assessments to 9 date have focused primarily on insects and diseases of concern to plants, vertebrate invasives also have 10 the potential to be spread by this pathway (Table A4-16). The plant pathway covers growing mediums, 11 fertilizer, and potting soil; bedding and sod; above-ground plant parts; and below-ground plant parts. A 12 contaminating or hitchhiking pest is carried by a commodity and, in the case of plants and plant

13 products, does not infest those plants or plant products.

1	4

 Table A4-16:
 Invasive Species Transported in the Plant Pathways

Class	Scientific name	Common name	Risk type ^a
Amphibians	Eleutherodactylus coqui	Coqui frog	ECN, ECL
	Eleutherodactylus planirostris	Greenhouse frog	ECL
	Osteopilus septentrionalis	Cuban tree frog	H, ECN, ECL
	Pseudacris regilla	Pacific frog	ECL
Birds	None likely	None likely	
Mammals	Clethrionomys rutilus	Northern red-backed vole	H, ECL
	Microtus californicus	California vole	H, ECN, ECL
	Mus musculus	Common house mouse	H, ECN, ECL
Reptiles	Anolis distichus	Hispaniolan gracile anole	ECL
	Anolis sagrei	Cuban brown anole	ECL
	Calotes versicolor	Eastern garden lizard	ECL
	Diadophis punctatus	Southern ringneck snake	None found ^b
	Elaphe guttata	Red corn snake	None found
	Gekko hokouensis	Kwangsi gecko	None found
	Hemidactylus frenatus	Common house gecko	ECL
	Hemidactylus garnotii	Indo-Pacific gecko	None found
	Hemiphyllodactylus typus	Common dwarf gecko	None found
	Lampropholis delicata	Delicate skink	ECL
	Saproscincus mustelina	Weasel skink	None found
	Tarentola mauritanica	Common wall gecko	None found
	Thamnophis spp.	Unknown	None found

¹⁵ 16

17

H = health, ECN = economic, ECL = ecological.

^b No impacts found in the literature, but undocumented impacts may exist.

18 Growing media like potting soils and fertilizers are likely to transport amphibians and their eggs, and the

19 blind snake, *Ramphotyphlops braminus* (Nussbaum 1980; Crombie and Pregill 1999; Christy et al. 2007c).

20 Ramphotyphlops braminus was not included in the analysis because it is already present in Guam, CNMI,

21 FSM, and Palau. Although not currently reported to be present in CNMI, fossil records show that it was

22 once a naturally occurring part of the herpetofauna (Pregill 1998). Sod is not typically imported to

23 Guam, although grass stolons are (Campbell 2010b). Bedding material is likely to transport a variety of

- 1 amphibians, mammals, and reptiles, but little of this material is "imported" to Guam because it comes
- 2 mainly from the continental United States (Campbell 2010b). Above-ground plant parts can transport a
- 3 variety of amphibians and reptiles (Christy et al. 2007c; Berringer 2010a; Campbell 2010d). Below-
- 4 ground plant parts are likely to transport primarily mice, and corn snakes.

5 A4.1.3.8.1 Inspection Procedures

6

International Standards for Phytosanitary Measures

- 7 The IPPC is an agreement among countries on plant health and measures taken to prevent the
- 8 introduction and spread of pests. One of its products is the publication of the ISPM. Several of these are
- 9 particularly pertinent to the movement of plant materials. Principles outlining how countries should
- 10 implement phytosanitary measures are discussed in ISPM 1 (FAO 2006f). Thailand began full
- 11 implementation in 1995, and China began full implementation of ISPM 1 in 2001 (FAO 2006g, j). Japan
- 12 has mostly implemented this standard (FAO 2007a). New Zealand, the Philippines, and South Korea
- 13 report that they have fully implemented this standard, but do not give a date when full implementation
- began (FAO 2006h, i, 2009). No information on the implementation of ISPM 1 in the other countries
- could be found. However, of the countries listed, only Hong Kong and Taiwan are not signatories to theIPPC.
- 17 A glossary of phytosanitary terms is given in ISPM 5 (FAO 2010b). Some definitions of particular
- 18 importance to this pathway are given in the following paragraphs. Thailand began full implementation in
- 19 1995, and China began full implementation of ISPM 5 in 2005 (FAO 2006g, j). Japan, New Zealand, the
- 20 Philippines, and South Korea have fully implemented the standard, but give no date when
- 21 implementation began (FAO 2006h, i, 2007a, 2009). No information on the implementation of ISPM 5 in
- 22 the other countries could be found.
- 23 Bulbs and tubers refer to the dormant underground parts of plants intended for planting, and include
- 24 corms and rhizomes. Commodities refer to types of plants, plant products, or other articles being moved
- 25 for trade or other purpose. Cut flowers and branches refer to the fresh parts of plants intended for
- 26 decorative use and not for planting. A growing medium is any material in which plant roots are growing
- 27 or intended for that purpose. Plants refer to living plants and parts thereof, including seed and
- 28 germplasm. A regulated article is any plant, plant product, packaging, conveyance, container, soil and
- any other organism, object or material capable of harboring or spreading pests, deemed to require
- 30 phytosanitary measures, particularly where international transportation is involved. Seeds refer to a
- commodity class of seeds for planting or intended for planting and not for consumption or processing.
- 32 Preventative measures taken within the plant pathways include various treatment methods. Treatment
- 33 is an official procedure for the killing, inactivation, or removal of pests, or for rendering pests infertile or
- for devitalization. Fumigation is treatment with a chemical agent that reaches the commodity wholly or
- 35 primarily in a gaseous state. Heat treatment is a process in which a commodity is heated until it reaches
- a minimum temperature for a minimum period of time according to an official technical specification.
- 37 Irradiation is treatment with any type of ionizing radiation.

- 1 Further preventative measures include screening procedures and regulatory compliance. Clearance
- 2 refers to the verification of compliance with phytosanitary regulations. An inspection is an official visual
- 3 examination of plants, plant products, or other regulated articles to determine if pests are present
- 4 and/or to determine compliance with phytosanitary regulations. A visual examination is the physical
- 5 examination of plants, plant products, or other regulated articles using the unaided eye, lens,
- 6 stereoscope, or microscope to detect pests or contaminants without testing or processing.
- 7 Imports through these pathways are subject to regulations. A certificate is an official document that
- 8 attests to the phytosanitary status of any consignment affected by phytosanitary regulations. The
- 9 country of origin is the country where the plants were grown or where regulated articles were first
- 10 exposed to contamination by pests. An import permit is an official document that authorizes the
- 11 importation of a commodity in accordance with specified phytosanitary import requirements. A point of
- 12 entry is an airport, seaport, or land border point officially designated for the importation of
- 13 consignments, and/or entrance of passengers. A re-exported consignment is a consignment that has
- 14 been imported into a country from which it is then exported.
- 15 Equivalence of phytosanitary measures refers to situations where different phytosanitary measures
- achieve a contracting party's appropriate level of protection for a specified pest risk. Phytosanitary
- 17 import requirements refer to specific phytosanitary measures established by an importing country
- 18 concerning consignments moving into that country. A phytosanitary measure is any legislation,
- 19 regulation, or official procedure having the purpose to prevent the introduction and/or spread of
- 20 quarantine pests, or to limit the economic impact of regulated non-quarantine pests. A phytosanitary
- 21 procedure is any official method for implementing phytosanitary measures including the performance of
- 22 inspections, tests, surveillance, or treatments in connection with regulated pests.
- 23 An outline for the development of a national system for issuing phytosanitary certificates is described in
- 24 ISPM 7 (FAO 2006a). Thailand began full implementation in 1997, and China began full implementation
- of ISPM 7 in 1998 (FAO 2006g, j). Japan, New Zealand, the Philippines, and South Korea all fully
- implement the standard, but give no date when full implementation began (FAO 2006h, i, 2007a, 2009).
- 27 Guidelines for preparing and issuing phytosanitary certificates and phytosanitary certificates for re-
- export are given in ISPM 12 (FAO 2001). Thailand began full implementation in 2001, and China began
- full implementation of ISPM 12 in 2003 (FAO 2006g, j). Japan, New Zealand, the Philippines, and South
- 30 Korea all fully implement the standard, but give no date when full implementation began (FAO 2006h, i,
- 2007a, 2009). ISPM 23 outlines the guidelines for conducting inspections of plant materials (FAO 2006c).
- Both China and Thailand began full implementation of ISPM 23 in 2005 (FAO 2006g, j). Japan, New
- 33 Zealand, the Philippines, and South Korea all fully implement the standard, but give no date when full
- implementation began (FAO 2006h, i, 2007a, 2009).
- 35 Guidelines to assist countries in determining the equivalence of phytosanitary measures is given in ISPM
- 36 24 (FAO 2006d). China began full implementation of ISPM 24 in 2005, and Thailand began partial
- 37 implementation in 2008 (FAO 2006g, j). Thailand rates the relevance of ISPM 24 to its phytosanitary
- procedures as low. Japan, New Zealand, and South Korea fully implement the standard, but give no date
- 39 when full implementation began (FAO 2006i, 2007a, 2009). The Philippines does not implement ISPM

- 24, and rates its relevance as low (FAO 2006h). The selection of an appropriate sampling scheme for
 inspection is discussed in ISPM 31 (FAO 2008). No information could be obtained on implementation of
- 3 ISPM 31 in any of the countries.

4 Australia Export Regulations

In Australia, goods that are to be exported have to be free of pests as determined by inspection, and cannot be exported without an export permit. These goods cannot then be loaded after inspection into containers unless the containers are free from pests. Likewise, goods cannot be loaded after inspection with other goods that could cross-infect the prescribed goods (Australia OLDP 2007). A notice of intent to export goods must be given not less than three working days prior to export by ship or in sufficient time to obtain an export certificate for export by aircraft. The notice must contain the following information:

•	Name and address of the consignor and consignee
•	Intended port of loading of the goods
•	Intended ship and voyage number or airline flight number
•	Intended date of departure
•	Intended port of discharge of the goods
•	Country of origin if it is not Australia
•	Country of intended final destination of the goods
•	Place where goods can be inspected
•	Date on which goods can be inspected
•	State or Territory in which application for a certificate with respect to the goods, if sought, will be made
•	Number allotted to the registered establishment in which processing last occurred
•	Shipping or other identifying marks relating to the goods
•	Identification number appearing on a container system unit that will contain the goods if available
•	Number and kind of packages (if different from the number passed for export, list the number passed for export; if all passed for export, the phrase "as submitted")
•	True description of the goods
•	Quantity of goods available for inspection
•	Any other information required by the Secretary
	· · · · ·

Declaration by the exporter that the orders that apply to the goods have been complied
 with, information contained in the notice is true and correct, and conditions in the
 importing country have been complied with

4 If goods do not pass inspection and a treatment exists, the treatment must be applied prior to the

5 issuance of a phytosanitary certificate. Currently, Australia treats plants for export for invertebrate pests

6 rather than vertebrate pests. Only certain plants likely to carry particular invertebrate pests, such as the

7 green snail, are treated (South Australia 2010). Such plants are treated with methyl bromide, a

8 steam/air mixture at 60°C for 30 minutes, or fumigation with Basamid. Only plants that are within 25 km

9 (15.5 miles) of a known green snail infestation are subject to treatment.

10 After inspection, the authorized officer must make sure the identification number appearing on a

11 container system unit is entered on the notice of intent to export if not already present. The officer

12 must also arrange for the number of the official mark, if applied to the container system unit, to be

13 entered on the notice of intent to export next to the number of the container unit. A phytosanitary

14 certificate will also be issued containing the following information:

15	•	Name of an approved inspector
16 17 18	•	Written declaration of disinfestation or disinfection treatments carried out by the exporter if not supervised by an approved inspector, or ruling out of the appropriate area on the form to indicate such treatments are not required
19 20 21	•	Additional declarations such as free of weed seeds, specific pests, or pest or fumigation treatment applied; if no such declarations are needed, this must be indicated on the certificate
22	•	Signature of authorized officer and the Departmental seal
23 24 25 26	•	Description of the consignment (container system unit numbers, import and export permit numbers if known, approved officer has to check off each column entry prior to signing the certificate; if the back of the certificate or an additional sheet is used, it must contain the number of the certificate and name of the exporter and be signed by the officer)
27 28	•	Common and botanical name of the goods, or a general term or description if a botanical name is not appropriate
29	•	Consignee's name and address if known, or "to order" otherwise
30	•	Point of entry, or actual port of importation if known
31	Ch	ina Export Regulations
32	Any materi	al exported from China is subject to a quarantine inspection by Ministry of Agriculture

33 personnel. The shipper has to submit, prior to export, an application for quarantine inspection. Plants

34 are quarantined by the port animal and plant quarantine office until an inspection can be performed.

35 Once inspection is passed (or an unspecified suitable treatment applied), material is allowed to leave the

36 country. Customs officials release the shipment on the basis of quarantine certificates or stamps on the

- 1 customs declaration forms from the port animal and plant quarantine office. Transport of plant material
- 2 for export is expected to comply with regulations on plant quarantine and epidemic prevention (China
- 3 2009).
- 4 After inspection, a phytosanitary certificate is issued to the shipper. The phytosanitary certificate
- 5 contains the following information:
- 6 Name and address of both the consignor and consignee
- 7 Botanical and common names of the products
- 8 Quantity of product
- 9 Number and type of packages
- 10 Place of origin
- 11 Port of destination
- 12 Mode of conveyance
- 13 Date of inspection
- Any disinfestation or disinfection treatments applied
- Place and date where the certificate was issued
- 16 Interception records and patterns indicate a week enforcement for for export criteria in China.

17 Commonwealth of the Northern Mariana Islands Export Regulations

- 18 No regulations pertaining to plant export requirements or treatment of plants and plant propagative
- 19 material could be accessed.

20 Federated States of Micronesia Export Regulations

- 21 No regulations pertaining to plant export requirements or treatment of plants and plant propagative
- 22 material could be accessed.

23 Guam Export Regulations

- 24 The only information that could be found regarding plant exportation from Guam pertains to shipments
- of nursery stock. The Guam Administrative Rules and Regulations (GARR) state that GDOA certifies
- 26 nursery stock shipments for export when required, but does not give information regarding what the
- 27 certification process involves. GDOA issues nursery stock certificates to nurseries complying with their
- 28 inspection regulations, although these are also not stipulated (GDOA 2007a).

29 Hong Kong Export Regulations

- 30 No regulations pertaining to plant export requirements or treatment of plants and plant propagative
- 31 material could be accessed.

1 Japan Export Regulations

Exporters must prepare an export declaration for Japan Customs describing the nature, quantity, and
 value of the goods to be exported. The Plant Protection Station (PPS) conducts inspections of plant

4 material after an application by the shipper for an export inspection. Inspections are carried out at the

5 PPS located at the airport or seaport of export. What these inspections cover depends on the

- 6 requirements of the importing country. After a physical examination of the goods, an export permit and
- 7 phytosanitary certificate must be obtained by the shipper. Phytosanitary certificates contain the
- 8 following information:
- 9 Name and address of consignor and consignee
- 10 Number and description of packages
- 11 Distinguishing marks
- 12 Place of origin
- 13 Means of conveyance
- 14 Declared point of entry
- 15 Name of produce and quantity declared
- 16 Botanical name if applicable
- 17 Disinfestation or disinfection treatment if applied

18 It is unknown whether inspections and phytosanitary certificates apply to plant propagative material. 19 Treatment of infected material is dependent on the pest found in the material. Several of the approved 20 treatments are as follows: hydrogen cyanide fumigation, methyl bromide fumigation, and phosphine 21 fumigation. No information could be found on treatment of plant propagative material prior to export 22 from Japan.

23 Korea Export Regulations

24 The National Plant Quarantine Service conducts export inspections of plant materials and issues

25 phytosanitary certificates in South Korea. Plants being exported to countries not requiring a

26 phytosanitary certificate are not inspected. Inspections and phytosanitary certificates conform to the

27 requirements of the importing country (KNQS 2008). South Korea uses methyl bromide fumigation,

chemical treatments, cold, heat, and irradiation to treat plant materials. No information could be

29 accessed for North Korea.

30 Netherlands Export Regulations

31 The Ministry of Agriculture, Nature, and Food Quality transferred responsibility for inspections to four

32 horticultural inspection bodies on September 1, 2007. These agencies are as follows: Netherlands

- 33 General Inspection Service for Agricultural Seed and Seed Potatoes; Netherlands Inspection Service for
- 34 Horticulture; Flower Bulb Inspection Service; and Quality Control Bureau for Vegetables and Fruit. These

- 1 four agencies are responsible for inspecting exported plants for diseases (NMA 2007). No additional
- 2 information could be found on further export requirements or treatments for plant materials.

3 New Zealand Export Regulations

- 4 Exporters in New Zealand must meet the phytosanitary requirements of the country to which they wish
- 5 to ship material. Biosecurity New Zealand delegates authority for export inspections to authorized
- 6 Independent Verification Agencies (PMACI 2006; Biosecurity New Zealand 2009b). Shipments for export
- 7 are inspected in accordance with the requirements of the importing country and a phytosanitary
- 8 certificate is issued. Random samples of homogeneous lots are inspected, with samples being large
- 9 enough to provide a minimum 95% confidence level that pests do not exceed a specified threshold.
- 10 Inspections include both the product and the packaging. If pests are found, treatment may be applied
- 11 prior to shipment (Biosecurity New Zealand 2006). New Zealand uses several different treatments
- 12 depending on the plant material and the pest involved. These include methyl bromide fumigation, hot
- 13 water or chemical treatment for dormant material, or chemical treatment with either a spray or a dip
- 14 (Biosecurity New Zealand 2010).
- 15 Suppliers are required to maintain inspection records that include the following information:
- 16 Product type inspected
- 17 Line/grower/packing period
- 18 Time of sampling
- 19 Lot size
- Sample size
- Date of inspection
- Number and type of quarantine pest found per sample
- Country/crop maximum pest limit, or combination (as appropriate) used in the decision making process resulting from the inspection
- Action taken as a result of the inspection
- Inspector's name and validation
- 27 In addition, suppliers must maintain records of equipment calibrations where applicable, security checks
- 28 undertaken while plant products are stored in registered facilities, and non-approved organizations that
- are supplied with plant products eligible for phytosanitary certification. These records must be
- 30 maintained for a minimum of 2 years (Biosecurity New Zealand 2006).

31 Palau Export Regulations

- 32 In Palau, an exporter may request an export inspection that will be conducted according to the
- 33 guidelines of the importing country. Inspectors may apply official seals to inspected packages, and issue
- 34 a phytosanitary certificate for plants produced in Palau (Palau BAMR 1999). Phytosanitary certificates

- 1 are modeled after the guidelines produced by the IPPC in ISPM 12 (FAO 2001). Any plant material
- 2 transiting through Palau must be clearly marked as intended for re-export. Inspectors will issue a re-
- 3 export phytosanitary certificate for such material provided there is a valid phytosanitary certificate from
- 4 the country of origin and the material is as described on the certificate (Palau BAMR 1999). The only
- 5 decontamination measure mentioned in Palau's Quarantine Manual is methyl bromide treatment
- 6 (Chambers and Englberger 1998).

7 Philippines Export Regulations

- 8 Exporters wishing to export plant material from the Philippines must submit an application for
- 9 inspection to a Plant Quarantine Service Office at least 48 hours prior to shipment. However, if the
- 10 inspection is to be conducted on the exporter's premises, it must be submitted 3 to 7 days prior to
- 11 export. Inspectors require additional documentation at the time of the inspection, which includes an
- 12 import permit from the importing country if required, Convention on International Trade in Endangered
- 13 Species (CITES) permits if needed, and an application for a phytosanitary certificate. Inspectors perform
- 14 the inspection in accordance with the requirements of the importing country. A random sample
- 15 consisting of 10% of the total shipment is used for inspection. Both visual and laboratory inspections are
- 16 made of the random samples. If the material passes the inspection, a phytosanitary certificate will be
- 17 issued. Only the Bureau of Plant Inspection/Plant Quarantine Service is authorized to issue
- 18 phytosanitary certificates in the Philippines. The Bureau only issues re-export phytosanitary certificates
- 19 if they are required by the importing country. The Philippines has modeled its export certification and
- 20 phytosanitary certification systems on guidelines established by the IPPC (FAO 2001, 2006a).
- 21 If the shipment fails inspection, the exporter has the option of applying an internationally approved
- treatment to rid the shipment of infestation. Treatment can be waived if it is not required by the
- 23 importing country. Treatment can be performed either at Plant Quarantine Service facilities or by a
- 24 private firm that is licensed to operate fumigation facilities. If performed by a private firm, the entire
- 25 operation must be supervised by a plant quarantine officer (Philippine PQS). Specific treatments are not
- 26 mentioned.

27 Puerto Rico Export Regulations

28 No regulations pertaining to plant export requirements or treatment of plants and plant propagative

29 material could be accessed.

30 Singapore Export Regulations

31 Exporters in Singapore are responsible for knowing the import requirements of the importing country. 32 The Singapore Agri-Food and Veterinary Authority will provide a phytosanitary certificate based on the 33 requirements of the importing country. An application for a phytosanitary certificate must be filled out 34 prior to inspection (Singapore SRS 2005). Exporters may become members of an Accredited Certification 35 Scheme that allows them to assume the inspection function for their own goods. To participate, 36 members must implement and document an Agri-Food and Veterinary Authority approved quality 37 assurance system to ensure the export product is free of pests. The Agri-Food and Veterinary Authority 38 conducts regular audits of members to ensure compliance. Under this arrangement, exporters are

- 1 issued phytosanitary certificates as long as they submit an application for a phytosanitary certificate and
- 2 provide documentation ensuring the material is pest free. Documentation can include an import permit,
- 3 regulations of importing countries, fumigation certificates, and test reports.
- 4 Pest control agencies in Singapore are required to obtain accreditation if they are performing
- 5 phytosanitary treatments. Registration under this accreditation scheme allows pest control operators to
- 6 perform phytosanitary treatments and issue certificates of treatment on behalf of the Singapore Agri-
- 7 Food and Veterinary Authority. Treatments mentioned in the official document covering pest control
- 8 agencies in Singapore are methyl bromide fumigation and heat treatment (Singapore SRS 2003). These
- 9 agencies must specify the types of treatments they intend to perform and for which plant materials.
- 10 They must describe in detail a quality assurance system that will ensure products have been properly
- 11 sanitized. The agencies are subject to audits by the Singapore Agri-Food and Veterinary Authority.

12 Taiwan Export Regulations

13 No regulations pertaining to plant export requirements or treatment of plants and plant propagative

14 material could be accessed.

15 Thailand Export Regulations

16 It is unclear from Thai regulations whether phytosanitary certificates for export are required unless 17 required by the importing country. However, to obtain a phytosanitary certificate, an inspection by a 18 plant quarantine official is required. Plants that are considered by the Minister of Agriculture as being 19 likely to export plant pests are considered controlled plants and must be accompanied by a 20 phytosanitary certificate. Exporters can request registration of their facilities with the Department of 21 Agriculture to have plant quarantine officials inspect their facilities and make recommendations 22 regarding pest control. The only information that could be obtained regarding treatment of plants in Thailand referred to fumigation or treatment with chemicals by means of spraying without giving 23

24 specifics.

25

United States (California, Florida, and Hawai'i) Export Regulations

26 Phytosanitary certificates and export certification are not required to export plants and plant 27 propagative material from the United States, but are issued if the importing country requires them. 28 Exporters requiring a phytosanitary certificate may request an export inspection. Only authorized 29 government officials and accredited agencies may perform export inspections. The exporter is 30 responsible for providing the import requirements of the destination country to inspectors if they are 31 different from what PPQ currently has (USDA-APHIS). These may be in the form of an official 32 communication or an EXCERPT. An EXCERPT is a publication containing phytosanitary requirements. The 33 entire shipment must be sampled in order for a phytosanitary certificate to be issued. Samples must be 34 of sufficient size and must be representative of the entire shipment. If a shipment is not considered high 35 risk (not defined), the sample size is 2% of the inspectional unit. An inspectional unit can be a box, bag, 36 tray, or similar unit. If inspection of 2% of the material is not practical, the sample size may be 37 determined from the hypergeometric table published in the export manual. Inspection of nursery stock 38 is to be 100%, or as close to 100% as practical. At a minimum, a visual inspection is performed. A

- 1 laboratory analysis may be required by the importing country. No specific information could be found
- 2 for screening procedures used for soil, fertilizer, or growing media. If treatment is required and
- 3 available, it must be applied prior to issuance of the phytosanitary certificate (USDA-APHIS-PPQ 2010b).
- 4 The APHIS-PPQ Treatment Manual describes the use of authorized fumigants, which are methyl
- 5 bromide, sulfuryl fluoride, and phosphine. Methyl bromide concentrations above 5 parts per million
- 6 require the use of a self-contained breathing apparatus by the operator; therefore, it can be assumed it
- 7 would be toxic to animals. Both sulfuryl fluoride and phosphine can be toxic to humans and animals. In
- 8 addition, the treatment manual describes the use of aerosols and micronized dusts. Non-chemical
- 9 treatments that are described are hot water immersion, steam, vapor heat, forced hot air, cold
- 10 treatment, and irradiation. Steam, dry heat, freezing, incorporation of granular pesticides, and methyl
- 11 bromide fumigation are all mentioned for treating soil (USDA-APHIS-PPQ 2008). It is unknown whether
- 12 these treatments are required for other plant propagative materials such as growing media or fertilizer.

13 California

14 The California Department of Food and Agriculture currently inspects nurseries using county 15 commissioners as often as needed to ensure compliance with nursery stock regulations regarding pests. 16 Any entity that produces or sells nursery stock in California is required to comply with the cleanliness 17 standards outlined in the Nursery Inspection Procedure Manual. Cleanliness is defined in the manual as 18 follows: "Commercially clean shall mean that pests are under effective control, are present only to a 19 light degree, and that only a few of the plants in any lot or block of nursery stock or on the premises 20 show any infestation or infection, and of these none show more than a few individuals of any insect, 21 animal or weed pests, or more than a few individual infestations of any plant disease" (CA DFA 22 2001a, b).

23 Florida

24 The Division of Plant Industry under the Florida Department of Agriculture and Consumer Services

requires nursery registration and currently inspects nurseries several times a year. Nurseries cannot

advertise in newspapers unless they can provide documentation that they are registered with the state

- 27 (FDACS, 2004; Florida Legislature 2009). Inspection tags are required on every container in a shipment
- 28 (Division of Plant Industry 2008).

29 Hawai'i

30 The Hawai'i Department of Agriculture provides plant inspection, plant fumigation, and plant and 31 nursery certification services. Plants to be exported from Hawai'i are required to be brought to a plant 32 inspection station where an inspection is performed according to the regulations of the importing 33 country. Once plant material passes inspection, it is packed, sealed, and stamped at the plant inspection 34 station, and a phytosanitary certificate is issued. Nurseries can bypass the inspection at the plant 35 inspection station if they obtain certification. Nursery certification requires that plants are grown 36 according to a specific set of conditions agreed to by the nursery and the Hawai'i Department of 37 Agriculture. Compliance inspections are conducted once every 6 months. Each certified nursery receives 1 an official certification stamp with a unique identifying number (Hawai'i Department of Agriculture

2 1981).

3 **Idaho**

4 The Idaho State Department of Agriculture licenses and inspects Christmas tree nurseries. Idaho state

- 5 regulations require a producer to be issued a permit prior to shipping trees. The producer must acquire
- 6 a phytosanitary certificate and have valid nursery license prior to exporting the trees (ID DoA 2010).

7 Oregon

8 The Oregon Department of Agriculture Plant Division, Nursery and Christmas Tree Program performs

- 9 inspection of Christmas tree producers in Oregon. Christmas tree producers must be licensed by the
- state and are required to obtain a phytosanitary certificate for trees to be exported to destinations that
- 11 require them. The requirements for each phytosanitary certificate depend on the destination market for
- 12 the trees. Fee-based inspection services are available for both production and harvest. Regulations
- 13 governing phytosanitary requirements are detailed in Oregon Regulations Chapter 571 (Oregon State
- 14 Legislature 2009).

15 Washington

- 16 The Department of Agriculture of the State of Washington is required to license all commercial
- 17 Christmas tree producers that harvest more than 100 trees per year for sale to the public. All producers
- are subject to phytosanitary inspection by state inspectors and failure to grant access may result in
- 19 revocation of the license (Chapter 15.13 RCW) (Washington State Legislature 2010). The Plant Services
- 20 Program provides phytosanitary inspection permits for trees on a fee basis for licensed producers. All
- 21 licensed producers are inspected for compliance with Washington State regulations.

22 Commonwealth of the Northern Mariana Islands Import Regulations

No regulations pertaining to plant import requirements or treatment of plants and plant propagativematerials could be accessed.

25 Federated States of Micronesia Import Regulations

No regulations pertaining to plant import requirements or treatment of plants and plant propagativematerials could be accessed.

28 Guam Import Regulations

- 29 Guam requires a phytosanitary certificate for the importation of rooted plants and seedlings; cuttings
- 30 and grafts of woody plants, ornamental plants, horticultural plants; cut flowers; flower bulbs, corms,
- 31 tubers, rhizomes, and other vegetative plant propagating materials; and seeds meant for propagation
- 32 purposes. The phytosanitary certificate has to have been issued within 14 days of shipment and be in
- 33 English. If the material is not coming directly from the country of origin, it needs to be accompanied by a
- 34 certificate from the country of origin and a re-export certificate from the country of dispatch (GDOA
- 35 1997).

- 1 An import permit is required by anybody receiving plant materials in Guam. Immediately upon arrival in
- 2 Guam, GDOA must be notified in writing of the materials and given the following information:
- 3 • Way-bill number 4 Container number 5 • Name and address of both the consignor and consignee 6 Marks • 7 • Number of packages 8 Description of the contents of each package 9 • Port at which laden 10 Any additional information necessary to locate and identify the shipment •

The only approved ports of entry into Guam are air- and sea ports and the post office. Any package coming in must be plainly and legibly marked in English with the name and address of the shipper and receiver; name of country, state, or territory and locality therein where the product was grown; and a

14 description of the contents of the package (GDOA 2007a).

- 15 Guam requires a phytosanitary certificate for the importation of soil, but it is not known if this applies to
- 16 other types of plant propagative material (GDOA 1997). An import permit is also required for anybody
- 17 receiving soil. The definition of soil in Guam is as follows: "Soil means that part of the upper layer of
- 18 earth in which plants can grow; this material may or may not contain organic matter and includes such
- 19 planting media as deteriorated peat, except clean coral, sand, pottery and industrial clay, volcanic
- 20 cinders and other similar soil-free material." Soil itself may only be imported in limited quantities for
- research, unless it is commercially manufactured and packaged potting soil (GDOA 2007a; Berringer
- 22 2010a). No specific information could be found for screening procedures for plant propagative material.
- 23 Guam requires that imported Christmas trees be mechanically shaken prior to netting for shipping
- 24 (Oregon Department of Agriculture 2010).
- 25 After inspection, the inspector places a tag, label, or stamp indicating the package has been inspected
- and has passed inspection. Guam currently inspects 100% of all declared plant material entering the
- 27 country at its Plant Inspection Facility. All FedEx and United Parcel Service shipments are subject to
- 28 inspection without a search warrant because they are private companies. However, any packages
- 29 coming into Guam through the U.S. Mail that are not properly labeled as containing plants or plant
- 30 propagative material will not be inspected. United States Mail coming into Guam is considered domestic
- 31 and requires a search warrant to inspect (Shimizu 2010a).
- 32 The advent of e-commerce has made it much easier to buy plant parts online. Although this material is
- required to be clearly marked so that it undergoes inspection upon entry into Guam, material may not
- 34 always be properly labeled either willfully, or through ignorance of the regulations. The person receiving

- 1 the shipment is also required to have an import permit (GDOA 1997). Plants shipped to Guam must be
- 2 free of soil. Persons buying plants online may be unaware of this regulation. This could potentially allow
- 3 plant material to bypass the inspection process, allowing entry of vertebrate invasives.

4 Palau Import Regulations

Any person entering Palau with plant material or any entity importing plant material into Palau must
notify the proper officials of the arrival of the material. For individuals entering Palau, this would be the
Customs agent. For importers, Customs officials and the Chief of Agriculture must be notified. Import
permits are required for any material being imported. Permits must include the following information:

- 9 Name and address of both the shipper and exporter
- Origin of the goods
- 11 Quantity
- 12 Common and scientific names
- 13 Mode of transport
- 14 Point-of-entry
- 15 Approximate date of arrival

16 All imported plants are required to be free from soil, and only approved packing material (e.g., sterile 17 peat moss, sphagnum moss, perlite, vermiculite, sawdust, shredded paper, or inert material) can be 18 used around the roots of imported live plants. All plant material requires a phytosanitary certificate. 19 Imported material is inspected for the presence of soil and pests. A subsample of each shipment of cut 20 flowers that consists of four or more containers is taken for inspection, and every stem in the sample is 21 inspected. Shipments of three or fewer containers are all inspected. Quarantine officials are supposed to 22 inspect 100% of imported nursery stock (Chambers and Englberger 1998; Palau BAMR 1999). No specific 23 information could be found for screening procedures used for soil, fertilizer, or growing media. The only 24 treatment measures mentioned for imported material in Palau are spraying, methyl bromide 25 fumigation, immersion in glyphosate, or quarantine (Palau BAMR 1999).

26 A4.1.3.8.2 Summary of Findings

27 The primary difference in risk rankings is related to the types of species transported and whether they 28 are associated with health, economic, or ecological impacts. These pathways are considered high risk 29 because they are likely to transport and introduce species such as mice that can negatively impact 30 human health, and amphibian species that will cause impact to the region's economy and ecology. 31 Material intentionally moved in these pathways that harbor hitchhikers unintentionally presents a 32 primary risk in that inspections of these commodities focus on insects and plant diseases, and terrestrial 33 vertebrate species are likely missed, particularly when hiding in places not normally inspected for 34 insects. Due to the large volume of material that may be shipped, inspections can only cover a small 35 portion of the total shipment, increasing the likelihood that a vertebrate invasive will be missed (Christy 36 et al. 2007c). Although some differences in inspection procedures do exist among the various countries

3 into Guam through the U.S. Mail that are not properly labeled as containing plants or plant propagative 4 material will not be inspected; U.S. Mail coming into Guam is considered domestic and requires a search 5 warrant to inspect. This is important because the Internet allows individuals to order plants and plant 6 propagative materials and have them shipped directly to themselves. If such material is not clearly 7 marked, it may not undergo inspection. 8 A4.1.3.8.3 Specific Risk Factors 9 The specific risk factors we found to be associated with the plant pathways are as follows: 10 Australia does not treat plants being exported unless they come from within 25 km (15.5 miles) of an area that is infested with the green snail or pests are detected during the export 11 12 inspection process. Current treatments target invertebrates rather than vertebrates. 13 Some countries tailor their export inspections to the requirements of the importing country, 14 and therefore, may be likely to miss vertebrate invasives. 15 Singapore relies on the exporter to supply inspection officials with the requirements of the importing country before conducting export inspections. 16 17 The United States relies on the exporter to supply inspection officials with the requirements of the importing country if they are different from what PPQ currently has. 18 19 Intentional transport of material entering Guam through the U.S. Mail that is not clearly 20 marked as containing plant material will not be inspected as this requires a search warrant 21 and poses a high risk of unintentionally transporting and introducing terrestrial vertebrate 22 pest species. 23 The Internet allows individuals to order plants and plant propagative materials and have 24 them shipped directly to themselves. If such material is not clearly marked, it may not 25 undergo inspection. 26 New Zealand uses authorized independent verification agencies to conduct export 27 inspections of plant material for Biosecurity New Zealand. These agencies are only audited 28 once per year by Biosecurity New Zealand to ensure compliance with accreditation 29 standards (Biosecurity New Zealand 2009b). 30 Exporters in the Philippines have the option to waive treatment of plants if it is not required 31 by the importing country. 32 Exporters in Singapore may become members of an accredited certification scheme that 33 allows them to assume the inspection function for their own goods. The Agri-Food and 34 Veterinary Authority conducts regular audits of members to ensure compliance.

for which regulations could be obtained, the general procedure used is the same. Further, there is a high

risk for intentional transport of plants to bypass inspection processes. For example, packages coming

1 2

1 2 3	•	Exporters in Thailand are not required to have a phytosanitary certificate unless required by the importing country or the plant is deemed by the Minister of Agriculture to be likely to export plant pests.
4	•	Currently, Hong Kong and Taiwan are not signatories to the IPPC.
5 6	•	Export inspections generally look for insects and signs of plant disease, which may miss vertebrate invasives.
7 8 9	•	Due to the large volume of many shipments, generally only a sample of each shipment will be inspected. Sampling schemes are designed to detect insects and plant disease, rather than vertebrate invasives.
10 11 12	•	Counterfeit phytosanitary certificates have been used. Phytosanitary certificates can be purchased on eBay, with no way for the buyer to know whether they are authentic. Some of these can be purchased in the absence of a plant purchase (eBay 2010).

13 A4.1.3.9 Aquaculture

Aquaculture is a well-known pathway for the introduction of anurans as shown by the list of species in
 Table A4-17 (Christy et al. 2007c; Kraus 2009). Regulations regarding aquaculture and invasive species
 pertain to the prevention of introducing exotic fish rather than anurans into an ecosystem. The
 shipments of commodity fish that are of concern with respect to the introduction of anurans are

18 freshwater fish (Brown 2010b). In the Micronesia Region, this typically means tilapia and catfish.

19

Class	Scientific name	Common name	Risk type ^a
Amphibians	Fejervarya cancrivora	Crab-eating frog	ECL
	Fejervarya limnocharis	Asian cricket frog	ECL
	Microhyla pulchra	Marbled pygmy frog	ECL
	Polypedates megacephalus	White-lipped tree frog	ECL
	Rana catesbeiana	American bullfrog	ECN, ECL
	Rana guentheri	Guenther's frog	H, ECL
	Rana nigromaculata	Dark-spotted frog	Н
Birds	None likely	None likely	
Mammals	None likely	None likely	
Reptiles	None likely	None likely	

 Table A4-17:
 Invasive Species Transported in the Aquaculture Pathway

20

H = health, ECN = economic, ECL = ecological.

21

22 A4.1.3.9.1 Aquaculture Regulations

23 The United Nations Food and Agriculture Organization developed a working definition of aquaculture,

24 which is as follows (Maryland DoA and NASAC 1995): "...the farming of aquatic organisms including fish,

25 mollusks, crustaceans and aquatic plants. Farming implies some form of intervention in the rearing

26 process to enhance production, such as regular stocking, feeding, protection from predators, etc." Most

27 countries use regulations that would affect other industries to regulate aquaculture, such as regulations

28 pertaining to clean water and endangered species.

1 China

- 2 The Bureau of Fisheries under the Ministry of Agriculture regulates aquaculture in China (FAO and Spreij
- 3 2010a). The only regulation that could be found pertaining directly to aquaculture in China is the
- 4 Fisheries Law of the People's Republic of China. This mainly formalizes the investment of the country in
- 5 the development of aquaculture (SCNPC 2004). This regulation does stipulate that aquaculture licenses
- 6 are granted, but these only give a person or entity the right to use water surfaces and tidal flats. Export
- 7 of fish is covered under plant and animal export regulations, but these do not mention inspections other
- 8 than to say that material must be free of quarantine pests (People's Republic of China 1991).
- 9 Presumably, these inspections look primarily for diseased fish.

10 Indonesia

- 11 The aquaculture industry in Indonesia is regulated by the Ministry of Marine Affairs and Fisheries
- 12 through the Directorate General of Aquaculture Development (FAO and Skonhoft 2010a). The
- 13 Indonesian Fisheries Act No. 31 2004 is similar to China's Fisheries Law (Republic of Indonesia 2004; FAO
- and Skonhoft 2010a). Fish that are to be exported are checked to ensure they are not infected with
- 15 quarantine pests or diseases, and that they are accompanied by the proper documents. Any fish to be
- 16 exported from Indonesia has to be accompanied by a health certificate if required by the importing
- 17 country (Wardoyo 1990). Unless prohibited by the importing country, carriers of fish quarantine pests
- 18 and diseases are not subject to quarantine actions. If a quarantine pest or disease is detected, the fish
- 19 are treated specifically for that pest or disease, but no particular treatments are mentioned. If no pests
- 20 or diseases are detected, a certificate of release is issued.

21 Malaysia

- 22 Regulation of aquaculture in Malaysia falls under the Ministry of Agriculture and Agro-based Industry
- 23 (FAO and Skonhoft 2010b). Export of live fish from Malaysia requires a permit from the Director General
- of Fisheries (Malaysia CLR 2006). The Director General has the discretion to add provisions to the permit
- to ensure communicable fish diseases are not spread and that non-indigenous species of fish are not
- 26 released. Nothing is stated regarding export inspections or what these might entail.

27 Philippines

28 Aquaculture regulation falls under the Department of Agriculture's Bureau of Fisheries and Aquaculture 29 Resources in the Philippines (FAO and Spreij 2010b). The Philippines Fisheries Law governs leases for 30 aquaculture, and directs the Department of Agriculture to develop a code of aquaculture practice. It also 31 provides for aquaculture facilities to be covered by insurance, and prohibits the prevention of human or 32 fish movement because of aquaculture facilities. The law prevents the exportation of live fish unless 33 they were produced in accredited hatcheries and ponds, although nothing is mentioned regarding 34 accreditation requirements. A permit is required for export, but no specifics are given for permit 35 requirements. An export inspection for fish diseases and pests must be performed and fish must meet 36 quality standards if they are known carriers of pests or disease. No details are given on what the 37 standards entail, other than that they should be internationally accepted (Republic of the Philippines 38 1998). A health certificate will be issued if required by the importing country (Philippine Department of

- 1 Agriculture 2009). The code of practice stipulated in the Fisheries Law gives guidelines on site selection,
- 2 facility design and construction, water use and discharge, use of drugs, stocking practices, feed, and fish
- 3 health (Philippine Department of Agriculture 2001).

4 United States

5 Aquaculture in the United States is mainly regulated by the Food and Drug Administration, the 6 Department of Health and Human Services, USDA, and the Environmental Protection Agency. Other 7 federal agencies involved in aquaculture regulation include the National Oceanic and Atmospheric 8 Administration, the Joint Subcommittee on Aquaculture, the Food and Drug Administration Center for 9 Veterinary Medicine, APHIS, and the USFWS. In addition, each State has its own regulations regarding 10 aquaculture. Exporters must keep records for a minimum of 3 years that fish meet the requirements of 11 the Federal Food, Drug, and Cosmetic Act and comply with the requirements of the importing country. If 12 a health certificate is required by the importing country, it will be issued by APHIS (FAO and King 2010). 13 The National Aquaculture Act of 1980 was designed to promote and develop aquaculture in the United 14 States by developing a national plan (United States Congress 2002). Hawai'i has regulations that cover 15 quality, use and discharge of water; areas where aquaculture can be developed; activities in coastal 16 zones; historic sites; and construction of facilities (Maryland DoA and NASAC).

17 **Taiwan**

18 No information could be found on any requirements for the exportation of fish or regulation of

19 aquaculture in Taiwan.

20 **Guam**

21 Guam requires an excavation permit, plan review and building permit, clearing and grading permit, well 22 permit, water quality certificate permit, wetland permit, and a U.S. Army Corps of Engineers permit. In 23 addition, Guam has regulations covering the construction of wastewater systems and the discharge of 24 storm water and dredged material. Fish coming into Guam are required to have an import permit if 25 coming from elsewhere in the United States, and a certificate of origin if coming from a foreign source. 26 In addition, a health certificate is required stating the fish are free from disease (Maryland DoA and 27 NASAC). The University of Guam aquaculture facility does not import much stock, but ships stock all over 28 the world. To minimize the risk of anurans being transported with stock, the facility ships in 34 parts per 29 trillion salinity deep well water and individually hand packs the animals (Brown 2010b).

30

Commonwealth of the Northern Mariana Islands

Importation of fish into CNMI requires an import permit from the Division of Fish and Wildlife, an animal quarantine entry permit from the Department of Agriculture, and an import license from the USFWS. International sources for the purpose of permitting in CNMI include Palau, RMI, and FSM. In addition, a USFWS-Designated Port Exception Permit is required. International shipments arriving in CNMI have to be cleared by the USFWS at the port of first entry into the United States. USFWS only has nine ports in the United States that are designated to approve fish and wildlife shipments, and these are in the continental United States and Hawai'i. The Designated Port Exception Permit is required if Guam or

- CNMI is the first port of entry for a fish shipment. Shipments may or may not be physically inspected, 1
- 2 and may require a federal wildlife inspector to come from Guam (CTSA 2003).

3 A4.1.3.9.2 Summary of Findings

4 Pathways were considered high risk when they were capable of transporting Rana nigromaculata or

- 5 Rana guentheri, both of which are capable of harming human health and safety. Pathways were
- 6 considered a moderate risk when they transported Rana catesbeiana which can cause economic damage
- 7 to aquaculture facilities by preying on fish fry. Information on treatments and screening procedures
- 8 related to ensuring that shipments of aquaculture stock are pure could not be found, other than
- 9 information from the University of Guam. One major risk in this pathway is the difficulty in
- 10 distinguishing tadpoles from fish fry (Brown 2010c). Another major risk of this pathway is that
- 11 jurisdiction for aquaculture is spread across several agencies, and regulations can vary at the State level
- 12 (United States Congress 2002). Very few, if any, permits exist that are specific to aquaculture transport.
- 13 Most permits apply to other industries such as agriculture or industries that impact the environment.
- 14 Permits generally cover water use, waste discharge, and endangered species (Maryland DoA and NASAC
- 15 1995; CTSA 2003).
- 16

Specific Risk Factors A4.1.3.9.3

17 The specific risk factors we found to be associated with the aquaculture pathways are as follows: 18 ٠ It is difficult to distinguish tadpoles from fish fry. 19 • Anurans may have access to areas where aquaculture stock is being raised. • Packing procedures for most aquaculture facilities are unknown. 20 21 Inspections of aquaculture stock are geared to look for signs of fish diseases and pests on 22 fish. Jurisdiction for aquaculture is often diluted across various agencies. 23 ٠ 24 Laws governing aquaculture are often not specific to aquaculture, but pertain to various 25 industries as a whole. 26 Fejervarya limnocharis tadpoles can withstand salinity up to 13 parts per trillion, and may • 27 survive fish fry shipments packaged in lower salinity water.

28 A4.1.3.9.4 Plants and Plant Parts as Food

29 The importation of produce has been identified as a potential pathway for the introduction of 30 amphibians into Guam (Vice et al. In preparation). In addition to amphibians, mammals and reptiles may 31 also be transported in produce (Table A4-18). The importation of vegetables and fruit into Guam is 32 heavily regulated; however, the emphasis is on preventing the importation of plants infested with 33 insects or diseases of agricultural significance (GDOA 1997). The Aquatic Nuisance Species Task Force 34 and National Invasive Species Council document used as a template for this risk assessment lists plants 35 used as food as a pathway of major concern (ANSTF and NISC 2007). The amount of produce imported

- 1 into Guam is expected to increase in association with the military relocation. An example of the types
- 2 and amounts of produce imported into Guam is given elsewhere in this document. The only pathway
- 3 analyzed was food being shipped from the continental United States to Guam.

Class	Scientific name	Common name	Risk type ^a
Amphibians	Eleutherodactylus coqui	Coqui frog	ECN, ECL
	Hyla cinerea	Green tree frog	ECL
	Pseudacris regilla	Pacific tree frog	ECL
Birds	None likely	None likely	
Mammals	Clethrionomys rutilus	Northern red-backed vole	None found ^b
	Microtus californicus	California vole	H, ECN
	Mus musculus	Common mouse	H, ECN, ECL
	Rattus norvegicus	Norway rat	H, ECN, ECL
	Rattus rattus	Black rat	H, ECN, ECL
Reptiles	Anolis cristatellus	Common Puerto Rican anole	ECL
	Calotes versicolor	Eastern garden lizard	ECL
	Chondrodactylus bibronii	Bibron's thick-toed gecko	ECN

Table A4-18: Invasive Species Transported in Plants and Plant Parts Used as Food

5 6 7

8

9

4

b No impacts found in the literature, but undocumented impacts may exist.

A4.1.3.9.5 **Inspection Procedures**

Federal Inspection Regulations

10 Fruits and Vegetables Import Manual. The APHIS-PPQ Fruits and Vegetables Import Manual contains 11 guidance for PPQ and CBP inspectors regarding shipments of fresh fruits and vegetables (USDA-APHIS-12 PPQ 2010c). Inspectors first review the documentation accompanying a shipment of produce to 13 determine whether the produce has restrictions placed on its entry. Next, a sample of the shipment is 14 taken for inspection. In general, 2% of the shipment is taken as a sample for inspection. The size of the 15 sample may be adjusted depending on the size of the shipment and past history with the shipper. 16 Samples are to be representative of the whole shipment to avoid being misled by shippers placing the 17 cleanest samples at the front of containerized shipments. If produce has been loaded in bulk, samples 18 are to be taken at a minimum from the top 15.2 cm (6 in) of the shipment. Samples are inspected for 19 plant pests such as insects, mites, mollusks, nematodes, noxious weeds, pathogens, plant debris, and 20 soil. Depending on the type of commodity, there may be additional inspection procedures to be 21 followed, and these are listed in the manual. The following paragraphs describe some general guidelines 22 for broad categories of produce. 23 The entire surface of fleshy or pulpy fruits and vegetables is inspected for pests or signs of pest boring or

- 24 feeding. Fruits and vegetables are to be sliced open to look for internal pests, such as larvae. The top
- 25 and bottom of the fruit or vegetables are to be inspected closely as these are areas that are known to
- 26 harbor insects. Signs of disease include discolored spots, lesions, and surface irregularities. Fruits and
- 27 vegetables are also inspected for contaminants such as soil and plant parts, as these are not admissible.
- 28 An example of a plant part contaminant is leaves still attached to an apple.

Appendix A: APHIS Terrestrial Risk Assessments

- 1 The surface of leafy herbs and vegetables is inspected for snails and slugs, or signs of their presence
- 2 such as slime trails. Leaf surfaces are to be examined for insect larvae or signs of their presence, such as
- 3 holes in the leaves, discolored paths under the leaf surface, and powdery insect excrement. If paths are
- 4 found under the leaf surface, the end of the path is pricked with a knife or probe to look for larvae. Leafy
- 5 vegetables that grow close to the ground are to be inspected for soil.
- 6 The pods and seeds of legumes are inspected for holes, as this may be a sign that insects or larvae are
- 7 present. In particular, legumes from Mexico, Central America, South America, and the West Indies may
- 8 contain significant pests. Legumes are also inspected for signs of disease such as discoloration, surface
- 9 irregularities, or malformed pods and seeds.
- 10 Root crops and bulbs are inspected for signs of insect boring. If holes are found, the root or bulb is cut to
- 11 look for insects. Both adults and larvae may be present in root crops, whereas bulbs most commonly
- 12 harbor larvae. Root crops and bulbs are also inspected for signs of nematodes such as surface
- discoloration, surface blisters, depressions, or other irregularities. A cross section of the root is
- 14 examined under a hand lens or dissecting microscope for nematodes. Root crops and bulbs are also
- 15 inspected for soil that may be attached, or for loose soil present in the containers. Species found during
- 16 inspection are addressed using the following documentation as protocols and guidelines.
- 17 Treatment Manual. Chapter 5 of the APHIS-PPQ Treatment Manual contains the treatment schedule for
- 18 fruit, nuts, and vegetables (USDA-APHIS-PPQ 2008). The treatments listed in the schedule include
- 19 methyl bromide fumigation, water treatment, high temperature forced air, irradiation, vapor treatment,
- 20 cold treatment, and quick freeze. Treatments are listed either by commodity or by pest. Each particular
- 21 commodity has its own treatment schedule.
- Manual for Agricultural Clearance. Cargo manifests are reviewed to determine whether it contains
 items of agricultural interest such as fruits and vegetables (USDA-APHIS-PPQ 2013). Cargo of agricultural
 interest is to be held until it can be cleared by CBP. Clearance of fruits and vegetables may be done by
- an inspection of the paperwork, an inspection of the commodities, or both. Inspections may be random,
- 26 routine, or targeted. Guidance for inspections is provided in the APHIS-PPQ Fruits and Vegetables Import
- 27 Manual (USDA-APHIS-PPQ 2010c).

28 Code of Federal Regulations. Title 7 Part 319 of the CFR governs the importation of fruits and 29 vegetables. All fruits and vegetables are required to have an APHIS import permit. Fruits and vegetables 30 are subject to inspection upon arrival. Inspectors are to examine shipments for unauthorized plant 31 parts, plant pests, and noxious weeds. Disinfection is required if these are found in the shipment. If the 32 shipment is known to have been associated with another shipment that was infested, treatment may 33 also be required. A shipment may be refused entry if the commodity is prohibited, lacks the proper 34 documentation, or is infested in such a way that disinfection cannot be adequately accomplished. Part 35 319.56-7 contains a list of fruits and vegetables that can be imported into Guam without treatment 36 unless required in Part 319.56-3(d).

1 Guam Regulations

- 2 Title 8 (Division 2, Chapter 10) of the Guam Administrative Rules and Regulations governs the
- 3 importation of plants and plant products into Guam (GDOA 1997). Import permits and phytosanitary
- 4 certificates are required to ship regulated articles into Guam. The phytosanitary certificate must have
- 5 been issued from the country of origin. Shipments of plants are subject to inspection upon arrival.
- 6 Specific restrictions on certain commodities are given in this regulation. For example, commodities that
- 7 could be infested with the European corn borer are required to have been fumigated prior to shipment
- 8 and have documentation showing fumigation was conducted.

9 A4.1.3.9.6 Summary of Findings

This pathway was considered high risk because of its ability to transport rodents that may harm human health. One of the primary risks for this pathway is that inspections tend to be focused on insects and plant disease. Because of this, vertebrate invasives may get missed, particularly when hiding in places not normally inspected for insects. Due to the large volume of material that may be shipped, inspections can only cover a small portion of the total shipment, increasing the likelihood that a vertebrate invasive will be missed (Vice et al. In preparation). This is particularly true for commodities shipped in bulk where only the top layer may get inspected.

17 A4.1.3.9.7 Specific Risk Factors

- 18 The specific risk factors we found to be associated with the plants and plant parts as food pathways are 19 as follows:
- Import inspections generally look for insects and signs of plant disease, which may miss
 vertebrate invasives.
- Insufficient agricultural inspection staff and other resources are available on Guam.
- Only the top portion of bulk shipments may get inspected.
- Inspectors may be misled by shippers if samples are not representative of the entire
 shipment. For example, a shipper may place the lowest risk commodities at the front of a
 container.

27 A4.1.3.10 Ecosystem Disturbance

28 Natural spread and ecosystem disturbance have the ability to move invasive species into locations they 29 previously did not inhabit (Table A4-19). In addition, ecosystem disturbance may poise invasive species 30 near locations where they can easily enter the transportation pathway, increasing the likelihood of their 31 introduction elsewhere (Engeman et al. 2002). The Aquatic Nuisance Species Task Force and National 32 Invasive Species Council document used as a template for this risk assessment lists natural spread and 33 ecosystem disturbance as major pathways of concern (ANSTF and NISC 2007). A formal risk analysis was 34 not conducted for the natural spread of populations because of the low likelihood this would move 35 invasive species off of Guam. However, the general risks are discussed below, particularly as they pertain to the maintenance of the BTS population on Guam. 36

Class	Scientific name	Common name	Risk type ^a
Amphibians	Eleutherodactylus planirostris	Greenhouse frog	ECL
	Litoria fallax	Eastern dwarf tree frog	ECL
	Polypedates megacephalus	Hong Kong whipping frog	ECL
	Rana guentheri	Guenther's frog	H, ECL
	Rhinella marina	Cane toad	H, ECN, ECL
Birds	Dicrurus macrocercus	Drongo	ECL
	Francolinus francolinus	Black francolin	ECL
	Lonchura malacca	Black-headed mannikin	ECN
	Streptopelia bitorquata dusimieri	Philippine turtle dove	ECL
Mammals	Mus musculus	Common mouse	H, ECN, ECL
	Rattus exulans	Polynesian rat	H, ECN, ECL
	Rattus norvegicus	Norway rat	H, ECN, ECL
	Rattus rattus	Black rat	H, ECN, ECL
	Rattus tanezumi	Asian house rat	H, ECN, ECL
	Suncus murinus	Musk shrew	H, ECN, ECL
Reptiles	Anolis carolinensis	Green anole	ECL
	Boiga irregularis	Brown treesnake	H, ECN, ECL
	Carlia ailanpalai	Curious skink	ECL
	Pelodiscus sinensis	Chinese soft-shelled turtle	H, ECL
	Trachemys scripta	Red-eared slider	H, ECL

Table A4-19: Invasive Species Woved in the Ecosystem Disturbance Pathway	Table A4-19:	vasive Species Moved in the Ecosystem Disturbance Pathway
--	--------------	---

2 3

4

H = health, ECN = economic, ECL = ecological.

A4.1.3.10.1 Natural Spread of Established Populations

5 Natural dispersal of invasive species currently on Guam can occur due to increases in population size

6 forcing the dispersal of individuals. Species with high reproductive rates (r selected) tend to have an 7 advantage as an invasive species (Sax and Brown 2000). As a population increases and more dispersal

8 occurs, more populations will become established. This increase is of concern because of the potential

9 for several of the species listed to act as a prey base for BTS. These include *Eleutherodactylus*

10 planirostris, Litoria fallax, Polypedates megacephalus, and Rana guentheri (Christy et al. 2007a). An

11 increase in the prey base would allow the BTS population to persist, or perhaps even increase (Christy et

12 al. 2007a). Reducing the prey base has been suggested as a means of controlling BTS population on

13 Guam (Gragg et al. 2007).

14 In large part, the likelihood of migration off Guam to neighboring islands is negligible. The closest island

15 to Guam is Rota, which is approximately 80 km (50 miles) away. Of the bird species listed, only the

16 drongo (Dicrurus macrocercus) is documented to have migrated this distance, having migrated from

17 Rota to Guam sometime after 1935 (Lever 1987). The only other possible method of migration off the

18 island is the transport of animals on flotsam or swimming. None of the species listed are likely to swim

- 19 the distances required to reach neighboring islands, although it has been suggested that anoles may be
- 20 able to float for short periods of time (Schoener and Schoener 1984). Anolis sagrei was able to remain
- 21 afloat for at least 24 hours in the laboratory in a seawater wave tank, suggesting floatation may be
- 22 responsible in part for its success at long distance dispersal (Schoener and Schoener 1984). Anoles may

- 1 be able to survive in seawater longer than previously expected (Heatwole and Levins 1973, Schoener
- 2 and Schoener 1984). *Rhinella marina* may have reached Cayo Santiago from Puerto Rico on flotsam
- 3 (Heatwole et al. 1963; Heatwole and Levins 1972). Green iguanas (Iguana iguana) were able to reach
- 4 Anguilla on flotsam produced by a hurricane (Censky et al. 1998).

5 A4.1.3.10.2 Man-made and Natural Disturbances

- 6 The relocation of the Marines onto Guam will create man-made ecosystem disturbances in the form of
- 7 construction of facilities and utilities, roadway projects, land clearing, and landscaping (U.S. Navy
- 8 2009h). In addition to man-made ecosystem disturbance, Guam is prone to typhoons and earthquakes.
- 9 Although typhoons are more likely to be of a magnitude to cause widespread ecosystem disturbance,
- 10 the possibility of a large-magnitude earthquake cannot be ruled out. In addition, fire sometimes creates
- 11 ecosystem disturbance.
- 12 One of the characteristics of a successful invasive species is that it is often found in association with
- disturbed or man-made habitats (Lozon and MacIsaac 1997; Sax and Brown 2000; Ineich 2010). Many of
- 14 these species are commensal with humans, such as the common mouse (*Mus musculus*) and rats (*Rattus*
- species). Environments that are prone to invasion by invasive species are often disturbed naturally or
- have a high amount of human activity (Lozon and MacIsaac 1997; Sax and Brown 2000). Although
- 17 unclear as to exactly why disturbance facilitates invasion, one hypothesis is that more opportunities
- 18 exist in disturbed habitats for human-mediated introductions (Simberloff 1989).
- 19 Typhoons play an important role in invasive species movement and establishment. Damage from
- 20 typhoons is due to several factors such as storm velocity, storm diameter, and storm severity (Tanner et
- al. 1991). During a typhoon, most of the methods of BTS detection are inoperable. Mice must be
- removed from traps, and traps may be taken down altogether. The typhoon itself can damage traps, the
- habitat the traps are placed in, and the barrier fences used to exclude BTS (Vice and Engeman 2000).
- 24 Because emergency equipment is being shipped from Guam to neighboring islands during this time, the
- 25 likelihood of transporting BTS increases dramatically. Defoliation of trees by typhoons or high winds can
- 26 cause long-term alterations to the microhabitat that include a reduction in humidity and higher
- temperatures near the forest floor (Reagan 1991; Waide 1991; Greenberg 2001). These changes tend to
- 28 be detrimental to amphibians that require moisture, but beneficial to some reptiles reliant on warmer
- 29 temperatures for egg incubation and hatchling development (Reagan 1991, Waide 1991, Greenberg
- 30 2001). The sheer impact of the typhoon, and associated rain and moving objects, can cause mass
- 31 mortality of amphibians (Schriever et al. 2009), birds (Waide 1991), and reptiles (Woolbright 1991;
- 32 McCoid 1996; Spiller et al. 1998). Habitat specialist lizards were more prone to mortality than were
- habitat generalist lizards in the Marianas (McCoid 1996).
- 34 Typhoons may facilitate overwater dispersal of lizards and lizard eggs (Censky et al. 1998; Schoener et al.
- 2001). Green iguanas (Iguana iguana) arrived on Anguilla in the Caribbean on a mat of logs and
- 36 uprooted trees a month after Hurricane Luis (Censky et al. 1998). Results of genetic examination of
- 37 Anolis lizards in the Caribbean suggest island colonization followed prevailing ocean currents, providing
- evidence for overwater dispersal (Calsbeek and Smith 2003). Lizard eggs and lizards appear to be more

- 1 resilient to exposure to seawater than previously thought. Eggs that are hard-shelled remained viable
- 2 for at least 11 days during exposure to salt water (Brown and Alcala 1957). Anolis sagrei eggs remained
- 3 viable in saltwater for 3 to 6 hours, which was predicted to be the length of the storm surge during
- 4 Hurricane Floyd (Losos et al. 2003).
- 5 Typhoons can readily facilitate the movement of pests within individual islands or between closely
- 6 located neighboring islands. On Guam typhoons typically create mountains of debris and this debris
- 7 ultimately may get moved around the island and may in fact transport pest species such as the little fire
- 8 ant and the coconut rhinoceros beetle, potentially ultimately assisting in the spread of these and other
- 9 pests. Protocols for dealing with these types of situations need to be established both for civilian and
- 10 military authorities.
- 11 A4.1.3.10.3 Specific Risk Factors
- 12 The specific risk factors we found to be associated with the ecosystem disturbance pathways are as 13 follows:
- Most BTS control measures are inoperable during a typhoon, leaving detector dogs the
 primary line of defense.
- Emergency equipment is shipped from Guam to neighboring islands during typhoons,
 increasing the likelihood of transporting BTS.
- Man-made disturbances may increase the risk of invasive species entering the
 transportation pathway.

20 **A4.1.3.11** *Garbage*

21 Movement of invasive vertebrate species in garbage is a significant pathway, moving primarily rodents

- 22 (Table A4-20). Although other species besides rodents can be moved in garbage, only rodents were
- analyzed because they are the primary species moved and are a significant health concern. The Aquatic
- 24 Nuisance Species Task Force and National Invasive Species Council document used as a template for this
- risk assessment lists garbage as one of the major pathways of concern (ANSTF and NISC 2007). Ships and
- aircraft arriving on Guam and CNMI unload regulated garbage upon arriving. Additionally, with the
- 27 relocation of the 3rd Marine Expeditionary Unit from Okinawa to Guam there is an anticipated increase
- in the amount of training that will occur on Tinian. Garbage generated during these training activities is
- to be shipped back to Guam for disposal (U.S. Navy 2009g). This analysis also includes garbage that is
- 30 generated during transit for both aircraft and ships.
- 31

Table A4-20:	Invasive Species Moved in the Garbage Pathway
--------------	---

Class	Scientific Name	Common Name	Risk Type ^a
Amphibians	None likely	None likely	
Birds	None likely	None likely	
Mammals	Mus musculus	Common mouse	H, ECN, ECL
	Rattus exulans	Pacific rat	H, ECN, ECL
	Rattus norvegicus	Norway rat	H, ECN, ECL

		Rattus rattus	Ship rat	H, ECN, ECL
		Rattus tanezumi	Asian house rat	H, ECN, ECL
	Reptiles	None likely	None likely	
а	H - bealth ECN	- economic ECI - ecolo	gical	

1 2 H = health, ECN = economic, ECL = ecological.

3

A4.1.3.11.1 Garbage Regulations

4 Garbage is defined in 7 CFR § 330.400 and 9 CFR § 94.5 as waste material derived in whole or in part 5 from fruits, vegetables, meats, or other plant or animal material (7 CFR § 330.400, 9 CFR § 94). Any other 6 refuse that has been associated with such materials is also considered garbage. Incineration is defined 7 as reducing garbage to ash by burning. Sterilization is the cooking of garbage at an internal temperature 8 of 212°F (100°C) for 30 minutes. Garbage is considered regulated if the means of conveyance it is on has 9 been outside the United States and Canada within the previous 2-year period. Garbage is also 10 considered regulated if the means of conveyance the garbage is on has been moved within the last year 11 between the continental United States, U.S. territory, U.S. possession, or Hawai'i. Non-regulated 12 garbage that has been commingled with regulated garbage is also considered to be regulated. Regulated 13 garbage is monitored to prevent the movement and dissemination of pests and diseases of plants and

14 livestock. Tightly covered, leak-proof containers must be used to store regulated garbage. These

15 containers must be kept inside the guard rail on a ship. Garbage may only be moved from a conveyance

16 for disposal if it is stored in the proper container, and can only be moved under the direction of an

17 inspector to an approved garbage handling facility.

18 The APHIS-PPQ Treatment Manual gives a choice of three treatments for destroying garbage that may

19 be infested with insects pests or pathogens (USDA-APHIS-PPQ 2008). Garbage may be incinerated to

20 ash, or ground up and discharged into an approved sewage system. An approved sewage system is one

21 in which effluents are not discharged onto land or stationary waters, and prevents dissemination of

22 plant pests and livestock diseases. Garbage may also be heated with steam or dry heat to an internal

23 temperature of 212°F (100°C) for 30 minutes, followed by burial in a landfill.

24 The APHIS-PPQ Manual for Agricultural Clearance provides guidance on handling foreign regulated

- 25 garbage (USDA-APHIS-PPQ 2013). The primary concern is preventing the spread of plant pests and
- 26 animal diseases. Entities that handle garbage must be approved by USDA and either have a compliance
- 27 agreement with, or be directly supervised by, CBP and/or APHIS personnel. The approved methods of

28 disposing of garbage listed in the Manual for Agricultural Clearance are the same as those given in the

- 29 APHIS-PPQ Treatment Manual (USDA-APHIS-PPQ 2008). Garbage may only be removed from a ship if
- 30 USDA-approved garbage facilities exist at the port. Arrangements for disposal of the garbage must be
- 31 made in advance with CBP. In this case, the only approved methods of garbage disposal are incineration
- 32 or sterilization by heating to an internal temperature of 212°F (100°C).
- 33 The APHIS-PPQ Manual for Agricultural Clearance also instructs inspectors to monitor garbage handling
- 34 on ships while they are in port (USDA-APHIS-PPQ 2013). This may involve monitoring visually from shore
- 35 or boarding the vessel. Inspectors monitor garbage handling to ensure it is not disposed of in an
- 36 unauthorized manner, garbage containers are not leaking and are covered, and garbage containers are
- 37 not placed outside the ship's railing. Garbage chutes and containers built into the railings are sealed

- 1 while in U.S. territorial waters. All garbage is regulated when ships are traveling between the continental
- 2 United States and foreign countries. Garbage aboard military vessels is handled in the same manner as
- 3 garbage aboard private or commercial vessels.
- 4 Garbage from commercial and military craft can only be unloaded if the port or military base facility is
- 5 given the approval to handle garbage by APHIS-PPQ (USDA-APHIS-PPQ 2013). On Guam, Naval Facilities
- 6 Engineering Command (NAVFAC) Marianas at the Apra Harbor Naval Station and Pacific Environmental
- 7 Resources Incorporated at Andersen AFB are approved to handle garbage. Compliance enforcement
- 8 visits to ensure garbage is being handled and disposed of properly should be conducted quarterly at a
- 9 minimum.
- 10 The responsibility for monitoring the garbage handling activities of airports, caterers, cleaners, cruise
- ships, fixed base operators, hauling/cartage firms, marinas, military facilities, storage facilities, and
- 12 transfer stations falls to CBP (USDA-APHIS-PPQ 2013). APHIS-PPQ is responsible for monitoring the
- 13 activities of all non-military processing facilities that incinerate or sterilize regulated garbage. Garbage
- 14 handlers are responsible for ensuring that birds, rodents, and other vermin do not have access to
- 15 garbage.
- 16 The Quarantine Regulations of the Navy (OPNAVINST 6210.2) state that garbage must be placed in leak-
- 17 proof, covered containers. Garbage may only be disposed of following authorized port procedures under
- 18 the supervision of a PPQ representative. The only approved methods of disposal are incineration or
- 19 sterilization. Disposal of garbage from foreign flights in a landfill is not an approved method. The
- 20 Quarantine Regulations of the Armed Forces defines garbage as being derived in whole or in part from
- fruits, vegetables, other plant products, animals, meat, meat products, or animal products (DoD 1992).
- 22 These regulations also state that garbage cannot be disposed of in a landfill unless it has first been
- 23 sterilized by heating to an internal temperature of 212°F (100°C). The Naval Supplemental Publication
- 24 486 contains similar guidance (NAVSUP 2004).
- 25 Both Guam and CNMI have their own customs and guarantine procedures with respective agencies for
- 26 enforcement. Customs officers on Guam focus ship inspections on compliance with regulated garbage
- 27 regulations (Merfalen 2010). Commercial transport companies handle the waste streams from
- commercial vessels in the ports of Guam, Tinian, and at the airports on Guam and CNMI (Merfalen 2010,
- 29 Pangolinean 2010). Regulated garbage is incinerated on both Guam and CNMI.

30 A4.1.3.11.2 Summary of Findings

- 31 All pathways were considered high risk because they could harm human health due to their association
- 32 with the transport of rodents. Provided regulated garbage is handled properly, rodents should have
- 33 limited access to garbage or to other pathways from garbage containers. Garbage that is considered
- 34 non-regulated with respect to movement between Guam and CNMI does not contain plant or animal
- 35 parts. However, it could still harbor rodents because it contains items, such as cardboard, that provide
- 36 bedding material. Disposal of this type of garbage in a landfill is associated with the risk of introducing or
- 37 spreading non-native rodents.

1 A4.1.3.11.3 Specific Risk Factors

2	The specific risk factors we found to be associated with the garbage pathways are as follows:
3	Customs agencies focus on cleanliness and container integrity.
4	• Documentation is lacking with regard to interception of vertebrates in regulated trash.
5 6	 Processes for handling garbage generated during training exercises on Tinian may not preclude the transport of a significant invasive vertebrate species.
7 8	 Non-regulated garbage may transport rodents that could be missed during inspections of regulated garbage and during transport.

9 A4.1.3.12 Discussion and Conclusions

10 The Aquatic Nuisance Species Task Force and National Invasive Species Council document used as a 11 template for this risk assessment was designed for risk analyses in the United States. It also contained 12 frames of reference more applicable to insects and aquatic species. As a result, portions of the process 13 needed to be modified to be more amenable to a risk analysis for vertebrate invasive species in a larger 14 region of the world. Although this assessment attempts to be as objective as possible in assigning risk 15 rankings, the process is inherently subjective. Despite these difficulties, the process allowed us to 16 identify pathways and gaps in security measures that could increase the likelihood of transporting 17 vertebrate invasive species. 18 We were not able to access all the information needed to accurately assess the risk of transporting

vertebrate invasive species associated with each pathway. For example, customs procedures for various
countries in Asia were often lacking or scant in nature. We did not have interception data for the
numbers and types of species transported in each specific pathway. For some pathways, such as WPM,
species lists were generated using reports of species that have been moved in cargo. Often reports

- could be found of species being moved in cargo with no information on what type of cargo or where in
 the cargo the species was found. Although some of the species are well known, others have little
- 25 biological information available. One of the key pieces of information that was lacking in this regard was
- ability of a species to utilize various habitat types. Another critical piece of information concerned the
- ability of a species to establish new populations in previously uninhabited areas through natural
- dispersal. Therefore, this risk analysis should be re-evaluated as more information becomes available.
- 29 The pathways associated with the most risk of transporting invasive species were cargo and vehicles
- 30 used for military training exercises and military maritime and air transportation. This is due in part to the
- fact that military ships and aircraft can be mobilized on a moment's notice for emergency missions that
- 32 preclude pre-departure inspections. There is a memo of understanding between PPQ and GCQA which
- 33 charges GCQA with the authority to inspect military ships and aircraft.
- 34 Commercial maritime and air traffic, as well as cargo containers, were also associated with a high degree
- of risk for transporting invasive species. One of the primary factors is the current lack of adequate staff,
- 36 equipment, and funding in the Micronesia Region to conduct inspections. Volume will increase with the

- 1 military relocation in each of these pathways. Unless adequate resources become available, risk of
- 2 transporting vertebrate invasive species will also increase. Inspections are often limited to ships, aircraft,
- 3 and cargo arriving from a destination that harbors an agricultural pest or disease vector, or has had
- 4 previous violations. Additionally, inspections are focused on preventing the movement of agricultural
- 5 pests, and inspectors may not be looking for amphibians and reptiles. These limited inspections increase
- 6 the likelihood a vertebrate invasive species could be transported undetected.
- 7 Construction materials and equipment can be considered containerized cargo and bulk cargo, and are
- 8 associated with the same risks listed in the previous paragraph. Construction vehicles may undergo an
- 9 agricultural inspection for soil and plant parts to prevent the movement of plant pests and diseases.
- 10 APHIS-WS in Guam inspects construction vehicles for BTS, but the efficacy of these inspections may be
- 11 questionable due to the size and complexity of the vehicles themselves.
- 12 Although WPM is heavily regulated by international phytosanitary standards, inspections do little to
- 13 prevent the movement of vertebrate invasive species. Vertebrate invasive species are most likely to
- 14 enter WPM in the post-manufacturing phase when it is being used as packing material for cargo.
- 15 Although customs agencies do inspect WPM in cargo, they are limited by time and resources to inspect
- 16 only WPM present in the portion of the cargo selected for inspection. Due to the somewhat non-
- 17 random nature of the selection process as described above, vertebrate invasive species could go
- 18 undetected.
- 19 Plants are inspected for plant pests and diseases rather than vertebrate invasive species. Amphibians
- 20 may hide in areas inspectors might not be likely to inspect. Due to the large volume of plants and plant
- 21 materials arriving in any particular shipment, only a sample of the plants can be inspected. Inspectors
- rely on phytosanitary certificates from the country of origin, and these can be counterfeited. As with
- 23 other types of cargo, the process of selecting a sample for inspection may not be entirely random,
- 24 leading to a greater likelihood that vertebrate invasive species might not be detected. In terms of
- 25 preventing the establishment of pests, much of the plant industry is self-regulating. For example,
- 26 nurseries can be certified to be free of certain pests.
- 27 Regulated garbage, when properly handled, presents a relatively low level of risk of transporting
- vertebrate invasive species. Because regulated garbage is to be stored in leak-proof containers with
- tightly fitting lids, animals should have very little access. Additionally, it cannot be disposed of without
- 30 first being incinerated or heated to 212°F (100°C) for 30 minutes, making species survival impossible.
- 31 The largest risk is associated with non-regulated garbage. Garbage that is considered non-regulated with
- respect to movement between Guam and CNMI does not contain plant or animal parts. Because non-
- regulated garbage does not contain plant or animal parts, it is not required to be stored in leak-proof
- 34 containers with tightly fitting lids. Such garbage may contain materials that can be used as bedding or
- 35 nesting material, and may attract rodents. Non-regulated garbage can be disposed of in a landfill
- 36 without undergoing any kind of treatment, making it more likely rodents could survive.
- 37 Household goods are packed indoors and are often individually handled. This decreases access for
- vertebrate invasive species and makes detection highly likely. However, if household goods are packed

- 1 outside or left in an open container outside, animals could gain access. Personally owned vehicles are a
- 2 larger risk for the relocation pathway. Although vehicles owned personally by military personnel are
- 3 inspected closely for plant material, soil, and animals, vehicles in the private sector may not undergo the
- 4 same level of scrutiny. Additionally, used cars are shipped throughout the Micronesia Region. The short
- 5 transport time makes survival of hitchhiking vertebrate invasive species highly likely.
- 6 Natural dispersal was associated with a relatively low level of risk of moving invasive species because
- 7 there are few species likely to migrate from Guam to the nearest island. Although the Micronesia Region
- 8 is vulnerable to typhoons, it is unlikely typhoons will move species from one island to another because
- 9 of the distance between most of them. The risk associated with typhoons and man-made disturbance is
- 10 the increased potential for vertebrate invasive species to be moved into the transportation network.
- 11 This is because preventive measures, such as BTS traps, are inoperable during a typhoon. Increased
- 12 vigilance immediately following any type of disturbance should help mitigate any risks.
- 13 Aquaculture is known to transport anurans, and will likely increase with the increased population due to
- 14 the military relocation. The primary risk associated with this pathway is the difficulty in distinguishing
- between fish fry and tadpoles primarily due to the way they are packed. Some of this risk can be
- 16 mitigated by changing packing and shipping practices. Individually handling and packing fish fry may
- 17 increase the resources needed, but will decrease the likelihood of packing undetected tadpoles. Where
- 18 possible, shipping in higher salinity water decreases the survival probability of anurans.
- 19 Finally, plants used as food were considered the least risky of the 12 pathways. This is because fruits and
- 20 vegetables are inspected very closely for small insects and larvae, making it unlikely a vertebrate
- 21 invasive species could go undetected during inspection. However, some risk still exists because time and
- resources only allow for inspections of a representative sample of each shipment. If a shipper places the
- 23 cleanest material closest to the front or top, and samples are not representative of the entire shipment,
- 24 a vertebrate invasive species could be missed.
- 25 In general, the risk of transporting vertebrate invasive species throughout the Micronesia Region will
- 26 increase due to the military relocation. Preventing the movement of vertebrate invasive species will
- 27 require increasing awareness of the risks in both the public and private sectors. Inspectors at ports in
- 28 particular need to be given training to make them aware of and enable them to identify other species of
- 29 concern. Resources need to be identified and made available to allow for additional training, equipment,
- 30 and personnel to improve the inspection processes. Emphasis should be placed on preventing the
- 31 movement of vertebrate invasive species, rather than on eliminating them once they have become
- established. Prevention is more effective and less costly than elimination. Finally, a high degree of
- cooperation among agencies will be required to minimize the risk of transporting vertebrate invasive
- 34 species.

35 A4.1.3.13 Recommendations

- 36 This section will discuss some overall, general recommendations for mitigating the risk of transporting
- 37 vertebrate invasive species unintentionally. More specific recommendations are covered in other

- 1 sections. These general recommendations should not be considered as the only, or the most important,
- 2 recommendations. Rather, they should be viewed as a starting point for more formalized
- 3 recommendations. Five key issues are central to successful implementation of the recommendations
- 4 given here. These key issues are: funding, coordination and communication, education and training,
- 5 control methods development, and regulatory drivers and enforcement.

6 **A4.1.3.14** *Funding*

7 Regardless of the biosecurity strategy developed, lack of sufficient and properly managed funds will be

- 8 the weak link in any effort implemented. Military presence in the region calls for long-term allocation
- 9 and ongoing management of biosecurity funds. Current funding for regional biosecurity is distinctly
- 10 inadequate relative to the magnitude of the existing problems posed by invasive species, the emerging
- 11 problems and associated risks to other islands, and the scope and magnitude of military activity in the
- 12 region.
- 13 Short-term funding cycles hamper necessary methods development and interdiction activities and
- 14 restrict the forward momentum needed for effective control programs. For example, because BTS
- efforts are currently underfunded, much higher costs are expected in the future to resolve expanding
- 16 threats not addressed now, such as eradicating the incipient population on Saipan. Cost-sharing among
- agencies and the transportation industry has advanced greatly, with still more room for more
- 18 improvement. The Office of Insular Affairs is carrying much of the funding responsibility at present,
- 19 along with an incorrectly perceived primary ownership of the problem. Greater and sustainable
- 20 investment by the DoD is warranted as part of their doing business in high-risk areas for invasive species
- dispersal and their overall stewardship of natural resources on their lands (USDA-APHIS WS 2008a).

22 A4.1.3.15 Coordination and Communication

- 23 The multiple human health and safety, economic, and ecological impacts of invasive species create
- 24 complex challenges in policy formation and governmental coordination (Williams et al. 2007). The
- 25 National Invasive Species Council was established by Executive Order 13112 to provide coordination and
- 26 planning, and facilitate cooperation among the diverse federal agencies and to take a more
- 27 comprehensive approach to invasive species. The National Invasive Species Council is co-chaired by the
- 28 Secretaries of Agriculture, Commerce and the Interior; and includes a total of 13 federal agencies and
- 29 departments that have a role in invasive species management (Williams et al. 2007). Communication
- 30 and coordination needs improved at all levels and in all directions. Micronesia and Hawai'l cover an
- 31 extensive area with numerous levels of authority for multiple sovereign nations as well as numerous
- 32 local, regional and international NGOs, all of which have roles to play in enhancing biosecurity and IAS
- 33 control and management for the region.
- 34 Federal agencies that must work in coordination to maintain a biosecurity plan include APHIS, the
- USFWS, CBP, and the Departments of the Interior, Defense, Commerce, Energy, Homeland Security, and
- 36 Transportation, among others. Interagency coordination is effective to the implementation of planning,
- 37 and is sustained and enhanced by frequent and comprehensive communication. This communication
- 38 network still needs to be improved and more importantly expanded to insure that all levels including

1 non-U.S. nations are appropriately networked in order to facilitate a truly regional effort at improving 2 biosecurity and reducing the risk of IAS transport and establishment. The communication network that 3 occurs between government agencies results in information that can be compiled, consolidated, and 4 reproduced in a manner suitable and clear to the general public and private industry (e.g., 5 transportation, construction). Local capacity-building is needed to support research, operations and 6 program management, and to improve local recruitment pools. Efforts could include cooperative 7 university and government programs, such that funding is utilized in a most resourceful manner (Colvin 8 et al. 2005). For example, the public outreach program on Saipan is a model, particularly the partnership 9 with private industry. This public outreach effort, fielded by the Office of Economic Adjustment and the 10 Military Integration Management Committee, conducts Community Outreach Dialogue sessions on 11 Saipan to hear concerns of citizens. This and other demonstration projects illustrate attempts at 12 achieving biological, social, and economic objectives through managing invasive species on islands

13 (Saunders et al. 2007).

14 A4.1.3.16 Education and Training

15 Gaps in invasive species management can be bridged by increased education and training, with an emphasis placed on public outreach including both military and civilian populations. Public perception 16 17 and lack of support have affected efforts to manage or eradicate vertebrate species in the United States, 18 as elsewhere in the world (NISC 2001). Knowledge levels regarding invasive species and the harm they 19 can cause are relatively low amongst the general public (NISC 2001). For example, reports on invasive 20 species management in Hawai'i (TNC and NRDC 1992, OTA 1993) concluded an overall gap in public 21 awareness of invasive species. This resulted in the formation of the Coordinating Group on Alien Pest 22 Species (CGAPS), a voluntary government/non-government partnership, formed in 1995 to increase 23 public awareness of invasive species. Following the formation of the partnership, CGAPS launched phase 24 two of the campaign in 2006, with television and print media and a new toll-free hotline number 25 regarding the dangers of BTS. Encouragingly, follow-up surveys confirmed a rising awareness about BTS

- 26 (Martin 2007).
- 27 Furthermore, staff involved in the enforcement aspect of invasive species (e.g., inspection agents) need
- to be educated on biological risks on which they act daily. Knowledge of the impacts of introduction is
- 29 bound to increase staff motivation and efficiency in the workplace. Training should include the
- 30 taxonomic identification of species, continued education on species status updates, changes to
- 31 regulations, and new pest species listings (e.g., White-List). In complement, multimedia educational
- 32 material, such as the Distance Diagnostic and Identification System (University of Florida 2010), can
- 33 further facilitate proper identification of species, with written descriptions, physical attributes, and
- 34 animal behavior, as well as immediate human health and safety concerns.
- 35 Rapid response programs are designed to implement immediate action upon the detection of invasive
- 36 species. They are comprehensive programs that require the melding of coordination, communication,
- 37 education, and training. Rapid response actions and sightings are documented in incident reports and
- response times are substantially reduced by emphasizing training and public awareness, as shown in
- 39 CNMI in 2003 (Colvin et al. 2005). The BTS review by Colvin et al. (2005) found rapid response to be

- 1 most successful when the following aspects are incorporated into the program: extensive training,
- 2 public awareness and outreach, use of technological advances, centralized documentation (e.g., SOPs),
- 3 and networking that allows the program to operate on a regional level. These aspects are central to the
- 4 recommendations for rapid response programs outlined in the review. Currently, the most developed
- 5 rapid response programs exist in Guam, Saipan, and Hawai'i but training and organizational efforts in
- 6 other archipelagoes in the Pacific Basin is underway. For example, the U.S. Geological Survey Rapid
- 7 Response program has conducted training throughout the Micronesia Region, including CNMI, Palau,
- 8 Chuuk, Pohnpei, Kosrae, Kwajalein, Ebeye, and Majuro (Stanford and Rodda 2007) with the goal of
- 9 expanadding the capacity regional rapid response program for alien snakes.

10 A4.1.3.17 Control Methods Development

- 11 Methods development is also needed to facilitate prevention measures occurring at the pre-border
- 12 stage, but its largest application in mitigation at the post-border stage of introduction of invasive
- 13 species. Methods development is most productive when closely coordinated and integrated to maximize
- 14 efficient use of funds and execution in the field (Colvin et al. 2005).
- 15 While extensive progress has been made on many aspects of BTS biology and control measures,
- additional ecological research is needed to facilitate control and interdiction, including topics such as
- 17 population dynamics, reproductive biology, bait and attractants, application of control agents and
- 18 logistics of control measures (Colvin et al. 2005). Unlike BTS, there remains a lack of methods
- 19 development for particular invasive species, such as the Asian beauty snake, gecko species, and house
- 20 shrew. Certain species require integrative solutions for effective control methods; characteristics
- 21 inherent in their biology and behavior may make some species more difficult to control. For example,
- 22 effective baited trapping of BTS is feasible due to their large movements, while bait and attractants are
- 23 not as effective on the more sedentary Habu snake (Hattori 1999). Successful methods development
- relies heavily on sufficient funding to fuel the education, training, human resources, and facilities
- required to pursue a comprehensive, integrative approach to control and management of invasivespecies.

27 A4.1.3.18 Regulatory Drivers and Enforcement

- 28 Regulatory drivers are in place to prevent the transport of vertebrate species, but these regulations are
- 29 only realized under well-funded, comprehensive enforcement. For example, pertinent regulatory drivers
- 30 include the Brown Treesnake Control and Eradication Act of 2004 and the National Defense
- 31 Authorization Act, Public Law 110-181, Section 314, requiring implementation of control, eradication,
- 32 and reporting efforts, as well as actions prohibiting the transport and spread of BTS from Guam. The BTS
- 33 Control and Eradication Act of 2004 required formation of the Brown Treesnake Technical Working
- 34 Group under authority of the Non-indigenous Aquatic Nuisance Prevention and Control Act of 1990. The
- 35 Brown Treesnake Technical Working Group specifies 100% BTS interdiction on Guam, which requires
- 36 inspections of aircraft, vessels, and cargo departing Guam, as described in the Brown Treesnake Control
- 37 Plan of 2009. Enforcement of these regulatory drivers for BTS depends upon coordination and
- 38 communication of several agencies such as APHIS-PPQ, Military Customs Inspection, CBP, the USFWS,
- 39 and the Transportation Security Administration across water and air related pathways. One caveat of

- 1 regulations in application to biosecurity lies in the fact that enforcement of the regulation may differ by
- 2 sector. For example, biosecurity inspections of aircraft differ for military and commercial aircraft, with
- 3 military aircraft themselves being exempt from inspection, and only contents such as passengers and
- 4 cargo being subject to inspection (U.S. Navy 2009k). Also, in the United States, regulatory drivers have
- 5 the tendency to differ in enforcement by State. This is seen in the implementation of biocontrol where
- 6 policies can differ vastly in stringency by State leading to disjointed implementation of the regulation
- 7 (Messing and Wright 2006). Therefore, monitoring and surveillance of enforcement such as detailed
- 8 reports, summaries of prosecution of regulation breaches, and corresponding trends of introduction
- 9 incidences are all necessary checks and balances to evaluate the efficacy of the upholding of regulations
- 10 regarding invasive species through enforcement.

11 A4.1.3.19 General Recommendations

- 12 Address funding issues necessary for regional biosecurity. Regardless of the biosecurity strategy
- developed, lack of sufficient, consistent, and properly managed funds will be the weak link in any effort
- 14 implemented, allowing for biological invasions of terrestrial vertebrates to occur in the region.
- Military funding for biosecurity efforts in the region must be continued. Military presence in the region calls for long-term allocation and ongoing management of biosecurity funds, as many risks to biosecurity are associated with the relocation.
- 18 A centralized group should be responsible for creating avenues for funding within the Micronesia
- 19 Region. Regional funding is necessary because many of the risks are interrelated and require efforts that
- 20 cross political boundaries and sustained efforts are required to effectively minimize risk.
- 21 Mandate and enforce regulations for handling cargo, including packing, transport, cargo-staging,
- 22 palletizing, and loading. Funding is required to adequately develop and enforce regulations for
- 23 movement of cargo by military and civilian sources.
- 24 Centralize biosecurity efforts. The National Invasive Species Council was established by Executive Order
- 25 13112 to provide coordination and planning, and facilitate cooperation among the diverse federal
- agencies and to take a more comprehensive approach to invasive species. However, the multiple
- economic, ecological, and human health impacts of invasive species create complex challenges in policy
- formation and governmental coordination (Williams et al. 2007), such that efforts must be centralized in
- 29 order to operate cohesively and effectively. A central group acting as a liaison can bridge gaps between
- 30 formal and informal, and military and civilian communications. A central group would outline the
- 31 current network of the biosecurity communications in the Micronesia Region, identify communication
- 32 gaps, provide information in the appropriate format for public, private, and military sectors, and be a
- 33 representative for media and news releases concerning biosecurity.
- 34 Develop a biosecurity surveillance system for improved data collection, reporting, and information
- 35 sharing network. There is a paucity of available information to fully assess risks associated with the
- 36 unintentional and accidental movement of terrestrial vertebrate species, posing significant risks and
- 37 undermining biosecurity efforts in the Micronesia Region. Sustained surveillance of biosecurity risks to

- 1 lead an adaptive response will decrease the risk due to changing threats and changes in the way cargo
- 2 and people are moved in the future.
- Encourage and participate in action to preserve biodiversity. Include actions taken by joint agency
 collaborations, such as the Micronesia Challenge (Micronesia Challenge 2009).
- 5 Create community funding sources for local programs. Promote "environmental citizenship" (Barry and
 6 Knab 2005) for local training, education, eradication efforts, etc.
- Expand and manage university research efforts and programs. The universities of the region can serve
 as local facilities for methods development, education, and training to enhance biosecurity measures.
- 9 **Comprehensive and continued education is needed**. Educate everyone that can help or positively
- 10 influence the campaign against invasive species. Elements can include disseminating reports and
- 11 newsletters to educators, journalists, lawmakers, and business and community leaders; establishing
- 12 local reporting systems for rapid response teams; developing curricula for the schools; and conducting a
- 13 pre-campaign poll of island residents to gauge levels of awareness regarding species
- 14 introductions/invasions and subsequent impacts (Holt 1997). Include military and military-civilian
- 15 personnel.
- 16 Implement biosecurity measures for detecting myriad terrestrial vertebrate species. Biosecurity
- 17 activities need to account for several species of terrestrial vertebrates in the Micronesia Region, but
- 18 hazards and regulations currently driving biosecurity efforts on Guam are aimed primarily at preventing
- 19 the transport and spread of BTS. Detection methods for various terrestrial vertebrate species would
- 20 involve an increase in awareness, adequate training, and proper equipment for dealing with inceptions
- and the capabilities to report all incidences, including incidental sightings. Such an integrative approach
- also permits assessment of the cumulative effects of terrestrial vertebrate species movement in the
- 23 region.
- 24 Increase the number of USDA-APHIS-WS canine inspection teams at Apra Harbor, at the Commercial
- 25 Port, and at Naval Base Guam. To adequately protect movement of snakes on military and commercial
- 26 boats, the number and capacity of USDA canine inspection teams should be increased in response to
- 27 adequately cover outgoing boats.

28 Create regionally based canine inspection stations for USDA-APHIS-WS canine teams on Guam. Make

- 29 the existing canine housing facility a central inspection headquarters that houses the majority of canine
- teams. Build smaller housing units regionally around the island for one to three canine teams that are
- 31 rotated regularly and randomly; these smaller units would reduce inspection team travel time, save fuel
- 32 costs, and allow for more inspections to occur on island. These sub-stations could also serve as
- 33 community collection points for vertebrate terrestrial species information, and awareness/training
- 34 programs, and also where the public can report observations and bring specimens.

1 Establish a role for USDA-APHIS-WS BTS canine inspection teams in CNMI. USDA-APHIS-WS does not

- 2 have a presence in CNMI for BTS inspections of materials and vessels departing Saipan, Tinian, and Rota.
- 3 Establishing USDA-APHIS-WS canine teams in CNMI can enhance screening abilities performed by CNMI
- 4 Division of Fish and Wildlife canine teams by increasing the number of personnel and canine teams
- 5 available, increasing ability to conduct random inspections, and increasing the number of inspections
- 6 and amount of materials that can be inspected.

Develop a labeling and tracking system for all cargo. Cargo that originates in areas with high BTS
 densities is considered high risk. Implement a barcode-based data collection system and incorporate it
 into a centralized biosecurity system. A barcode-based system will typically be comprised of any or all of

- 10 the following components: barcode scanners, barcode-based mobile computers (including wireless
- 11 scanners, pen/key-based terminals, and vehicle-mount computers), barcode printers, barcode labels
- 12 and ribbons, and barcode data collection software.
- 13 Manage the grounds around ports to reduce populations of target invasive species. Unintentional
- 14 transport of hitchhiking terrestrial vertebrate species may occur in a number of ways. Hitchhiking
- 15 species may be initially attracted to certain physical or chemical conditions, such as rats (*Rattus* spp.)
- 16 nesting in aircraft wheel wells (Vice 2010b), BTS sheltering inside shipping containers or packing material
- 17 (Fritts et al. 1999), and mice (*Mus* spp.) feeding on grain and garbage shipments transported overseas
- 18 (Baker 1994). Use vertebrate-proof staging areas, spot-lighting checks at night, etc.
- 19 **Expand capacity of control methods for BTS**. While progress has been made on many aspects of BTS
- 20 biology and control measures, additional or improvement of methods would facilitate control and
- 21 interdiction procedures, including bait and attractants, large area suppression, additional interdiction
- techniques, and logistics of control measures (Colvin et al. 2005). Sustained funding to refine existing
- 23 strategies and develop new methods would decrease the long term costs of interdiction, improve
- 24 efficacy, and reduce risk.
- 25 Improve detection methods for rodents on vessels and in cargo. NAVMED P-5010-8 is the Naval
- 26 Manual of Preventative Medicine, Chapter 8, Navy Entomology and Pest Control Technology (U.S. Navy
- 27 BMS 2004) and outlines preventive measures for rodent control on ships. This includes proper
- 28 sanitation, pierside inspections, rat guards, illumination and movement restrictions, glue boards, snap
- traps, and limitations on access points to the vessel. The information available on rodent prevention
- 30 measures is more extensive than that of aircraft. Currently, control methods for rodents in cargo consist
- of anti-coagulant bait, snap traps and sticky traps. Most efforts regarding rodent presence on vessels
- 32 and in cargo remain in the control realm, while methods on rodent detection are underdeveloped.

Assign trained, uniformed USFWS personnel to law enforcement at commercial and military ports.

- 34 USFWS personnel can assist in preventing incidences of smuggling, help handle and process confiscated
- animals, provide permits, provide education, assist in the handling and processing of terrestrial
- 36 vertebrates detected by USDA-APHIS-WS inspectors, enforce laws, and be part of Rapid Response Plans
- 37 at the border.

1 A4.2 INTENTIONAL PATHWAYS

2 A4.2.1 Summary

3 There are 10 pathways by which terrestrial vertebrates may be intentionally introduced into the 4 Micronesia Region. These pathways are evaluated for their risks to the region by analyzing for each the 5 component risks of importation, establishment, and hazard (or impact). The pathways of greatest risk to 6 the Micronesia Region are the pet trade, release for aesthetic purposes, and release for food use. The 7 first two of these also present the greatest range of species associated with release, making it difficult to 8 mitigate risk via those pathways using a species-based approach such as reliance on banning a few 9 species. The four pathways of zoo releases, game-hunting, biocontrol, and scientific research present 10 moderate risks of introducing new invasive vertebrates. With the exception of the zoo pathway, each 11 presents only a narrow range of species liable for introduction, but several of these pose high risks of 12 impacts should they become established. The final pathways of fur-ranching, religious release, and 13 bioterrorism present only low probabilities of leading to new vertebrate invasions in the Micronesia 14 Region under current circumstances, although the second of these could increase in importance should the proportion of Buddhists in the region increase in coming years. Several of these species also pose 15 high hazard, but risk will be directly related to propagule pressure (numbers released), which is currently 16 17 small.

- 18 Mitigation of these risks is feasible for many pathways because of the intentional nature of the
- 19 introductions. The most reliable mitigation actions involve expanding regulations of importation and
- 20 ensuring enforcement and public outreach regarding the regulations. Future methods development may
- 21 make it feasible to develop more specific screening models to determine comparative risks on a species-
- 22 by-species basis for a broad array of taxa, but that goal is not yet scientifically available. Until that goal is
- 23 met, banning certain well-known, high-risk invasives from importation into the region is a reasonable
- 24 measure for the avoidance of the potential spread of these invasive species. Supplementation of explicit
- efforts to remove or highly restrict certain pathways (zoological gardens, game hunting, scientific
- research, fur farming) would go some way toward providing the Micronesia Region greater biosecurity
- 27 for the near future.

28 A4.2.2 Introduction

- Vertebrates have been among the most spectacularly destructive groups of alien species transported by
 humans, with many species creating threats to human health and safety, the economy, and ecology in
 the regions where they have been introduced (Greenway 1967; Honegger 1981; Morgan and Woods
 1986; Ebenhard 1988; Case and Bolger 1991; Henderson 1992; Pimentel et al. 2000; Pimentel 2002;
 Blackburn et al. 2004; Pimentel et al. 2005; Jenkins et al. 2007; Kroeger 2007). Progress has been made
- 34 in recent years toward reversing some of these impacts by removing certain alien vertebrates from
- some invaded regions (Bell 2002; Burbridge and Morris 2002; Merton et al. 2002; Tershy et al. 2002;
- 36 Nogales et al. 2004; Campbell and Donlan 2005; Clout and Russell 2006; Howald et al. 2007). In most
- instances, however, perpetual control of widespread or abundant alien vertebrates is required to
- 38 minimize damage to especially important areas or resources. But such eradication and control
- 39 operations are achieved at high cost and can only be successful in limited circumstances, making them

- 1 an unreliable foundation upon which to base a nation's biosecurity future. A much more efficient and
- 2 cost-effective means of managing alien species is to prevent their introduction (Naylor 2000; Touza et al.
- 3 2007). Consequently, prevention of future invasions should form the centerpiece of any region's alien-
- 4 species management program.

5 To date this has been rarely attempted. Australia and New Zealand have taken measures to develop 6 proactive systems to prohibit the introduction of new vertebrate species onto their shores unless they 7 are first evaluated and shown likely to be safe for importation. Most jurisdictions, however, if they 8 prohibit the importation of a species at all, only ban species famous for being pests elsewhere. This 9 approach is of some use for avoiding additional damages from known invasives having high impact, but 10 it is inherently reactive and can only be applied to species already creating damage elsewhere. It cannot 11 identify pests from the large pool of species not yet introduced anywhere or of those introduced 12 elsewhere but not yet having erupted into pest status.

13 In developing a meaningful prevention system for terrestrial vertebrates, assessment of risk must take

14 into account the means of introduction. This is important because different taxa are introduced for

15 different reasons and via different pathways (Kraus 2003). For example, the most important

- 16 introduction pathways for all terrestrial vertebrates are intentional pathways, with mammals being
- 17 introduced mostly for game hunting, food use, and fur farming; birds primarily for the pet trade and for
- 18 game hunting; and reptiles and amphibians mostly for the pet trade, for related aesthetic reasons, and
- 19 for food use (Kraus 2003; 2009). As well, some taxa are moved via more than one pathway. For example,
- 20 the invasive North American bullfrog (*Lithobates catesbeianus*) has been introduced via the pet trade,
- for food use, and for aesthetic reasons, and the Chinese soft-shelled turtle (*Pelodiscus sinensis*) has been
- introduced via the pet trade, for food use, and for religious purposes, with different pathways applying
- in different locations (Kraus 2009). Pathway importance also varies temporally, with some pathways
- 24 increasing in importance through time (e.g., the pet trade since the 1960s) and others generally
- decreasing in importance (e.g., biocontrol since the 1930s). As a result of the taxonomic, temporal, and
 geographic variation among pathways, the proper means of assessing biosecurity risk will vary by
- pathway, location, and time, as will the appropriate means of managing that risk (Kraus 2009).
- Pathway definitions differ depending on which class of pathways is under consideration; intentional are
- 29 pathways based on the motive for importation. As a result, intentional pathway categories are diverse in
- 30 their introduction methods. For example, use of animals as pets may involve purchase via commercial
- 31 pet shops, purchase from websites, or direct smuggling of desired animals; their release may be
- 32 deliberate with the intent to establish new populations, deliberate to remove the burden of unwanted
- animals, or accidental due to poor caging conditions.
- 34 In mitigating risk of intentional introductions, public education can prevent deliberate importation or
- 35 release of new invasive vertebrates and should be included in the arsenal of tools used for invasive-
- 36 species management. However, it is an insufficient tool in itself, so it is also desirable to prohibit the
- 37 intentional import and keeping of high-risk species (Reed 2005), and seek to remove the economic or
- 38 social incentives for some of the intentional pathways. Prevention of dangerous introductions via the

- 1 assorted intentional pathways can be most effectively achieved by means of adopting scientific
- 2 screening systems to evaluate proposed importations for likelihood of invasiveness. This would enable
- 3 quarantine authorities to permit the import of low-risk species, while identifying and excluding high-risk
- 4 species (Kolar and Lodge 2002; Bomford 2003). Yet how these risks can be reliably assessed is still a
- 5 matter for debate, and it is likely that simple generalizations across all taxonomic groups are not feasible
- 6 (Williamson 1999b; Kolar and Lodge 2001; Heger and Trepl 2003; Cassey et al. 2004). But risk
- 7 assessment across a particular taxonomic group (e.g., birds) may be feasible. So, ecologists continue to
- 8 suggest and test a large number of attributes for these different vertebrate groups in search of a set that
- 9 is consistently predictive of establishment success for each group, and risk analysts continue to
- 10 recommend their use in risk-management schemes (Kolar and Lodge 2002; Stohlgren and Schnase 2006;
- 11 Hayes and Barry 2008).
- 12 To that end, a number of studies have sought to identify such attributes for birds (Moulton and Pimm
- 13 1986; Brooke et al. 1995; Duncan 1997; Sol and Lefebvre 2000; Blackburn and Duncan 2001; Cassey
- 14 2001; Duncan et al. 2001; Cassey 2002; Cassey et al. 2004; Allen 2007a; Blackburn and Cassey 2007;
- 15 Blackburn et al. 2009), mammals (Forsyth et al. 2004; Bomford et al. 2006), and reptiles and amphibians
- 16 (Bomford et al. 2009). Different attributes have been found to be important in these various studies,
- depending in large part on the taxon and region investigated. Hayes and Barry (2008) examined 24 of
- 18 these studies, and they found that only three parameters (climate match between native and host
- 19 ranges, successful prior establishment elsewhere, and propagule pressure) consistently predicted
- 20 establishment success across all taxa, although other factors were sometimes important for a particular
- 21 taxon, such as birds. The results of these assorted studies have been used by Bomford (Bomford 2003;
- 22 Bomford et al. 2005; 2006; Bomford 2008; Bomford et al. 2009) to construct simple models for assessing
- 23 the likely invasiveness of vertebrates proposed for introduction to Australia and New Zealand. Some of
- 24 the relevant variables (e.g., prior history of invasion, propagule pressure) are uniform across regions
- 25 because they are taxon specific, but the climate-matching variables need to be adjusted for each
- 26 separate jurisdiction under consideration because climate varies so widely among regions.
- 27 Even with proper application of an effective screening system for intentional introductions, smuggling of
- 28 pest species by uninformed or malicious individuals will continue to be attempted. So, effective
- 29 enforcement of biosecurity laws prohibiting pest importations is also a requisite part of any meaningful
- 30 preventive system for intentionally introduced vertebrates. Developing a screening system without
- 31 some form of enforcement capability is a sterile exercise and will compromise biosecurity.
- 32 In considering the risk of introduction of alien vertebrates into the Micronesia Region via intentional
- pathways, the most sensible approach at present is to identify all relevant motives, consider the most
- hazardous types of animals that are likely to arrive by that motive, and assess the degree of threat
- 35 posed. For some pathways, only a few taxa are able to be transported; for other pathways, many taxa
- 36 may be moved (e.g., zoological garden stocking). This threat will be the product of likelihood of
- 37 introduction, likelihood of establishment, and the hazard posed by the taxa arriving by that pathway.
- Likelihood of introduction will be a function of the volume of material arriving by the pathway, degree to
- 39 which the pathway is inspected or regulated, and degree to which compliance with regulations occurs.

1 Likelihood of establishment can be dependent on many things, but factors scientifically assessed and

- 2 proven useful for birds and mammals include degree of climate match, whether the species is already
- 3 established somewhere else outside its native range, overseas range size, taxonomic order, diet, ability
- 4 to inhabit disturbed habitats, and non-migratory behavior (Bomford 2008). Factors proven useful for
- 5 reptiles and amphibians include degree of climate match, whether the species is already established
- 6 somewhere else outside its native range, and taxonomic family (Bomford and Kraus 2008; Bomford et al.
- 2009). For all terrestrial vertebrate taxa, climate match is best ascertained by using a formal climate matching algorithm, such as CLIMATE (Bomford 2008; Bomford et al. 2009). However, such comparisons
- 8 matching algorithm, such as CLIMATE (Bomford 2008; Bomford et al. 2009). However, such comparisons
 9 rely on quantitative matching between meteorological stations within a species' total range and those in
- 10 the jurisdiction of concern. These comparisons are not easily made for oceanic islands because the
- 11 sampling of meteorological stations in such regions is often too sparse to sample the full range of
- 12 climatic variation, especially that variation due to ascending elevation. So, for this risk assessment,
- 13 climatic suitability of the Micronesia Region for a species was assessed by determining whether that
- 14 species occurred in similar climatic zones or ecoregions elsewhere in the world. A caveat to the
- application of climatic suitability is that it does not account for other parameters or pressures that may
- 16 make the given region unsuitable for reasons other than climate.
- 17 Hazard (or pest status, or invasiveness) posed by a species has been moderately well assessed for birds
- and mammals (Bomford 2008) but has been poorly evaluated for reptiles and amphibians. For both
- birds and mammals, hazard is a function of taxonomic group as well as other factors. Factors that also
- 20 heighten risk of establishment for both taxa (overseas range size, whether it is a pest elsewhere, and
- 21 climate match) also predict invasiveness, as do whether a species is harmful to humans, their property,
- 22 or their domesticated animals, either by direct action or by transmitting disease or parasites. Mammal
- 23 orders that have a demonstrated history of detrimental effects on prey abundance or habitat quality
- 24 (Artiodactyla, Carnivora, Lagomorpha, Marsupialia, Perissodactyla, and Rodentia) and mammal families
- that are prone to causing agricultural damage (Bovidae, Canidae, Cervidae, Leporidae, Muridae, and
- 26 Mustelidae) are of higher hazard, as are those that are strict carnivores, or strict browsers/grazers. Bird
- taxa that cause high agricultural damage (Anatidae, Corvidae, Fringillidae, Ploceidae, Sturnidae, and
- 28 Psittaciformes) or which frequently hybridize with native species (e.g., Anatidae, Cacatuidae,
- 29 Phasianidae) are of higher hazard. Species in both Aves and Mammalia can also be social hazards
- 30 because they invade buildings, have communal nests that create large amounts of waste, or generate
- 31 large amounts of noise. Hazard for reptiles and amphibians is more tentatively assigned, but factors that
- 32 clearly impinge on hazard include risk to human health via envenomation or constriction, noise
- production, whether the species has been a pest elsewhere, or whether it is congeneric with isolated
- native species and thereby increases the risk of hybridization (Kraus 2009). The first of these hazard
- 35 categories for herpetofauna is unambiguously determined, but the last three have received little
- 36 attention, although some species clearly fall into each category.
- 37 Because risk assessment for alien vertebrates is still in the process of development, probabilities of
- introduction, establishment, and hazard are often only qualitatively ranked by category at present. In
- 39 the United States, categories used by USDA and the Environmental Protection Agency are "high",
- 40 "medium", and "low" (Simberloff 2005). In this approach, the total risk is taken to be the lowest-ranked

1 probability across the three categories, an approach that is in accord with a juridical tradition of

- 2 presuming innocence until proven otherwise, but which seems inadequate to stopping additional
- 3 invasions (Simberloff 2005). Thus, e.g., a species having a low probability of introduction, a medium
- 4 probability of establishment, but a high probability of hazard would be assigned a total risk score of
- 5 "low". The Australian government provides a slightly more expanded set of risk ranks, including "low",
- 6 "moderate", "high", and "extreme", and addresses contrasting risks across the categories of
- 7 introduction, establishment, and hazard in a more quantitative and directly comparable fashion. In this
- 8 system, values for each variable contributing to risk, whether for introduction, establishment, or hazard,
- 9 are given numerical values, with assigned values depending on how much the attribute contributes to
- 10 the particular risk. These numerical scores are then summed across all pertinent variables among the
- 11 three stages of invasiveness and the final risk is determined by the overall score, with high scores
- 12 meriting assessments of "extreme" risk, while low totals merit a "low" overall ranking (Bomford 2003;
- Bomford et al. 2006; Bomford 2008). As noted above, as attributes predictive of risk become better
- 14 identified, these quantitative models may be expanded to provide a finer degree of risk assessment than
- 15 can currently be achieved.

16 A4.2.3 Risk Assessment

- 17 Ten pathways potentially contribute to the risk of intentional introduction of vertebrate pests into the
- 18 Micronesia Region, with the first nine being well-documented pathways from around the globe, and the
- 19 last being hypothetical. Different sets of taxa characterize each pathway. Most pathways have a
- 20 relatively small set of taxa of primary concern, but the pet trade and aesthetic pathways move a large
- and open-ended set of species, making assessing specific risks from those pathways more challenging.
- 22 For consideration of risk to the Micronesia Region, a set of representative taxa of greatest likely risk is
- here identified for each pathway, basing this on species known to be involved in these pathways and of
- ecological, economic, or social hazard elsewhere. This allows for quick comparison of relative risk among
- the pathways, points out the potential risks that invasive terrestrial vertebrates can pose to the
- 26 Micronesia Region, and highlights biological and transport issues relevant to developing appropriate
- 27 biosecurity mitigation measures.
- As stated earlier, each pathway can typically involve several different routes of ingress. Specimens may
- 29 be either purchased or carried personally into the jurisdiction in question. Purchases may be through
- 30 commercial local businesses (such as pet shops) or via the Internet (Derraik and Phillips 2010), in which
- case, transportation may be via commercial freight carrier or the mail. Personally carried items may be
- 32 legally brought into the jurisdiction of interest or may be smuggled. In the Pacific islands, smuggling is
- 33 generally very easy because of poor inspection of arriving passengers and baggage for contraband
- 34 animals (see for example Kraus and Cravalho 2001 for Hawai'i). Although there are no data to indicate
- 35 that it is happening, smuggling would be very easy for personnel arriving on military craft. When
- 36 developing biosecurity programs for intentional pathways of introduction it will be important to ensure
- 37 that the public and military are educated about prohibited items, that rigorous inspection of each
- 38 potential route of arrival is provided, and that enforcement of laws is politically and financially
- 39 supported. Otherwise, merely identifying source pathways and noting their hazards are of little benefit.

- 1 For this risk assessment for the Micronesia Region, insufficient information is available to meet the
- 2 detailed, quantitative standards followed by the Australian system (Bomford 2003; Bomford et al. 2006;
- 3 Bomford 2008). However, the USDA approach, which chooses an overall risk score by automatically
- 4 defaulting to the lowest of the three constituent risk scores, is of dubious justification or utility in
- 5 stopping invasions (Simberloff 2005). For the purposes of this risk assessment, the best that can be done
- 6 at present is to assign a risk of "low," "moderate," or "high" to each component of introduction risk
- 7 (importation, establishment, and hazard), similar to the approach adopted by USDA. But then a score is
- 8 assigned to each of these risk levels (low=1, moderate=2, high=3), and the scores summed across the
- 9 three components of risk to achieve a final score, with the overall risk of introduction being "low" if the
- sum score is 3-5, "moderate" if 6-7, and "high" if 8-9. This provides a more balanced means of
- adjudicating overall risk among the three constituent components of introduction risk.
- 12 Historically, the Pacific region, and especially the oceanic islands, have been heavily impacted by
- 13 introductions of alien terrestrial vertebrates. Virtually no island in the region has been immune to them.
- 14 More than 40% of bird introductions around the world have been to Pacific islands (Long 1981; Kraus
- 15 2003), as have large numbers of mammals (Lever 1985; Long 2003) and reptiles and amphibians (Kraus
- 16 2009). Many of these have been deliberate introductions. As a result of this heavy introduction history,
- some of the most heavily impacted jurisdictions (especially New Zealand and Hawai'i) have served as
- 18 cautionary tales for much of the remainder of the Pacific islands and have been at the vanguard of
- 19 research into the impacts and invasion processes on these species. This research, as well as that from
- 20 lower-elevation islands (e.g., Guam, Ogasawara Islands, see Fritts and Rodda, 1998; Kawakami and
- 21 Okochi, 2010), has made clear how susceptible oceanic islands are to introduced alien species generally
- 22 (Fritts and Rodda 1998; Kawakami and Okochi 2010). Thus, even though many areas of the Micronesia
- 23 Region currently lack most of the invasive terrestrial vertebrates that plague other regions, without
- 24 thoughtful assessment of the risks of acquiring these species, protection of those islands from these
- 25 pests is compromised.
- 26 One important component of risk is whether eradication of a species is feasible should it become
- established. It is politically easy to think that prevention of additional invasions can be neglected
- 28 because too many species are involved, and that instead management can be focused on removing the
- 29 worst invasive species that do become established. Invasive species are difficult to eradicate once
- 30 established, and the same holds equally for most vertebrate species. It is true that several species of
- 31 mammals were successfully eradicated from islands with new techniques developed in the past 20 years
- 32 (Nogales et al. 2004; Campbell and Donlan 2005; Howald et al. 2007). However, only a very few species,
- 33 primarily rats, cats, and ungulates, have widely benefited from this attention. There are very few
- 34 instances of successful eradication efforts for amphibians, and none for reptiles (Kraus 2009) or birds,
- 35 although ongoing efforts in Britain against ruddy ducks (*Oxyura jamaicensis*) seem successful (Genovesi
- 36 2005; Henderson 2010). One important reason for these failures is that detection of these species is
- usually sufficiently difficult that not all members of the targeted population are liable to control, a
- 38 precondition for successful eradication operations (Bomford and O'Brien 1995). Another reason is that
- 39 control methods have not been developed for many species beyond those few mammals mentioned
- 40 above (Kraus 2009). Even for the few species that are sometimes feasibly eradicated, costs are almost

always high (Martins et al. 2006; Donlan and Wilcox 2007; Howald et al. 2007), restricting such actions
to only the most damaging invasions. The importance of this is that the impossibility or difficulty of

3 eradication increases the hazard of virtually all species considered below because damage usually

4 continues in perpetuity.

5 **A4.2.3.1** *Pet Trade*

6 This pathway includes all acquisitions of animals for use as pets, whether purchased from commercial 7 pet stores, purchased from Internet dealers, or directly captured and imported by interested individuals. 8 It also involves the deliberate release of animals to establish populations that will then be harvested to 9 sell to the pet trade. Globally, the pet trade is the largest source of introductions for reptiles and 10 amphibians and is one of the two largest pathways for birds, with introductions of those taxa increasing 11 exponentially (Kraus 2003, 2009). But the pathway is a relatively insignificant source for mammal 12 introductions, with a few notable exceptions. For reptiles, amphibians, and birds this pathway has 13 exploded in importance since the 1960s and shows no sign of abating in the near future (Kraus 2003, 14 2009). Furthermore, although the pathway has been of greatest importance in the wealthier countries, 15 there is virtually no part of the world untouched by it (Kraus 2009). The diversity of bird, reptile, and 16 amphibian species spread via this pathway numbers in the hundreds (Jenkins et al. 2007), and the 17 numbers of individuals moved is in the millions (e.g., Beissinger 2001; Franke and Telecky 2001). The 18 most commonly spread mammals via this pathway are cats, dogs, rabbits, and an assortment of rodents,

19 again moved worldwide by the millions.

20 Importation risk via this pathway is high and growing. A large and diverse array of species is available through the pet trade, and there are few restrictions in the Micronesia Region on what is available for 21 22 importation. Pet stores occur in at least Guam, CNMI, and FSM, and even where pet stores are lacking, 23 travelling citizens will often bring animals of interest back with them from overseas trips (e.g., Buden et 24 al. 2001). Occasionally, visitors arriving on private boats or on foreign fishing vessels also bring in pets 25 that escape captivity. Even when import restrictions on some pets do apply, smuggling and release or 26 escape of banned species is sufficiently common that risk remains high. An example of this is from 27 Guam, where ball pythons have recently been confiscated or turned over to officials even though the 28 possession of snakes in the territory is banned (Vice 2010a). Smuggling is probably more frequent than 29 that single example suggests, judging from the experience in culturally similar Hawai'i (Kraus and 30 Cravalho 2001). The magnitude of the pet-trade problem will generally co-vary with population size, 31 meaning that smaller jurisdictions will have fewer problems, but these will not disappear entirely. This is 32 well illustrated by the appearance of turtles brought into Pohnpei for use as pets and maintained there, 33 in at least one instance, by government officials (Buden et al. 2001). The CNMI has three or four active 34 pet stores. IAS which are typical of the pet trade and which are known to have feral populations in the 35 CNMI include the red-eared sliders (Trachemys scripta), orange-cheeked waxbills (Estrilda melpoda), 36 rock doves (Columba livia), and quails (Williams 2010). Importation risk via this pathway will entail the 37 risk of species legally allowed for import for commercial sale or ownership as well as the risk of 38 smuggling, done either by direct personal transport of an animal or by Internet purchase and shipment 39 via postal service or private carrier service (Derraik and Phillips 2010). Experience in Hawai'i has shown

- 1 that smuggling of banned animals is generally easy because of lax inspection standards (Kraus and
- 2 Cravalho 2001). The same will be true for much of the Micronesia Region.

3 Establishment risk via the pet trade is high overall, although there is tremendous variation among 4 species. Quantification of establishment success for reptile and amphibian introductions indicates this 5 pathway to be one with the lowest probability of successful establishment per release. However, 6 because the total number of releases via this pathway is so vast, overall establishment risk is high, and 7 the pathway has contributed the greatest number of herpetofaunal introductions worldwide (Kraus 8 2009). A similar pattern holds for birds (Kraus 2003). Although not explicitly tested, the same pattern 9 may be expected for mammals, although mammals seem to establish more easily than do the other two 10 groups. Many species of birds, reptiles, and amphibians introduced through the pet trade have become 11 established in numerous countries around the globe, including tropical Pacific islands (Long 1981; Kraus 12 2009). Other taxa frequently kept in the pet trade are predicted to pose high establishment risks even 13 though populations have not yet established (Bomford et al. 2005; Reed 2005; Carrete and Tella 2008; 14 Bomford et al. 2009). At least among birds, wild-caught animals appear at greater risk of establishment 15 than do species that have been bred in captivity for many generations, which seem to have lost much of 16 their ability to live in the wild (Carrete and Tella 2008). It is doubtful whether the wild-caught vs. 17 captive-bred distinction in establishment success will hold for reptiles and amphibians because their 18 behavior is probably less environmentally dependent, so few species have been genetically modified in 19 captivity, and, even when they have, there is evidence that mutant forms can survive when released into 20 novel environments (e.g., Pether and Mateo 2007). However, at least one exception exists: wild-caught 21 pythons are at greater risk of release and present a greater risk of impact because behavioral irascibility 22 promotes release by owners and parasite loads present an added risk to native wildlife when released 23 (Reed 2005). The most widely kept mammals (cats, dogs, rabbits, mice, rats) have well-established 24 histories of successful establishment around the globe in a broad diversity of environments, including 25 tropical islands (Lever 1985; Long 2003), and there is no doubt that they can easily establish populations 26 if released in new islands in the Micronesia Region.

- 27 Hazard for species transported via this pathway is just as variable as is establishment risk, and for the
- same reason: the large pool of species travelling via this pathway are diverse in biological attributes,
- 29 providing some species that are highly hazardous invaders and others that are of little concern.
- 30 Especially hazardous among mammals are predatory cats (Lever 1985; Pimentel et al. 2000; Nogales et
- al. 2004; Vázquez-Domínguez et al. 2004; Pimentel et al. 2005; Denny and Dickman 2010; GISD 2010),
- dogs (Lever 1985; van't Woudt 1990; Pimentel et al. 2000; Bergman et al. 2002; Pimentel et al. 2005),
- and grazing rabbits (Lever 1994; Courchamp et al. 2003; Long 2003). Rats and mice are also highly
- invasive across the globe (Atkinson 1978, 1985; Towns et al. 2006; Hilton and Cuthbert 2010), but it is
- 35 uncertain whether domesticated pet varieties survive well upon release. Among the most destructive
- 36 birds imported for pets are mynahs, bulbuls, pigeons, and a wide variety of parrots and finches, which
- damage agriculture, disperse seeds of invasive plants, harass native birds, compete with native birds for
- food and nest sites, and serve as reservoirs or vectors for diseases (Long 1981; van Riper and van Riper
- 39 III 1985; van Riper III et al. 1986; Lever 1987; Meyer and Florence 1996; Pell and Tidemann 1997;
- 40 Pimentel et al. 2000; Loope et al. 2001; Bergman et al. 2002; Bomford and Sinclair 2002; Thibault et al.

1 2002; Blanvillain et al. 2003; Eguchi and Amano 2004; Pimentel et al. 2005; Koopman and Pitt 2007; 2 Bomford 2008; Atkinson and LaPointe 2009; Linnebjerg et al. 2009; Feare 2010; Linnebjerg et al. 2010). 3 Some of these species are known to be actively sold as pets in the Micronesia Region. Hazard from 4 reptiles and amphibians moved via the pet trade is less clear, but is likely to be large in some cases, 5 especially on oceanic islands. In particular, snakes of many species are likely to be of high risk to native 6 wildlife via predation (Kraus and Cravalho 2001; Loope et al. 2001), and venomous snakes and large 7 constrictors, which pose obvious threats to human welfare and have become established on several 8 tropical islands (Martínez-Morales and Cuarón 1999; Ota 1999, 2000; Nishimura 2005; Quick et al. 2005) 9 as well as in the sub-tropical United States (Greene et al. 2007; Snow et al. 2007) are of considerable risk 10 (Fritts et al. 1990; Fritts et al. 1994; Rodda et al. 1997; Nishimura 2005; Reed 2005). But snakes are not 11 the only herpetofaunal threat. Predatory lizards are a potential problem, including monitor lizards 12 (Varanidae) and chameleons (Chameleontidae) (Loope et al. 2001; Campbell 2003; Enge et al. 2004; 13 Holland et al. 2009), due to predation on native wildlife, although large monitors can be a danger to 14 humans as well. North American bullfrogs (Rana catesbeiana) have been introduced into some countries 15 via the pet trade, and these frogs pose a large number of risks to native wildlife, including from 16 predation, competition, and disease vectoring (summarized in Kraus 2009). Perhaps the most frequent 17 impact from established populations of invasive reptiles and amphibians will be from changes in food-18 web dynamics occasioned by the high densities formed by novel predators in tropical island ecosystems. 19 This can serve to either keep populations of other invasive pests unnaturally high by serving as a large 20 food resource, or such species may act as energy sinks, making nutrients unavailable to native species 21 (Fritts and Rodda 1998; Kraus et al. 1999; Moore et al. 2004; Greenlees et al. 2006; Kraus 2009). Many 22 species of small frogs (e.g., Hylidae, Ranidae) and lizards (e.g., Gekkonidae, Scincidae) kept in the pet 23 trade have the potential to induce such effects if released and established in the right environments. A 24 final risk of considerable importance for all taxa is the risk of transmitting disease to humans or native 25 species. Mammals, of course, pose a higher risk of transmitting diseases to humans because of their 26 closer phylogenetic affinity (e.g., Daszak et al. 2000; Karesh and Cook 2005), but birds and reptiles also 27 serve as vectors or reservoirs for human diseases (e.g., Haddock et al. 1990; Haddock and Nocon 1993; 28 Mermin et al. 1997; Reed et al. 2003; Mermin et al. 2004). Spread of diseases to native wildlife is of even 29 higher probability and threatens to reduce global biodiversity, with several spectacular examples 30 emerging in recent years (Daszak et al. 2000, 2001; Fisher and Garner 2007).

31 Total risk via the pet-trade pathway is high in the Micronesia Region. Importation risk for many species 32 is virtually assured by moderate to high public interest, lack of government regulation of the industry, 33 and poor inspection and enforcement capabilities. Also, establishment risk and hazard are high for many 34 of the most popular pet species. This is clearly the riskiest intentional pathway for terrestrial vertebrates 35 in the Micronesia Region and in many other parts of the world. Given the relatively modest scope of the 36 commercial pet trade in the Micronesia Region, the largest risk at present is probably the transport of 37 cats and dogs to islands on which they currently lack feral populations, but a wide diversity of species, 38 both mammalian and non-mammalian, pose a significant risk to the region.

- Risk of importation 3
- 40 Risk of establishment 3

1 • Hazard 3

2

• Total risk 9 HIGH

3 A4.2.3.2 Aesthetic Releases

4 This pathway is very closely related to the pet-trade pathway and involves intentional release of animals 5 to establish populations because the species is considered in some sense desirable by the releaser (this 6 is the "intentional" pathway of Kraus 2009). Examples of this include birds (largely songbirds and some 7 parrots), frogs, or lizards released around a home because they remind the owner of a place they lived 8 previously or because they like the appearance of the species or the calls made by it (e.g., Long 1981; 9 Kraus and Campbell III 2002). Historically, this has been an important, but uncommon, introduction 10 pathway for birds, but a more important pathway for mammals, reptiles, and amphibians (Kraus 2003, 11 2009). Animals introduced via this pathway may be obtained directly from the pet trade for release, but 12 often those introducing the animals collect the species directly from the wild and release them in an 13 extralimital location. One variant of this pathway of particular concern is the desire by some resort 14 hotels to release colorful birds such as ducks and parrots on their grounds to amuse tourists and 15 increase the appearance of these resorts as "exotic." Among other problems created by this practice is 16 the release of mallard ducks (Anas platyrhynchos) in Hawai'i, which hybridize with and threaten the 17 native koloa ducks (Anas wyviliana) (Browne et al. 1993; Engilis Jr. and Pratt 1993; Fowler et al. 2009).

- 18 Importation risk for this pathway will be largely the same as that for the pet trade, with animals
- available in the pet trade or available for personal legal importation typically being those chosen for
- 20 release. However, this pathway also includes animals smuggled into a jurisdiction that bans their
- ownership, as has repeatedly been demonstrated in Hawai'i (Kraus 2002). Given the overlap with the
- 22 pet trade for legal importations (see above) and the additional risk of importation posed by smugglers of
- banned wildlife, importation risk via this pathway is just as high as for the pet-trade pathway.
- 24 Risk of establishment via this pathway is a function of three variables: the number of individuals within a 25 population desiring to establish a new species, the availability of animals for release, and the number of 26 animals released (propagule pressure). For smaller jurisdictions, the first number will generally be low 27 because relatively few people want new species in their environment that they will go through the 28 trouble (sometimes including smuggling) to attempt establishing new populations. Availability of 29 animals in the Micronesia Region varies depending on size of the local commercial pet trade and 30 frequency with which citizens travel overseas and, therefore, have the opportunity to return with 31 animals. Both of these are likely highest for Guam and CNMI because their large military presence leads 32 to high passenger volume and frequent turnover of personnel. Lastly, propagule pressure via this 33 pathway is usually high once a decision has been made to try to establish a species because everyone 34 knows that multiple animals will increase the probability of founding a population. For most countries in 35 the Micronesia Region, it is probably safe to assume that interest in establishing novel species is low. 36 Across the region, availability of animals varies, but may be summed as moderate in Guam and CNMI
- and low in the other countries. But propagule pressure will generally be high. In sum, these three
- 38 variables make establishment risk via this pathway moderate.

1 For the same reasons described above for the pet-trade pathway, hazard of animals released via this

- pathway will be of wide variability, but should generally be considered high because of the large number
 of clearly hazardous species transported. Hence, as for the aesthetic release pathway, overall risk is
- of clearly hazardous species transported. Hence, as for the aesthetic release pathway, overall risk is
 high. Opportunity for release is high, establishment risk is moderate, and impact risks are high. The only
- high. Opportunity for release is high, establishment risk is moderate, and impact risks are high. The only
 uncertainty is the will to release animals for this purpose, and experience around the globe shows that a
- significant (but small) percentage of most human populations are willing to engage in this behavior (see
- data in Long 1981, 2003; Lever 1985, 1987; Kraus 2009). Once that decision is made, animals are
- 8 generally sufficiently available that a determined individual can acquire the needed material.
- 9 Risk of importation 3
- 10 Risk of establishment 2
- Hazard 3
- 12 Total risk 8 HIGH

13 **A4.2.3.3**

.3 Animals for Entertainment

14 Releases by zoological gardens are also closely related to the previous two categories inasmuch as the 15 species displayed (and sometimes released) are chosen for their aesthetic interest. However, species 16 available via this pathway present an even wider array of taxa than those available in the pet-trade or 17 aesthetic pathways. Zoos range from large publicly funded, well-secured institutions to small, private, 18 poorly secured tourist facilities. Most records of release come from the latter end of the spectrum; 19 however, there have clearly been several instances of intentional releases of animals by personnel at 20 larger, public zoos too (Shaw 1946; Long 1981). Releases include those done deliberately as well as 21 escapees from poor caging conditions. Releases via this pathway have not been as well documented as 22 for other pathways, but those involving reptiles and amphibians have recently been summarized (Kraus 23 2009), and some records of bird and mammal releases have also been noted (Long 1981; Washitani 24 2004; Holzapfel et al. 2006; Jansson et al. 2008). But most mammals retained in zoos are larger and 25 dangerous enough to attract immediate recapture efforts, so few records exist of mammals becoming 26 established via this pathway (but see Washitani 2004).

- 27 There are relatively few zoos in the Micronesia Region, with one (previously two) on Guam, one on Rota,
- and one on Saipan (Stanford 2010). A recently captured skunk on Guam likely arrived via this pathway,
- 29 suggesting that, although few zoos exist in the Micronesia Region, the pathway cannot be ignored. Low
- 30 volume of activity via this pathway makes risk of importation rather low, but the rather poor
- 31 maintenance standards evinced by many private zoos make risk of release into the wild rather high. So
- 32 overall, risk of importation and release/escape is moderate.
- 33 Risk of establishment is probably lower than for the pet-trade pathway because most species retained in
- 34 zoos are kept only in small numbers. However, when large colonies of a species are kept, risk of
- 35 establishment will increase. Information on what stocks are currently held in zoos in the Micronesia
- 36 Region is not easily available, so establishment risk is currently uncertain for most jurisdictions.
- However, the zoo on Saipan has multiple individuals of some species (Calindas 2006), including some

Appendix A: APHIS Terrestrial Risk Assessments

- 1 that are invasive elsewhere, so establishment risk will be higher for those. Given this uncertainty,
- 2 establishment risk is here scored as "moderate." Assuming that governments have the interest to
- 3 mandate that zoos retain only one or two individuals of each species, however, establishment risk can
- 4 be kept low.

5 Hazard via this pathway is high. Current regulations on Guam and possible elsewhere are likely not 6 adequate to deal with this pathway effectively (as was demonstrated when the animal facility on Guam 7 closed a few years ago where it appears that the ultimate repository of some of the captive animals 8 from that facility were never ascertained (Pers Comm. Bassler). This high hazard results from all the 9 same reasons given above under discussion of the pet-trade pathway as well as the fact that zoos 10 frequently exhibit a number of species dangerous to humans. As well, some of the species exhibited at 11 the Saipan Zoo (and obtained from a prior zoo on Guam) are known invasives elsewhere. These include 12 parrots, cockatoos, and green iguanas (Calindas 2006).

- 13 Risk of importation 2
- Risk of establishment 2
- 15 Hazard 3
- Total risk 7 **MODERATE**

17 A4.2.3.4 Food Use

Transport of animals for use as food sources has historically been one of the largest pathways for 18 19 mammal introductions but has been an important source of bird, reptile, and amphibian introductions 20 as well (Kraus 2003, 2009). Introductions of domesticated mammals and birds via this pathway were a 21 fundamental characteristic of European colonization efforts around the world (Crosby 1986), but most 22 of these introductions tapered off by the start of the 20th century because virtually worldwide spread of 23 their domesticated mammals had been completed. Prior to that, Polynesians and Micronesians had 24 spread pigs and red jungle fowl widely across the Pacific, and Polynesians also moved iguanas 25 (Brachylophus spp.) regionally (Gibbons 1981). However, there still remain many Pacific islands that lack 26 feral populations of these Eurasian domesticated animals. Introductions of reptiles and amphibians for 27 food use intensified during the 20th century and still continue around the world, with the most well-28 known example being the continued farming and spread of the North American bullfrog (Lithobates 29 catesbeianus) for frog legs. Several of the most notoriously invasive mammals (pigs, goats, sheep, cattle, 30 rabbits), reptiles (Chinese soft-shelled turtles, Pelodiscus sinensis), and amphibians (North American 31 bullfrogs) have been spread via this pathway. Most of the alien vertebrates currently used for food in 32 Micronesia include the usual assortment of ungulates (pigs, cattle, goats, caribou, sheep) and birds 33 (chickens, quail, geese, ducks). Some members of the Asian communities in this region also eat dogs.

- Risk of continued importation via this pathway is high. Most humans view their domesticated mammals
- and chickens as a natural part of their environment and do not think of them as invasive. As a
- 36 consequence, transport and release of domesticated food species onto islands lacking them is typically
- 37 viewed as simply exercising one's right to feed oneself, and the practice continues around the globe.

1 Many of these introductions will involve transport between islands within nations, although others 2 involve importation across national boundaries. Other food introductions are for more directly 3 commercial purposes. North American bullfrogs and other large frog species continue to be touted as an 4 easy way to raise protein in one's backyard either for direct consumption or, more often, for commercial 5 sale. This despite the fact that frog farming is logistically difficult and most farms fail, with leftover 6 animals released or escaping into nearby habitats. Despite decades of evidence that this is a difficult 7 way of making money, agricultural extension agents around the world still promote the practice. As a 8 result, regions naive to the experience of trying to farm frog legs are susceptible to the claims of easy 9 profits and, therefore, to future invasions by these animals. None of the Micronesian Region countries 10 has suffered commercial attempts to farm frogs before and, hence, each may be liable to persuasion 11 that it is worthwhile. This inexperience makes risk of introduction of these species high for the region. In 12 addition, new food species often attend the immigration of new ethnic groups into countries as they 13 bring in preferred food resources from their home regions. For example, birds and turtles were 14 introduced into Hawai'i by Chinese immigrants in the late 1800s/early 1900s for this purpose (Brock 15 1947; McKeown and Webb 1982). CNMI, Guam, and Palau all have significant populations from East 16 Asian countries (56.3%, 32.6%, and 22.6%, respectively) (CIA 2010) and would be most liable to these 17 sorts of introductions, although risk would increase should other countries also allow increased 18 immigration or tourism from these regions.

- 19 Risk of establishment via the food pathway is high. Bird, reptile, and amphibian establishment rates
- have all been quantitatively shown to be very high for this pathway (Kraus 2003, 2009), and the same is
- certainly true for mammals, judging from the widespread distributions of the most popular food species
- 22 (Lever 1985; Long 2003). High establishment rates reflect the persistent, deliberate attempts by humans
- to establish such species, which has led to frequent and widespread releases of large numbers of
- animals, and, consequently, provided the high propagule pressure needed for successful establishment
- 25 (Forsyth et al. 2004; Lockwood et al. 2005; Hayes and Barry 2008). Given this continued motivation,
- 26 there is no reason for establishment risk to decline through time.
- 27 Hazard of species released via this pathway is also very high. The assorted feral ungulates are among the
- 28 most widely distributed and most destructive invasive species globally (Coblentz 1978; Cuddihy 1984;
- 29 Ebenhard 1988; Atkinson 1989; Tunison et al. 1995; Pimentel et al. 2000; Donlan et al. 2002; Pimentel et
- al. 2005; GISD 2010), as is the bullfrog (Kraus 2009). Many other species known to be introduced as food
- 31 sources (e.g., rabbits [*Oryctolagus cuniculus*], banteng [*Bos javanicus*], water buffalo [*Bubalus bubalis*],
- 32 Polynesian rat [*Rattus exulans*], spotted turtledove [*Streptopelia chinensis*], and water frogs [*Rana*
- *ridibunda*]) are also highly invasive in one or more countries (Crook 1973; Atkinson 1978; Long 1981,
- 2003; Lever 1994; Arano et al. 1995; Pagano and Schmeller 1999; Athens et al. 2002; Courchamp et al.
- 2003; Pagano et al. 2003; Vorburger and Reyer 2003; Towns et al. 2006; Hunt 2007). Less frequently
- 36 released species have not been well studied, but, on average, this pathway has generated a tremendous
- 37 amount of ecological and economic damage worldwide. The fact that relatively few vertebrate species
- are moved via this pathway, and that a large percentage of those have figured among the most
- destructive invasive species in the world gives this pathway a very high risk of continued hazard.

- 1 Overall risk via this pathway is high for the Micronesia Region. Component risks of importation,
- 2 establishment, and hazard are all high; social constraints on moving food animals are minimal and,
- 3 hence, regulation and enforcement against such movements are likely to remain low in the Micronesia
- 4 Region, as elsewhere.
- 5 Risk of importation 3
- 6 Risk of establishment 3
- 7 Hazard 3
- 8 Total risk 9 HIGH

9 A4.2.3.5 Game Hunting

10 This pathway is not entirely separate from the previous one inasmuch as game hunting is engaged in 11 both to provide food as well as for recreation, and animals are not actively farmed. However, the 12 species pools in each category are largely non-overlapping because the domesticated animals 13 transported for food use are generally not transported for use as game animals, although feral 14 populations may be secondarily utilized as a game resource. Further, the motivations behind the 15 pathways are not entirely the same, so separate consideration of them is warranted. Game 16 introductions include only mammals and birds; reptiles and amphibians are not transported for this 17 purpose (Kraus 2003, 2009). Globally, this has been the most important pathway for mammals, 18 accounting for 25% of total introductions; it has been the second most important pathway for bird 19 introductions, accounting for 35% of the total (Kraus 2003). For both groups, introduction rates have 20 exploded since the mid-1900s and continue to be high (Kraus 2003).

- 21 Importation risk for mammals in the Micronesia Region would appear to be moderate via this pathway.
- 22 The only mammals currently hunted in the region were introduced centuries ago, although some of
- them continue to be moved to new islands within countries (Long 2003; Vogt and Williams 2004). The
 only birds introduced into the region for this purpose appear to be the black francolin (*Francolinus*)
- *francolinus*) and bluebreasted quail (*Coturnix chinensis*) (Long 1981; Fritts and Rodda 1998; Vogt and
- 26 Williams 2004), introduced in the 1960s. However, large numbers of game birds have been introduced
- elsewhere in the Pacific (Long 1981; Wodzicki and Wright 1984; Moulton et al. 2001), and interest in
- additional releases of game animals has recently been expressed in at least CNMI (Williams 2010), so the
- 29 Micronesia Region may not be immune to this pathway. In recent decades most introductions via this
- 30 pathway have occurred under government auspices, so proper education of authorities about the risks
- of game animals may serve to keep future risk low via this pathway.
- 32 Establishment risk via the game pathway is moderate. Globally, this pathway has had a rather low
- probability of success for birds (35%, Kraus 2003). Although information was insufficient for assessing
- establishment probability for mammals via this pathway, it is probably somewhat higher because many
- of the widely used game mammals are less susceptible to extinction via predation than are the game
- 36 birds. Against this rather low establishment rate must be counted the frequently persistent attempts at
- establishment via this pathway, which have often resulted in ultimate success. This combination of

1 persistence with a low establishment probability per attempt results in an overall moderate risk of

2 establishment. As for probability of importation, risk of establishment largely depends on what local

- 3 governments will tolerate in this regard because so many of these efforts have involved either direct
- 4 government sponsorship or at least governmental acquiescence in importation and release of large
- 5 numbers of animals.

6 Hazard from this pathway is very high for mammals and moderate to high for birds. Many of the 7 ungulates introduced for game purposes (primarily involving a variety of deer [Cervus, Odocoileus], tahr 8 [Hemitragus jemlahicus], and mouflon [Ovis ammon]) have proven very destructive of native ecosystems 9 on Pacific islands and elsewhere (Stone 1985; Conry 1988b; Wardle et al. 2001; Wiles 2005; Hughey and 10 Hickling 2006; GISD 2010). This is both because of direct herbivory on native vegetation as well as 11 trampling of the substrate (e.g., Duncan and Holdaway 1989), both of which lead to loss of vegetation 12 and increased erosion. Galliform game birds may benefit local ecosystems by dispersing seeds of native 13 plants previously dispersed by extinct avifauna (Cole et al. 1995), but they may also threaten native 14 ecosystems by dispersing invasive plant seeds, preying on rare native invertebrates, or serving as 15 reservoirs for parasites or diseases that threaten native species (Lewin and Mahrt 1983; Lewin and 16 Lewin 1984; van Riper and van Riper III 1985; Cole et al. 1995). Mallard ducks are notorious for having 17 hybridized with many other native duck species in North America, Asia, and Australia (Rhymer and 18 Simberloff 1996), and introduced populations have threatened native ducks with introgressive 19 hybridization in Hawai'i (Browne et al. 1993; Engilis Jr. and Pratt 1993; Fowler et al. 2009) and New 20 Zealand (Gillespie 1985; Rhymer et al. 1994). Similar problems would be expected to attend

- 21 establishment of mallards in Palau or Chuuk, FSM, where the native Pacific Black Duck (*Anas*
- 22 *superciliosa*) occurs.
- 23 Overall introduction risk to the Micronesia Region via this pathway is moderate. Recent importation risk
- has been low, and governmental control over this pathway is rather easily established, so with proper
- attention by government authorities, risk of importation can readily be kept low. Similarly,
- establishment risk can be kept low by proper government regulation of the practice, but without this,
- 27 releases for game purposes have often involved large numbers of animals, so establishment risk must be
- 28 considered moderate without explicit governmental policy discouraging this practice. Absent
- 29 governmental attention, risk would increase because of the tendency for some people to move animals
- 30 regardless of broader societal risks. Hazard from many of the most frequently distributed species is high,
- 31 and some of these have already colonized parts of the Micronesia Region.
- 32 Proper education of authorities regarding the risk associated with game animals would undoubtedly
- assist with keeping future risks low to moderate. The hunters should also be educated about the
- 34 impacts of the animals they hunt and how hunting can helps the environment and sustainability of
- 35 natural resources.
- 36 Risk of importation 2
- Risk of establishment 2
- Hazard 3

1 • Total risk 7 **MODERATE**

2 A4.2.3.6 Fur Ranching

- 3 The majority of alien mammals introduced for fur ranching have involved the three species mink
- 4 (Mustela vison), muskrat (Ondatra zibethicus), and nutria or coypu (Myocastor coypus), although a few
- 5 introductions have involved raccoon (*Procyon lotor*), raccoon dog (*Nyctereutes procyonoides*), and
- 6 brush-tailed possum (*Trichosurus vulpecula*) (Lever 1985; Long 2003). Virtually all of these introductions
- 7 have been to temperate areas; none has been to an oceanic island (Lever 1985; Long 2003).
- 8 Risk of importation of species for this purpose in the Micronesia Region is very low. There is no record of
- 9 historical interest in the fur trade in that region, and it is doubtful that the industry could establish in
- 10 that climate with any of the species historically released through the trade.
- 11 Risk of establishment is low for the same reason: it is unlikely that any of the species historically
- 12 released through the trade would survive the climate and habitat, although raccoons might be an
- 13 exception, given their wide habitat tolerance and adaptability.
- 14 Hazard from the species involved in the fur trade is high. Mink depredate native vertebrates in Europe
- and may interfere with metapopulation dynamics, thereby increasing chances of population extinction;
- they also cause some economic damage from their depredations (Telfer et al. 2001; Banks et al. 2004;
- 17 Bonesi and Palazon 2007). Coypu and muskrats depredate crops; undermine human structures; and
- 18 graze vegetation, thereby depressing native plants, altering community structures of plants and
- 19 invertebrates, and sometimes resulting in complete loss of marsh habitat (Danell 1996; Carter and
- Leonard 2002; Nummi et al. 2006; DAISIE 2008; GISD 2010). Raccoons depredate and compete with
- 21 native animals, depredate crops, damage buildings, and potentially spread serious human diseases
- 22 (Ikeda et al. 2004; Hayama et al. 2006). Raccoon dogs depredate and compete with native animals and
- 23 serve as an important vector of rabies and other diseases in Europe (DAISIE 2008). Brush-tailed possums
- 24 browse on native plants, leading to forest dieback, shifts in community structure, and endangerment of
- 25 native flora; they also serve as disease reservoirs for humans and livestock (Veblen and Stewart 1982;
- 26 Norton 1991; Rose et al. 1992; Crump et al. 2001). All of these species are invasive and should not be
- 27 imported to the Micronesia Region.
- Overall risk to Micronesia from the fur trade is low. Although hazard from the species involved is high, probabilities of importation and survival of these species are low in that region.
- 30 Risk of importation 1
- Risk of establishment 1
- Hazard 3
- Total risk 5 LOW

1 A4.2.3.7 Biocontrol

2 Biocontrol introductions are those made for the purpose of providing predatory control of another pest 3 species. Most of these releases have failed to control the pests they were intended to destroy; rather, 4 the biocontrol species have become pests themselves. The classic examples involving vertebrates 5 released for this purpose are cats (Felis catus) and weasels (Mustela erminea, M. nivalis, M. putorius, M. 6 sibirica), widely released around the world for controlling rodents and rabbits damaging to agriculture 7 (Lever 1985; Parkes and Murphy 2003; Denny and Dickman 2010); mongoose (Herpestes edwardsi, H. 8 ichneumon, and H. javanicus), widely released around the world for controlling rats and vipers (Lever 9 1985; Long 2003); and cane toads (Rhinella marina), widely released across the tropics for controlling 10 insect pests of sugarcane (Easteal 1981; Lever 2001). Although these are the classic species typically 11 associated with biocontrol releases, a wide array of bird, frog, lizard, snake, and turtle species has been 12 introduced for these purposes too. For example, at least 19 species of birds and 32 species of reptiles 13 and amphibians have been introduced for biocontrol (Long 1981; Kraus 2009). Early releases of 14 vertebrates for biocontrol often involved official government sponsorship (Thomson 1922; Easteal 1981; 15 Long 1981; 2003), although private action was also common. Nowadays, government release of 16 vertebrates is rare because the damage caused by prior releases is widely known, and, consequently, 17 these actions have lost official favor. However, education about this subject among the general public is 18 less advanced, and private individuals still frequently retain the simplistic notion, largely lacking in 19 factual merit, that animal pests can be controlled simply by introducing a predator. Even so, if a target 20 group with specific behavior changes is identified, this is where effort should begin. As a result, more 21 recent vertebrate introductions for "biocontrol" purposes have tended to be private actions, often done

- for the purpose of providing local control (sometimes restricted to a single building) of pest insects such
- 23 as cockroaches.

24 Because of negative fallout from prior vertebrate introductions and government eschewal of those 25 releases, the global risk of introduction via this pathway has declined dramatically since the 1960s (Long 26 1981; Kraus 2009). Such private actions that still occur often involve either translocation of species easily 27 obtained from nearby source areas or from the pet trade. Hence, importation risk for the biocontrol 28 pathway will be correlated to these two factors. In the Micronesia Region, ready access to foreign 29 faunas for private importation is generally limited, although individuals may be able to translocate 30 invasives already established on nearby islands. The species of greatest concern for movement that way 31 would be cats and some lizards, which are present as pests on some islands in the Micronesia Region but 32 not on all. Control of the pet trade via proper regulation (see above) could limit access to hazardous 33 species via the biocontrol pathway as well. The long flight times to the Micronesia Region from most 34 parts of the world also make obtaining live animals via internet purchase of doubtful reliability. Hence, 35 risk of importation for biocontrol purposes is probably generally low at present (except for animals 36 available in the pet trade) and likely to stay that way for the foreseeable future. One exception to this 37 rule is the ease with which U.S. servicemen can import pet animals from overseas stations by hand-38 carrying them on military aircraft. This route of importation is worsened by the fact that the USFWS and 39 national quarantine services do not typically have inspectors stationed at military bases in the region, so 40 the probability of interception of such imports is remote. This route has led to numerous illegal 41 importations of banned reptiles into Hawai'i (Hawai'i DoA 2010), and some of these species include

Appendix A: APHIS Terrestrial Risk Assessments

- 1 those released elsewhere for control of house pests. Similar activities likely occur on military bases in
- 2 the Micronesia Region and would likely increase with the relocation of military personnel to Guam and
- 3 in CNMI, making this the likeliest source of importations via the biocontrol pathway.

4 Vertebrate biocontrol releases have tended to have high probabilities of successful establishment (Kraus 5 2003; Long 2003; Kraus 2009). This is because these releases were often the result of well-funded 6 programs supported by scientific or agency personnel and often resulted in the coordinated release of 7 many individual animals (Kraus 2009), which is highly correlated with successful establishment across a 8 wide variety of taxa (Lockwood et al. 2005; Hayes and Barry 2008; Bomford et al. 2009). Even when 9 releases were not the result of scientific effort, the widespread release of a preferred species by 10 numerous interested parties often created sufficient numbers of propagules that successful 11 establishment was ensured (Long 2003). As well, even releases by single parties often involve multiple 12 animals because the intent of release is to establish viable populations of the vertebrates, and everyone 13 recognizes that multiple individuals are needed for this purpose. Thus, because propagule pressure is 14 typically high, this pathway presents a very high risk of successful establishment, whether done under

- 15 the auspices of an official governmental or scientific program or enacted solely by private parties. This
- 16 would hold true in the Micronesia Region as elsewhere.

17 Hazard of the species involved in this pathway can be high. Indeed, biocontrol using vertebrates was 18 largely discontinued for precisely this reason, with wide recognition of the ecological and economic 19 impacts from cats (Lever 1985; Pimentel et al. 2000; Nogales et al. 2004; Vázquez-Domínguez et al. 20 2004; Pimentel et al. 2005; Denny and Dickman 2010; GISD 2010), mongooses (Honegger 1981; Case 21 and Bolger 1991; Pimentel et al. 2000; Roy et al. 2002; Yamada and Sugimura 2004; Pimentel et al. 2005; 22 Hays and Conant 2007; GISD 2010), weasels (Thomson 1922; McLennan et al. 1996; Basse et al. 1999; 23 Dowding and Murphy 2001; GISD 2010), and cane toads (Freeland 1994; Williamson 1999a; Crossland 24 2000; Lever 2001; van Dam et al. 2002; Phillips et al. 2003; Boland 2004b, a; Doody et al. 2006a; Doody 25 et al. 2006b; Greenlees et al. 2006; Smith and Phillips 2006; Griffiths and McKay 2007). What are less 26 well studied are the impacts attending the dozens of other species introduced for purported biocontrol 27 purposes. Mynahs (Acridotheres tristis) are well-known pests on tropical islands (Long 1981; Pell and 28 Tidemann 1997; Bergman et al. 2002; Feare 2010), as are several other birds (Long 1981), but most 29 other released biocontrol species remain unstudied. Cats are still widely spread by humans, so islands in 30 the Micronesia Region that currently lack them are susceptible to receiving this pest. The other 31 notorious invaders via the biocontrol pathway are no longer moved intentionally, except perhaps rarely 32 by ignorant private parties. Biocontrol introductions made by private individuals now rely largely on 33 animals available in the pet trade, because most insectivorous vertebrates will easily be viewed as 34 meaningful biocontrol agents by the general public, and because availability within the pet trade 35 fluctuates based on fads and perceived novelty, the pool of vertebrates potentially available for "biocontrol" use is potentially unlimited. This makes precise estimation of hazard for species other than 36 37 those discussed above impossible at this time. However, given the large pool of species potentially 38 available, it is reasonable to assume that they range in hazard risk from low to high. Hence, hazard for 39 future biocontrol introductions can perhaps be best viewed as an average across this gamut and 40 summarized as "moderate."

1 As a safeguard measure any proposed biocontrol releases should follow a standard SOP including

- 2 conducting a risk assessment, environmental impact studies and host specificity testing prior to any
- 3 releases.
- 4 In sum, risk for the Micronesia Region from the biocontrol pathway is low for probability of importation,
- 5 high for probability of establishment, and moderate for probability of impact, providing an overall risk
- 6 via this pathway of "moderate."
- 7 Risk of importation 1
- 8 Risk of establishment 3
- 9 Hazard 2
- 10 Total risk 6 **MODERATE**

11 A4.2.3.8 Scientific Research

12 Vertebrates have frequently been released in association with scientific research enterprises. Releases 13 have been of two main types: 1) intentional or unintentional releases from medical research facilities, 14 and 2) intentional releases to study the ecology or behavior of the released species. The most 15 destructive consequences have arisen from the first of these, which have involved the release primarily 16 of monkeys and frogs. A variety of monkey species has been introduced into tropical and subtropical 17 locations around the globe from medical and/or behavioral research labs (Long 2003). Release of these 18 animals has sometimes been deliberate and sometimes resulted from poor caging. Most releases date 19 from the 1930s through the 1960s (Long 2003), but some are still occurring (Kyes 1993). Monkeys are 20 notoriously difficult to control once wild populations are established, with even decades-long control 21 efforts failing (Evans 1989; Boulton et al. 1996; Breckon 2000). This is a consequence of their 22 intelligence, which makes them elusive, and their ability to utilize a wide variety of food resources, 23 which allows them to attain high population densities in a diversity of environments.

- 24 Frog releases stemming from medical research have largely involved formerly widespread use of
- 25 Xenopus laevis (African clawed frogs) in pregnancy tests, a practice that is now obsolete. However,
- releases of this species from medical research facilities have continued through the 1990s, making it still
- a relevant concern. This species too has proven invasive in many areas of release, spreading quickly and
- widely and creating some ecological damage in at least Chile (Lobos et al. 1999; Lobos and Measey 2002;
- Lobos and Jaksic 2005), France (Grosselet et al. 2005; Eggert and Fouquet 2006), and California (Lafferty
 and Page 1997). Populations of this frog have not generally proven amenable to control although three
- 31 small populations in the eastern United States were eradicated with the assistance of cold weather
- 32 (Tinsley and McCoid 1996).
- 33 Several species of frogs, salamanders, and lizards have been released in the United States, Caribbean
- islands, and Europe with a view of determining what ecological results attended their establishment in
- novel circumstances (Kraus 2009). Most releases for ecological research occurred prior to the 1970s, and

- 1 the practice is largely condemned now. But a few rogue researchers have continued such releases into
- 2 more recent times (Kraus 2009).
- 3 Risk of importation to the Micronesia Region from this pathway appears relatively low. There is only one
- 4 medical school in the area (Pacific Basin University Medical School in FSM). Inasmuch as that institution
- 5 appears to provide only the basics of a medical education, it is unlikely to be involved in research
- 6 involving hazardous vertebrates. Ecological research in the region involving movement of hazardous
- 7 vertebrates also appears non-existent to the present time. Given the growing expansion of awareness of
- 8 the risks posed in the Pacific region by invasive alien species, this seems unlikely to change.
- 9 Furthermore, at least some countries in the region (e.g., Palau) explicitly prohibit the introduction of
- 10 monkeys, which are the species of greatest hazard moving via this pathway.
- 11 Risk of establishment from this pathway is high. Monkeys could easily establish in the Micronesia
- 12 Region, as they have elsewhere in the tropics (Lever 1985; Long 2003), but it is less certain whether the
- 13 African clawed frog could do so. Populations have established on tropical Ascension Island in the Atlantic
- 14 (Tinsley and McCoid 1996), and this frog inhabits tropical regions of Africa, so it is feasible that it is
- 15 capable of colonizing tropical Pacific islands too.
- 16 The hazard of these species ranges from moderate to high. Impacts from monkeys can be severe, with
- 17 them proving especially damaging to birds and plants in island ecosystems (Meier et al. 1989; Breckon
- 18 2000; Cheke and Hume 2008), but also depredating agriculture and serving as potentially serious vectors
- of human diseases (Boulton et al. 1996; Jensen et al. 2004; Engeman et al. 2010). Damage from Xenopus
- 20 has also been observed, with the species resulting in displacement of native amphibians (Lobos et al.
- 21 1999; Lobos and Measey 2002; Grosselet et al. 2005; Lobos and Jaksic 2005; Eggert and Fouquet 2006).
- 22 The Micronesia Region, however, lacks native amphibians, so hazard from this species would be
- 23 correspondingly less; however, broader impacts on freshwater ecosystems from this species remain
- 24 uninvestigated.
- 25 In sum, risk from this pathway appears moderate for the Micronesia Region under current regulatory
- regimes. Such risk could be lowered if importation of monkeys and *Xenopus laevis* were banned and
- 27 such bans enforced.
- Risk of importation 1
- e Risk of establishment 3
- 30 Hazard 3
- 31 Total risk 7 MODERATE

32 A4.2.3.9 Religious Ceremonies

There have been two sources of vertebrate releases for religious purposes. The larger of the two is the common Buddhist and Taoist practice of releasing captive animals as an expression of compassion to

35 improve one's karma (Shiu and Stokes 2008). Typically, these releases occur during religious services

1 once or twice per year, but some traditions involve monthly releases (Shiu and Stokes 2008), and a large 2 percentage of releases may be conducted individually, not in organized groups (Severinghaus and Chi 3 1999). Birds and turtles are the most common terrestrial vertebrates used for release (Severinghaus and Chi 1999; Kraus 2009), but mammals, frogs, and snakes are targeted as well (Agoramoorthy and Hsu 4 5 2005; 2007; Corlett 2010). Many of these released animals are purchased from pet stores, with one 6 study finding one-quarter of all birds stocked in Taipei pet stores slated for this purpose (Severinghaus 7 and Chi 1999). Releases of terrestrial vertebrates via this pathway have been primarily documented 8 from countries or regions with practicing Buddhists comprising a significant portion of the population, 9 such as Cambodia, Hong Kong, Indonesia, Korea, Malaysia, Singapore, Taiwan, Thailand, and Vietnam 10 (Severinghaus and Chi 1999; Kraus 2009; Corlett 2010), but they have occurred in Western countries too 11 (Sherwood 2001; Shiu and Stokes 2008; Gochfeld 2010). Numbers released can be huge, with 0.5-1 12 million birds imported annually into Hong Kong for release (Shiu and Stokes 2008) and 200 million 13 animals being released annually in Taiwan alone (Agoramoorthy and Hsu 2005; 2007), although most of 14 these latter involve native species. In locations where ritual Buddhist release of animals occurs, risk of 15 establishment is high because of the large volume of animals released and the high frequency of release, 16 both of which lead to high propagule pressure. Hazard can also be high, first due to direct competition 17 or hybridization with native species (Severinghaus and Chi 1999), and second via vectoring of diseases to 18 native wildlife or to humans. The latter has been an especial concern with the avian flu virus (Shiu and 19 Stokes 2008).

- 20 The second documented source of religious release has been by members of Christian snake-handling
- cults, who have released alien venomous snakes on occasion (Wilson and Porras 1983). This particular
- form of religious practice is largely limited to small numbers of individuals in the southern United States,
- and, to date, the release of only two alien cobras has been documented in the literature.
- 24 Risk of importation to the Micronesia Region for this purpose appears rather low at this time. The
- 25 Micronesia Region presently contains few Buddhists (NationMaster 2010), although at least one
- 26 Buddhist temple is present in Guam and at least one is present in the CNMI, suggesting the presence of
- a large community there (Williams 2010) that is not captured in the NationMaster database. The
- varieties of Christianity present in the region do not include snake-handling cults. Consequently,
- 29 introduction volume along the religious pathway is likely to remain low through much of this region
- 30 (CNMI may be an exception), and, correspondingly, risk will also remain low. However, risk will not be
- non-existent given that even small numbers of Buddhists can release significant numbers of animals in
 private ceremonies. Should immigration patterns change such that more Buddhists migrate to the
- 33 region, this could become a pathway of greater importance. In that event, alien birds, frogs, and turtles
- of east or southeast Asian origin would be the taxa most liable to introduction and establishment
- 35 because that would be the likely source of immigrating Buddhists and, hence, the easiest source from
- 36 which to obtain animals. Many of those species have already proven successful in colonizing Pacific
- islands (Long 1981; Christy et al. 2007a; Christy et al. 2007c; Kraus 2009).
- Risk of establishment is probably low for most species so long as propagule pressure is low. This will be a reflection of release effort, which will, in turn, reflect the size of the Buddhist population in the region,

- 1 which currently is low. However, should release effort focus on one or a few species readily available in
- 2 the pet trade, establishment risk would increase because of the greater propagule pressure per species.
- 3 Hazard for released species probably ranges from low to moderate. Most species bought for release are
- 4 probably relatively inexpensive, which rules out rampant release of some species (like many parrots)
- 5 that create much damage but are of greater monetary value. Some released birds (e.g., finches, bulbuls)
- 6 may have higher hazard because of their depredations on agriculture, ability to spread weed seeds, and
- 7 ability to transmit disease (Long 1981; van Riper and van Riper III 1985; van Riper III et al. 1986; Lever
- 8 1987; Pell and Tidemann 1997; Pimentel et al. 2000; Loope et al. 2001; Bergman et al. 2002; Bomford
- 9 and Sinclair 2002; Thibault et al. 2002; Blanvillain et al. 2003; Eguchi and Amano 2004; Pimentel et al.
- 10 2005; Koopman and Pitt 2007; Bomford 2008; Atkinson and LaPointe 2009;, Linnebjerg et al. 2009;
- 11 Linnebjerg et al. 2010). Most reptiles and amphibians associated so far with this pathway have relatively
- 12 limited impacts, or their impacts have not been investigated (Kraus 2009).
- In summary, risk from this pathway is low for the Micronesia Region at present, although this could
 change if larger numbers of Buddhists were to immigrate to the region.
- Risk of importation 1
- Risk of establishment 1
- 17 Hazard 2
- Total risk 4 LOW

19 A4.2.3.10 Bioterrorism

20 Most vertebrates that are directly dangerous to humans are generally large and often rare. The use of 21 vertebrate species for bioterrorism would be unlikely because of the number of animals required to 22 produce the desired response. One possible exception would be that a large number of a common 23 venomous snake could potentially be introduced for such a purpose, but the numbers required for 24 importation for the task (hundreds to thousands would have to be released for the public to notice them 25 in anything approximating real time) could likely not easily be overlooked by even a modestly 26 functioning border-security system. Hence, volume of animals introduced for such purposes appears 27 low, and degree of inspection and corresponding regulations are likely sufficient to deter massive 28 importation of such animals. Establishment risk could be moderate to high for some venomous snake 29 species, and risk to humans would be high by definition. In sum, because of low probability of 30 importation and low probability of establishment, the risk of vertebrates being introduced for this 31 purpose seems low. 32 Risk of importation 1 ٠ 33 Risk of establishment 1 •

- Hazard 3
- Total risk 5 LOW

1 A4.2.3.11 Discussion and Conclusions

- 2 A large diversity of terrestrial vertebrates potentially threatens the human health and safety, economy,
- 3 and ecology of the five Micronesian Region jurisdictions under consideration in this risk assessment.
- 4 Risks come from 10 potential intentional pathways, with 3 (pet-trade, aesthetic, and food pathways)
- 5 posing a high overall risk of introduction, 4 (zoos, game-hunting, biocontrol, and scientific research
- 6 pathways) posing a moderate overall risk, and 3 (fur-ranching, religious, and bioterrorism pathways)
- 7 posing a low overall risk. In each case, overall risk is a compound of risk of importation and release, risk
- 8 of establishment, and risk of impact or hazard.
- 9 Risk at this time is rather broadly painted by pathway in order to allow government leaders in the region
- 10 to decide how best to direct resources in protecting their islands from further invasions of terrestrial
- vertebrates. Except for species that have proven damaging elsewhere in tropical regions, it is difficult at
- 12 this time to predict exact risk for each species on a case-by-case basis without a far more detailed
- examination of each species of concern. This is feasible for some taxa (Bomford 2003; Bomford et al.
- 14 2005; 2006; Bomford 2008; Bomford et al. 2009), with many mammal species and some bird species
- 15 most amenable to this more detailed approach (Bomford 2008). But there are few comparable variables
- 16 yet available for determining risk of reptiles and amphibians (Bomford and Kraus 2008; Bomford et al.
- 17 2009), and for many species in all taxa there are limitations in available biological knowledge that will
- 18 hinder or prevent detailed species-by-species assessments. Lastly, not all of the world's tens of
- 19 thousands of species amenable to human movement can feasibly be evaluated in politically meaningful
- 20 time-frames. Hence, at this time, analysis of the important pathways of ingress provides the best guide
- 21 for determining risk of additional introductions of terrestrial vertebrates to Micronesia.
- 22 Risks of introducing additional invasive vertebrates will expand with increasing population and
- 23 increasing transport activities in the region, most notably with the relocation of additional military
- forces on Guam and in the CNMI. This is for the simple fact that numbers of alien introductions track
- 25 both increase in population density and growth in trade (Levine and D'Antonio 2003; Costello et al.
- 26 2007; Westphal et al. 2008; Pyšek et al. 2010). So, with more people living in the Micronesia Region and
- transiting in and out of the area, intentional movement of desirable animals can be expected to
- increase. This increased risk may well be significant, at least for the pathways involving pets, aesthetic
- release, and the zoo trade, which will serve to better entertain the larger population.
- 30 Species invasions are not an ineluctable force of nature but simply reflect values and actions of humans.
- Hence, there is much that can be done to mitigate a predicted rise in risk of future introductions. For
- 32 intentional pathways of introduction, such as those considered here, governmental efforts to restrict
- the availability of the most serious invaders can considerably mitigate such risk. That already occurs to
- 34 some extent in the Micronesia Region. For example, Palau, CNMI, and Guam prohibit the importation
- 35 and ownership of several highly invasive vertebrates, such as snakes, parrots, mink, mongoose, and
- 36 bulbuls. Such limited lists are a good beginning to preventing some future invasions, but they are
- 37 inherently reactive (to known invasives) and, hence, limited in preventing further disasters. For
- pathways moving only a few hazardous species (e.g., fur ranching, medical research), banning trade in
- 39 those species could provide an effective degree of protection from the risk attendant upon those

- 1 pathways. For pathways that move a greater diversity of species (e.g., pet trade and the other pathways
- 2 largely dependent on it), simply banning a few species will provide insufficient protection, and broader
- 3 regulation of the pathways themselves will be required. A more useful approach would be to allow for
- 4 importation of only species known to be non-hazardous in the region, a so-called White List approach
- 5 that has been adopted elsewhere in the Pacific Region. But application of this approach to a wide variety
- 6 of vertebrates is currently hindered by insufficient biological information for most species that make
- 7 prediction of invasiveness reliable. Hence, the former (so-called Black List) approach is a feasible
- 8 beginning while better predictive models of vertebrate invasiveness are developed (Pyšek et al. 2010).
- 9 But additional measures may be taken to better protect the Micronesia Region from these invasions as
- 10 well. These are enumerated in the following section.

11 A4.3 ACKNOWLEDGMENTS

- 12 We gratefully acknowledge the individuals listed below for their assistance during this project.
- 13 Daniel Vice and Kathy Fagerstone, USDA-APHIS-WS
- 14 Earl Campbell, George Phocas, and Domingo Cravalho, U.S. Fish and Wildlife Service

15

1 A5 WILDLIFE DISEASES⁷

2 SUMMARY

3 The importation of animals and/or animal products involves an element of disease risk to the country 4 that is importing the animal or their parts (OIE 2009d). For obvious reasons, this is the case whether 5 animals are intentionally or unintentionally imported into the country in question. For example, 6 monkeypox virus was unintentionally brought into the United States in 2003 from wild African mammals 7 through the legal pet trade (Guarner et al. 2004). In addition, a shipment including 101 Silver-eared 8 Mesia (Leiothrix argentauris) from Taiwan arrived at London's Heathrow Airport; subsequent laboratory 9 analyses found Asian-strain H5N1 AIV in 13.5% of specimens tested. From these few examples, it is 10 obvious that a wildlife disease introduction could occur almost anywhere in the world. Therefore, the objective of this document is to assess, given the data available, the risk of introduction of select 11 12 wildlife-associated pathogens (where the pathogen has been found in wildlife in some region of the 13 world), their hosts, and vectors during the DoD build-up in the Micronesia Region.

14 This document outlines potential disease threats in the Micronesia Region from wildlife-associated

15 pathogens (Table A5-1). Ten primary pathogens associated with expected trade partners in the Pacific

16 Rim were assessed using a qualitative risk assessment tool developed by Morgan et al. (2009) for

17 emerging public health diseases in the United Kingdom. The tool was adapted to consider disease

18 threats to humans, livestock, and endemic wildlife in the Micronesia Region. The 10 pathogens

19 considered were hantaviruses, rabies virus, WNV, JEV, highly pathogenic AIVs, Plasmodium species

20 (avian malaria), henipaviruses (Hendra virus and Nipah virus), NDV, Yersinia pestis (plague), and TBEV.

21 The risk tool was divided into two parts such that we separately assigned a risk category (minimal, low,

22 moderate, high) to the probability that a pathogen would be introduced into the Micronesia Region

23 (Probability of Infection) and a risk category (minimal, low, moderate, high, very high) to the likely

24 impact of a pathogen if it were introduced (Impact of Infection). Risk assignments ranged from minimal

to very high for the various pathogens, depending whether probability or impact of infection wasexamined.

27 This document is not intended to provide data on all potential pathogens that could be imported into

the Micronesia Region. Rather, it is intended to be a tool that focuses on select potentially important

- pathogens as assessed by the authors at the time of writing. Many aspects of the pathogen(s) in
- question, as well as the ecology of the wildlife associated with these pathogens, were evaluated for
- 31 inclusion in this list. However, this document should be revised as more data become available, when
- new pathogens emerge in strategic locations, and when major changes in the Micronesia Region might

⁷ This section was prepared by APHIS-WS, National Wildlife Research Center, Ecology of Emerging Viral & Bacterial Diseases in Wildlife Project, 4101 Laporte Avenue, Fort Collins, Colorado 80521-2154. Suggested citation for this section: Wildlife Services, National Wildlife Research Center, Ecology of Emerging Viral & Bacterial Diseases in Wildlife Project. 2010. Wildlife diseases. In Terrestrial plant and animal health risks associated with the U.S. military relocation in the Micronesian Region. United States Department of Agriculture, Animal and Plant Health Inspection Service. Washington, D.C.

1 affect the underlying assumptions of this risk assessment. As such, adaptive management is key to

2 reduce this risk associated with the introduction of wildlife-associated pathogens to this region.

3 A5.1 INTRODUCTION

4 A5.1.1 Threat of Wildlife-Associated Diseases

5 Of the 1,415 infectious organisms (pathogens) known to cause disease in humans, the majority (61%)

6 are zoonotic, i.e., transmissible between humans and animals (Taylor et al. 2001; Jones et al. 2008), and

7 zoonotic pathogens are twice as likely to be associated with diseases that have recently emerged in

8

9

Box A5-1 – Near introduction of avian10influenza Asian-strain H5N1 virus into11England.12

Although Asian-strain H5N1 already13occurred in England at the time of this14story, it serves as an example of how a15disease of consequence can be16introduced through the legitimate16wildlife trade, much less the illegal17trade.18

19 On 27 September 2005, a shipment including 101 Silver-eared Mesia 20 (Leiothrix argentauris; pictured below) from Taiwan arrived at London's 21 Heathrow Airport and were 22 subsequently transferred about 80 23 miles to the quarantine facilities in Essex, England where they were held 24 (NEEG 2005). Four of the birds were 25 dead on arrival and 10 more died shortly thereafter but none were tested 27 for pathogens. Between 7 and 14 October 38 more died and were placed 28 in cold storage. Subsequent laboratory 29 analyses of 37 of these specimens 30 found highly pathogenic Asian-strain 31 H5N1 avian influenza virus in five (13.5%) of them. This strain of A/H5N1 32 was most closely genetically related to 33 one found in wild ducks in China. 34



humans (Taylor et al. 2001). In addition, the incidence of emerging infectious diseases has increased dramatically since 1940, and most of this increase has occurred in tropical regions (Jones et al. 2008). These recent incidents of emerging infectious diseases have been caused by 1) newly evolved strains of pathogens, such as drug-resistant strains of bacteria and the Asian-strain H5N1 AIV, 2) pathogens that have recently entered populations for the first time, such as a coronavirus causing SARS in humans and Nipah virus in domestic swine, and 3) pathogens that have been present historically but have recently increased in incidence, such as *Borrelia burgdorferi* causing Lyme disease in humans (Wolfe et al. 2007; Jones et al. 2008).

Wildlife plays a critical role in both the emergence of new pathogens in livestock and humans and the increased incidence of emerging diseases. Here, we define wildlife as non-domestic vertebrate species that can be either invasive (e.g., Norway rat, house mouse, etc.) or native and we focus on key pathogens that are associated with wildlife and have the potential to cause disease in humans, domestic animals, or native wildlife. Of the recent increases in incidence of emerging infectious diseases in humans, 71.8% were caused by pathogens originating in wildlife (Jones et al. 2008). In addition, there is an inextricable linkage among pathogens affecting wildlife, domestic animals, and humans, with these pathogens often originating in wildlife and subsequently moving to domestic animal hosts and then to humans (Wolfe et al. 2007). For example, Nipah virus recently moved from its wildlife host (fruit bats) to domestic swine where it caused disease and mortality in both swine and local agricultural workers (Epstein et al. 2006).

1 In this assessment, we examined the risk of wildlife-associated diseases relative to three primary

- categories of concern for pathogens transmitted from wildlife either directly or indirectly (i.e., through
 intermediate hosts):
- Human health–a public health threat because they cause morbidity and mortality in humans.
- Agricultural health–causing morbidity and mortality in livestock (including poultry)
- Wildlife conservation-threaten population viability of native wildlife species, especially those
 that are currently considered threatened and endangered.

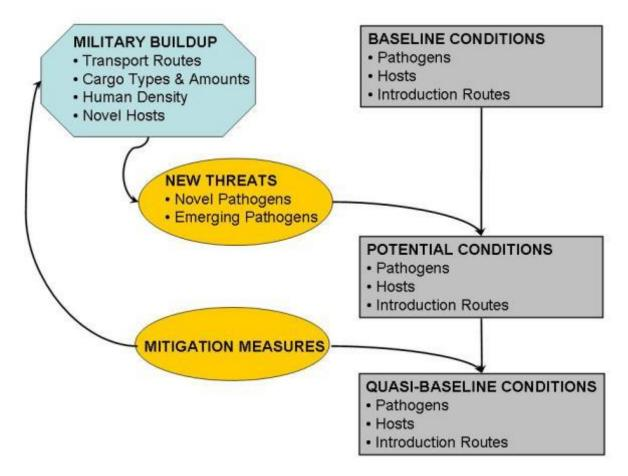
8 In developing this assessment, we considered human disease only from a wildlife perspective (i.e., only 9 those zoonotic diseases affecting humans that were associated with wildlife). There are a number of 10 transmission routes by which wildlife-associated pathogens can be introduced into the Micronesia 11 Region, including infected stowaway hosts (e.g., rodents, bats, etc.) on ships and aircraft, intentional and 12 unintentional introductions of infected host and reservoir species, natural invasions by infected wildlife, 13 and infected human travelers. These mechanisms and their pathways are described in more detail 14 elsewhere in this document. In general, the role of wildlife and domestic animal movement in pathogen 15 transmission has been well understood, with controls and legislation implemented to prevent such 16 spread (Fèvre et al. 2006). Despite preventive and mitigation measures, disease outbreaks regularly 17 occur because of legal and illegal movement of infected animals (Fèvre et al. 2006). International trade 18 in both wildlife and livestock contribute to this problem; trade in livestock is discussed in more detail in 19 Section A6, Livestock and Poultry Diseases. The global trade in wildlife involves billions of dollars and 20 hundreds of millions of animals (Rosen and Smith 2010), with much of this trade being illegal. One 21 example of how wildlife-associated pathogens can enter a country or region is described in Box A5-1. 22 However, there are a number of requisite conditions before a novel or re-emerging pathogen can 23 become established in an area and affect one or more of the categories of concern (human health, 24 agricultural health, and wildlife conservation) (Wobeser 2006): 25 Pathogen longevity and survival-how long the pathogen can remain infectious in the host and outside of the host under different environmental conditions. 26 27 Environmental conditions—the optimal conditions outside of hosts under which the pathogen 28 can persist and remain infectious. 29 Pathogen infectivity-how infectious the pathogen is and at what doses. 30 • Host presence–whether the natural host species is present. Vector presence-for vector-borne diseases, whether a competent vector is present. 31

- Host density–whether the host is of sufficient density to spread and maintain long-term
 pathogen persistence.
- Contact rates-how often hosts and/or vectors contact each other to spread and maintain the
 pathogen and whether pathogens are transmitted between hosts by direct, air-borne and/or
 vector-borne transmission.

- 1 Because of these requisite conditions, it is often very difficult for most pathogens to become established
- 2 in a new environment. In most cases, there needs to be a "perfect storm" of events where all the
- 3 requisite conditions fall into place. For example, for WNV to become established on Guam from an
- 4 infected human arriving there, the human needs to be viremic at a minimum threshold, the requisite
- 5 mosquito vectors need to be present, the human individual needs to be bitten by an appropriate
- 6 mosquito vector, and the mosquito needs to feed upon and pass on the virus to a suitable host, which in
- 7 turn needs to be fed upon by a mosquito while the host is infectious and the virus passed on to another
- 8 suitable host. While seemingly implausible, this is one hypothesis as to how WNV was first introduced
- 9 into North America in 1999.
- 10 Not only are currently recognized diseases moving into new environments and regions around the
- 11 globe, but novel diseases have emerged in the past two decades that include interactions among
- 12 wildlife, domestic animals, and humans (Daszak et al. 2000; Cleaveland et al. 2001; Dobson and
- 13 Fourfopoulos 2001; Jones et al. 2008). In particular, the number of emerging infectious disease events for
- 14 humans has increased significantly since the 1940s. These events have increasingly been zoonotic with
- 15 wildlife as the primary origin, and the increases in emerging infectious disease events stemming from
- 16 wildlife have been significantly associated with human population density and wildlife host richness
- 17 (Jones et al. 2008), although in recent years more surveillance efforts and improved technology may
- 18 have also contributed to increased detection of emerging infectious diseases.
- 19 Here, our primary objective was to identify and qualitatively evaluate risk of introduction or re-
- 20 introduction of wildlife-related pathogens causing disease in humans, livestock, and native terrestrial
- vertebrate fauna to the Micronesia Region as a result of the proposed U.S. military relocation in that
- 22 region. Specifically, given the available data, we attempted to:
- Identify the risk of introduction of wildlife-associated pathogens causing disease in humans,
 agriculture, and native wildlife from wild and feral animals to the Micronesia Region as a result
 of the military relocation.
- Assess occurrence of pathogen and host introduction (given the probability of species
 introduction) through field sampling in the Micronesia Region.
- Assess pathogen introduction from a variety of potential pathways using risk assessment.
- Recommend mitigation measures based on risk assessment modeling.
- In order to accomplish these objectives, we used the following general strategy (Figure A5-1):
- Identified the baseline conditions in the Micronesia Region with respect to existing pathogens,
 hosts, and routes of introduction using existing information,
- Identified how the military build-up may add and/or modify those baseline conditions,
- Identified how the changes from the military build-up could provide opportunities for new
 threats from historically occurring pathogens that have not yet been introduced into the Region,
 recently emerged pathogens that are not yet found in the Region, or re-emerging pathogens

- (pathogens that have been found in the Region, but have been eradicated, yet have the
 potential to be re-introduced) and how this will affect baseline conditions, and
- Developed mitigation measures targeted at eliminating and/or minimizing threats, such that
 baseline conditions are closely maintained.

5 Figure A5-1: General Strategy Used For Identifying and Mitigating Threats of Introduction of 6 Wildlife-Associated Pathogens to the Micronesia Region



7

8

- 9 We collected data pertaining to relevant disease agents and pathways associated with wildlife. A focus
- 10 was made on wildlife-associated diseases not currently found in the Micronesia Region that either are of
- 11 high consequence or have a reasonable probability of introduction. Literature reviews were conducted
- 12 for relevant pathogens using multiple databases. Data sources included published literature,
- 13 government reports, and, in some instances, articles in the popular media (e.g., if they were the only
- source available). In addition, multiple interviews and/or site visits were conducted in Guam, Saipan,
- 15 Tinian, and Palau to obtain additional information pertaining to wildlife and wildlife diseases. The
- 16 interviews were conducted with government officials, nongovernmental organizations, and/or citizens
- 17 of the islands.

- 1 The purpose of this risk analysis was to assess the increased risk of introduction of wildlife-associated
- 2 diseases that the proposed military relocation could introduce into Guam and the rest of the Micronesia
- 3 Region. The objective was to identify likely pathways of introduction of relevant wildlife-associated
- 4 diseases directly and indirectly associated with the military relocation on Guam, assess the potential
- 5 impacts of these pathogens if they are introduced, and recommend procedures for risk reduction. In
- 6 developing this risk assessment, we focused on wildlife-associated diseases in the Pacific Rim (Asia,
- 7 Australia, and North America), and wildlife-associated diseases and their potential hosts that could have
- 8 significant morbidity and mortality in humans, livestock, and native wildlife. We did not consider
- 9 wildlife-associated diseases already widespread throughout the Micronesia Region.
- 10 In addition, the scope of this risk assessment is limited to relevant pathogens of terrestrial vertebrate
- 11 wildlife species (primarily birds and mammals) that could be associated with the military relocation in
- 12 Guam (e.g., increased building materials and other commodities, temporary construction workers,
- 13 military activity, etc.). Because the bulk of the DoD relocation is associated with Guam, it is our primary
- 14 focus. However, several other islands in the Micronesia Region were considered in the risk assessment,
- 15 with an additional emphasis on CNMI and Palau.
- 16 It is beyond the scope of this risk assessment to determine an overall risk on Guam for the introduction
- 17 of all wildlife-associated disease agents. As such, a focus was made on potentially high-consequence
- 18 pathogens not known from the Micronesia Region that could be introduced during multiple phases of
- 19 the military relocation. In addition, wildlife-associated diseases from regions from which trade is likely to
- 20 the Micronesia Region (e.g., Asia and the United States) are a focus of this risk assessment. Overall, we
- focused on wildlife-associated pathogens which could affect the health of humans, livestock, or native
- 22 wildlife.

23 A5.1.2 Current Situation

24 A5.1.2.1 Pathways of Introduction and Spread

25 **A5.1.2.1.1** *People*

Humans can become infected with zoonotic pathogens and act as direct introduction pathways by
moving disease agents to novel locations. People also contribute to the spread of zoonotic pathogens by
1) acting as amplifying hosts for some pathogens, 2) interacting with livestock (increasing the probability

- of transmission to livestock from infected humans or transmission to humans from infected livestock),
- 30 or 3) interacting with wildlife (increasing the probability of transmission to wildlife from infected
- 31 humans or transmission to humans from infected wildlife).

32 **A5.1.2.1.2** Shipping

33 *Military*

- 34 Maritime vessels can harbor rodent populations that are host competent for a variety of wildlife
- pathogens. The DoD has many established procedures to conduct rodent control on ships (U.S. Army etal. 1992).

- 1 Recently, a DoD memorandum directed Navy medical personnel with authority to inspect and issue ship
- 2 sanitation certificates (ship sanitation control exemption certificate and ship sanitation control
- 3 certificate) for Navy, Army, Military Sealift Command, Coast Guard, and National Oceanic and
- 4 Atmospheric Administration vessels (U.S. Navy 2010b). The certificate, issued in accordance with Article
- 5 39 of the International Health Regulations 2005, has a section for observed rodent infestations and is
- 6 valid for 6 months (U.S. Navy 2010c). Data pertaining to military seaports is included in Section A2.2.3.

7 Commercial

- 8 Commercial maritime vessels can harbor rodent populations that may be infected with zoonotic disease
- 9 agents and can therefore cause the introduction of wildlife pathogens to novel areas or spread
- 10 pathogens between mooring locations. Data pertaining to commercial shipping is summarized in Section
- 11 A2.2.
- 12 Maritime vessel route durations are discussed in Section A2.2.1. Route times are important factors
- 13 determining the likelihood of pathogen movement via ships because short-lived pathogens can "burn
- out" prior to a ship arriving at its next destination. Thus, pathogens associated with long-term
- 15 persistence are more likely to move via ships. On the other hand, if a large host or vector population is
- 16 on a vessel, shorter-lived pathogen infections can be maintained until a ship arrives at its next
- 17 destination.
- 18 Maritime vessels are important contributors to the introduction and spread of wildlife pathogens and
- 19 their vectors. Historic outbreaks of plague, cholera, and yellow fever have resulted from unintentional
- 20 movement of pathogens via hosts or their vectors on ships (Tatem et al. 2006a; Tatem et al. 2006b).
- 21 More than 100 disease outbreaks since 1970 have been associated with ships (WHO 2002) and rats on
- ships are considered to be responsible for the current global distribution of plague (Gubler 1998).
- 23 Rodent importation through international transport can cause serious problems. For example, an
- inspection in China found 266 rats arriving in a single ship, while a survey of ships arriving from 1990 to
- 25 1998 indicated that 270 of 1,093 ships arrived with rodents aboard (Song et al. 2003). In addition,
- 26 aircraft, trains, and cargo containers arriving in China have been found to have rodent problems (Song et
- al. 2003). Very low percentages of international vessels inspected entering New Zealand and Australia
- had rats or rat sign during the 2006-2007 financial year (Russell et al. 2007). During 1981 to 1986, a
- 29 study was conducted to assess the prevalence of antibodies reactive with Hantaan virus among *Rattus*
- 30 *norvegicus* and *Rattus rattus* sera collected in the harbor area and anchored vessels of Port Shimizu,
- Japan (Suzuki et al. 1988). Seropositive rates were 12.8% (49/384) and 4.7% (3/64) of sera collected in
- the harbor area and 20% (1/5) and 4.8% (2/42) of sera collected from anchored ships from R. norvegicus
- 33 and *R. rattus*, respectively (Suzuki et al. 1988).

34 Methods

- 35 Maritime cargo shipping containers may harbor rodent species or bat species infected with wildlife
- 36 pathogens either inside the container or on the outside of the container. Infected vectors such as

mosquitoes and ticks may also be present in shipping containers. In general, standard 20- and 40 foot
 metal containers are used in association with maritime vessels.

3 A5.1.2.1.3 Air

4 Military

5 Aircraft can harbor infected rodent species, bat species, or arthropod vectors such as ticks and 6 mosquitoes infected with wildlife pathogens. Host species may be found in cargo areas or on the outside 7 of aircraft such as in wheel wells. Air Force joint instruction 48–104, the Quarantine Regulations of the 8 Armed Forces (DoD 1992), incorporate regulations to mitigate the risk for introduction and 9 dissemination of arthropod vectors by movement of vessels, aircraft, and other transport of the Armed 10 Forces arriving at or leaving installations in the United States and foreign countries, ports, or other 11 facilities where arthropod vector-borne diseases are known to exist. The information on the materials 12 and procedures for disinsectation can be found in the Military Entomology Operational Handbook 13 (NAVFAC M0-310; Army TM 5-632; Air Force AFM 91-16) (U.S. Navy 1972; USAPHC 2010). The DoD 14 outlines recommendations in their DoD customs and border clearance policies and procedures (DoD 15 2001).

16 Commercial

17 Commercial aircraft can harbor infected avian, mammalian, or arthropod species in cargo areas or on

- 18 the outside of the aircraft. In particular, mosquitoes and their larvae are commonly transported via
- aircraft. In 1961, the U.S. Public Health Service published a comprehensive survey of insects found in
- 20 aircraft over a thirteen year period. Among the more than 20,000 insects were 92 species of mosquito,
- 21 51 of which were not known to be present in the continental United States, Hawai'i, or Puerto Rico.
- 22 Since then several similar reports have corroborated these findings (Gratz et al. 2000). Mosquito species
- 23 commonly intercepted from flights of Asiatic origin include *Culex pipiens*, *Culex quinquefasciatus*, *Culex*

24 tritaeniorhynchus, Ochleratus japonicus, Aedes albopictus, Aedes aegypti, and Anopheles subpictus

- 25 *indefinitus* (Joyce 1961; Takahashi 1984; Goh et al. 1985).
- 26 Mosquitoes can survive air traffic under a variety of conditions (Laird 1947). The longest survival period
- 27 recorded aboard aircraft was 6.5 days. Furthermore, adult and newly hatched mosquitoes can survive
- and go on to breed and lay eggs in other locations. Mosquitoes tend to remain aboard an airliner despite
- 29 multiple stopovers. Flights from major Asian countries to Guam are on average less than 5 hours away
- 30 such that high survival is likely.

31 Methods

- 32 Air cargo shipping containers may harbor rodent species or bat species infected with wildlife-associated
- pathogens. Infected arthropod vectors may also be present inside or outside of shipping containers. Air
- 34 cargo shipping containers are generally smaller than maritime containers, but larger aircraft can
- transport standard 20- and 40 foot containers. Commercial air cargo may harbor rodent (Baker 1994) or
- 36 bat species (Wiles and Hill 1986; Constantine 2003) that may be infected with zoonotic disease agents

- 1 and can therefore cause the introduction of wildlife pathogens to novel areas or spread pathogens
- 2 between landing locations.

3 **A5.1.2.1.4** *Natural*

Wind and Natural Movements

5 Bird migration and dispersal can lead to the introduction and spread of wildlife pathogens. All islands in

6 the Micronesia Region provide winter grounds for a large number of migrating birds which come from a

7 myriad of locations within the Pacific Rim where a number of wildlife pathogens are endemic, but are

- 8 not distributed in the Micronesia Region.
- 9 There is some evidence that Mariana fruit bats travel between Guam and Rota (Wiles and Jonhson
- 10 2004). In addition, the black drongo (*Dicrurus macrocercus*), introduced to Rota during the 1930s, is
- 11 thought to have naturally moved to Guam and established a population during the late 1950s and is now
- 12 found throughout the island (Guam DAWR 2010).

13 Rafting

4

14 Various animal species have the potential to raft (e.g., float on a piece of vegetation or other object)

15 from island to island. If rafting species are infected with a wildlife disease agent or an infected vector is

16 parasitizing them there is the opportunity for pathogen introduction or spread.

- 17 It has been suggested that reptiles may be more capable of rafting than mammals (Murphy and Wilcox
- 18 1986). In addition, various species may have different abilities. For example, at an island study site in
- 19 Washington it was suggested that Microtus (voles) can easily swim distances up to 1 km (0.6 mile) while
- 20 Peromyscus (mice) apparently must rely on rafting across water bodies at this site (note: neither of
- 21 these rodent species occur in the Micronesia Region) (Aubry and West 1987).

22 Smuggling

23 Smuggling of wildlife species or products harboring wildlife species and/or disease vectors provides

- 24 introduction pathways for the movement of wildlife-associated disease agents into novel regions as well
- as opportunities for the spread of pathogens. Large quantities of smuggled goods (e.g., agriculture and
- wildlife) are most likely to be moved by international shipping routes (Ferrier 2009). For wildlife and
- 27 wildlife products, the average shipment refusal rate was approximately 2.5% annually during 2000
- through 2004, although personal shipments were refused more frequently than commercial shipments
- 29 (Ferrier 2009).

30 A5.1.2.1.5 Foreign Trade Partners

Commodities from multiple countries currently are imported into Guam. In addition, several countries in

- 32 the Micronesia Region host tourists from several regions of the world. These data are discussed in
- 33 Section A2. Multiple shipping lanes currently serve Guam. Waterways to the east/northeast connect
- 34 with Hawai'i and the continental United States, while the waterways running north and west connect to
- 35 CNMI and ports in Asia. In 2002, Guam imported agricultural commodities primarily from Australia, Asia
- 36 (China, Korea, Hong Kong, Japan, Malaysia, the Philippines, Singapore, Taiwan, and Thailand), the rest of

- 1 the Micronesia Region (Chuuk, CNMI, Palau, Pohnpei, and Yap), New Zealand, and the United States.
- 2 Tourism is also a large industry in the Micronesia Region. In 2008 in Guam, most visitors (excluding
- 3 transit arrivals and crew) arriving by air were from Japan or Korea (see Table A5-2). The bulk of arrivals
- 4 to CNMI yielded a similar trend during 2002 (data from Table A5-5) and for Palau during 2007 (data from
- 5 Table A5-8). The bulk of visitors arriving by air to FSM were from the United States, followed by Japan,
- 6 and Europe (see Table A5-6). The bulk of visitors to Majuro were from the Americas, Japan, and other
- 7 Pacific islands (see Table A5-10). In terms of the risk of introducing diseases associated with wildlife,
- 8 movement of people and products from Asia poses the greatest risk, especially with respect to emerging
- 9 zoonotic diseases (Mackenzie et al. 2001). Of particular concern is introduction of wildlife-associated
- diseases from China, Korea, Hong Kong, and Thailand (e.g., highly pathogenic AIVs), and Malaysia and
- 11 the Philippines (e.g., henipaviruses).

12 A5.1.2.1.6 Wildlife-associated Diseases in the Micronesia Region

13 Several wildlife-associated diseases are known to occur in the Micronesia Region. Important wildlife-14 associated diseases presently found in the Micronesia Region are summarized in Table A5-1. Some of 15 these include Aujesky's disease, avian chlamydiosis, avian infectious laryngotracheitis, avian leukosis, 16 avian mycoplasmosis, avian tuberculosis, botulism, brucellosis, canine distemper, clostridial infections, 17 fowl pox, infectious bursal disease, leptospirosis, Old World screwworm, Q fever, salmonellosis, scrub 18 typhus, and toxoplasmosis (see citations in Table A5-1). Other disease-causing pathogens likely exist in 19 the Micronesia Region, but have not yet been detected. Overall, much of the Micronesia Region appears 20 to be presently free of many of the high-consequence pathogens that affect many other regions of the 21 world, including many high-consequence pathogens from Asia.

				Impact					
Diseaseª	Туре⁵	Pathogen	Wildlife host(s)	Humans	Agriculture	Wildlife	Transmission	Distribution ^c	References ^d
Aujeszky's disease*	V	Pseudorabies virus	Feral swine		Х	Х	Contact, body fluids	Palau, FSM	1, 29
Avian chlamydiosis*	В	Chlamydophila psittaci	Doves, gulls, Anseriformes	Х	х	Х	Contact, fecal/oral	FSM	2
Avian infectious laryngotracheitis*	V	Herpesvirus	Pheasants, partridge, peafowl		х	Х	Oral/nasal discharge	Guam	3, 29
Avian leukosis	V	Leukosis/sarcoma group viruses	Gamebirds, pigeons		Х	Х	Contact, vertical	Guam	2
Avian mycoplasmosis*	В	Mycoplasma gallisepticum	Finches		Х	Х	Contact, aerosol	Guam, CNMI	4, 5
Avian tuberculosis*	В	Mycobacterium avium	All birds, many mammals		Х	Х	Fecal/oral	Guam	4, 6
Botulism	В	Clostridium botulinum	Ruminants, birds	Х	Х	Х	Food borne, wound infection	Guam, Palau	7
Brucellosis*	В	Brucella spp.	Cervids, swine, buffalo, rodents	х	Х	Х	Contact with birth tissue/fluids	Guam, FSM, CNMI	4, 5, 29
Canine distemper	V	Canine distemper virus	Canids, mustelids			Х	Aerosol	Guam	8
Clostridial infections	В	Clostridium perfringens	Birds, mammals	х	Х	Х	Food borne, wound infection	Guam	9, 10
Fasciolosis	Р	Fasciola hepatica, F. gigantica	Herbivores	х	Х	Х	Food contamination	Guam	13, 14
Fowl pox	V	Avipoxvirus	Passerines, Galliformes		х	Х	Mosquito vector	Guam, Palau	6, 29
Infectious bursal disease	V	Infectious bursal disease virus	Ducks, gulls		Х	Х	Mealworm vector, fomites	Micronesia Region	4, 15, 29
Leptospirosis	В	Leptospira spp.	Vertebrates	Х	Х	Х	Body fluid, bites	Micronesia Region	16, 17, 18, 19

Table A5-1:Wildlife-Associated Diseases and Their Pathogens That Have Been Found on one or More Islands in the MicronesiaRegion on at Least One Occasion

				Impact					
Disease ^a	Type ^b	Pathogen	Wildlife host(s)	Humans	Agriculture	Wildlife	Transmission	Distribution ^c	References ^d
Old world screw- worm*	Р	Chrysomya bezziana larvae	Mammals	х	Х	Х	Wound infection	Guam	5
Q fever*	В	Coxiella burnetii	Rodents, feral swine	х	Х	Х	Tick vector, body fluid, fomites	Guam, CNMI	20, 29
Salmonellosis	В	Salmonella spp.	Many species	Х	Х	Х	Fecal/oral	Guam	6
Scrub typhus	В	Orientia tsutsugamushi	Rodents	х		Х	Mite vector	Palau	21,22, 23
Toxoplasmosis	Ρ	Toxoplasma gondii	Rodents, felines	х	Х	Х	Food contamination	Guam, Palau	7, 24, 29

^a Diseases of importance to international trade based on World Organization for Animal Health (OIE) list (see Table A5-2) are marked with an asterisk (*).

^b B = bacterial, P = parasitic, V= viral.

FSM = Federated States of Micronesia, CNMI = Commonwealth of the Northern Mariana Islands.

Reference codes: 1 = (CFSPH 2006b); 2 = (Thomas et al. 2007); 3 = (OIE 2008a); 4 = (Duguies et al. 2000); 5 = (CFSPH 2007b); 6 = (Friend and Franson 1999); 7 = (CFSPH 2005a); 8 = (Lobetti 2009); 9 = (Asaoka et al. 2004); 10 = (CFSPH 2004a); 11 = (WHO 2010g); 12 = (CDC 2010d); 13 = (Mas-Coma et al. 1999); 14 = (Stanford University 2001); 15 = (Intervet 2010); 16 = (Berlioz-Arthaud et al. 2007); 17 = (Haddock et al. 2002); 18 = (Pineda 2001); 19 = (WHO 2009d); 20 = (USACHPPM 2008); 21 = (Demma et al. 2006); 22 = (USACHPPM 2006); 23 = (WHO 2009a); 24 = (Wallace 1976); 25 = (Duffy et al. 2009); 26 = (Hayes 2009); 27 = (Lanciotti et al. 2008); 28 = (CDC 2007a); 29 = (Saville 1999).

Table A5-2:Some OIE-listed Diseases and Other Diseases Important to Animal Trade thatcould have a Wildlife Component

Species	Disease
Multiple species	Anthrax
	Aujeszky's disease
	Bluetongue
	Brucellosis
	Crimean Congo haemorrhagic fever
	Echinococcosis/hydatidosis
	Epizootic haemorrhagic disease
	Equine encephalomyelitis (Eastern)
	Foot and mouth disease
	Heartwater
	Japanese encephalitis
	Leptospirosis
	New world screwworm (Cochliomyia hominivorax)
	Old world screwworm (Chrysomya bezziana)
	Paratuberculosis
	Rabies
	Rift Valley fever
	Rinderpest
	Surra (Trypanosoma evansi)
	Trichinellosis (Trichinella spiralis)
	Tularemia
	Vesicular stomatitis
	West Nile fever
Birds	Avian chlamydiosis
	Avian infectious bronchitis
	Avian infectious laryngotracheitis (rare in wildlife)
	Avian influenza (high- and low pathogenic in poultry)
	Avian mycoplasmosis (Mycoplasma gallisepticum and M. synoviae)
	Avian tuberculosis
	Duck virus enteritis
	Duck virus hepatitis
	Fowl cholera
	Fowl typhoid and pullorum disease
	Infectious bursal disease (Gumboro disease)
	Marek's disease (primarily galliformes)
	Newcastle disease
Lagomorphs ^a	Myxomatosis
	Rabbit haemorrhagic disease
Suidae ^b	African swine fever
	Classical swine fever
	Nipah virus encephalitis
	Porcine cysticercosis
	Porcine reproductive and respiratory syndrome
	Swine vesicular disease
	Teschovirus encephalomyelitis
	Transmissible gastroenteritis

1 2

- 1 Source: Modified from OIE 2010e
 - ^a For example, pet rabbits released.
 - ^b For example, feral swine.
- 3 4

2

5 There is little information pertaining to the status of wildlife diseases in the Micronesia Region. The few 6 and dated animal disease surveys that have been conducted were typically conducted on livestock. With

- and dated animal disease surveys that have been conducted were typically conducted on livestock. With
 the exception of wild bird surveillance for AIV, few systematic surveys have been conducted for wildlife
- 8 diseases in the Micronesia Region. Because of this, several assumptions were made in this risk

9 assessment. If, e.g., a pathogen is known to have occurred in the Micronesia Region in livestock and the

- pathogen in question has been detected in wildlife in some other region at some point in time, the
- pathogen is considered to be a wildlife pathogen in the Micronesia Region. In addition, due to the
- 12 limited data on this subject in this region, published data were supplemented with personal
- 13 communications, interviews, and other resources.
- 14 In March 2010, we conducted a brief survey of rodents, bats, feral swine, and wild birds on Guam and
- 15 Saipan. We sampled 230 birds (30 on Guam, 119 on Saipan, and 81 on Palau; Table A5-3) and 297
- 16 mammals (21 on Guam, 48 on Saipan, 80 on Palau, and 148 interdicted), which were from *Rattus* spp.,
- 17 *Suncus murinus, Mus* sp., feral swine (*Sus scrofa*), and fruit bats (*Pteropus* spp.) (Table A5-4). Select
- 18 results of this survey are included for some pathogens of concern elsewhere in this document.

19Table A5-3:Avian Species and Numbers Sampled for Pathogens in 2010 on Guam, Saipan,20and Palau

Common name	Scientific name	Individuals
	Guam	
Blue-breasted Quail	Coturnix chinensis	11
Eurasian Tree Sparrow	Passer montanus	12
Pacific Golden-Plover	Pluvialis fulva	2
Philippine Turtle Dove	Streptopelia bitorquata	3
Yellow Bittern	Ixobrychus sinensis	2
	Saipan	
Bridled White-eye	Zosterops conspicillatu	62
Collared Kingfisher	Halcyon chloris	3
Golden White-eye	Cleptornis marchei	17
Mariana Fruit-Dove	Ptiliopus roseicapilla	2
Orange-cheeked Waxbill	Estrilda melpoda	2
Rufous Fantail	Rhipidura rufifrons	32
White-throated Ground Dove	Gallicolumba xanthonura	1
Various	Palau	81

21

Species	Source	Ν	Tests pending
Rattus spp.	Guam	13	Antibody and viral RNA
	Saipan	46	Antibody and viral RNA
Suncus murinus	Guam	6	Antibody and viral RNA
	Saipan	1	
<i>Mus</i> sp.	Saipan	1	Antibody and viral RNA
Sus scrofa	Guam	2	Antibody and viral RNA
Pteropus spp.	Palau	80	Population genetics
	Micronesia Region	148	Population genetics
	(interdicted specimens)		

Table A5-4: Samples Collected from Mammals in the Micronesia Region

2

5

1

3 Samples will be tested for various pathogens associated with human, livestock, or wildlife disease or

4 population genetic analyses will be conducted on them. Results are pending.

A5.1.2.1.7 Hosts for Wildlife-associated Diseases in the Micronesia Region

6 There are a variety of species, mostly introduced, present on Guam and elsewhere in the Micronesia

7 Region that could serve as potential hosts for introduced pathogens (Table A5-5, Table A5-6).

8 9

Table A5-5:Exotic Terrestrial Mammalian Vertebrate Species Known or
Thought to Occur on Guam

	Species				
Species	source	Potential pathogens ^a	Reference		
Rattus exulans	GISIN ^b	An Arenavirus (generic)	Thailand (Nitatpattana et al. 2000)		
Rattus rattus	GISIN	Seoul-like virus	Cambodia (Reynes et al. 2003)		
		Various Leptospira serotypes	New Zealand (Carter and Cordes 1980)		
		Hepatitis E virus	Nepal (He et al. 2002)		
		Bartonella spp.	Multiple (Ellis et al. 1999)		
		Francisella tularensis	Europe (Gundi et al. 2004)		
			Bulgaria (Christova and Gladnishka 2005)		
		Borrelia burgdorferi	Bulgaria (Christova and Gladnishka 2005)		
		Anaplasma phagocytophilum	Bulgaria (Christova and Gladnishka 2005)		
		An Arenavirus (generic)	Thailand (Nitatpattana et al. 2000)		
Rattus norvegicus	GISIN	Unknown hantavirus	Thailand (Tantivanich et al. 1992)		
		Seoul virus or Seoul-like virus	Indonesia (Plyusnina et al. 2004)		
			United States (Easterbrook et al. 2007)		
		Various Leptospira serotypes	Cambodia (Reynes et al. 2003)		
			New Zealand (Carter and Cordes 1980)		
		Leptospira interrogans	United States (Easterbrook et al. 2007)		
		Bartonella spp.	Multiple (Ellis et al. 1999)		
		Hepatitis E virus	United States (Easterbrook et al. 2007)		
		Rickettsia typhi	United States (Easterbrook et al. 2007)		
		Cryptosporidium parvum	United Kingdom (Webster and Macdonald		
			1995)		
		Salmonella spp.	Canada (Harvey and MacNeill 1984)		
		An Arenavirus (generic)	Thailand (Nitatpattana et al. 2000)		
Suncus murinus	GISIN	Hepatitis E virus	Nepal (He et al. 2002)		
Mus musculus	GISIN	Francisella tularensis	Bulgaria (Christova and Gladnishka 2005)		
		Borrelia burgdorferi	Bulgaria (Christova and Gladnishka 2005)		

- 1 The potentially important pathogens of these species to human or livestock health are listed, but their listing does
- 2 not suggest that these pathogens are necessarily located on Guam.
- ^a Indicates that evidence of the pathogen (e.g., the pathogen, a genetic signature, or antibodies to the pathogen of interest) has been detected in this species and the pathogen has the potential of being introduced into
 5 Guam.
- 6 ^b Global Invasive Species Information Network.

Table A5-6: Other Exotic Terrestrial Mammalian Vertebrate Species Known or Thought to Occur on Guam in Reasonable Numbers

	Species				
Species	source	Potential pathogens	Reference		
Feral house cat	GISIN	Feline leukemia virus	Longcore et al. 2009		
		Influenza virus	Longcore et al. 2009		
		Toxoplasma gondii	Longcore et al. 2009		
		Rabies virus	Longcore et al. 2009		
		Feline immunodeficiency virus	Longcore et al. 2009		
Philippine deer	Guam DAWR ^a	Unknown but chronic wasting			
		disease, bovine tuberculosis,			
		epizootic hemorrhagic disease,			
		and other ungulate diseases			
		could affect this species			
Feral swine	Guam DAWR	Pseudorabies virus	United States (Campbell et		
			al. 2008, Corn et al. 2009)		
		Brucella suis	United States (Campbell et		
			al. 2008, Corn et al. 2009)		
		Porcine circovirus	United States (Campbell et		
			al. 2008, Corn et al. 2009)		
		Influenza A virus	United States (Hall et al.		
			2008)		
		Giardia	Australia (Hampton et al.		
		Cryptosporidium	2006)		
		Balantidium			
		Entamoeba			
		Multiple pathogens (viral and	Spain (Vicente et al. 2002)		
		bacterial)			
		At least 30 viral and bacterial	Multiple (Witmer et al. 2003)		
		pathogens			
Asiatic water buffalo	Guam DAWR	Foot and mouth disease virus	(Pinto 2004)		

Potentially important pathogens of these species are listed, but their listing does not suggest that these pathogens are necessarily located on Guam.

- ^a GDOA, Division of Aquatic and Wildlife Resources.
- 13

7

14 A5.1.2.1.8 Small Mammals

15 The terrestrial small mammal fauna of Guam and CNMI typically comprises approximately five species

16 (Wiewel et al. 2009) (see Table A5-5). The major species typically include *Rattus exulans*, *Rattus*

- 17 norvegicus, Mus musculus, Suncus murinus, and a third Rattus species of uncertain taxonomic identity
- 18 (i.e., *R. rattus, R. tanezumi*, or *R. diardii*) (Wiewel et al. 2009). Some species have been thought to occur

in this region for great periods of time (e.g., *Rattus exulans*) (Steadman 1999), while other introductions 1 2 are thought to have been more recent (e.g., Suncus murinus) (Peterson Jr. 1956). Rats of the genus 3 Rattus are common on many islands of the Micronesia Region and can be found in most regions of the 4 world. In a wildlife trade risk assessment for the United States, rats of this genus were listed as one of 5 the top mammalian species for having the capacity to harbor a large number of zoonotic pathogens for 6 risk of importation into the United States (Pavlin et al. 2009). Indeed, a large variety of pathogens can be 7 harbored by a great diversity of rodent species. Because of this, many islands within the Micronesia 8 Region, often with very abundant rat (i.e., host) populations, appear to have the elements needed to 9 sustain select pathogens if they were to be introduced by related species. In addition, Suncus murinus, a 10 shrew species known to occur on some islands within the Micronesia Region, is known to host 11 Thottapalayam virus (a hantavirus not known to be a human pathogen) (Calisher et al. 2003). Overall, it 12 is obvious that certain small mammal species are well established on many islands within this region. As 13 such, their potential to perpetuate an introduction of many pathogens is of great concern. A good 14 example of this scenario can be found in Seoul virus (an Old World hantavirus hosted by the genus 15 *Rattus*). This virus, which has its origins in the Old World, can now be found in many port cities (e.g., 16 Baltimore, Maryland, United States), likely originating from rats transported on cargo ships. In addition, 17 the initial introduction of Suncus murinus onto Guam has been hypothesized to have occurred through

18 cargo materials from ports in the Philippines (Peterson Jr. 1956).

19 A5.1.2.1.9 Birds

20 Most native land birds have been extirpated on Guam due to the invasive BTS. Currently native birds are 21 restricted to the critically endangered Mariana crows (Corvus kubaryi), Mariana swiftlets (Aerodramus 22 vanikovensis), and the endangered Micronesian starling (Alplonis opaca quami). Guam rails (Rallus 23 owstoni), and Guam Micronesian kingfisher (Halcyon cinnamonina cinnamomina) are extinct in the wild, 24 although some individuals are presently held in captivity. Each of these species is threatened by the 25 potential introduction of avian disease agents. In particular, crows have been shown to be very 26 susceptible to WNV such that its introduction to Guam has the potential to drive the Mariana Crow to 27 extinction if an outbreak occurs. Some HPAIVs have been shown to be lethal to a number of wild bird 28 species and thereforendangerd poses a serious threat to native bird species. Five species of introduced 29 land birds are currently common on Guam-black drongo (Dicurus macrocercus), black francolin 30 (Francolinus francolinus), Philippine turtle dove (Streptopelia bitroquata), rock dove (Columba livia), and 31 Eurasian tree sparrow (Passer montanus). The presence of these species provides a pool of avian species 32 that have the potential to maintain and spread introduced avian diseases to native birds. The yellow 33 bittern (Ixobrychus sinensis) is the only common native aquatic bird on Guam although more than 150 34 migratory species have been known to visit Guam. The most common migratory species is the Pacific 35 Golden-Plover (*Pluvialis fulva*). Migratory species on Guam visit many countries along the Pacific Rim 36 and have the potential to carry a number of avian disease agents such as AIV and WNV.

- 37 The landbird fauna of the Northern Mariana Islands is more intact than that of Guam, but a number of
- 38 species are endangered or critically endangered, including the Mariana crow, Mariana swiftlet,
- 39 nightingale reed warbler (Acrocephalus luscinia), and the Micronesian megapode (Megapodius
- 40 *laperouse laperouse*).

- 1 A serological survey of poultry on Guam indicated serological evidence of infectious bronchitis (multiple
- 2 types), infectious laryngotracheitis, infectious bursal disease, Marek's disease, Mycoplasma
- 3 gallisepticum, Mycoplasma synoviae, eggdrop syndrome, avian encephalomyelitis, and Mycobacterium
- 4 sp. (Duguies et al. 2000). However, no evidence of antibodies to the etiologic agents associated with
- 5 avian influenza and Newcastle disease were found during this survey (Duguies et al. 2000).
- 6 Savidge et al. (1992) tested 762 avian biological samples from Guam and conducted 112 necropsies on
- 7 wild birds but did not find any significant pathogens. The authors tested for evidence of hematozoans
- 8 (blood parasites of the Haemosporidia family), AIV, and NDV, but did not detect any evidence of the
- 9 pathogens causing these diseases. More recently, U.S. surveillance efforts by the U.S. Department of
- 10 Interior and USDA for HPAIV in wild birds from 2006 to 2010 have not detected the presence of highly
- pathogenic H5N1 AIV out of 5,827 samples tested that were collected in Guam, CNMI, Palau, and RMI
- 12 and have detected only three cases of low pathogenic AIV (NBII 2010) (Table A5-7).

13Table A5-7:AIV Surveillance Results for U.S. Department of Interior and USDA Testing for14the Detection of HPAIV, 2006-Present

				Percent LPAIV
Location	Samples tested	H5N1 positives	LPAIV positives	positives
Guam	4,201	0	1	0.02
CNMI	611	0	1	0.16
Palau	824	0	1	0.12
RMI	191	0	0	0.00
TOTAL	5,827	0	3	0.05

15

16 A5.1.2.1.10 Feral Swine

17 Feral swine (*Sus scrofa*) are an invasive and destructive species found in many regions of the world.

- 18 Foraging activities by feral swine can result in damage to crops and natural ecosystems (USDA-APHIS-WS
- 19 2008b). Although destructive, feral swine are often valued as a natural resource for hunting. Aside from
- 20 their destructive tendencies, this species can also harbor a significant number of pathogens of
- agricultural and public health significance (Witmer et al. 2003) (see Table A5-6). Feral swine are known
- 22 to occur on some islands within the Micronesia Region. It appears unlikely that feral swine will be
- 23 smuggled or accidentally introduced onto islands in the present day. Therefore, there is a low likelihood
- of new feral swine associated pathogens being introduced into the Micronesia Region via this route.
- 25 However, feral swine have been well documented to interact with domestic swine. This interface could
- 26 be of key concern if a virulent swine pathogen were to be accidentally imported into Guam. Notably, the
- swine industry, although relatively small, is the largest livestock industry on Guam (Duguies et al. 2000).
- A serological survey of Guam swine during 1999 indicated evidence of only one pathogen, a parvovirus,
- among the swine tested (Duguies et al. 2000).

30 A5.1.2.1.11 Philippine Deer

- 31 As of 1999, Philippine deer (Cervus mariannus) were known to occur on four islands in the Micronesia
- 32 Region: Guam, Rota, Saipan, and Pohnpei, with populations thought to be expanding on Guam and
- 33 stable or declining on the other islands at that time (Wiles et al. 1999). The size of these animals makes

- 1 them and similar sized animals unlikely to be accidentally introduced into most islands in the Micronesia
- 2 Region. In addition, no significant diseases were found during literature reviews of this species.
- 3 However, there are several wildlife diseases known to negatively affect various deer species, such as
- 4 chronic wasting disease and others (see Table A5-6).

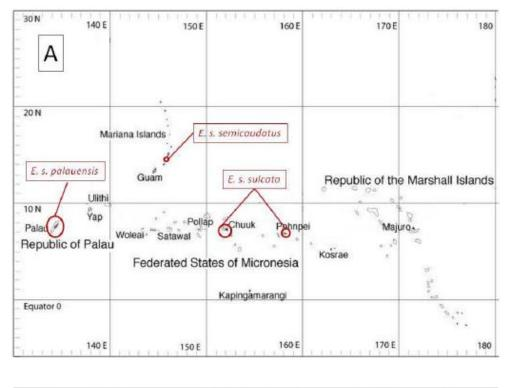
5 A5.1.2.1.12 Asiatic Water Buffalo

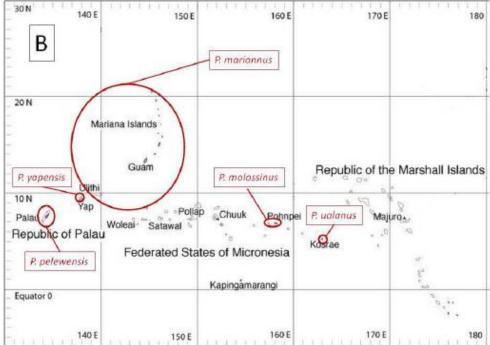
6 Likely originally introduced for farm use from the Philippines, a large feral herd of Asiatic water buffalo 7 existed on Guam as of 1988 (Conry 1988b). Efforts to control this species on naval lands have been 8 conducted since 1996 and the population is thought to have been reduced (personal communication 9 cited in USFWS 2009b). It is highly unlikely that an animal of this size could be accidentally introduced 10 into Guam or elsewhere in the Micronesia Region. No accounts of serious disease associated with this 11 species on Guam were discovered. In a serosurvey of a small number of animals, only one animal tested 12 positive for a single disease agent (Anaplasma sp.) of nine tested (Duguies et al. 2000). However, this 13 species could be afflicted by bovine diseases of cattle. For example, workers have indicated that Indian 14 water buffalo (Bubalus bubalis) are susceptible to infection with foot and mouse disease virus (Pinto 15 2004).

16 **A5.1.2.1.13** Bats

17 There are one species of insectivorous bat and five extant species of frugivorous bats (flying foxes or 18 fruit bats) in the Micronesia Region (Simmons 2005); two other species of frugivorous bats once 19 occurred in the Micronesia Region but are now extinct. In the Micronesia Region, the single species of 20 insectivorous bat (Pacific sheath-tailed bat, Emballonura semicaudata) is currently found as E. s. 21 palauensis on Palau (Koror, Peleliu, Babeldaob, and Anguar), E. s. sulcata on Chuuk and Pohnpei, and E. 22 semicaudata rotensis only on Aguiguan (Goat) Island in the Mariana archipelago, although this 23 subspecies was historically found on Guam, Rota, Tinian, and Saipan (Lemke 1986; Simmons 2005; 24 Bonaccorso and Allison 2008) (Figure A5-2). Outside of the Micronesia Region, this species is also found in Tonga and Fiji (Bonaccorso and Allison 2008). Historically, it was also found on American Samoa 25 26 (Bonaccorso and Allison 2008), but it has not been detected there in recent surveys (Fraser et al. 2009). 27 Pacific sheath-tailed bats are insectivorous and nocturnal and roost colonially in caves. They forage 28 primarily in mature forest on Aguiguan (Esselstyn et al. 2004; Gorresen et al. 2009), although they have 29 been observed in urban areas on Palau and Chuuk (Bruner and Pratt 1979; Wiles et al. 1997). Thus, in 30 some areas in the Micronesia Region, such as Palau, Chuuk, and Pohnpei, this species may come into 31 contact with humans. We found no evidence of pathogen surveys for Pacific sheath-tailed bats.

Figure A5-2: Distribution of Pacific Sheath-Tailed Bat (A) and Flying Foxes (B) in the Micronesia Region





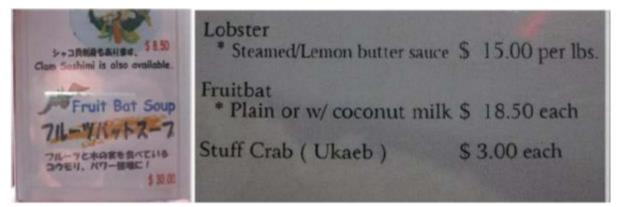
3 4

5

Source: Lemke 1986; Allison et al. 2008; Bonaccorso and Allison 2008; Bonaccorso et al. 2008a; Bonaccorso et al. 2008b; Buden et al. 2008; Wiles 2008; Wiles et al. 2008b, a

- 1 Historically, there were seven species of flying foxes (or fruit bats) in the Micronesia Region, all in the
- 2 genus *Pteropus* (Simmons 2005). Two of these species are now extinct: the Guam flying fox (*P. tokudae*),
- 3 which was endemic to Guam (Bonaccorso et al. 2008b) and the Large Pelew flying fox (*P. pilosus*), which
- 4 was endemic to Palau (Bonaccorso et al. 2008a). The remaining extant five species (Simmons 2005) are
- 5 the Mariana flying fox (*P. mariannus*) on Guam, the northern Mariana Islands, and Ulithi (Allison et al.
- 6 2008); the Caroline flying fox (*P. molossinus*) on Pohnpei and nearby atolls (Buden et al. 2008); the
- 7 Pelew flying fox (*P. pelewensis*) on Palau (Wiles 2008); the Kosrae flying fox (*P. ualanus*) on Kosrae (Wiles
- 8 et al. 2008a); and the Yap flying fox (*P. yapensis*) on the four main islands of Yap (Wiles et al. 2008b).
- 9 Flying foxes (herein referred to generically as fruit bats) are phytophagous, feeding on plant flowers,
- 10 leaves, and fruits (Marshall 1985).
- 11 In the Micronesia Region, fruit bats are a culturally significant food resource (Sheeline 1991). Fruit bats
- 12 are considered a delicacy for many of the native population of the Micronesia Region and are still legally
- 13 hunted and served in restaurants in Palau (Figure A5-3). Historically, there was considerable trade in
- 14 fruit bats among the islands of the Micronesia Region. Prior to federal listing as endangered in 1984 and
- 15 subsequent reclassification as threatened in Guam and CNMI (USFWS 2005), the Mariana flying fox was
- 16 commonly hunted for food. Overharvesting of these fruit bats severely depleted numbers on Guam and
- 17 fruit bats from other islands and countries were imported to supply demand (Wiles and Payne 1986;
- 18 Wiles 1992).

19Figure A5-3:Fruit Bat Offered on Restaurant Menus and Fruit Bat Soup in Restaurant In20Palau, Where Fruit Bats are Served Whole, Including Entrails and Fur



21

22 Photos by Alan B. Franklin 2010

23

As of 1989, the trade in fruit bats had expanded from the Marianas to other islands in the Micronesia
Region, the South Pacific, and Asia (Wiles and Payne 1986; Wiles 1992). While the trade from within the
Marianas declined because of increased legal restrictions on hunting and declining fruit bat populations
(USFWS 2005), commercial imports from outside the Micronesia Region increased (Wiles and Payne
1986). From 1975 through 1989, at least 220,437 fruit bats were imported into Guam (an average of
11,550 bats per year) with 21.5% of these imports coming from outside the Micronesia Region (Table
A5-8). These were all legal imports and imported fruit bats were often sold commercially in stores,

- 1 fetching prices from \$17 to \$30 per bat (Wiles and Payne 1986). After 1990, legal imports of bats to
- 2 Guam were curtailed considerably with the implementation of regulations under CITES and the addition
- 3 of USFWS inspectors on Guam (Wiles 1990; Mickleburgh et al. 2002).

	1975 th	rough 1989		After 1989					
	Total	Annual	Total	Annual		No.			
Exporter	bats	\overline{X}	bats	\overline{X}	Period	years			
Within the Micronesia Region									
CNMI									
Rota	7,145	476							
Saipan	7,813	521							
Tinian	1,366	91							
Pagan	190	13							
FSM									
Chuuk	5,795	386							
Kosrae	69	5							
Pohnpei	15,223	1,015							
Ulithi	50	3							
Үар	23,410	1,561							
Palau	112,184	7,479	38,936	7,787	1990-1994	5			
Total	172,975	11,550							
Outside the Micronesia Region									
South Pacific islands									
Western Samoa	33,341	2,223							
American Samoa	4,155	277							
Fiji	6	<1							
Tonga	5,060	337							
Vanuatu	12	<1							
Indonesia	7	<1							
Papua New Guinea	1,789	119							
Philippines	3,092	206							
Total	47,462	3,165							

Table A5-8: Imports of Fruit Bats (*Pteropus* Spp.) into Guam Before and After 1989

5 6

4

Source: Wiles and Hill 1986; Wiles 1992; Wiles et al. 1997

7 As of 1993, demand for fruit bats continued and they were still sold commercially (Wiles and Payne 8 1986) for up to \$40 to \$50 per bat at markets and in roadside stands (Hamm 1994). Culturally, 53% of 9 Chamorro residents of Guam surveyed indicated that they enjoyed eating fruit bats and significantly 10 more older Chamorros ate fruit bat than younger Chamorros, suggesting an eventual decrease in demand (Sheeline 1991). However, many Chamorros further interviewed during this survey indicated 11 12 that their children and grandchildren ate fruit bat, which suggested that some level of demand would continue into the future. At this time, imports of fruit bats from Palau were still legal because Palau was 13 still part of the United States and, therefore, not regulated by CITES. However, implementation of the 14 15 U.S. Lacey Act finally curtailed these exports (Wiles 1990).

1 Because of current legal restrictions across the Micronesia Region, fruit bats can now only be legally 2 hunted and sold within the Republic of Palau (USFWS 2005), where they are still hunted and sold in 3 markets and restaurants (see Table A5-8). Legal exports from Palau to other parts of the Micronesia Region were discontinued under CITES when Palau became the Republic of Palau and no longer under 4 5 U.S. jurisdiction (Wiles 1990). However, illegal shipments continued through smuggling, based on 6 information on interdictions. For example, more than 200 fruit bats from 9 interdicted shipments were 7 collected at the GDOA that had been confiscated by Guam and Saipan Customs during 1990 through 8 1994; these shipments were coming from Palau, Yap, Rota, Chuuk, and Pohnpei. It is unknown to what 9 degree the demand for fruit bat continues today in the Micronesia Region, but the trade in fruit bats has 10 likely shifted from the legal commercial trade in the past to illegal smuggling today. How this demand 11 will shift in response to the military relocation on Guam depends largely on the nationality of the 12 workers employed to assist in the relocation and whether their customs include the consumption of 13 fruit bats. For example, fruit bats are widely used as a food resource in Indonesia, Malaysia, and the 14 Philippines, and some species of fruit bats (e.g., Pteropus vampyrus) have been smuggled into Guam 15 from the Philippines (Kunz and Jones 2000). In Malaysia and Indonesia, most of the trade in fruit bat 16 meat is with Chinese and Manadonese customers, who believe bat meat can be used to treat asthma, 17 kidney disease and malaise (Fujita 1988; Fujita and Tuttle 1991; Struebig et al. 2007). Bat hunting is legal 18 in Malaysia, and as of 2001, bat hunters could obtain licenses to take up to 50 individuals (Mohd-Azlan 19 et al. 2001). The estimated reported legal harvest from 1990 to 1996 on the Malaysian peninsula was 20 56,273 individuals; however, this was likely an underestimate of the total kill because of lack of 21 enforcement of quotas (Mohd-Azlan et al. 2001). In Indonesia, up to 4,500 fruit bats per month have 22 been harvested from a single location (Struebig et al. 2007). Hunted areas have become more remote as 23 fruit bat populations dwindle but the epicenters of trade, even from remote areas, are still large cities 24 and urban areas (Riley 2002). In the Philippines, fruit bats are also hunted heavily for food (Heaney and 25 Heideman 1987), especially by people with lower incomes (Shively 1997). In addition, market vendors in 26 Malaysia and Indonesia prefer live bats, which are then killed and prepared in front of the customer 27 when sold (Fujita and Tuttle 1991; Struebig et al. 2007). The illegal smuggling of live bats from these 28 countries (rather than dead, bats are now frozen) into the Micronesia Region could be disastrous in 29 terms of pathogen introduction.

30 As far as we know, there are no known pathogens carried by either the insectivorous or fruit bats in the 31 Micronesia Region that seriously affect human or agricultural health. The Chamorro people do suffer 32 from a neurodegenerative disease similar to Alzheimer's and Parkinson's disease (Amyotrophic Lateral 33 Sclerosis-Parkinsonism Dementia Complex), but this has been linked to consumption of fruit bats that 34 have fed on and bioaccumulated neurotoxins from cycad seeds (Cox and Sacks 2002; Monson et al. 35 2003), rather than a pathogen. Globally, both insectivorous and frugivorous bats are of considerable 36 concern because of the wide variety of pathogens they can carry, many of which can seriously affect 37 both human and agricultural health. For example, fruit bats have been implicated as reservoirs for Zaire 38 Ebola and Lake Victoria Marburg viruses (Leroy et al. 2005; Leroy et al. 2009; Kuzmin et al. 2010), SARS 39 (Calisher et al. 2008), and Henipaviruses, such as Hendra and Nipah viruses (Mackenzie et al. 2003; 40 Epstein et al. 2006). In addition, all species of bats in the Micronesia Region, including fruit bats, may 41 have the ability to carry rabies and/or other lyssavirus (Constantine 2009). While insectivorous bats are

- 1 often associated with rabies, fruit bats also serve as reservoirs for rabies-related lyssaviruses
- 2 (Constantine 2009), which has been transmitted to humans with fatal consequences (Samaratunga et al.
- 3 1998). These pathogens are discussed in more detail elsewhere in this document.

4 A5.1.2.1.14 Interdiction Procedures

5 GDOA provides technical assistance to USDA-APHIS-PPQ, has assisted in identifying confiscated wildlife 6 and wildlife products, placing wildlife in quarantine, and has assisted in multi-faceted efforts to prevent 7 illegal wildlife imports from entering Guam (Beck 2000). In general, anyone engaging in the business as 8 an importer of exporter of wildlife (living, dead, parts, or products) in the United States or its territories 9 must obtain a license from the USFWS (USFWS OLE 2006). Information on pet importation into Guam is 10 presented elsewhere in this document.

11 A5.1.2.1.15 Wildlife Products

12 During 2006 to 2008, USFWS inspected wildlife-derived products arriving in Guam from the following 13 countries or undefined regions: Argentina, Australia, Bolivia, Cameroon, Canada, Chad, China, Columbia, 14 Denmark, Fiji, Finland, French Polynesia, French Southern and Antarctic land, Germany, Greece, Hong 15 Kong, India, Indonesia, Japan, South Korea, Macau, Madagascar, Malawi, Malaysia, Mali, FSM, 16 Mozambigue, Namibia, New Zealand, Norway, Palau, Papua New Guinea, Philippines, Russia, South 17 Africa, Switzerland, Taiwan, Thailand, United States, Unspecified, Venezuela, Vietnam, Zimbabwe. 18 During 1998 to 2003, there were 4,053 imported shipments and 696 exported shipments associated 19 with wildlife trade in Agana, Guam (USFWS OLE 2004). During 2003, 5,752,168 amphibians, 1,594,515 20 reptiles, 449, 294 birds, and 63,716 mammals were imported into the United States from foreign 21 countries (USFWS OLE 2004). From 1997 to 2003, the top 10 suppliers of wildlife shipments to the 22 United States included Canada (102,227), Hong Kong (48,936) Philippines (40,294), Italy (38,404), 23 Thailand (22,629), Indonesia (19,267), South Africa (18,844), Switzerland (14, 643), Mexico (13,701), and 24 China (12,896) (USFWS OLE 2004). Although much of the trade in wildlife is legal, it is difficult to assess the risk from currently tabulated data if it is associated with illegally traded wildlife (Ferrier 2009). In 25 26 terms of the risk of introducing diseases associated with wildlife into the Micronesia Region, movement 27 of wildlife products from Asia, Africa, and South America pose the greatest risk, especially with respect 28 to emerging zoonotic diseases (Mackenzie et al. 2001; Karesh and Cook 2005; Karesh et al. 2005; Karesh 29 et al. 2007). Of particular concern to the Micronesia Region are the introduction of wildlife-associated 30 diseases from China, Korea, Hong Kong, Indonesia, Malaysia, Philippines, Thailand, and Vietnam.

31 A5.1.3 Areas of Concern

32 A5.1.3.1 Wildlife-associated Diseases Outside the Micronesia Region

33 There are a large number of wildlife pathogens of potential concern for introduction into the Micronesia

Region (Table A5-9). The World Organization for Animal Health (OIE) lists many animal diseases of

importance to international trade, many of which are applicable to this section, such as those that can

- 36 be found in wild or feral animals (see Table A5-2). For the sake of brevity, this section focuses on some
- pathogens of major concern (as determined by the authors) primarily associated with Asia and the
- 38 United States, which will likely be two major regions for increased trade following the DoD relocation on

- 1 Guam. The biological and economic consequences of the introduction of a wildlife-associated disease
- 2 could vary widely. For example, if a pathogen is introduced but no competent host is available the
- 3 pathogen will likely go undetected and pose no biological or economic consequence to the region. This
- 4 may occur regularly in many regions of the world. However, an alternative scenario in which a pathogen
- 5 becomes established with significant host species could have enormous biological and economic
- 6 consequences.

Table A5-9:Important Wildlife-Associated Diseases, Listed with their Pathogens, Hosts, and Distribution, that Could BeIntroduced into the Micronesia Region

					Impact	t			
Disease ^a	Туре ^ь	Pathogen	Potential wildlife host(s) in the Micronesia Region	Humans	Agriculture	Wildlife	Transmission	Distribution in the Pacific Rim	References ^c
Anthrax*	B	Bacillus anthracis	Most warm-	Х	Х	Х	Ingestion, skin	Asia,	1, 4
			blooded species				contact, or	Australia, N.	,
			(primarily grazing				inhalation of	America	
			animals)				spores, insect bites		
HPAI A/H5N1*	V	Influenza virus A/H5N1	Birds (particularly waterfowl)	x	x	x	Close contact with secretions from infected animals, aerosol	Asia	2, 24
Low pathogenic avian influenza *	V	Influenza virus A	Feral swine, birds (particularly waterfowl and shore birds)	x	x	x	Close contact with secretions from infected animal, aerosol, environmental	Worldwide	2
Avian malaria	Р	Plasmodium spp.	Birds		Х	Х	Mosquitoes	Worldwide	3
Bovine tuberculosis*	В	Mycobacterium bovis	Most mammals (particularly introduced water buffalo and deer)	x	X	X	Contact, aerosol, ingestion	N. America, Asia	5, 7
Chikungunya fever	V	Chikungunya virus	Rodents, birds	Х		Х	Mosquitoes	Asia	6, 30
Classical swine fever*	V	Classical swine fever virus	Feral swine		X	X	Contact between swine, ingestion of contaminated garbage, aerosol	Asia	7
Crimean Congo hemorrhagic fever	V	Crimean Congo hemorrhagic fever virus	Rodents, feral swine, bats	Х			loxdid ticks	Asia	26
Duck viral enteritis	V	Duck herpesvirus 1	Waterfowl			Х	Contact between infected birds,	N. America, Asia	8

1 2

		Pathogen			Impac	t		Distribution in the Pacific Rim	
Disease ^a	Туре ^ь		Potential wildlife host(s) in the Micronesia Region	Humans	Agriculture	Wildlife	Transmission		References ^c
Discuse	Type	Tuttiogen	Where the starke gion				aerosol, vertical		References
							transmission		
Duck viral hepatitis*	V	Duck hepatitis A virus 1, Duck astrovirus I, Duck astrovirus II	Waterfowl		х	х	Contact with contaminated feces	Asia, N. America	9
Echinococcosis*	P	Echinococcus spp.	Intermediate hosts–wild herbivores. Definitive hosts– wild carnivores	X	x	X	Ingestion of eggs, or cyst-containing tissues	Worldwide	7, 10
Encephalomyocardit is	V	Encephalomyocarditis virus	Rodents, feral swine	X	x	x	Ingestion of contaminated fomites, close contact between swine	Australia. N. America	23
Equine encephalomyelitis*	V	Equine encephalomyelitis virus	Birds, rodents	х	х	Х	Mosquitoes	N. America	12, 29
Erysipelothrix infections	В	Erysipelothrix rhusiopathiae	Feral swine, birds	Х	х	х	Food contamination, wound infection	Worldwide	13, 25
Fowl cholera*	В	Pasteurella multocida	Birds		x	x	Contact with contaminated fomites or other infected birds	Worldwide	8
Fowl typhoid and pullorum disease*	В	Salmonella enterica	Birds		X	X	Respiratory, oral, contaminated environmental, vertical	Asia	7
Haemorrhagic septicaemia*	В	Pasteurella multocida	Introduced water buffalo, feral swine		X	X	Ingestion of contaminated feed, aerosol	Asia	11, 27

					Impact	t			
Disease ^a	Туре	Pathogen	Potential wildlife host(s) in the Micronesia Region	Humans	Agriculture	Wildlife	Transmission	Distribution in the Pacific Rim	References ^c
Hemorrhagic fever	V	Hantaviruses	Rodents, shrews	Х			Aerosols from	N. America,	12
with renal syndrome and hantavirus pulmonary syndrome							rodent excretions, bite of infected animal	Asia	
Intestinal capillariasis	Р	Capilaria philippinensis	Fish; Fish-eating birds	X		x	Consumption of raw freshwater fish	Philippines, Asia	14, 28
Japanese encephalitis*	V	JEV	Feral swine, birds	x	Х	Х	Mosquitoes	Asia, Pacific islands	15
Leishmaniasis	Р	<i>Leishmania</i> spp.	Rodents	x		Х	Sandflies	Asia, N. America	7, 31
Lyme disease/Borreliosis	В	<i>Borrelia</i> spp.	Rodents	x		Х	Ixodid ticks	Worldwide	32
Lymphocytic choriomeningitis	V	Lymphocytic choriomeningitis virus	House mice	x		Х	Exposure to mouse excretions	Worldwide	33
Melioidosis	В	Burkholderia pseudomallei	Various birds, reptiles, fish, and mammals	X	×	x	Ingestion, inhalation, direct contact with contaminated soil or water	Asia, Australia	4, 34
Menangle*	V	Menangle virus	Fruit bats, feral swine	x	Х	Х	Suspected fecal- oral	Australia	18, 35
Murine typhus	В	Rickettsia typhi	Rodents	Х		Х	Fleas	Worldwide	16
Murray Valley encephalitis	V	Murray Valley encephalitis virus	Birds	х		х	Mosquitoes	Australia	37
Newcastle disease*	V	NDV	Birds	X	Х	X	Contact with contaminated secretions	Worldwide	17
Nipah virus encephalitis	V	Nipah virus	Fruit bats, feral swine	Х	х	Х	Contaminated swine products,	Asia	7, 36

	Type ^b	Pathogen		Impact					
Disease ^a			Potential wildlife host(s) in the Micronesia Region	Humans	Agriculture	Wildlife	Transmission	Distribution in the Pacific Rim	References ^c
Disease	туре	Pathogen	witcronesia Region				contaminated		References
							fruit, close contact with infected humans		
Paratuberculosis*	В	Mycobacterium avium	Ruminants, other mammals, birds		x	х	Contact with contaminated secretions or fomites	Worldwide	7
Plague	В	Yersinia pestis	Rodents	х		Х	Fleas, aerosols	N. America, Asia	38, 39
Porcine brucellosis*	В	Brucella suis	Feral swine	X	x	x	Ingestion of contaminated feed or tissues, copulation	N. America, Asia, Australia	11
Psittacosis/avian chlamydiosis	В	Chlamydophila psittaci	Birds	X		X	Inhalation of infectious dust, biting insects, mites, lice	Worldwide	40
Queensland tick typhus	В	Rickettsia australis	Rodents	х		х	Ixodid ticks	Australia	41
Rabies and rabies related infections– Lyssaencephalitis*	V	Rabies virus, Duvenhage virus, Mokola virus, Ibadan shrew virus, Obodhiang virus	Wild and feral carnivores, bats	X	X	X	Bites from infected animals	N. America, Asia	7, 42
Rat bite fever	В	Streptobacillus moniliformis, Spirillum minus	Rats	X		X	Rat bites and scratches, exposure to contaminated urine or feces	Asia, N. America	18
Ross River fever	V	Ross River virus	Small mammals,	Х			Mosquitoes	Australia,	43, 44

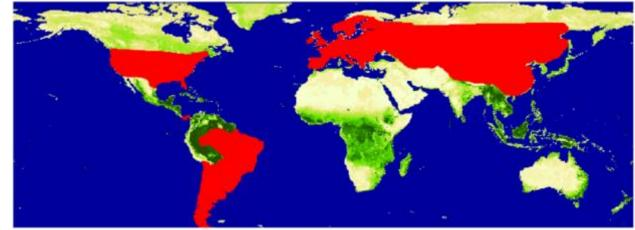
					Impac	t			
Disease ^a	Туре	Pathogen	Potential wildlife host(s) in the Micronesia Region Rodents	Humans	Agriculture	Wildlife	Transmission	Distribution in the Pacific Rim South Pacific	References ^c
								ls.	
Sarcocytosis	Ρ	Sarcocystis spp.	Feral swine, rodents, carnivores, birds	Х	X	X	Ingestion of raw pork, ingestion of contaminated feces	Australia, N. America	19, 20
Sindbis virus diseases	V	Sindbis virus	Birds	х		Х	Mosquitoes	Australia, Asia	45
Tick-borne relapsing fever	В	Borrelia spp.	Rodents	х		Х	Ticks	Asia, N. America	46
Trichinellosis*	Р	Trichinella spiralis	Carnivores, feral swine	х	x	х	Ingestion of meat containing cysts	Worldwide	21
Tularemia	В	Francisella tularensis	Rodents, rabbits	X		X	Insect bites, inhalation, handling infected carcasses	N. America, Asia, Australia	7
Vesicular stomatitis*	V	Vesicular stomatitis virus	Feral swine	X	X	X	Insects (especially flies), contaminated fomites	N. America	12
West Nile fever/West Nile neuroinvasive disease*	V	WNV	Birds, some reptiles and mammals	X	X	X	Mosquitoes, ingestion of infected carcass	N. America	15
Yersiniosis	В	Yersinia spp.	Rodents, feral swine	X	X	X	Ingestion of infected pork products, contact with contaminated feces	N. America	22

1 Note: This table is not intended to be an inclusive list of all potential pathogens that could be introduced into the Micronesia Region.

- ^a Diseases of importance to international trade based on OIE list (see Table A5-2) are marked with an asterisk (*).
- n B = bacterial, P = parasitic, V= viral.
- ^c Reference Codes: 1 = (Dragon and Rennie 1995); 2 = (Stallknecht et al. 2007); 3 = (Atkinson 2008); 4 = (CFSPH 2007a); 5 = (State of Michigan 2007); 6 =
- 4 (CDC 2008b); 7 = (CFSPH 2009c); 8 = (Friend and Franson 1999); 9 = (OIE 2008d); 10 = (Bennett Undated); 11 = (OIE 2008m); 12 = (CFSPH 2008a); 13 =
- 5 (Wolcott 2007); 14 = (Cross 1992); 15 = (McLean and Ubico 2007); 16 = (Texas Department of State Health Services 2010); 17 = (Leighton and Heckert
- 6 2007); 18 = (CFSPH 2006c); 19 = (CFSPH 2005c); 20 = (Friend and Franson 1999); 21 = (Despommier and Chen 2007); 22 = (Mair 1973); 23 = (Kahn and Line
- 7 2008); 24 = (CFSPH 2010b); 25 = (Wood and Steele 1994); 26 = (Ergönül 2007); 27 = (De Alwis 1999); 28 = (Cross 1992); 29 = (Mackenzie et al. 2004); 30 =
- 8 (Pardigon 2009); 31 = (Desjeux 2004); 32 = (CDC 2007b); 33 = (CFSPH 2010c); 34 = (White 2003); 35 = (USDA-APHIS-VS CEAH CEI 1998); 36 = (Epstein et al.
- 9 2006); 37 = (Cordova et al. 2000); 38 = (CDC 2010f); 39 = (Gage and Kosoy 2005); 40 = (CFSPH 2004b); 41 = (McBride et al. 2007); 42 = (CDC 2010g); 43 =
- 10 (Boyd and Kay 2002); 44 = (Carver et al. 2008); 45 = (Kurkela et al. 2008); 46 = (Hall et al. 2008).

1 A5.1.3.1.1 Hantaviruses

2 Hantaviruses are members of the genus Hantavirus and the viral family Bunyaviridae. They are etiologic 3 agents of human diseases called hantavirus pulmonary syndrome in the New World and hemorrhagic 4 fever with renal syndrome (HFRS) in the Old World and these diseases range from mild to severe. Even 5 in mild cases, these diseases should not be taken lightly. HFRS, e.g., has been thought to cause a large 6 number of human illnesses in Asia and Europe (e.g., as many as 50,000 to 100,000 per year) (Johnson 7 1999) (Figure A5-4). In addition, in China alone, 1,557,622 cases of HFRS were reported between 1950 8 and 2007, resulting in 46,427 deaths (Zhang et al. 2010). Even following the recent implementation of 9 preventive measures, the numbers of HFRS cases and deaths caused by this disease in China remain 10 amongst the highest reported in the world (Zhang et al. 2010). The viruses causing these diseases are 11 thought to be frequently transmitted to humans through the inhalation of rodent excreta (e.g., via 12 aerosolized virus (Padula et al. 2004). These viruses are hosted primarily by rodent hosts, but some 13 insectivore (e.g., shrew) associations with these viruses have been documented as well. Hantaviruses 14 are thought to cause persistent (i.e., the virus is not rapidly cleared from the host) infections in rodents, 15 which is often initiated by a short acute phase (high infectious virus levels) followed by a chronic stage 16 (typically lower virus levels) (Padula et al. 2004). Hantaviruses are generally thought to be transmitted 17 among rodents through interspecific interactions among animals. Although some of these viruses could 18 pose a great threat to human health, they appear to pose little threat to wildlife and livestock health. 19 The primary means of introduction of these viruses into the Micronesia Region are through rodent hosts 20 in cargo on ships and airplanes. Because one *Rattus* spp. could potentially transmit a hantavirus to naïve 21 individuals within this genus, and many islands within the Micronesia Region have large rat populations, 22 select viruses (e.g., Seoul virus) within this genus could become established following their introduction. 23 Because hantaviruses can be found in many different environmental conditions, the climate in much of 24 the Micronesia Region is likely suitable for their introduction. Hantaviruses are examples of wildlife-25 associated diseases that could have both biological and economic consequences. Although these viruses 26 are unlikely to negatively affect native wildlife or livestock, they could cause human disease such as 27 hemorrhagic fever with renal syndrome. Thus, the economic consequences of this group of viruses could 28 entail increased hospitalizations, decreased work and productivity, increased need for laboratory 29 networks, and increased surveillance.



2 3 4

5

Source: CHAART 1999

A5.1.3.1.2 Rabies Virus

6 Rabies virus is a member of the viral family Rhadoviridae and the genus *Lyssavirus*. It can cause severe

7 human disease (typically resulting death) and is known to cause thousands of deaths each year,

8 especially in developing countries (Figure A5-5). The natural hosts of rabies virus are mammals, primarily

9 carnivores and bats. Rabies is primarily transmitted among susceptible individuals through bite wounds.

10 Guam is known to be free of rabies, as is Hawai'i. Wildlife poses a potential threat to the introduction of

11 rabies to Guam through the importation of wildlife (deliberate or not), especially through bats and

12 carnivores. Further, this virus poses a serious threat to human, agricultural, and wildlife health. Of

13 interest, in a recent risk assessment of wildlife importation into the United States, rabies viruses,

14 including zoonotic lyssaviruses, were listed as being able to potentially affect 155 of 190 genera

analyzed (Pavlin et al. 2009). Due to the lack of carnivores in much of the Micronesia Region, the

16 primary wildlife threat of rabies virus spread would appear to be associated with bat and feral

17 carnivores on these islands. However, the small Indian mongoose, *Herpestes javanicus*, is well-

established in parts of Hawai'i (Baldwin et al. 1952); although Hawai'i is rabies free, this species is known

19 to be a major reservoir and vector of rabies on other islands such as Puerto Rico (Everard and Everard

20 1988).

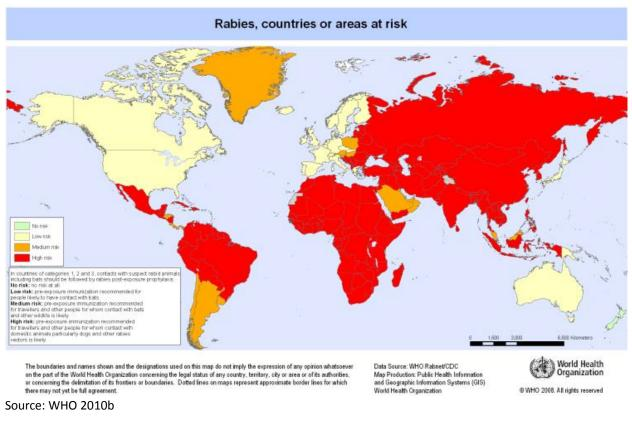


Figure A5-5: Global Distribution of Rabies, Based on Risk to Travelers

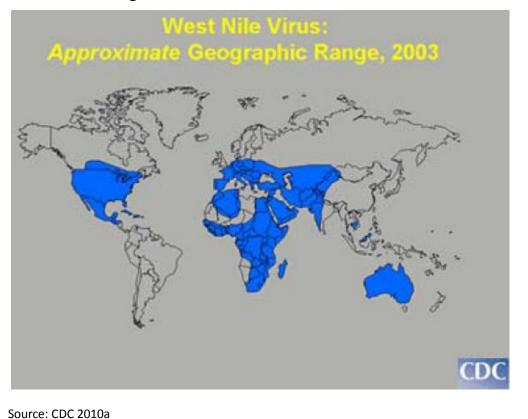
Δ51313

A5.1.3.1.3 West Nile Virus

6 WNV is an arthropod-borne virus (i.e., an arbovirus) of the viral family Flaviviridae that is now common 7 in many regions of the world (Figures A5-6 and A5-7). The normal transmission of WNV is thought to be 8 associated with transmission of the virus from mosquito vectors to certain bird species (McLean et al. 9 2002). The virus is known to be able to cause severe disease in humans, some bird species, and some 10 mammals. The mosquito Aedes albopictus, which is known to have occurred on Guam since 1944 11 (Rozeboom and Bridges 1972), is thought to be an efficient vector of WNV in a laboratory setting (Turell 12 et al. 2005) (see Table A5-10). Although Guam does not have a rich avian fauna, some islands in the 13 Micronesia Region still possess many avian species. Thus, this virus could pose a threat for some of 14 these species if it were to be introduced into an area with competent vectors through the introduction 15 of mosquitoes or viremic birds. For example, workers have estimated that a small number of WNV 16 infected mosquitoes could reach Hawai'i by airplane each year following the expansion of this virus to 17 the western United States and that U.S. exemptions of guarantine regulations (at the time of publication 18 or earlier) could lead to the inadvertent importation of a small number of viremic birds each year 19 (Kilpatrick et al. 2004). If introduced, WNV could have a severe biological impact on some bird 20 populations in the Micronesia Region, such as the limited native bird populations on Guam which have 21 already had severe population declines and extinctions due to the introduction of invasive species. In 22 addition, a severe biological consequence exists in terms of human health and safety from this virus if 23 the appropriate mosquito vectors are present on the island in question. Testing of 108 avian serum

2 3

- 1 samples and 2 pig serum samples collected in early 2010 by our group on Guam and Saipan were all
- 2 negative for generic flaviviruses (Franklin et al. unpublished data), which suggested that WNV was not
- 3 present in the samples we tested.





5 6





1

3 Source: CDC 2010a

Figure A5-7: Global Distributions of JEV

Table A5-10:	Native and Introduced Mosquito Species in Guam and CNMI
--------------	---

Distribution Anatahan Island Saipan and Guam Guam, CNMI Guam, CNMI Guam, Rota, Saipan, and Tinian Guam, CNMI	pathogen transmission None found None found None found None found None found None found	Global distributionBelongs to a group found throughout Australian, Papuan, Oriental, Indomalayan, South and West Pacific regionsIndomalayan, South and West Pacific regionsMicronesia RegionMicronesia RegionMicronesia RegionGuam, Rota, Saipan, Tinian	References ^b 1,3,4 1,4 1,4 1,3,4
Saipan and Guam Guam, CNMI Guam, CNMI Guam, CNMI Guam, Rota, Saipan, and Tinian Guam, CNMI	None found None found None found None found	Australian, Papuan, Oriental, Indomalayan, South and West Pacific regions Micronesia Region Micronesia Region Micronesia Region	1,4 1,4 1,3,4
Saipan and Guam Guam, CNMI Guam, CNMI Guam, CNMI Guam, Rota, Saipan, and Tinian Guam, CNMI	None found None found None found None found	Australian, Papuan, Oriental, Indomalayan, South and West Pacific regions Micronesia Region Micronesia Region Micronesia Region	1,4 1,4 1,3,4
Guam, CNMI Guam, CNMI Guam, Rota, Saipan, and Tinian Guam, CNMI	None found None found None found	Micronesia Region Micronesia Region	1,4 1,3,4
Guam, CNMI Guam, Rota, Saipan, and Tinian Guam, CNMI	None found None found	Micronesia Region	1,3,4
Guam, Rota, Saipan, and Tinian Guam, CNMI	None found		
Saipan, and Tinian Guam, CNMI		Guam, Rota, Saipan, Tinian	
,			1,4
	None found	Guam, CNMI	1,4
Guam, CNMI	Japanese encephalitis	<i>C. annulirostris</i> has a broad distribution in Pacific	1,3,4
DUCTIONS			
Guam, Saipan	Japanese encephalitis, Dirofilariasis	Cosmotropical	1,2,3,4
Guam, Saipan	St. Louis encephalitis, Japanese encephalitis, Chikungunya fever, Avian malaria	Cosmotropical	1,2,3,4
NS	•		
Guam, Saipan	Malaria	Species extends from Malaya and Java to Taiwan and Philippines	1,3,4
Guam	Japanese encephalitis	Widespread in Asia and found to be naturally infected with two strains of JEV in Thailand	1,2,4
Guam	Japanese encephalitis	Widespread in Asia	1,2,4
Guam	Malaria vector in Philippines	Philippines	1,4
TIONS		· · · · · · · · · · · · · · · · · · ·	
Guam, Rota, Saipan and Tinian	None found	Endemic to Saipan and Tinian. Introduced onto Guam and Rota	1,3,4
	UCTIONS Juam, Saipan Juam, Saipan Juam, Saipan Juam Juam Juam Juam Juam JONS Juam, Rota, aipan and Tinian	DUCTIONS Juam, Saipan Japanese encephalitis, Dirofilariasis Juam, Saipan St. Louis encephalitis, Japanese encephalitis, Japanese encephalitis, Chikungunya fever, Avian malaria JS Juam, Saipan Malaria Japanese encephalitis Juam, Saipan Malaria Japanese encephalitis Japanese encepha	Image: Second

		Potential diseasethrough		.
Species	Distribution	pathogen transmission	Global distribution	References ^b
Aedes albopictus ^a	Guam, Saipan	Dengue fever, Chikungunya fever, select hemorrhagic fevers, Japanese encephalitis, yellow fever, West Nile fever,	Abundant on many Pacific islands and responsible for Dengue epidemics on Guam	1,2,3,4
Culex sitiens	Guam, Saipan	western equine encephalitis Japanese encephalitis	Wide distribution through S. Pacific islands, Oriental, Papuan, Australian, Afrotropical and Palearctic areas	1,2,3,4
Aedeomyia catastica Guam		None found	Distributed from India and Philippines to Fiji and North Australia	1,4
Culex Guam, Saipan tritaeniorhynchus		Japanese encephalitis, Chikungunya fever, Sindbis fever	Widely distributed in Oriental, Afrotropical and Asian areas. Most important vector of Japanese encephalitis in Oriental region. Potentially involved in Japanese encephalitis outbreak in Saipan in 1990	1,2,3,4
Mansonia uniformis Guam		Chikungunya fever	Old World tropics	1,2,4
Armigeres subalbatus Guam		None found	Widely distributed through Oriental region	1,4
Culex fuscanus Guam, Saipan		Japanese encephalitis	Records of occurrence on Saipan/Rota. Widely distributed through Oriental region, Asian Palearctic, and Pacific islands	1,3,4
Anopheles vagus Guam Malaria		Malaria	India, China, Indonesia, Borneo, and Philippines	1,2,4
Anopheles subpictus Guam		Malaria	Middle East to India, Indonesia, New Guinea, Philippines	1,2,4

^a Since the eradication of Aedes aegypti in 1945, A. albopictus has filled the A. aegypti niche and could be responsible for future Dengue outbreaks on Guam.

^b Reference codes: 1 = (Ward 1984); 2 = (Knechtges 1989); 3 = (Mitchell et al. 1993); 4 = (Nowell 1977).

1 2

1 A5.1.3.1.4 Highly Pathogenic Avian Influenza

- 2 Avian influenza is a highly contagious disease of birds caused by influenza viruses from the family
- 3 Orthomyxoviridae, genus *Influenzavirus* A. AIVs are found worldwide and are closely related to human
- 4 and swine influenza viruses. While there are three influenza types–influenza A, influenza B, and
- 5 influenza C–all avian influenzas are type A. AIVs are a threat to humans, poultry, and wild birds. Humans
- 6 can be directly infected with AIVs and these viruses have the potential to recombine with mammalian
- 7 influenza virus strains to form novel strains that readily transmit between humans and have pandemic
- 8 potential. Poultry may experience reduced productivity or mass die-offs in response to different AIV
- 9 strains. Moreover, wild birds can suffer severe disease from some AIV strains.
- 10 The primary reservoirs for AIVs are wild birds, especially waterfowl, seabirds, and shorebird species.
- 11 AIVs have been isolated from more than 90 species and 13 orders of birds (CIDRAP 2010). Wild birds
- 12 have been associated with all known subtypes of Influenza A viruses. While wild birds are the natural
- 13 hosts for Influenza A viruses, many mammals such as humans, cats, dogs, pigs, horses, marine mammals,
- 14 mice, and rats are spillover species that can become infected with the low pathogenic strains of the
- 15 virus.
- 16 AIVs generally cause little or no disease in wild birds, but may cause significant disease in poultry. The
- 17 pathogenicity of an AIV is based on its ability to cause severe morbidity or mortality to poultry. Low
- 18 pathogenic AIVs (LPAIV) cause mild disease in poultry whereas AIVs (HPAIV) cause significant disease
- and/or death in poultry. HPAIV that cause significant disease in poultry species may cause little or no
- 20 disease in wild birds which can be asymptomatic spreaders of the virus. Alternatively, HPAIV may cause
- 21 severe illness and death in wild species.
- 22 Influenza viruses are very dynamic and have a high capacity to evolve. Viral evolution generally occurs
- via small genetic changes over time or via abrupt changes in response to novel environments. HPAIV are
- 24 thought to develop when poultry species are exposed to LPAIV from wild birds and the virus undergoes
- a major change in response to a different host species. Alternatively, novel influenza viruses can also
- 26 evolve via genetic reassortment which occurs when a host species is infected with more than one strain
- 27 of influenza virus and the two viruses recombine into a new strain. Although wild birds may become
- 28 infected and transmit HPAIV, they are not associated with the development of HPAIV strains. To date, all
- 29 HPAIV have been subtypes including an H5 or H7 hemagglutinin surface protein.
- 30 While AIVs are closely related to human influenza A viruses, human and avian virus strains exhibit
- 31 significant genetic differences. Currently only subtypes H1N1, H1N2, and H3N2 are readily transmitted
- 32 between humans. Nonetheless, some AIVs, including H5N1, H7N2, H7N3, H7N7, H9N2, and H10N7, have
- been known to cause human infections. Serological testing has shown human exposures to H3, H4, and
- H6 subtypes. HPAIV do not readily transmit to humans, but humans can become infected with these
- 35 viruses. HPAIV infections in humans can cause disease symptoms that range from mild to severe.
- 36 Similarly, LPAIV do not generally infect humans and the infections that do occur are usually limited to
- 37 people that have extended and direct contact with birds. Most humans infected with LPAIV are
- 38 asymptomatic or develop conjunctivitis. However, in some cases, LPAIV infections have been known to

- 1 cause influenza-like symptoms. An influenza pandemic occurs when a novel subtype is introduced into
- 2 the human population, the novel virus causes serious illness, and the virus spreads easily from person to
- 3 person.
- 4 While a novel influenza virus can evolve at any time, currently the major avian influenza threat is from
- 5 highly pathogenic Asian-strain H5N1. This virus was originally detected in Hong Kong in 1997 and re-
- 6 emerged as an outbreak that began in poultry in Southeast Asia in 2003. The virus has spread to
- 7 domesticated and wild birds in Asia, Europe, the Pacific, the Middle East, and Africa and is now
- 8 considered endemic in Southeast Asia (Figure A5-8 and A5-9). To date, highly pathogenic Asian-strain
- 9 H5N1 has been associated with the death or depopulation of tens of millions of poultry, severe disease
- in some wild birds, and more than 500 human cases (including nearly 300 deaths). As of July 2010,
- 11 human cases have occurred in Indonesia (166), Vietnam (119), Egypt (109), China (39), Thailand (25),
- 12 Turkey (12), Cambodia (10), Azerbaijan (8), Iraq (3), Pakistan (3), Bangladesh (1), Djibouti (1), Myanmar
- 13 (1), and Nigeria (1) (WHO 2010a). For obvious reasons, the introduction of this virus into the Micronesia
- 14 Region could have devastating economic effects due to loss of tourism revenue.

15Figure A5-8:Global Distribution of Asian-Strain H5N1 AIV Detected In Poultry and Wild16Birds, Including Fatalities

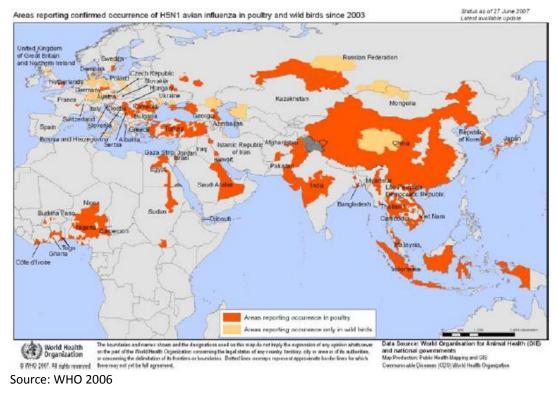
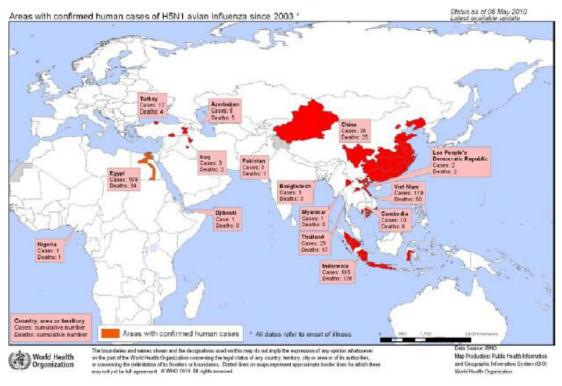


Figure A5-9: Global Distribution of Asian-Strain H5N1 AIV Detected In Human Cases, Including Fatalities



3

Source: WHO 2006

4 5

6 The primary shedding pathway in wild birds is fecal excretion of the virus accompanied by some

7 respiratory shedding. Shedding in feces versus respiratory tissues can vary by strain. For example, the

8 highly pathogenic Asian-strain H5N1 virus has been found to exhibit higher shedding rates in

9 oropharyngeal swabs compared to cloacal swabs. Feces deposited in water (ponds, lakes, reservoirs, and

10 streams) by wild birds are most hazardous when the virus does not become diluted due to large water

volume and/or movement. The virus can be transmitted to suitable hosts by ingestion of contaminated

12 water, eye contact with contaminated water, or possibly by inhalation of aerosols.

Avian influenza infection occurs by direct contact with infected individuals via their feces or respiratory secretions or contact with contaminated materials (vehicles, clothing, shoes, food, water, crates, and cages). Transmission can also occur from contact with tissues from an infected animal. Virus can be moved by wild bird movement or transportation of infected birds, or it can be transported on humans

and their machines. Aerosol transmission is unlikely, but may occur in enclosed, high density poultry

- 18 operations. Vertical transmission is unlikely because virus causes egg death such that exposed eggs do
- 19 not hatch. However, transmission can occur if chicks are exposed to broken infected eggs. Currently it is
- 20 unknown whether HPAIV can become endemic in wild birds or if infections are a result of spillover from
- 21 infected poultry.

- 1 Cool temperatures and the presence of organic material favor long term AIV survival in the
- 2 environment. Different subtypes and conditions lead to differential virus survival. Virus can persist for
- 3 long periods in water. Webster et al. (1978) were able to detect virus for up to 32 days at 4° C and for 4
- 4 days at 22° C. More recently, Stallknecht et al. (1990) found that AIV could persist for 207 days in
- 5 distilled water at 17°C and 102 days at 28°C. Brown et al. (2009) found that pH, temperature, and
- 6 salinity affect the survival of AIVs. Virus is viable in liquid feces for 30 to 35 days at 4° C and for 7 days at
- 7 20° C (Webster et al. 1978). LPAIV H7N2 persists for up to 2 weeks in feces and on cages, and
- 8 composting kills most strains of AIV within 10 days (OIE 2009m).
- 9 Capua and Alexander (2004) summarized global avian influenza outbreaks and showed that the number
- 10 of outbreaks has been increasing over the last decade (Table A5-11).
- 11

Table A5-11:	Major HPAI Outbreaks in Poultry
--------------	---------------------------------

Year	Subtype	Location	Impact	Comments
1983	H5	United States	17 million birds depopulated	Similar LPAIV had been detected in the previous 6 months (Swayne 2008)
1994- 2003	H5N2	Mexico	Nearly 1 billion birds sick or culled	
1995- 2003	H7N3	Pakistan	3.2 million birds died in 1995	Outbreak controlled via vaccination
1997	H5N1	Hong Kong	1.5 million birds depopulated/died in 3 days	18 human cases with 6 deaths; first human case of H5N1 infection
2002	H7N3	Chile	618,00 birds depopulated on one farm	First report of HPAIV in South America
2003	H7N7	Netherlands	30 million birds depopulated/died; 255 infected flocks	Spread to Belgium; outbreak rapidly controlled
2003- 2010	H5N1	Asia, Europe, Africa	Panzootic; Nearly 300 million birds depopulated/died	Now considered endemic in Southeast Asia, more than 500 human cases and nearly 300 deaths
2004	H5N2	United States		
2004	H7N3	British Columbia	More than 19 million birds depopulated/died	Two human cases (conjunctivitis)
2005	H7	North Korea	Approximately 200,000 birds depopulated/died	

12 Source: Capua and Alexander 2004

14 A5.1.3.1.5 Japanese Encephalitis

- 15 Japanese encephalitis is a disease caused by the arthropod-borne Japanese encephalitis virus (JEV)
- 16 which is a member of the genus *Flavivirus* in the family Flaviviridae. Japanese encephalitis is a significant
- 17 public health concern in Asia. While the majority of infections cause subclinical disease, acute
- 18 encephalitis may occur and can result in permanent neurologic damage and mortality rates up to 60%
- 19 (CDC 2010a). JEV is widespread in eastern, southeastern and southern Asia with 30,000 to 50,000 cases

¹³

- 1 reported annually (Umenai et al. 1985). Major epidemics have occurred in China, Korea, Japan, Taiwan,
- 2 and Thailand and minor epidemics have occurred in Vietnam, Cambodia, Myanmar, India, Nepal, and
- 3 Malaysia (see Figure A5-9). Epidemics are typically controlled by vaccination which can result in
- 4 significant economic impacts due to the high cost of the vaccine. JEV has been spreading both eastward
- 5 and westward (Mackenzie 2007). Currently Japanese encephalitis has spread to Indonesia, New Guinea,
- 6 and Northern Australia. While not currently established in the Micronesia Region, an outbreak occurred
- 7 in Guam in 1947/1948 (Hammon et al. 1958) and in Saipan in 1990 (Mitchell et al. 1993; Paul et al.
- 8 1993).
- 9 Wild birds, especially members of the family Ardeidae (herons and egrets) are the primary enzootic host
- 10 species for JEV and mosquitoes are the primary vector. Wild birds do not generally exhibit clinical
- disease associated with JEV infection, but infected birds develop high viremias. Pigs are considered to be
- 12 a primary amplifying host for the virus and an important host species associated with Japanese
- 13 encephalitis outbreaks in humans.
- 14 In endemic areas in the tropics JEV is continuously transmitted between birds, pigs, and mosquitoes.
- 15 Humans become infected as a result of being bitten by an infected mosquito. One of the main mosquito
- 16 vectors is *Culex tritaeniorhynchus*, which is currently established in Guam and Saipan (Nowell 1977;
- 17 Ward 1984; Knechtges 1989; Mitchell et al. 1993). The virus is maintained by mosquitoes becoming
- 18 infected by taking a blood meal from wild birds and pigs infected with JEV. Infected mosquitoes can then
- 19 transmit the virus to susceptible wild birds and pigs where the virus replicates.
- 20 Definitive introduction pathways for the previous Japanese encephalitis outbreaks in Guam and Saipan
- 21 were not determined. Possible routes (Paul et al. 1993) are viremic mammals or birds, introduction of
- infected mosquitoes or their eggs, or the movement of a viremic human. Some workers (Paul et al.
- 23 1993) also note that CNMI hosts several migratory bird species that migrate from Japanese encephalitis-
- 24 endemic countries to CNMI, such as the black-crowned night heron, the plumed egret, and the cattle
- egret–all of which have the potential to develop adequate viremias for infecting mosquitoes (Buescher
- et al. 1959). Likely routes of JEV introduction or re-introduction include migratory birds (Van Den Hurk et
- al. 2009), migratory bats (Nga et al. 2004), especially fruit bats (Sulkin and Allen 1974), windblown
- 28 mosquitoes (Ming 1993; Ritchie and Rochester 2001), and incidental transport of infected mosquitoes
- 29 on aircraft (Haseyama et al. 2007).

30 A5.1.3.1.6 Avian Malaria

- Avian malaria is a parasitic disease caused by protozoans in the genus *Plasmodium* that can infect birds.
- 32 *Plasmodium* parasites belong to the Haemosporidia family. The parasites reproduce in avian red blood
- cells and if parasite loads becomes high enough red blood cells are lost and anemia may occur. The
- 34 parasites are not transmitted directly between birds, but are moved between hosts by mosquito vectors
- 35 (see Table A5-10), such as *Culex quiquefasciatus*. More than 40 *Plasmodium* species have been
- 36 described, but the primary species of concern in the Micronesia Region is *P. relictum*, which was
- 37 introduced into the Hawai'ian Islands and has been associated with significant population declines in
- 38 endemic Hawai'ian birds. While *Plasmodium* species are common in many continental areas, the

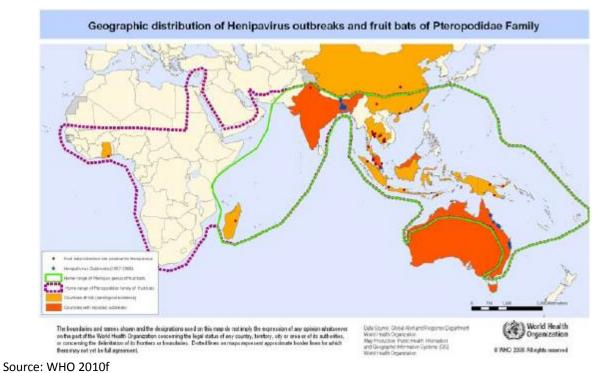
- 1 mosquitoes that transmit the parasite were traditionally absent in most island archipelagos such that
- 2 many endemic island bird species evolved in the absence of the parasites and are currently assumed to
- 3 be highly susceptible to morbidity and mortality associated with avian malaria infection.
- 4 The distribution of *P. relictum* on the Pacific islands has not been well characterized. Jarvi et al. (2003)
- 5 found a high prevalence of *P. relictum* in American Samoa along with stable bird populations. Due to the
- 6 presence of endemic mosquito vectors, the authors suggest *Plasmodium* is endemic in American Samoa.
- 7 Steadman et al. (1990) did not detect *Plasmodium* species in the Cook Islands and Savidge (1984) did not
- 8 find *Plasmodium* on Guam. Tompkins and Gleeson (2006) recently showed that *P. relictum* is common in
- 9 New Zealand, but additional study is needed to determine whether it is endemic or introduced.
- 10 The pathogen (*Plasmodium relictum*) causing avian malaria is considered one of the 100 worst invasive
- species on the globe (Lowe et al. 2000). While many birds are susceptible to *Plasmodium* infection,
- 12 perching birds (Passeriformes) are primarily affected. *Plasmodium* may be a serious threat to endemic
- 13 Micronesian birds if those species have not evolved in the presence of this parasite.
- 14 Haemoproteus is another protozoan avian blood parasite genus in the Haemosporidia family. These
- 15 parasites are represented by more than 140 species, many of which are host specific. Haemoproteus
- species are transmitted primarily by mosquitoes, but also by some midges and louses. Haemoproteus
- 17 infections are generally associated with subclinical infections and are considered less of a threat than
- 18 *Plasmodium* species. Nonetheless, Haemoproteus infections may cause significant disease in some
- 19 species and have been known to cause significant declines in poultry productivity and in some cases
- 20 mortality rates can be as high as 20%. Infections with Haemoproteus are sometimes referred to as
- 21 pseudomalaria.
- 22 Preliminary screening of more than 100 avian serum samples collected by our group in early 2010 on
- 23 Guam and Saipan is currently ongoing for avian blood parasites (Franklin et al. unpublished data). The
- 24 blood samples (n=138) were screened for infection based on the presence of blood parasite DNA. The
- 25 proportion of samples provisionally positive in this initial screen was between 46.4% and 85.5%.
- 26 Suspected positives from Guam include several introduced species including the Philippine turtle-dove,
- 27 Eurasian tree sparrow, and bobwhite quail. Two yellow bittern, a common species on Guam, were also
- suspected blood parasite positives. Subsequent testing on 30 samples from Saipan confirmed 53.3% to
- 29 be infected with *Plasmodium* species. These confirmed samples include several bridled white-eyes
- 30 which are endemic and currently listed as endangered. Confirmatory results for all samples are still
- 31 pending.

32 A5.1.3.1.7 Henipaviruses

- 33 Henipaviruses are zoonotic paramyxoviruses (family Paramyxoviridae) of the genus *Henipavirus* (Halpin
- et al. 2000; Harcourt et al. 2000). The genus *Henipavirus* was first described based on the emergence of
- two new viruses, Hendra virus, which first emerged in Australia in 1994, and Nipah virus, which first
- 36 emerged in Malaysia in 1998/1999. Although Hendra virus has remained confined to northeast
- 37 Australia, Nipah virus was subsequently detected in other Asian countries, including India and

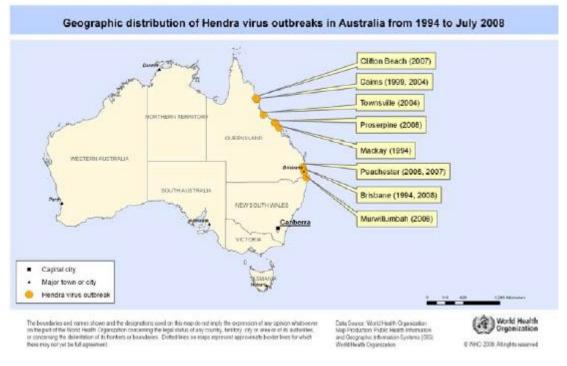
- 1 Bangladesh (Figures A5-10 and A5-11). The two viruses are similar in that they first emerged in domestic
- 2 animals (which served as amplifier hosts), were subsequently transmitted to humans, and have fruit
- 3 bats of the genus *Pteropus* as natural reservoirs (Epstein et al. 2006).

Figure A5-10: Known Distribution of Henipavirus Outbreaks, Mostly Nipah Virus and Hendra Virus



6 7 8

Figure A5-11: Geographic Distribution of Henipavirus Outbreaks Currently Confined to Northeast Australia



3

1 2

Source: WHO 2010d

4 5

Both Hendra and Nipah viruses appear to be relatively stable in the environment. These viruses can
survive for days in fruit bat urine and contaminated fruit juice, have a wide pH tolerance (4.0 to 10.0),
and are inactivated only at high temperatures for relatively long periods (60°C for 60 minutes) (OIE

9 2010f). Fruit bats are the natural reservoirs for both Hendra and Nipah viruses and generally show no

10 signs of infection (i.e., are asymptomatic) from either virus.

- 11 Hendra virus was first discovered in 1994 when it caused an outbreak of severe, acute respiratory
- 12 disease in domestic horses on two farms in Queensland, Australia (Murray et al. 1995, Mackenzie et al.
- 13 2003). During these initial outbreaks, three humans in contact with the horses contracted the disease
- 14 and two died from it (Field et al. 2007). Since then, eight more outbreaks have occurred in horses, all in
- 15 northeast Australia (see Figure A5-11; Field et al. (2007)). Three of these outbreaks involved six human
- 16 cases, with a case fatality rate of 50% (WHO 2009c). Thus far, horses have been the only domestic
- animals that have been naturally infected, with a case fatality rate of about 75% (WHO 2009c). The
- 18 incubation period is 8 to 16 days for horses and 5 to 14 days for humans; there are no drugs or vaccines
- 19 available to treat Hendra virus infection in either horses or humans (WHO 2009c).
- 20 Nipah virus was first discovered in pigs in Ipoh, Malaysia in 1998/1999 and was subsequently
- 21 transmitted to humans. It was first identified as a swine respiratory and neurological disease, which
- spread throughout the Malaysian peninsula (Epstein et al. 2006). In the initial outbreak, 1.1 million pigs
- were destroyed and 105 (39.6%) of the 265 humans infected with this virus died (mostly adult male

- 1 Chinese farmers in contact with pigs) (Mackenzie et al. 2001; Field et al. 2007). Another outbreak
- 2 occurred during 1999 among slaughterhouse workers in Singapore, where 80% of the pigs slaughtered
- 3 came from Malaysia (Ling 1999; Chan et al. 2002). Nipah virus has since been detected in five outbreaks
- 4 in Bangladesh and one outbreak in India between 2001 and 2005 (Wang et al. 2008b). These outbreaks
- 5 involved 168 human cases with a case fatality rate of 67 to 92% (Wang et al. 2008b). Infections during
- 6 these outbreaks were also reported in domestic dogs, cats, horses, and goats (OIE 2010f). Average
- 7 incubation period in humans is 4 to 20 days (WHO 2009e).
- 8 Fruit bats of the genus *Pteropus* have been implicated as the likely reservoir in the outbreaks of Nipah
- 9 virus in both pigs and humans. The virus has been detected in urine collected under fruit bat roosts and
- 10 in fruits partially eaten by free-ranging fruit bats, suggesting two modes of transmission to pigs and
- 11 humans (Tee et al. 2009). Nipah virus and antibodies have been detected in fruit bats from Thailand,
- 12 Cambodia, Indonesia, Malaysia, Bangladesh, and India, suggesting widespread dissemination of the virus
- 13 in fruit bat populations (especially Pteropus) in Southeast and South Asia (Reynes et al. 2005; Field et al.
- 14 2007; Tee et al. 2009). Nipah virus has been classified as a potential agent of bioterrorism because it is
- an extremely pathogenic organism, with no vaccines or drugs to treat infections (Lam 2003).
- 16 Hendra and Nipah virus infections can result in extremely high mortality rates in both domestic livestock
- and humans but generally do not cause clinical signs in fruit bats of the genus *Pteropus*, which appear to
- 18 be the natural reservoirs for these viruses. The linkage of these viruses with fruit bats is cause for
- 19 concern when viewed in terms of the Micronesian fruit bat trade.

20 A5.1.3.1.8 Newcastle Disease Virus

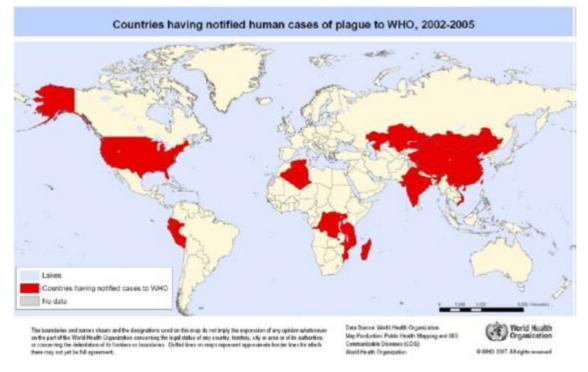
- 21 Newcastle disease is caused by viruses in the genus *Avulavirus* in the family Paramyxoviridae. This is a
- 22 complex of viruses with nine serotypes and five pathotypes (Alexander 2009). Generically, the virus
- 23 causing Newcastle disease is referred to as NDV (used here) or avian paramyxovirus. Natural or
- experimental infection of NDV has been demonstrated in 241 avian species from 27 (54%) of the 50
- 25 taxonomic orders of birds.
- 26 Domestic poultry and wild birds are infected by NDV, with the effects of infection dependent on the
- 27 serotype and pathotype. Although a wide variety of wild birds can remain asymptomatic when infected
- 28 (Alexander 2009; Coffee et al. 2010), poultry and some wild birds, such as certain passerine species,
- 29 Galliformes, crows and ravens, pigeons, and parrots, may exhibit severe mortality, depending on the
- 30 NDV strain (OIE 2010f). Humans are rarely infected and, when infected, show mild symptoms. Thus, NDV
- 31 is primarily of concern in the Micronesia Region because of effects on poultry and native wild birds,
- 32 especially pigeons (order Columbiformes).
- 33 Transmission occurs via direct contact with the secretions of infected birds which can be ingested (most
- likely) or inhaled; transmission may also occur by way of fomites from feed, water, or equipment. Virus
- 35 survival is enhanced by the presence of feces (Alexander 2009).

1 **A5.1.3.1.9** *Plague*

- 2 The effect of plague on humanity has had a long history. It has been estimated that this disease may
- 3 have caused more than 200 million deaths (WHO 2005a). Significant plague foci are currently recognized
- 4 in Africa, Asia, North America, and South America (WHO 2005a; Meerburg et al. 2009) (Figure A5-12).
- 5 Notably, the observation of human cases of plague following decades of inactivity does not always mean
- 6 that plague foci are re-emerging, as Yersinia pestis bacteria have been thought to be naturally
- 7 maintained and circulated at low levels with no obvious indication of disease in the rodent populations
- 8 (Duplantier et al. 2005).

9

Figure A5-12: Global Distribution of Human Cases of Plague, 2002–2005



10 11 12

- Source: WHO 2006
- 14 Plague is a rodent-associated, flea-borne infectious disease caused by the bacterium Yersinia pestis (CDC 15 2010f). Overall, this organism is found in rodents and their fleas in many regions of the world (WHO 16 2005a). Human plague infections are typically associated with being bitten by a rodent flea infected with 17 Yersinia pestis or by handling an infected rodent or other animal (WHO 2005a; CDC 2010f). Over 200 18 species of mammals (typically rodents and lagomorphs) are known to have been naturally infected with 19 Yersinia pestis (Gage and Kosoy 2005; WHO 2005a), although only a small number of these species that 20 have been exposed to the bacterium are considered significant hosts (Gage and Kosoy 2005). Untreated 21 plague has high case fatality rates (WHO 2005a). Globally, there are typically 1,000 to 3,000 human 22 cases of plague reported annually (CDC 2010f).

1 A5.1.3.1.10 Tick-borne Encephalitis

2 Tick-borne encephalitis is a zoonotic disease caused by the tick-borne encephalitis virus (TBEV). TBEV is a 3 member of the genus Flavivirus, family Flaviviridae and is endemic throughout much of Europe and far-4 eastern Asia. Three main subtypes of TBEV have been identified: European, Siberian, and far-eastern 5 (reviewed by Gritsun et al. 2003). While a majority of infections are asymptomatic, the reported case 6 mortality rates for tick-borne encephalitis are approximately 1 to 2% for European subtype infections, 2 7 to 3% following Siberian subtype infections, and as high as 20 to 40% in far-eastern subtype infections 8 (Gritsun et al. 2003; Mandl 2005). In terms of morbidity, TBEV is second only to JEV among neurotropic 9 flavivirus infections (reviewed by Lindquist and Vapalahti 2008). Safe and effective TBEV vaccines are 10 available but, with the exception of Austria, vaccination campaigns have had limited success due to cost 11 and necessary booster vaccinations (Gritsun et al. 2003).

12 TBEV is transmitted primarily through the bite of an ixodid tick. *Ixodes ricinus* is responsible for most

13 TBEV transmission in western Europe, while *I. persulcatus* is the primary vector in Siberia and the far-

east (Lindquist and Vapalahti 2008). The maintenance cycle for TBEV primarily involves ixodid ticks

15 feeding on small rodents. Rodents appear to act as both an amplifying host and a reservoir host for the

virus because they can maintain chronic infections throughout the year (Süss 2003; Bakhvalova et al.

17 2006). Humans, large mammals, and birds are also hosts for these same ticks, but are not primary

18 contributors to the TBEV maintenance cycle.

19 Tick-borne encephalitis may be considered an emerging disease as the geographic distribution of TBEV

and list of competent Ixodes vectors seem to be expanding (Kim et al. 2008; Lu et al. 2008). Generally

21 TBEV is isolated from areas with temperature ranges from 6°C to 25°C, humidity >85%, and a high

22 density of rodent hosts. However, even within areas where lxodes vectors and rodent hosts are

abundant, TBEV is found only in small foci indicating that other environmental factors may be key in

24 predicting the risk of TBEV in an area (Lindquist and Vapalahti 2008). It is hypothesized that climate

change, social, political, ecological, economic, and demographic factors including changes in land use are

also factors that may contribute to increased incidence and risk of TBEV infection (reviewed by

27 Mansfield et al. 2009). Thus far Ixodes species have not been isolated from Guam, but *I. mindanensis* has

28 been reported on the island of Palau (Kohls 1957) suggesting that these vectors could thrive in the

29 Micronesia Region if introduced. The presence of rodent hosts, tick vectors, and suitable climate could

30 present a risk of TBEV introduction into Guam.

31 A5.1.3.2 Novel Hosts

Some of the vertebrate species in the Micronesia Region are found only on certain islands at this point in time. The musk shrew, *Suncus murinus*, provides a good example. The initial introduction of *Suncus murinus* into Guam has been hypothesized to have occurred through cargo materials from ports in the Philippines (Peterson Jr. 1956). Considering its relatively recent introduction into Guam, this species may be of considerable risk for introduction into additional islands in the Micronesia Region, although it does occur on more islands than Guam at present. Further, this species is known to play a role in plague cycles in select locations (Duplantier et al. 2005) and is known to host a hantavirus (Calisher et al. 2003).

- 1 As of 1999, Philippine deer (Cervus mariannus) were known to occur on four islands in the Micronesia
- 2 Region: Guam, Rota, Saipan, and Pohnpei, with populations thought to be increasing on Guam and
- 3 stable or declining on the other islands at that time (Wiles et al. 1999). The introduction of pathogens
- 4 affecting this species is unlikely through wildlife-related means. However, this species could potentially
- 5 be a host of various pathogens affecting deer and related species in other regions of the world,
- 6 dependent on the introduction of the pathogen and, in some cases, the appropriate vector. Some
- 7 examples include chronic wasting disease, epizootic hemorrhagic disease, and bovine tuberculosis.
- 8 There are many avian species on some islands in the Micronesia Region. Some of these are endemic to
- 9 certain islands. As such, many of the avian species on some these islands have never been exposed to
- 10 some of the pathogens that have affected birds in other regions of the world (i.e., highly pathogenic
- 11 H5N1 AIV and WNV).

12 A5.1.3.3 Potential Trade Partners

- 13 During the past decade, Guam imported commodities from several countries, many of which were from
- 14 Asia. Tourism is a large industry in the Micronesia Region, with the majority of tourists originating from
- 15 Asian countries for several islands. In terms of the risk of introducing diseases associated with wildlife
- 16 into the Micronesia Region, movements between Asia and the Micronesia Region are of particular
- 17 concern because of the number and rate of emerging zoonotic diseases originating from wildlife species
- 18 in that region (Mackenzie et al. 2001; Jones et al. 2008). It is anticipated that trade and tourism will
- 19 continue with many of the countries that Guam currently trades with during and after the DoD
- 20 relocation. In addition, the relatively close proximity of many Asian countries to several islands in the
- 21 Micronesia Region may facilitate future trade among these countries.
- 22 The anticipated military relocation on Guam will likely increase construction on this island via increased
- residences and support facilities. It is anticipated that this may result in a large influx of temporary
- 24 workers, possibly from Asian countries. Along with these foreign workers, wildlife products may be
- 25 imported (legally and illegally), which are culturally significant to some of these temporary workers.

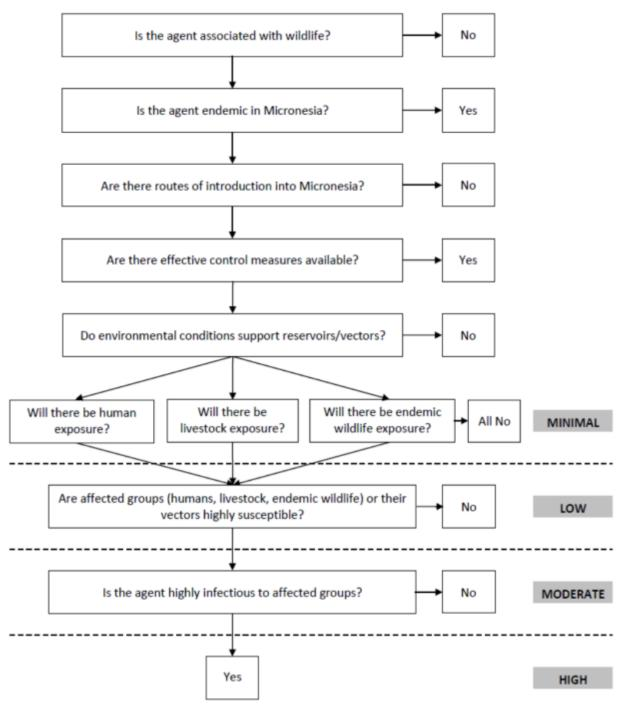
26 A5.2 RISK ASSESSMENT

27 A5.2.1 General Approach

- The risk associated with the 10 wildlife-associated pathogens outlined in Section A5.1.3 was assessed following the general procedures outlined by Morgan et al. (2009) for estimating risk for emerging infectious diseases. We focused on these 10 pathogens as they are all associated with Pacific Rim countries that are the most likely trade partners with the Micronesia Region. These pathogens do not
- 32 represent a comprehensive list of possible pathogens that may enter the Micronesia Region as a result
- 33 of the military relocation. Rather, they represent the pathogens that we identified as representing
- 34 potential threats based on the properties of the pathogen in question and the ecology of its host(s).
- 35 Other potential pathogens are described in Table A5-9. Moreover, emerging pathogens that may
- 36 become important in the future are not addressed in the following analyses.

- 1 We adapted the Morgan et al. (2009) approach from a focus on human disease potential to disease
- 2 potential in humans, livestock, and endemic wildlife species from wildlife-associated diseases. In
- 3 general, Morgan et al. define risk as the product of the probability that a new infection occurs in the
- 4 area of interest and the potential impact of the infection. The method uses a series of decision questions
- 5 in a flow chart format to determine a qualitative estimate of risk for 1) the probability that an agent will
- 6 cause an infection in the area of interest and 2) the potential impact of the agent.
- 7 The risk assessment tool comprises two flow charts (Figure A5-13 and Figure A5-14) thqt characterize
- 8 the pathogen of interest and assign a level of risk (minimal, low, moderate, high, or very high) based on
- 9 the answers to the series of questions associated with each chart. The first flow chart addresses the
- 10 Probability of Infection as a function of a series of eight questions aimed at assessing the likelihood that
- 11 a pathogen will be introduced and the probability that the agent could be maintained based on
- 12 environmental conditions, host availability, and host infectiousness. In this risk assessment, the
- 13 probability of infection refers to the probability of an infectious agent causing infection in the
- 14 Micronesia Region in human populations, livestock populations, or endemic wildlife populations. The
- 15 specific questions in the Probability of Infection flow chart aimed at assessing risk are as follows (Figure
- 16 A5-13):

Figure A5-13: General Procedure Used for Assessing the Probability of Infection from an Infectious Pathogen Associated with Wildlife into the Micronesia Region



4 Note: See text for explanation.

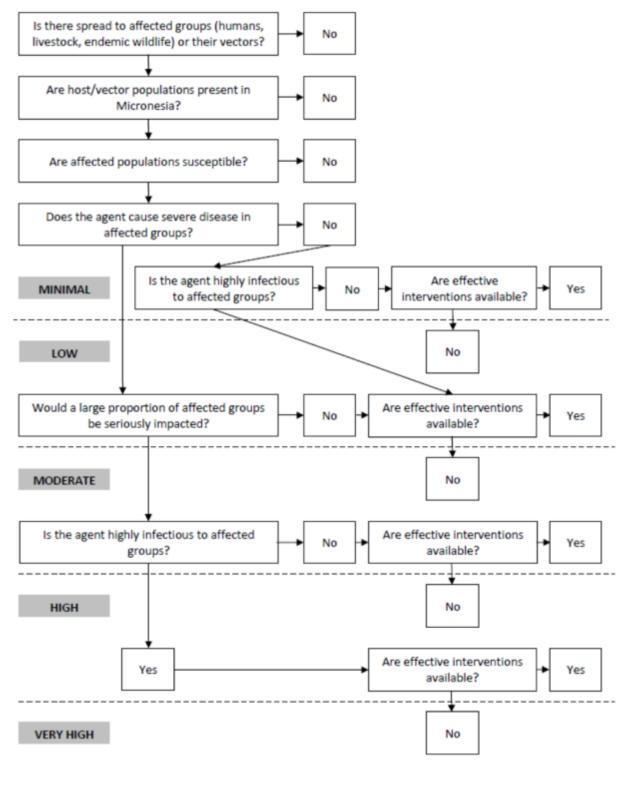
5

- 7 could be caused by the wildlife-associated pathogen in terms of morbidity and mortality. Impact is a
- 8 function of the mode of transmission, infectiousness, severity of illness, and whether or not effective

⁶ The second flow chart assesses the potential Impact of Infection, or the level of potential harm that

- interventions are available. The specific questions in the Impact of Infection flow chart are as follows
 (Figure A5-14):
- 3 1. Is there spread to affected populations (humans, livestock, or endemic wildlife) or their vectors? 4 Spread should be considered as the potential for both spatial and temporal movement of the 5 pathogen. Factors that affect spread are the infective dose, the virulence of the pathogen, 6 whether or not routes of spread are available, and the susceptibility of affected populations. 7 2. Are wildlife hosts and/or vector populations present in the Micronesia Region? 8 3. Are affected populations susceptible? 9 4. Does the agent cause severe disease in affected populations? Severity refers to the level of 10 harm that can be inflicted on affected populations with respect to morbidity and mortality. 11 5. Is the agent highly infectious to affected populations? 12 6. Are effective interventions available? Factors to consider for assessing interventions are 13 whether or not it is feasible to change the potential impact of the introduction and spread of the 14 pathogen by containing or eliminating the pathogen via treatment or prophylaxis. 15 7. Would a large proportion of affected populations be seriously impacted? 8. Is the agent highly infectious to affected populations? 16
- 17 The risk assessment for each agent is based on current knowledge and should be updated and revised as
- 18 additional information becomes available.

Figure A5-14: General Procedure Used for Assessing the Impact of Infection from an Infectious Pathogen Associated with Wildlife into the Micronesia Region



1 2

3

1 A5.2.2 Assumptions

2 This risk assessment assumes that:

3	1.	Current knowledge of pathogen, host, and vector distributions and characteristics is
4		relatively accurate. Knowledge gaps create uncertainty in the analyses and are generally
5		represented by alternative risk assignments to account for unknown information.
6		
7	2.	Major trade partners for the Micronesia Region are Pacific Rim countries: the United States
8		(especially Hawai'i), Russia, China, Singapore, Hong Kong, Taiwan, Japan, Indonesia, the
9		Philippines, Korea, Vietnam, Australia, and New Zealand.

10 A5.2.3 Pathways of Introduction and Spread Associated With the Military Relocation

- 11 A5.2.3.1 People
- 12 **A5.2.3.1.1** *Military*

It is anticipated that the proposed DoD relocation on Guam will bring more than 30,000 people to Guam
through permanent military personnel, dependents, transient military personnel, and the DoD civilian
workforce (U.S. Navy 2009h) by 2014.⁸ Individual military members and their family members are
required to follow rules and laws of the host country in question and the laws and regulations
associated with imports to the United States (DoD 2001).

18 **A5.2.3.1.2** *Civilian*

In addition to the increase in population associated directly with the proposed military relocation, the DoD currently estimates that thousands (up to 18,373) of off-island temporary workers will be needed for construction projects during certain years (U.S. Navy 2009h). There is an insufficient labor force for the construction work associated with this upcoming relocation (U.S. Navy 2009h). During past construction projects, much of the labor force came from China and the Philippines, but some skilled labor came from other locations of the United States (U.S. Navy 2009h). It is anticipated that most offisland construction workers will originate from the Philippines (U.S. Navy 2009h).

26 **A5.2.3.1.3** *Methods*

Increases in human populations, both military and civilian, are expected to significantly increase thelikelihood of wildlife pathogen introductions and spread via humans.

- 29 **A5.2.3.2** Shipping
- 30 **A5.2.3.2.1** *Military*

31 The military relocation is expected to significantly increase maritime vessel traffic to accommodate

increased commodities to support military personnel and their dependents. Increased maritime trafficwill increase the likelihood of pathogen introduction.

⁸ Ibid.

- 1 It is anticipated that the relocation of the 3rd Marine Expeditionary Unit from Okinawa to Guam will
- 2 increase the amount of containerized cargo shipped into Guam to support the relocation and the
- 3 provisioning of increased military personnel stationed there.
- 4 Naval ships can carry up to 5,000 crewmen, of which up to 43% have been shown to be infected with
- 5 bacterial and viral pathogens (WHO 2002). Military transportation was the second highest reason for
- 6 insect invasion behind importation of plant material in Japan (Kiritani and Yamamura 2003).

7 **A5.2.3.2.2** *Commercial*

8 Maritime vessel traffic to Guam is expected to increase through more container and break-bulk vessels 9 per year (U.S. Navy 2009f; PAG 2010b). These estimated increases in maritime traffic are expected to 10 significantly increase the likelihood of pathogen introduction.

11 A5.2.3.3 Air

12 **A5.2.3.3.1** *Military*

13 The military relocation is expected to significantly increase military aircraft traffic to accommodate

- 14 increased commodities to support military personnel and their dependents. Increased military air traffic
- 15 will increase the likelihood of pathogen introduction.

16 **A5.2.3.3.2** *Commercial*

17 The military relocation is expected to significantly increase commercial aircraft traffic due to expected

- 18 increases in commodities to support the population increase on the island and increased movement of
- 19 humans. Increased commercial air traffic will increase the likelihood of pathogen introduction.

20 A5.2.3.4 Natural Movements

21 The military relocation is not expected to have a significant impact on the introduction of wildlife

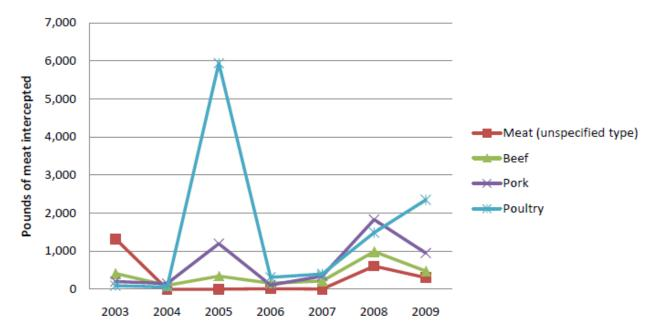
- 22 pathogens via wind, rafting, and natural movements. However, the military relocation may be
- associated with increased probabilities of establishment and spread of pathogens that are introduced
- 24 naturally. For example, a zoonotic disease agent is more likely to become established if increased human
- 25 population densities enhance the likelihood that the pathogen will move into a human host. Similarly,
- 26 increased human population densities may enhance the likelihood of zoonotic pathogen spread due to
- 27 higher numbers of susceptible individuals to act as hosts, so long as humans are not dead-end hosts for
- 28 the pathogen in question.

29 A5.2.3.5 Smuggling and Legal Wildlife Trade

30 The military relocation is expected to significantly increase the probability of introduction and spread of

- 31 wildlife pathogens due to increased demand for illegal and legal wildlife goods associated with the
- 32 anticipated increase in human population density. Up to 2,722 kg (6,000 pounds) of meat are
- intercepted annually from travelers and shipments into Guam and Saipan (Figure A5-15 and A5-16), as
- 34 much as 15% which is from undetermined species. With an increase of foreign workers, there is concern
- 35 that illegal importation of bushmeat (the meat of wild animals) will increase, depending on the origin of

- 1 workers. Bushmeat is an important component of diet and culture in many parts of the world, especially
- 2 Asia and Africa (Milner-Gulland et al. 2003; Chaber et al. 2010). The illegal importation of bushmeat has
- 3 become a global problem related to immigration of different cultures. For example, more than 4,990
- 4 metric tons (11 million pounds) of bushmeat and wildlife parts were smuggled into the United States
- 5 between 2000 and 2004 from 14 species of monkeys, rodents, bats, and apes seized in mail and luggage
- 6 (Viegas 2010). Projections indicate that 247,661 kg (273 tons) of bushmeat enter Paris annually via
- 7 airline flights from Africa (Chaber et al. 2010) and 4,536 kg (5 tons) annually through Heathrow Airport
- 8 in London (Milmo and Garman 2006).



9 Figure A5-15: Meat Intercepted during Customs Inspections on Saipan from 2003 to 2009

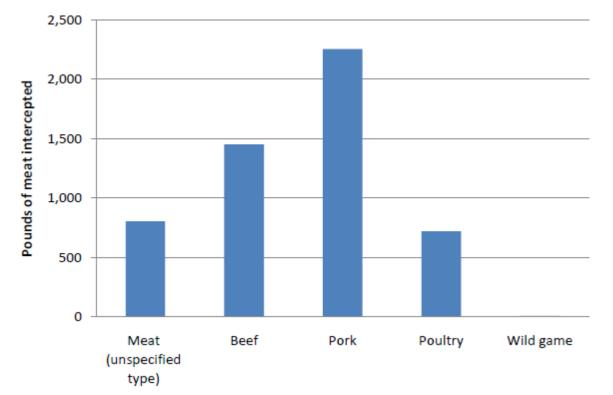


Figure A5-16: Meat Intercepted during Customs Inspections on Guam in 2009

2

3

Of particular concern in the Micronesia Region is the potential importation of fruit bats, which are
culturally important in the Micronesia Region and are regularly eaten in Asia (Cambodia, China, India,
Indonesia, Lao, Malaysia, Myanmar, the Philippines, Thailand, and Vietnam) and other Pacific islands
(American Samoa, Fiji, and New Caledonia) (Mickleburgh et al. 2002). Fruit bats illegally smuggled into
the Micronesia Region have the potential of introducing a wide variety of diseases, some of which cause
considerable morbidity and mortality in livestock and humans.

10 A5.2.4 Risk Assessment Steps

11 A5.2.4.1 Release

12 The biological pathways needed for an importation event to release (i.e., introduce) a pathogen are 13 complex with regard to many factors (OIE 2009d). We suggest that small mammals may be key species 14 of risk. In Guam, e.g., unlike domestic carnivores (e.g., cats and dogs, which are required to remain in 15 quarantine and arrive pre-vaccinated against some pathogenic agents; small mammals could arrive 16 undetected via various modes of transportation. Further, these small mammals could arrive from 17 various ports around the world. Although previous deratting procedures and modern recommended ship sanitation procedures have likely led to a less frequent incidence of small mammal stowaways, it 18 19 likely still happens on occasion.

- 20 In addition to small mammals, bird species represent a risk pathway for the importation of wildlife-
- 21 associated disease agents. Infected birds could arrive via natural migration, excessive wind events,

- 1 smuggling, or intentional importation. Bats are another taxon of concern as they can host a number of
- 2 important pathogens such as rabies virus, other lyssaviruses, and henipaviruses. While importation of
- 3 bats is currently illegal outside of Palau, smuggling of bats is considered to occur such that the
- 4 introduction of a bat-hosted infectious agent into Palau is likely to be disseminated throughout the
- 5 Micronesia Region via smuggling.

6 **A5.2.4.2** *Exposure*

7 A5.2.4.2.1 Pathogen Properties

8 The properties of a pathogen certainly influence the probability of it being introduced into a new
9 environment. An important characteristic that can affect the probability that a pathogen is introduced
10 into a novel region is the length of the typical infectious period. Many viruses infect a host but are

- 11 subsequently cleared by the host through immunological processes. On the other hand, some
- 12 pathogens cause persistent infections within hosts. In many instances, pathogens causing persistent
- 13 infections will have a higher probability of introduction when compared to pathogens which are cleared
- 14 from the host in a short amount of time.
- 15 Infectivity is another important pathogen attribute in terms of probability of introduction. For example,
- some viruses are only efficiently transmitted through vector-competent arthropods, while others are
- 17 easily transmitted from host to host. The latter scenario suggests that multiple hosts may be needed on
- a long-term movement (e.g., shipping containers) to maintain pathogen viability for pathogens that are
- 19 quickly cleared by susceptible hosts. Infectivity is also affected by the infectious dose required for an
- 20 active infection to develop for a particular pathogen. Exposure to agents with a low infectious dose is
- 21 more likely to result in an infection.

22 A5.2.4.2.2 Vector and Host Presence

- A large number of mosquito species are known to occur on Guam (see Table A5-10). Some are endemic
- and others have been introduced. Some of these species are known vectors of pathogens in many
- regions of the world. For example, *Culex quinquefasciatus* is associated with a number of potential
- diseases (e.g., St. Louis encephalitis, Japanese encephalitis, Chikungunya fever, and avian malaria) and
- filarial infections (e.g., Bancroftian filariasis and Dirofilariasis). In addition, *Aedes albopictus*, which was
- first recognized in Guam in 1944 (see Table A5-10) and is abundant on many Pacific islands, is associated
- 29 with many vector-borne diseases (e.g., Dengue fever, Chikungunya fever, Japanese encephalitis,
- 30 Dirofilariasis, yellow fever, and West Nile fever) some of which could pose a threat through the
- 31 introduction of their pathogens into the Micronesia Region. The large-scale global expansion of this
- 32 mosquito species during the last three decades has increased public health concerns because it is a
- potential vector of a number of medically important arthropod-borne viruses (Lambrechts et al. 2010).

34 A5.2.4.2.3 Human and Host Populations

- As of 2009, the population of the Micronesia Region was relatively small, estimated to be less than
- 36 500,000 individuals. The proportions of visitors to Guam are expected to change, with visitors from
- Japan declining from 80to 68% of total visitors, visitors from Korea increasing from 10to 19% of total

- 1 visitors, visitors from the continental United States and Hawai'i increasing from 4to 5% of total visitors,
- 2 and visitors from East Asia increasing from 4to 6% of total visitors (PB International 2008).
- 3 Wildlife host populations are limited in much of the Micronesia Region. In some instances, this may be
- 4 primarily due to past introductions of invasive species (i.e., BTS). Guam, e.g., has low population levels
- 5 of most bird species and many of the mammal species (e.g., small mammals) that are found there.
- 6 When compared to the three major islands of CNMI, the densities of several small mammal species
- 7 were often notably lower on Guam (Wiewel et al. 2009). Overall, several small mammal species
- 8 (especially *Rattus* spp.) can be found on many islands in the Micronesia Region. Very few mammals are
- 9 endemic to these islands. However, many mammalian introductions have occurred in this region, often
- 10 leading to viable populations. For example, feral swine and Philippine deer are known to occur on
- 11 multiple islands in the Micronesia Region. In many instances, densities of potential wildlife host
- 12 populations are limited or non-existent.

13 A5.2.4.2.4 Human Culture

14 Human culture in the Micronesia Region directly affects the probability of exposure to wildlife-

- 15 associated pathogens. Historically many wildlife species, including fruit bats and most avian species,
- 16 were eaten and hunted by native humans. This legacy increases the probability of close interaction
- 17 between humans and wildlife and increases the likelihood of human exposure in the event of pathogen
- 18 importation. In addition, relatively high population densities on Guam increase the likelihood of human-
- 19 wildlife interactions and consequently the likelihood of pathogen exposure. Increased population
- 20 densities associated with the military relocation will only exacerbate human-wildlife interactions in the
- 21 region.

22 **A5.2.4.2.5** *Environment*

Micronesian countries have tropical climates that offer excellent environmental conditions for a wide variety of wildlife-associated pathogens, wildlife hosts, and vectors. Human environmental exposure to wildlife-associated pathogens is likely to result from contact with vectors (e.g., mosquitoes) while outdoors (for recreation, work, cooling off) as well as disease agents that are able to survive in the environment (e.g., AIVs).

28 **A5.2.4.2.6** *Trade*

29 Legal and illegal wildlife trade provides a pathway for exposure/introduction of wildlife pathogens.

- 30 While few animal hosts are imported legally, disease exposure/introduction may occur from animals
- 31 with subclinical disease. In addition, illegal importation of wildlife is more likely to cause wildlife-
- 32 associated pathogen exposure as animals are not checked for signs of disease.

33 A5.2.4.2.7 Consequences

34 The consequences of exotic pathogen introductions can be enormous. WNV provides a good example.

- 35 There is little doubt that the introduction of this virus caused tens of millions of dollars in costs
- associated with animal infections, disease, and/or human health. For example, an outbreak of WNV in
- 27 Louisiana during 2002 was estimated to cost more than \$20 million to treat illnesses and for public

- 1 health responses (e.g., mosquito control) (The Associated Press 2004). During 2002, this virus was
- 2 thought to cost the equine industry hundreds of thousands of dollars in Colorado and Nebraska (USDA-
- 3 APHIS-VS 2003b). During 2005, a WNV outbreak in Sacramento County, California was estimated to have
- 4 cost nearly \$3 dollars (Barber et al. 2010).
- 5 Emerging infectious diseases of wildlife pose a substantial threat not only to human health but also to
- 6 wildlife conservation (Daszak et al. 2000). For example, the introduction of WNV has affected wildlife
- 7 conservation issues, as has been the case with sage grouse (Naugle et al. 2004). Further, several
- 8 extinctions and near extinctions of local animal populations that have been thought to have been
- 9 directly caused by disease have been noted (Woodroffe 1999).

10 A5.2.4.2.8 Estimation

- 11 Because information is often lacking for specific pathogens, alternative answers to the risk assessment
- 12 questions listed elsewhere in this document were considered in cases where a definitive answer could
- 13 not be confidently drawn. In such cases the most likely qualitative risk level is assigned, but the
- 14 alternative outcome is also reported. In order to visualize the assignments of risk and potential
- alternatives, for each wildlife-associated pathogen considered, the flow charts for Probability of
- 16 Infection and Impact of Infection are filled in to represent the answers to the series of questions. The
- 17 more likely path is filled in as gray and if an alternative path and risk assignment is considered, it is
- 18 represented with cross-hatching in the flow chart (FigureA5-17 through Figure A5-36). As noted
- 19 previously, in addition to considering multiple risk categories for pathogens lacking complete
- 20 information, risk assessments should be updated in response to new information or developments. The
- 21 following section describes our estimates of risk of introduction for specific wildlife-associated
- 22 pathogens. The categorization of risk for each of these pathogens is summarized in Table A5-12.
- 23 HANTAVIRUSES (described in Section A5.1.3.1)

24 **PROBABILITY OF INFECTION** (Figure A5-17)

- Is the agent associated with wildlife? Yes, the reservoir hosts are small mammals (rodents, most often
 mice and rats, also insectivores, such as shrews).
- 27 Is the agent endemic in the Micronesia Region? No, but host species are known to occur. No detections
- have been reported, but Seoul virus (an old world hantavirus) is known to have been imported into
- 29 ports in the New World.
- Alternative answer: Yes. No screening has been conducted in the Micronesia Region so it is possible that
 the agent is present, but has not been detected.
- 32 Are there routes of introduction into the Micronesia Region? Yes, infected mammals may be
- introduced via shipping and cargo planes. The agent often causes persistent infections in rodents.
- 34 Therefore, rodents introduced via shipping cargo can easily be infectious upon arrival in the Micronesia
- 35 Region.

- 1 Are there effective control measures available? No.
- 2 **Do environmental conditions support reservoirs/vectors?** Yes.
- 3 **Will there be human, livestock, or endemic wildlife exposure?** Yes, human exposure is possible for high 4 risk populations living in close association with commensal rodents.
- 5 Are affected populations highly susceptible? Yes, for humans that have a high rate of exposure to
- 6 commensal rodents or their excreta, especially in enclosed environments.
- 7 Is the agent highly infectious to affected populations via hosts or vectors? No, humans are considered
 8 dead-end hosts for most hantaviruses. However, hantaviruses are readily transmissible between select
 9 non-endemic wildlife species (introduced small mammals).
- 10 **Risk category**: Moderate
- 11 Alternative risk category: Minimal
- 12 **IMPACT OF INFECTION** (Figure A5-18)
- 13 Is there spread to affected populations? Yes.
- Are wildlife hosts and/or vector populations present in the Micronesia Region? Yes, rodent densities are very high on some islands, especially in CNMI.
- 16 Are affected populations susceptible? Yes.
- 17 Does the agent cause severe disease in affected populations? Yes, humans can develop severe disease
- 18 with high rates of mortality. On the other hand, rodent populations infected with the virus do not
- 19 exhibit severe disease.
- 20 Is the agent highly infectious to affected populations? No; the agent is primarily infectious to humans
- 21 that come in frequent contact with commensal rodents in enclosed spaces where urine and feces may
- 22 become aerosolized due to disturbance.
- 23 Are effective interventions available? No.
- 24 **Risk category**: Low

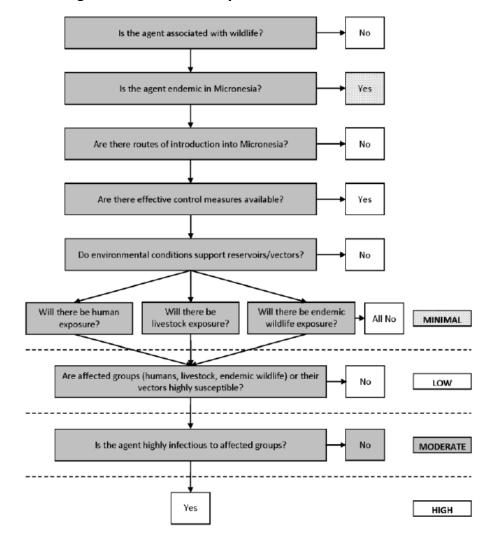
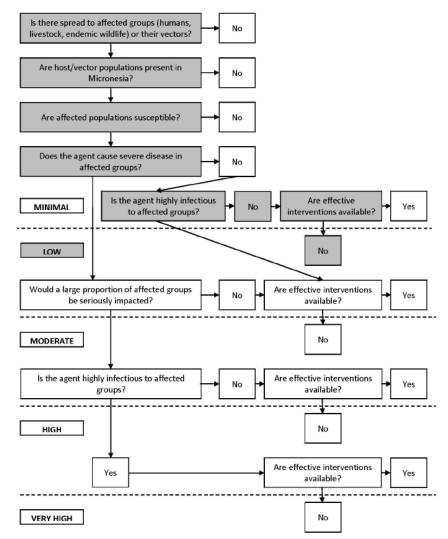


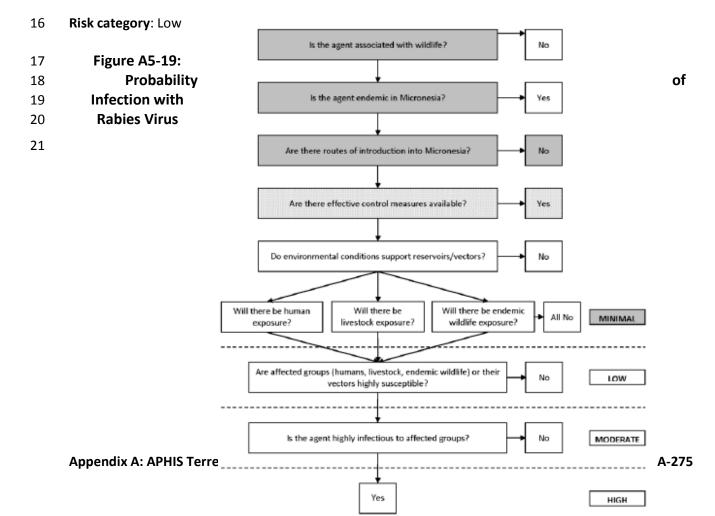
Figure A5-17: Probability of Infection with Hantaviruses

Figure A5-18: Impact of Infection with Hantaviruses in the Micronesia Region



- 3 The more likely path and risk level assignment is filled as dark gray and, if an alternative path and risk
- 4 assignment is considered, it is represented as light gray in the flow chart.
- 5 **RABIES VIRUS** (described in SectionA5.2.3.1)
- 6 **PROBABILITY OF INFECTION** (Figure A5-19)
- 7 Is the agent associated with wildlife? Yes, the reservoir hosts are typically carnivores and bats.
- 8 Is the agent endemic in the Micronesia Region? No, Guam is considered to be free of rabies. Little
- 9 testing has been conducted outside of Guam. However, despite limited testing it is unlikely that the
- agent is present elsewhere, but has not been identified since the symptoms of the disease are well
- 11 known.

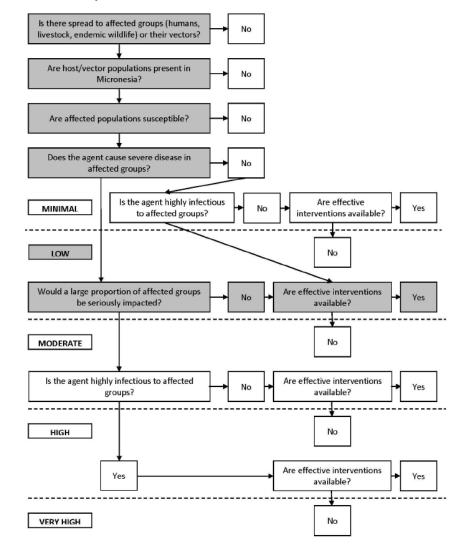
- 1 Are there routes of introduction into the Micronesia Region? No, Guam has strict quarantine
- 2 procedures to prevent the introduction of rabies from cats, dogs, and other carnivores. However,
- 3 illegally smuggled live bats may be a potential route of introduction.
- 4 Are there effective control measures available? Yes, vaccination programs would likely limit the spread
- 5 of rabies among feral carnivores.
- 6 Risk category: Minimal
- 7 **IMPACT OF INFECTION** (Figure A5-20)
- 8 Is there spread to affected populations? Yes, if the agent was introduced via wildlife, it would likely
- 9 spread to pets and then to humans.
- 10 Are wildlife hosts and/or vector populations present in the Micronesia Region? Yes.
- 11 Are affected populations susceptible? Yes.
- 12 Does the agent cause severe disease in affected populations? Yes.
- 13 Is the agent highly infectious to affected populations? Yes.
- 14 Would a large proportion of affected groups be seriously impacted? No.
- 15 Are effective interventions available? Yes.





3

Figure A5-20: Impact of Infection with Rabies Virus in the Micronesia Region



4

- 6 The more likely path and risk level assignment is filled as dark gray and, if an alternative path and risk
- 7 assignment is considered, it is represented as light gray in the flow chart.
- 8 WNV (described in Section A5.2.3.1)
- 9 **PROBABILITY OF INFECTION** (Figure A5-21)
- 10
- 11

- 1 Is the agent associated with wildlife? Yes, wild birds are reservoir competent. Most mammals are not
- 2 involved in natural WNV cycles; however, some mammal species have recently been shown to develop
- 3 viremias sufficient for infecting some mosquito species.
- 4 Is the agent endemic in the Micronesia Region? No.
- 5 Are there routes of introduction into the Micronesia Region? No, the likelihood of introduction is low.
- 6 Alternative answer: Yes, if WNV becomes established in Hawai'i or Alaska in which case WNV would

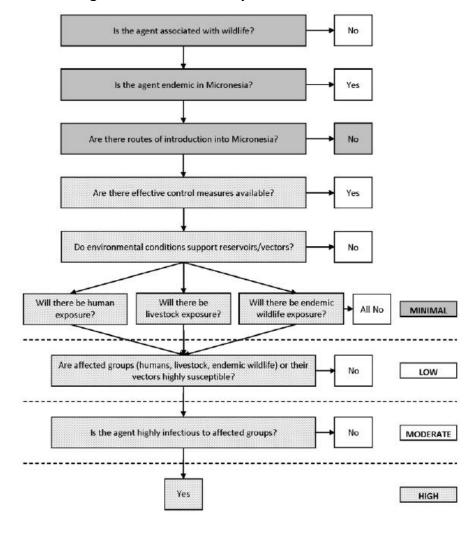
7 have the potential to enter Micronesian countries via infected mosquitoes or migratory birds arriving

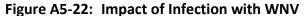
8 from Alaska or Hawai'i. Introduction via the import of poultry and fighting cocks is negligible. A lesser

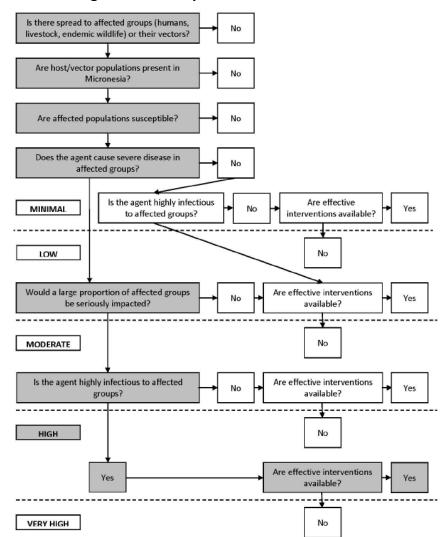
- 9 probability of introduction via an infected mammal (including humans) is possible.
- 10 Are there effective control measures available? No.
- 11 **Do environmental conditions support reservoirs/vectors?** Yes.
- 12 Will there be human, livestock, or endemic wildlife exposure? Yes, human, livestock, and endemic
- 13 wildlife exposures are possible.
- 14 Are affected populations highly susceptible? Yes.
- 15 Is the agent highly infectious to affected populations via hosts or vectors? Yes.
- 16 Risk category: Minimal
- 17 Alternative risk category: High (if WNV becomes established in Hawai'i or Alaska)
- 18 **IMPACT OF INFECTION** (Figure A5-22)
- 19 Is there spread to affected populations? Yes.
- Are wildlife hosts and/or vector populations present in the Micronesia Region? Yes, both host and
 vector species are present in the Micronesia Region.
- 22 Are affected populations susceptible? Yes.
- Does the agent cause severe disease in affected populations? Yes, WNV can cause serious disease in
 wild bird populations, especially corvids. In addition, a small proportion of humans can suffer severe
 morbidity and mortality.
- 26 Is the agent highly infectious to affected populations? Yes, WNV is highly infectious to wild birds.
- 27 Would a large proportion of affected populations be seriously impacted? Yes.
- 28 Is the agent highly infectious to affected populations? Yes.

- 1 Are effective interventions available? Yes, mosquito control and education can reduce vector
- 2 populations.
- 3 **Risk category**: High
- 4

Figure A5-21: Probability of Infection with WNV



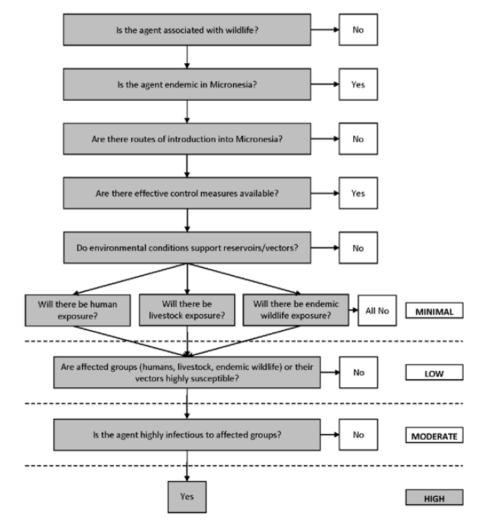




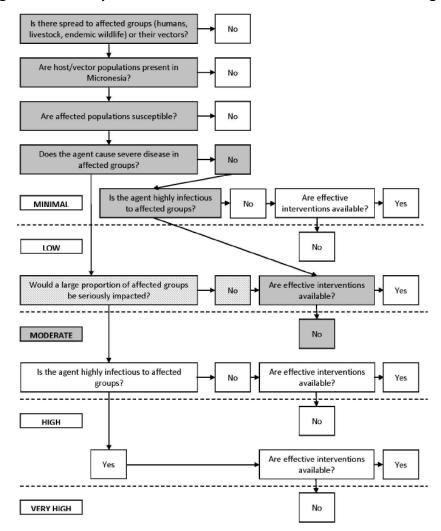
- 3 The more likely path and risk level assignment is filled as dark gray and, if an alternative path and risk
- 4 assignment is considered, it is represented as light gray in the flow chart.
- 5 HIGHLY PATHOGENIC AVIAN INFLUENZA VIRUS (described in Section A5.2.3.1)
- 6 **PROBABILITY OF INFECTION** (Figure A5-23)
- 7 Is the agent associated with wildlife? Yes, the reservoir host is wild birds, particularly waterfowl,
- 8 shorebirds, and seabirds. In addition, select wild mammals have been infected.
- 9 Is the agent endemic in the Micronesia Region? No, but low pathogenic AIVs have been detected in 3
 10 wild birds (out of more than 5,000 sampled).
- 11 Are there routes of introduction into the Micronesia Region? Yes, AIVs have the potential to enter
- 12 Micronesian countries via infected migratory birds. Introduction via the import of poultry and fighting

- 1 cocks is negligible. AIVs may also enter Micronesian countries via spillover into mammals. However,
- 2 because the course of infection is approximately a week, this type of release is likely to be limited to air
- 3 cargo because infections would be expected to resolve prior to shipping for sea cargo.
- 4 Are there effective control measures available? No, control measures (depopulation and quarantine)
- 5 are generally effective if implemented quickly, but the high densities of feral chickens on Guam and
- 6 Saipan render effective control unlikely.
- 7 **Do environmental conditions support reservoirs/vectors?** Yes.
- 8 Will there be human, livestock, or endemic wildlife exposure? Yes.
- 9 Are affected populations highly susceptible? Yes (for livestock and endemic wildlife).
- 10 Is the agent highly infectious to affected populations via hosts or vectors? Yes.
- 11 Risk category: High
- 12 **IMPACT OF INFECTION** (Figure A5-24)
- 13 Is there spread to affected populations? Yes.
- 14 Are wildlife hosts and/or vector populations present in the Micronesia Region? Yes.
- 15 Are affected populations susceptible? Yes.
- 16 Does the agent cause severe disease in affected populations? No, highly pathogenic subtypes do not 17 generally cause severe morbidity and mortality in wild birds.
- Alternative answer: Yes, while uncommon, some strains of HPAIV have been associated with severe
 disease and mortality in wild birds.
- Is the agent highly infectious to affected populations? Yes, especially in wild birds; moreover, humans
 in close contact with infected birds can also become infected.
- Are effective interventions available? No, vaccines are available for domestic birds, but control of the
 virus in wild populations is not feasible.
- Would a large proportion of affected groups be seriously impacted? No, most wild bird populations do
 not exhibit severe morbidity or mortality.
- 26 Risk category: Moderate
- 27 Alternative risk category: Moderate

Figure A5-23: Probability of Infection with Highly Pathogenic Avian Influenza Virus in the Micronesia Region



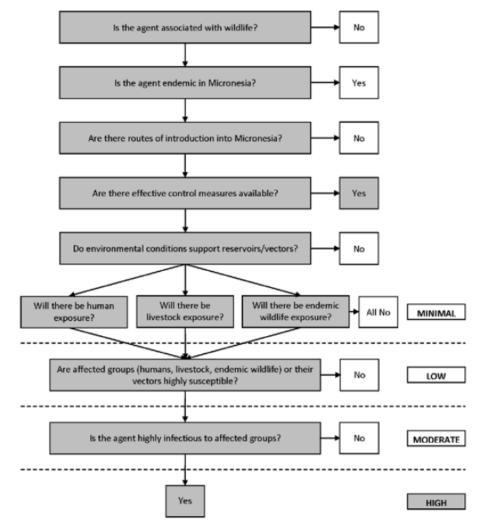
4



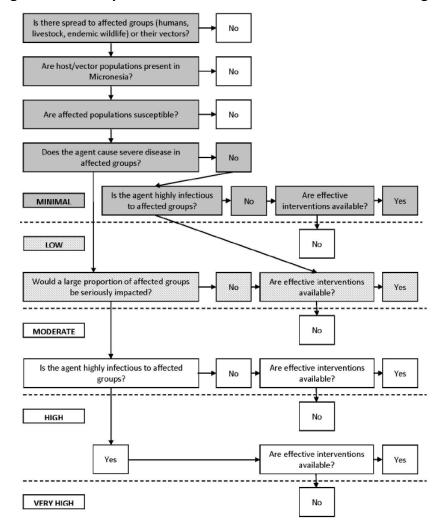
- The more likely path and risk level assignment is filled as dark gray and, if an alternative path and risk
 assignment is considered, it is represented as light gray in the flow chart.
- 6 **JAPANESE ENCEPHALITIS VIRUS** (described in Section A5.2.3.1)
- 7 **PROBABILITY OF INFECTION** (Figure A5-25)
- 8 Is the agent associated with wildlife? Yes, wild birds are reservoir competent and pigs can act as
- 9 amplifying hosts.
- 10 Is the agent endemic in the Micronesia Region? No, but an outbreak occurred in Guam in 1947 and in
- 11 Saipan in 1990.

- Are there routes of introduction into the Micronesia Region? Yes, infected mosquitoes, migratory
 birds, or humans could move the virus into the Micronesia Region
- Are there effective control measures available? Yes for mitigation of human and swine infections, but if
 the virus becomes established in wild birds, control is unlikely. However, JEV does not cause clinical
- 5 illness in wild birds.
- 6 **Do environmental conditions support reservoirs/vectors?** Yes.
- Will there be human, livestock, or endemic wildlife exposure? Yes, human, livestock, and endemic
 wildlife exposures are possible.
- 9 Are affected populations highly susceptible? Yes.
- 10 Is the agent highly infectious to affected populations via hosts or vectors? Yes, wild birds as well as 11 humans and livestock are readily infected.
- 12 **Risk category**: High
- 13 **IMPACT OF INFECTION** (Figure A5-26)
- Is there spread to affected populations? Yes, JEV is easily spread among wild birds which represent the
 primary natural reservoir. Humans and livestock can act as spillover hosts.
- Are wildlife hosts and/or vector populations present in the Micronesia Region? Yes, both host (birds
 and mammals) and vector populations are currently present.
- 18 Are affected populations susceptible? Yes, wild birds, livestock, and humans are susceptible.
- Does the agent cause severe disease in affected populations? No, JEV does not cause severe disease in
 wild bird populations.
- Alternative answer: Yes, JEV may cause severe disease in a small proportion of humans that may
 become infected.
- Is the agent highly infectious to affected populations? No; while JEV is highly infectious to wild birds, it is less infectious to humans which are most likely to be impacted.
- 25 Are effective interventions available? Yes, vaccinations are available for humans.
- 26 Would a large proportion of affected populations be seriously impacted? No.
- 27 **Risk category**: Minimal
- 28 Alternative risk category: Low

Figure A5-25: Probability of Infection with Japanese Encephalitis Virus in the Micronesia Region



3



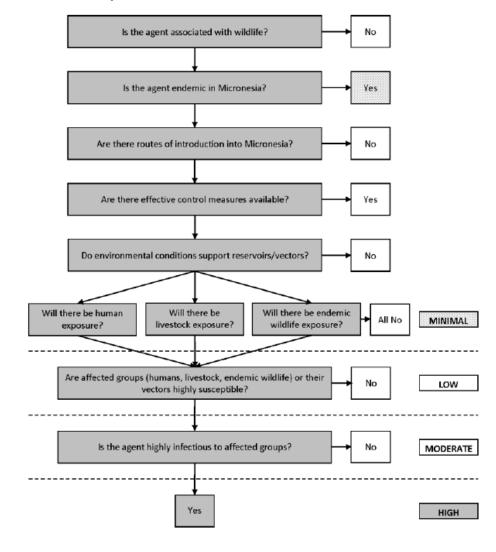
- 2
- 3
- 4 The more likely path and risk level assignment is filled as dark gray and, if an alternative path and risk
- 5 assignment is considered, it is represented as light gray in the flow chart.
- 6 AVIAN MALARIA PARASITES (*Plasmodium* spp.) (described in Section A5.2.3.1)
- 7 **PROBABILITY OF INFECTION** (Figure A5-27)
- 8 Is the agent associated with wildlife? Yes, wild birds are reservoir competent.
- 9 Is the agent endemic in the Micronesia Region? No (not likely), screening for blood parasites in Guam
- 10 has not yet identified any *Plasmodium* spp.
- 11 Alternative answer: Yes, testing in Saipan more than 50 years ago revealed the possible presence of
- 12 *Plasmodium* sp. in birds; however, modern detection methods were not available.

- 1 Are there routes of introduction into the Micronesia Region? Yes, infected mosquitoes or migratory
- 2 birds could move the virus into the Micronesia Region. Movement of infected mosquitoes or their larvae
- 3 from Hawai'i is possible via air cargo.
- 4 Are there effective control measures available? No.
- 5 **Do environmental conditions support reservoirs/vectors?** Yes.
- 6 Will there be human, livestock, or endemic wildlife exposure? Yes, endemic wild bird exposures are
 7 possible.
- 8 Are affected populations highly susceptible? Yes, wild birds are highly susceptible.
- 9 Is the agent highly infectious to affected populations via hosts or vectors? Yes, *Plasmodium* spp. are
- 10 highly infectious to wild birds.
- 11 **Risk category**: High
- 12 Alternative risk category: Minimal
- 13 IMPACT OF INFECTION (Figure A5-28)
- Is there spread to affected populations? Yes, *Plasmodium* spp. would spread easily between wild bird
 hosts via mosquito vectors.
- Are wildlife hosts and/or vector populations present in the Micronesia Region? Yes, both wild bird hosts and mosquito vectors are present.
- Are affected populations susceptible? Yes, wild bird populations are highly susceptible to *Plasmodium* spp.
- Does the agent cause severe disease in affected populations? No, *Plasmodium* spp. do not cause
 severe disease in most bird species.
- Alternative answer: Yes, *Plasmodium* spp. are associated with severe disease in some Hawai'ian bird species that did not evolve with the agent. If bird species in the Micronesia Region did not evolve in the presence of *Plasmodium* spp. it is possible that severe population impacts may be felt in some wild bird
- 25 species as has happened in Hawai'i.
- 26 Is the agent highly infectious to affected populations? Yes.
- 27 Are effective interventions available? No.
- 28 Would a large proportion of affected populations be seriously impacted? No, not all wild bird species
- 29 would be likely to suffer serious impacts.

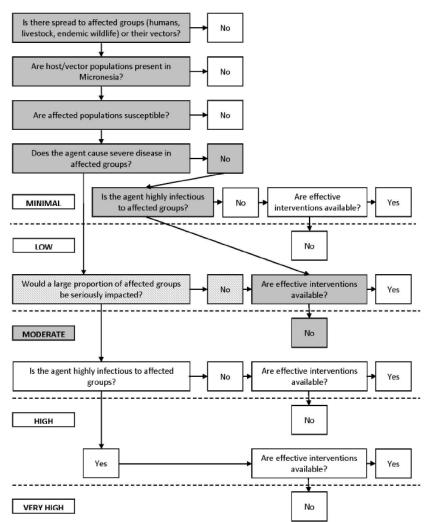
1 Risk category: Moderate

2 Alternative risk category: Moderate

3 Figure A5-27: Probability of Infection with Avian malaria Parasites in the Micronesia Region



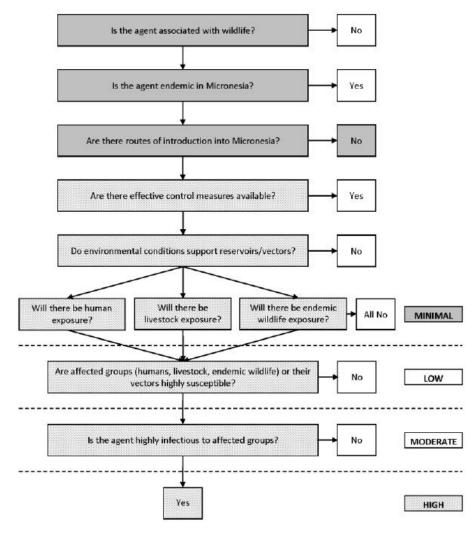
1 Figure A5-28: Impact of Infection with Avian Malaria Parasites in the Micronesia Region



- 3 The more likely path and risk level assignment is filled as dark gray and, if an alternative path and risk
- 4 assignment is considered, it is represented as light gray in the flow chart.
- 5 **HENIPAVIRUSES** (described in Section A5.2.3.1)
- 6 **PROBABILITY OF INFECTION** (Figure A5-29)
- Is the agent associated with wildlife? Yes, bats are considered the reservoir species and livestock can
 act as amplifying hosts.
- 9 Is the agent endemic in the Micronesia Region? No.
- 10 Are there routes of introduction into the Micronesia Region? No, the likelihood of introduction is low.
- 11 Alternative answer: Yes, henipaviruses could move into the Micronesia Region via smuggling of infected
- 12 bats or introduction via shipping or air cargo.

- 1 Are there effective control measures available? No.
- 2 **Do environmental conditions support reservoirs/vectors?** Yes.
- 3 Will there be human, livestock, or endemic wildlife exposure? Yes, if introduced, human, livestock, and
- 4 endemic wildlife exposures are possible.
- 5 Are affected populations highly susceptible? Yes.
- 6 Is the agent highly infectious to affected populations via hosts or vectors? Yes.
- 7 Risk category: Minimal
- 8 Alternative risk category: High
- 9 **IMPACT OF INFECTION** (Figure A5-30)
- Is there spread to affected populations? Yes, the virus spreads easily between bats and spillover hosts
 such as pigs and humans.
- Are wildlife hosts and/or vector populations present in the Micronesia Region? Yes, in parts of the
 Micronesia Region (e.g., Palau), bat populations are still relatively large.
- 14 **Are affected populations susceptible?** Yes, bats, humans, and pigs are susceptible.
- 15 Does the agent cause severe disease in affected populations? No, henipaviruses do not cause severe
- 16 illness in reservoir bat populations.
- 17 Alternative answer: Yes, henipaviruses can cause severe disease in pigs and humans.
- 18 Is the agent highly infectious to affected populations? Yes.
- 19 Are effective interventions available? No.
- 20 Would a large proportion of affected populations be seriously impacted? No; while the agent can
- cause severe morbidity and mortality in humans and pigs, only individuals in close contact with bats are
- 22 likely to be impacted.
- 23 Risk category: Moderate
- 24 Alternative risk category: Moderate

Figure A5-29: Probability of Infection with Henipaviruses in the Micronesia Region

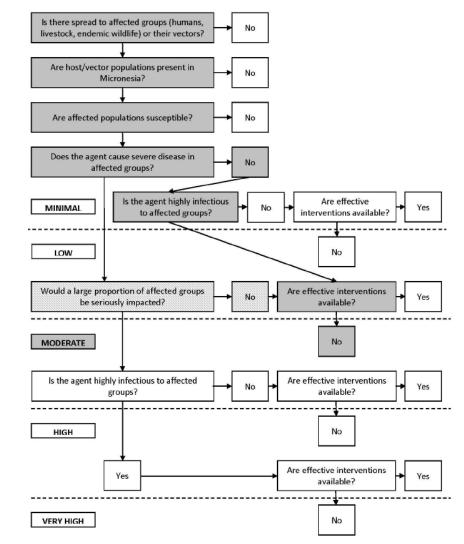


2 3

1

A-290

Figure A5-30: Impact of Infection with Henipaviruses in the Micronesia Region



2

1

3

4 The more likely path and risk level assignment is filled as dark gray and, if an alternative path and risk

5 assignment is considered, it is represented as light gray in the flow chart.

6 **NEWCASTLE DISEASE VIRUS** (described in Section A5.2.3.1)

7 **PROBABILITY OF INFECTION** (Figure A5-31)

8 Is the agent associated with wildlife? Yes, more than 240 wild bird and poultry species are known to

9 become infected.

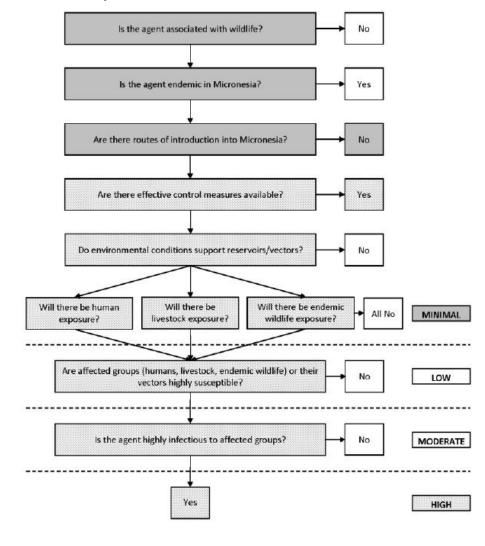
10 Is the agent endemic in the Micronesia Region? No.

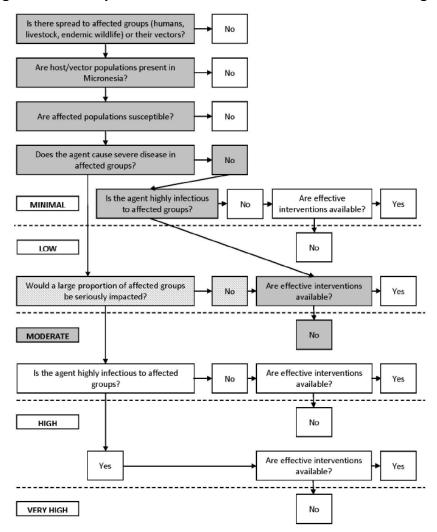
- 1 Are there routes of introduction into the Micronesia Region? No, NDV has been endemic throughout
- 2 Southeast Asia for a long period of time without any known introductions into the Micronesia Region.
- 3 Alternative answer: Yes, infected migratory birds from Southeast Asia are a potential route of
- 4 introduction. Introduction via the import of poultry or fighting cocks is negligible.
- 5 **Are there effective control measures available?** Yes, vaccination and quarantine are effective for 6 poultry species, but are not a viable option for wild birds.
- 7 **Do environmental conditions support reservoirs/vectors?** Yes.
- 8 Will there be human, livestock, or endemic wildlife exposure? Yes, livestock and endemic wildlife
 9 exposures are possible. NDV can be particularly harmful to columbid species and therefore pose a risk to
 10 the endangered fruit doves.
- -
- 11 Are affected populations highly susceptible? Yes.
- 12 Is the agent highly infectious to affected populations via hosts or vectors? Yes, wild bird populations 13 are highly susceptible to NDV.
- 14 Risk category: Minimal
- 15 Alternative risk category: High
- 16 **IMPACT OF INFECTION** (Figure A5-32)
- 17 Is there spread to affected populations? Yes, NDV spreads readily among wild birds.
- 18 Are wildlife hosts and/or vector populations present in the Micronesia Region? Yes, wild bird species
- 19 expected to be susceptible to the agent are present.
- 20 Are affected populations susceptible? Yes.
- Does the agent cause severe disease in affected populations? No, many bird species remain
 asymptomatic.
- 23 Alternative answer: Yes, certain pathotypes of the agent are capable of causing severe morbidity and
- high mortality certain of wild bird species (e.g., columbids).
- 25 Is the agent highly infectious to affected populations? Yes.
- 26 Are effective interventions available? No, there are no feasible interventions for wild bird populations.
- 27 Would a large proportion of affected populations be seriously impacted? No, only select species are
- 28 expected to be seriously impacted.

1 **Risk category**: Moderate

2 Alternative risk category: Moderate

3 Figure A5-31: Probability of Infection with Newcastle Disease Virus in the Micronesia Region

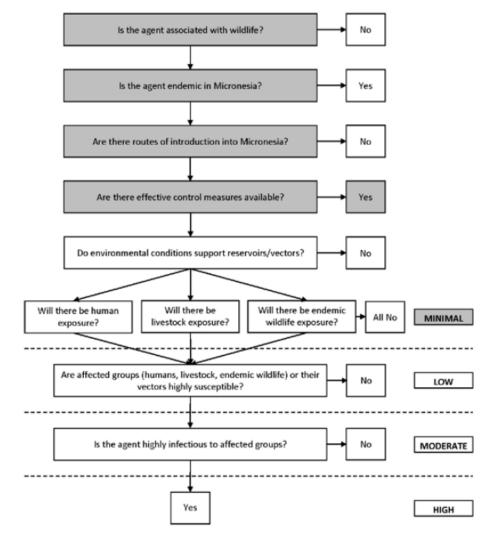






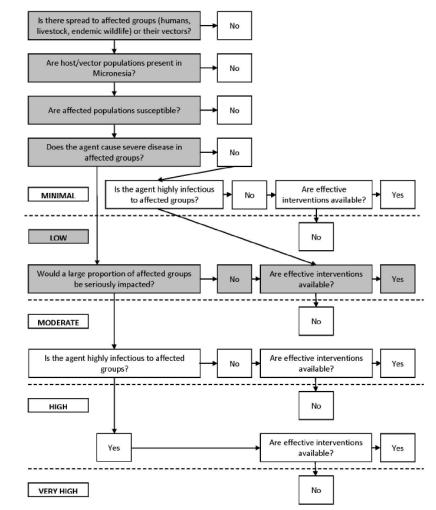
- 4 The more likely path and risk level assignment is filled as dark gray and, if an alternative path and risk
- 5 assignment is considered, it is represented as light gray in the flow chart.
- 6 **YERSINIA PESTIS** (PLAGUE) (described in Section A5.2.3.1)
- 7 **PROBABILITY OF INFECTION** (Figure A5-33)
- 8 Is the agent associated with wildlife? Yes, rodents and their associated fleas.
- 9 Is the agent endemic in the Micronesia Region? No.
- 10 Are there routes of introduction into the Micronesia Region? Yes, introduction of infected rodents and
- 11 their fleas is possible via shipping and air cargo originating from Southeast Asia or the West Coast of
- 12 North America.

- 1 Are there effective control measures available? Yes, environmental management (e.g. use of
- 2 appropriate insecticides in response to plague outbreaks), public health education, and preventive drug
- 3 therapy are effective control measures for reducing the impact of plague on humans.
- 4 Risk category: Minimal
- 5 **IMPACT OF INFECTION** (Figure A5-34)
- 6 Is there spread to affected populations? Yes, if introduced, Yersinia pestis would likely spread to
- 7 reservoir rodent species and could subsequently spread to humans as a spillover species.
- 8 Are wildlife hosts and/or vector populations present in the Micronesia Region? Yes.
- 9 Are affected populations susceptible? Yes.
- 10 **Does the agent cause severe disease in affected populations?** Yes, plague has the potential to cause
- 11 severe disease in humans.
- 12 Would a large proportion of affected populations be seriously impacted? No, only humans in close
- 13 contact with infected rodents would be impacted.
- 14 Are effective interventions available? Yes.
- 15 Risk category: Low



1 Figure A5-33: Probability of Infection of *Yersinia pestis* (Plague) in the Micronesia Region

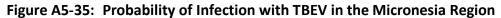
1 Figure A5-34: Impact of infection with *Yersinia pestis* (Plague) in the Micronesia Region

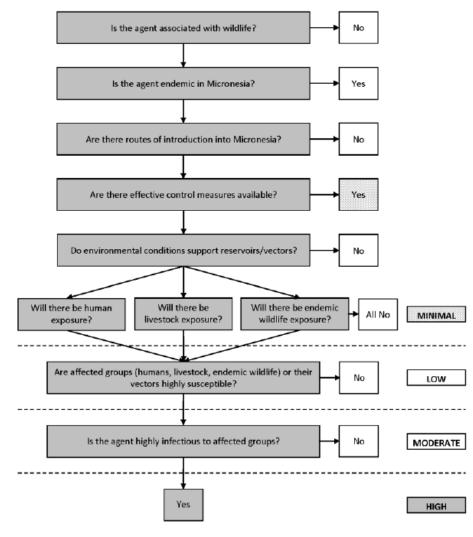


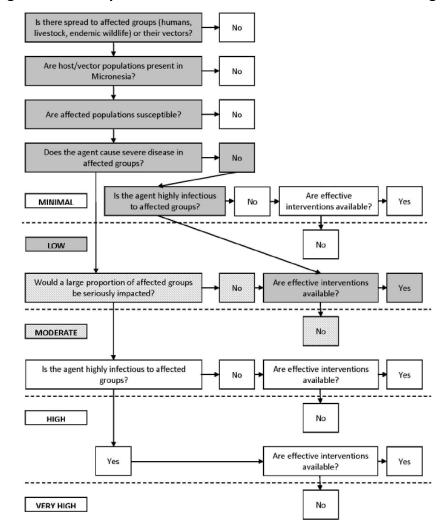
- 3
- 4 The more likely path and risk level assignment is filled as dark gray and, if an alternative path and risk
- 5 assignment is considered, it is represented as light gray in the flow chart.
- 6 TICK-BORNE ENCEPHALITIS (described in Section A5.2.3.1)
- 7 **PROBABILITY OF INFECTION** (Figure A5-35)
- 8 Is the agent associated with wildlife? Yes, small rodents are important in the transmission cycle with
- 9 incidental infection of larger mammals and birds.
- Is the agent endemic in the Micronesia Region? No, the virus has never been isolated in the Micronesia
 Region.
- 12 Are there routes of introduction into the Micronesia Region? Yes, infected ticks or stowaway rodents
- 13 may be introduced via shipping or cargo planes.

²

- 1 Are there effective control measures available? Yes, a vaccine is available for mitigation of human
- 2 infections, but if the virus becomes established in rodent and tick populations, establishment is possible.
- 3 Do environmental conditions support reservoirs/vectors? Yes, the climate is appropriate and a genus
 4 of competent ticks has been identified in Palau.
- 5 Will there be human, livestock, or endemic wildlife exposure? Yes, human, livestock, and endemic
 6 wildlife exposure are possible.
- Is the agent highly infectious to affected populations? Yes, humans and other mammals are highly
 susceptible, but most infections are asymptomatic.
- 9 Is the agent readily transmitted to affected populations via hosts or vectors? Yes, the agent is readily
 10 transmissible between rodents and ticks and between ticks and ticks.
- 11 Risk category: High
- 12 IMPACT OF INFECTION (Figure A5-36)
- Is there spread to affected populations? Yes, the agent would be expected to spread readily via rodents
 where appropriate tick species have been identified (e.g., Palau).
- 15 Are wildlife hosts and/or vector populations present in the Micronesia Region? Yes, rodents and
- 16 livestock are present and the vector is present in Palau.
- 17 Are affected populations susceptible? Yes, humans are very susceptible.
- 18 **Does the agent cause severe disease in affected populations?** No, TBEV does not cause severe disease
- 19 in a majority of humans.
- 20 Alternative answer: Yes, while many humans experience asymptomatic or mild disease symptoms,
- 21 others experience severe disease.
- 22 Is the agent highly infectious to affected populations? Yes.
- 23 Are effective interventions available? Yes, a vaccine is available for humans.
- 24 Would a large proportion of affected populations be seriously impacted? No, most cases are
- asymptomatic.
- 26 Risk category: Low
- 27 Alternative risk category: Moderate







- 2
- 3

4 The more likely path and risk level assignment is filled as dark gray and, if an alternative path and risk

5 assignment is considered, it is represented as light gray in the flow chart.

Table A5-12: Summary of Risks for Introduction of Wildlife-Associated Pathogens into the Micronesia Region

Pathogen	Probability of infection risk category	Alternative risk category	Impact of infection risk category	Alternative risk category	Comments
Hantaviruses	Moderate	Minimal	Low		
Rabies virus	Minimal		Low		

Pathogen	Probability of infection risk category	Alternative risk category	Impact of infection risk category	Alternative risk category	Comments
WNV	Minimal	High	High	category	Alternative risk associated with potential introduction of WNV into Hawai'i or Alaska
AIV	High		Moderate	Moderate	Risk category partially based on proximity to Asia. Introduction more likely from natural bird movement than from DoD-associated introductions.
JEV	High		Minimal	Low	
Avian malaria parasites (<i>Plasmodium</i> spp.)	High	Minimal	Moderate	Moderate	
Henipaviruses	Minimal	High	Moderate	Moderate	While the risk of introduction is low an alternative risk was considered for possible pathogen introduction via smuggling of bats or movement of infected bats in air or shipping cargo.
NDV	Minimal	High	Moderate	Moderate	The risk of NDV introduction is low, but possible.
Yersinia pestis (plague)	Minimal		Low		p
Tick-borne encephalitis	High		Low	Moderate	

2 A5.3 DISCUSSION AND CONCLUSIONS

- 3 Within this report, we have focused on wildlife-associated pathogens. Arthropod vectors, however,
- 4 should not be discounted in the overall risk assessment in this region. For example, *Aedes albopictus* is
- 5 an invasive mosquito species of Guam (GISIN 2010). Unfortunately, this species is thought to be a
- 6 competent vector for several distinct arboviruses (Gratz 2004). Table A5-10 outlines many other
- 7 mosquito species that occur on Guam and in CNMI.

1 A5.3.1 General Threat of Wildlife-Associated Diseases

- 2 Of the 1,415 infectious organisms (pathogens) known to cause disease in humans, the majority (61%)
- 3 are zoonotic, i.e., transmissible between humans and animals (Taylor et al. 2001; Jones et al. 2008), and
- 4 zoonotic pathogens are twice as likely to be associated with diseases that have recently emerged in
- 5 humans (Taylor et al. 2001). Considering these figures, along with the large number of exotic species
- 6 already established in many locations in the Micronesia Region, a general threat of wildlife-associated
- 7 diseases in this region is apparent. Many introduced species have, at a minimum, a potential to
- 8 introduce a novel pathogen to a new area. Furthermore, on islands with established host populations
- 9 (e.g., rats), the introduction of a single animal that has acquired a pathogen could (dependent on a
- 10 myriad of factors) potentially introduce this pathogen into a novel population.

11 A5.4 RECOMMENDATIONS

12 A5.4.1 Adaptive Management

- 13 Information on wildlife-associated pathogens is often incomplete so risk assessments and their
- 14 associated recommendations must be updated as new information becomes available. Moreover,
- distributions of pathogens, hosts, and vectors can change in response to changing environmental
- 16 conditions, movements, or introductions. As conditions change, risk assessments need to be re-
- 17 evaluated to determine if risks and associated recommendations need to be updated.
- 18 Adaptive management has been widely used in natural resource management (Nichols and Williams
- 19 2006) but has direct application to biosecurity. It is framed within structured decision making and
- 20 emphasizes uncertainty about responses to management actions with the general objective being to
- reduce that uncertainty in order to improve management (Williams et al. 2007). Thus, adaptive
- 22 management is an iterative learning process producing improved understanding and improved
- 23 management over time. In terms of biosecurity, initial measures to prevent introduction of wildlife-
- associated diseases should be implemented with a surveillance and monitoring strategy to "test"
- 25 whether measures are performing adequately, with these measures subsequently adjusted to improve
- 26 biosecurity.

27 A5.4.2 General Recommendations

- The importation of wildlife diseases into the Micronesia Region is a potential threat to human, agriculture, and wildlife health in this region. Although it is clear that the risk of the establishment of
- 30 some pathogens is far greater than risks of others, a diversity of pathogens could have negative
- 31 consequences to the Micronesia Region if they are introduced onto islands that are free of the
- 32 pathogens in question. The importation of live animals (intentional or unintentional) is one of the
- 33 biggest risk factors associated with the introduction of wildlife-associated pathogens in the Micronesia
- 34 Region. Once established in this region, the movement of these pathogens to other islands in the
- 35 Micronesia Region may increase due to the close proximity of some of the islands and frequent
- 36 transportation events among islands. In general, prevention is more effective and more cost efficient
- 37 than eradication (Kingsford et al. 2009). Consequently, investment in prevention measures is a high
- priority for reducing the risk of introduction of wildlife-associated diseases into this region.

1 A5.4.3 Specific Recommendations

2 Recently, it was suggested that the potential for importation of etiological agents causing zoonoses that

3 could pose a major public health threat warrants that enhanced surveillance be conducted on imported

4 wildlife in the United States (Pavlin et al. 2009). There is little doubt that this suggestion is warranted in

5 other regions, such as the Micronesia Region. Some specific recommendations to prevent the

6 importation of wildlife-associated diseases into the Micronesia Region include these:

7 Strengthen USFWS inspections and interdiction capabilities. 8 Extend training of customs personnel to be enhanced for wildlife surveillance and to recognize 9 taxonomic groups that are a large threat to pathogen introduction. • Use employee-trained dogs to detect wildlife and wildlife products. 10 Ideally, all trade in live wildlife and wildlife products should be illegal or, at a minimum, heavily 11 regulated and highly discouraged. 12 13 Develop outreach programs to inform the public and military about the negative (and in some cases, lethal) consequences of wildlife disease introductions. 14 15 Stop existing wildlife populations from interacting with introduced wildlife at ports of entry. • • Conduct background surveys at ports of entry to ensure customs and quarantine personnel are 16 familiar with the local animals in the area. 17 • Develop a reference collection of plausible wildlife (i.e., taxidermy mounts) to aid in the 18 19 identification of incoming species. In addition, adequate resources (taxonomic keys, 20 microscopes) should be available for the assistance in taxonomic identifications. 21 Set up an agreement with a genetics laboratory to identify species that cannot be identified 22 through general morphology. In some instances, a genetics laboratory might also be useful in 23 determining the origins of wildlife if an appropriate marker library has been developed for the 24 species in question. 25 • Develop action plans for inadvertent wildlife introductions. 26 Randomly sample imports (e.g., cargo containers, ships, planes) for wildlife. This may include 27 actively trapping in the aforementioned vessels and containers to detect small, nocturnal, and 28 secretive species. Be aware that some wildlife species are nocturnal while others are diurnal. As 29 such, sampling programs may need to be modified to account for this behavioral ecology. 30 Conduct periodic inspections of markets and pet shops for prohibited species. 31 • Utilize active rodent control methods in areas harboring incoming cargo. Establish surveillance/early detection programs for pathogens emerging in Pacific Rim countries. 32 33 Establish isolated and/or captive populations of endemic wildlife to prevent extinction in • 34 response to outbreaks.

1 A5.5 ACKNOWLEDGMENTS

- 2 We gratefully acknowledge the individuals listed below for their assistance during this project.
- 3 Barbara Alberti, U.S. National Park Service
- 4 Dallas Berringer, USDA-APHIS-PPQ
- 5 Earl Campbell and Arthur Taimanglo, U.S. Fish and Wildlife Service
- 6 Christian Eggleston and Joseph Schwagerl , Guam National Wildlife Refuge
- 7 Ann Brooke, Naval Facilities Engineering Command
- 8 Dan Vice, Lourdes Rivera, Jeff Flores, Maria Ridgeway and Larry Macaoay, USDA-APHIS Wildlife Services
- 9 Tom Poole and Diane Vice , Guam Department of Agriculture
- 10 Anu Gupta, Palau Conservation Society
- 11 Heather Ketebengang, Palau Conservation Society
- 12 James Eller, USDA Natural Resources Conservation Service
- 13 Ignacio Dela Cruz, CNMI Department of Lands and Natural Resources
- 14 Chipper Tellei, Palau
- 15 Fred Sengebau, Palau Bureau of Agriculture
- 16 Dave Burdick, Guam Bureau of Statistics
- 17 Patricia Shade, USDA Natural Resources Conservation Service
- 18 Paul Radely, CNMI Department of Lands and Natural Resources, Division of Fish and Wildlife
- 19 James F. Saracco, The Institute for Bird Populations
- 20

1 A6 LIVESTOCK AND POULTRY DISEASES⁹

2 A6.1 SUMMARY

- 3 The following risk assessment was prepared to identify the increased risks of poultry and livestock
- 4 disease agents entering the Micronesia Region as a result of the planned military relocation on Guam.
- 5 We used primary data sources whenever possible, supplemented by substantial literature review when
- 6 they were not, and used standard methods defined by the OIE.
- 7 We limited our consideration of the impacts to humans and pet dogs, cats, and birds to those that arise
- 8 from their association with livestock or poultry disease hazards. In interpreting our findings, it is also
- 9 important to note that we did not assess or define a baseline risk, but focused only on that incremental
- 10 change in risk attributable to the influx of people and the associated changes that will come during the
- 11 course of the relocation. The inevitable outcome of this approach is the paradox that we may conclude a
- 12 risk to be present or even significant, yet discount it from further consideration if there is not an
- 13 increase in risk that we can attribute to the military relocation. This is an unfavorable shortcoming of
- 14 the approach used and should not be overlooked.
- 15 Our key findings are summarized in Table A6-1 below and at the end of this document. An estimate
- appears for each of the possible means (pathways) by which a given hazard might be introduced into
- 17 Guam or the Micronesia Region. We considered the various preventive measures that might be in place,
- 18 including regulations, prohibitions and inspection procedures, and which when effective, should
- 19 mitigate against a hazard (although in reality these measure are likely not currently fully functional and
- 20 without significant capacity building efforts will remain as such even for current import levels).
- 21 Conversely we provide an estimate for the possible illegal pathways that might bypass these measures,
- including smuggling activities. If we assume that a hazard could be released, we estimated the likelihood
- that animals will become exposed, thereby allowing for spread and establishment of the hazard. Finally,
- 24 we provide a combined estimate of risk that incorporates likelihood of hazard release and exposure,
- with an estimate of consequences to Guam, the Micronesia Region, and the rest of the United States.
- 26 We found that in most cases regulations are in place to mitigate the likelihood of the hazard being
- 27 introduced. Further, we found that any incremental increase in risk for most hazards, specifically related
- to the relocation, was relatively small. However, there are pathways where the increased traffic related
- to the relocation may overwhelm the mitigations currently in place. Current mitigation measures are
- 30 already overwhelmed in most locations and in need of additional capacity support. In addition, these
- 31 same mitigation measures could be bypassed by illegal means in certain pathways, or if the measures
- 32 were inconsistently or ineffectively applied. Smuggling of poultry or the illegal importation of food and

⁹ This section was prepared by: 1)APHIS-Veterinary Services, Centers for Epidemiology and Animal Health, 2150 Centre Avenue, Building B, Fort Collins, Colorado 80526; 2) Veterinary Services, Western Region Office, Fort Collins, Colorado; and 3) Veterinary Services, National Center for Import and Export, Regionalization Evaluation Services, Raleigh, North Carolina. Suggested citation: Veterinary Services, Centers for Epidemiology and Animal Health. 2010. Livestock and poultry diseases. In Terrestrial plant and animal health risks associated with the U.S. military build-up in the Micronesian Region. United States Department of Agriculture, Animal and Plant Health Inspection Service. Washington, D.C.

- 1 other animal products would bypass the normal regulations and inspection procedures, as might the
- 2 improper disposal of domestic and international garbage. Each of these hazards could result in the
- 3 introduction and spread of foreign animal disease agents to susceptible domesticated and feral animals.
- 4 In addition, their impact could extend beyond Guam and the Micronesia Region, posing a risk for spread
- 5 to the rest of the United States that could impact trade with other countries. While the risks for any
- 6 given hazard associated with the relocation are relatively low, it is these types of hazards that should

Table A6-1:

7 receive attention as plans proceed.

8

Release Assessment Consequence Assessment Risk Legal Illegal Exposure Micronesia United introduction States Pathway introduction assessment Guam Region estimation Livestock^a Negligible Negligible N/A^b N/A N/A N/A Negligible Poultry Negligible Very low Medium Low Low Medium Low Non-poultry birds Negligible Very low Very low Low Low Medium Very low Cats and dogs Negligible Negligible N/A N/A N/A N/A Negligible Other animals^o Low Low Low Very low Very low Medium Low Negligible Negligible N/A N/A N/A Negligible Humans N/A Animal products Negligible Low Medium Low Low Medium Low Garbage Negligible Very low Medium Low Low Medium Low Very Other cargo Very low N/A Medium Very low Very low low Very low Very Conveyances Very low N/A Medium Very low Very low Very low low

Summary of Risk Analysis Results

9 ^a Domesticated equids.

^b Not applicable. We conducted exposure and consequence assessments only for those pathways for which the
 release assessment result was non-negligible.

12 ^c Rest of the United States, other than Guam.

13 ^d Reptiles.

14

15 A6.2 INTRODUCTION

16 This analysis was prepared by USDA-APHIS, at the request of the DoD. The purpose of this analysis is to

17 assess the likelihood that the military relocation will be associated with an increase in the risk of

18 livestock or poultry infection in the Micronesia Region with a disease agent that is exotic to the region.

19 For the purpose of this risk assessment, we define a disease agent as an etiologic agent of an OIE-

20 notifiable disease of livestock or poultry (OIE 2010e).

21 While the scope of this risk analysis includes the entire Micronesia Region, many of the perspectives

22 presented herein focus on Guam. The majority of DoD activities will occur directly on Guam, making this

23 the area where consequences will be felt most immediately. In addition, Guam is the largest point of

- 24 entry for the Micronesia Region, serving as both the gateway and bellwether for the rest of the Region;
- 25 one assumption of our analysis is that exotic species issues significant in Guam are relevant throughout
- 26 the Micronesia Region. Because Guam serves as a hub to the rest of the Micronesia Region, the risk to
- 27 Guam serves as a proxy for the entire Micronesia Region. It may be convenient for importers to use

- 1 CNMI for transshipment of goods needed for the relocation on Guam. However, they would still need to
- 2 comply with CNMI regulations, which, for animal disease concerns, are similar to those in the rest of the
- 3 Micronesia Region. We consider impacts to individual islands in the Region if there is a specific concern
- 4 associated with the pathway.

5 We include impacts to human and companion animal health only as related to the livestock and poultry 6 disease agents that we consider. We consider wildlife and feral animals only as potential vehicles for 7 exposure or spread of disease agents or their vectors. It is important to note that livestock are culturally 8 important in the Micronesia Region, and cultural and societal impacts might be more significant than 9 economic consequences; however, this assessment does not take into consideration these intrinsic 10 values.

11 A6.3 RISK ASSESSMENT

12 A6.3.1 Methods

13 The methods we use in this risk analysis follow the guidelines outlined in the OIE Terrestrial Animal

14 Health Code for import risk analysis (OIE 2010c). An import risk analysis, as defined by the OIE, includes

15 a hazard identification step, followed by a risk assessment. The risk assessment components are release,

16 exposure, and consequence assessments, followed by risk estimation. Below, we briefly summarize the

- 17 methods we used for each step of this analysis. We used a qualitative approach in our analysis because
- 18 insufficient information is available for meaningful quantitative assessment.

19 A6.3.1.1 Hazard Identification Methods

20 For the purpose of this analysis, we define a hazard as a disease agent that causes clinical illness in

21 livestock or poultry, or an arthropod vector of such a disease agent. We limit disease agents to the

etiologic agents of OIE-notifiable diseases of livestock and poultry (OIE 2010e). Animal diseases are

23 listed as OIE-notifiable based on potential for rapid or international spread, zoonotic transmission, or

significant mortality or morbidity, by agreement of the World Assembly of OIE Delegates (OIE 2010b, a).

- 25 We define livestock and poultry as follows.
- Livestock: Domesticated ruminants (cattle, carabaos, sheep, and goats), domesticated swine
 including feral swine, and domesticated equids (horses, mules, and asses).
- Poultry: Chickens, doves, ducks, geese, grouse, guinea fowl, partridges, peafowl, pheasants,
 pigeons, quail, swans, and turkeys, including eggs for hatching (9 CFR § 93.100).
- We excluded from our analysis hazards that are known or suspected to be present in the MicronesiaRegion.

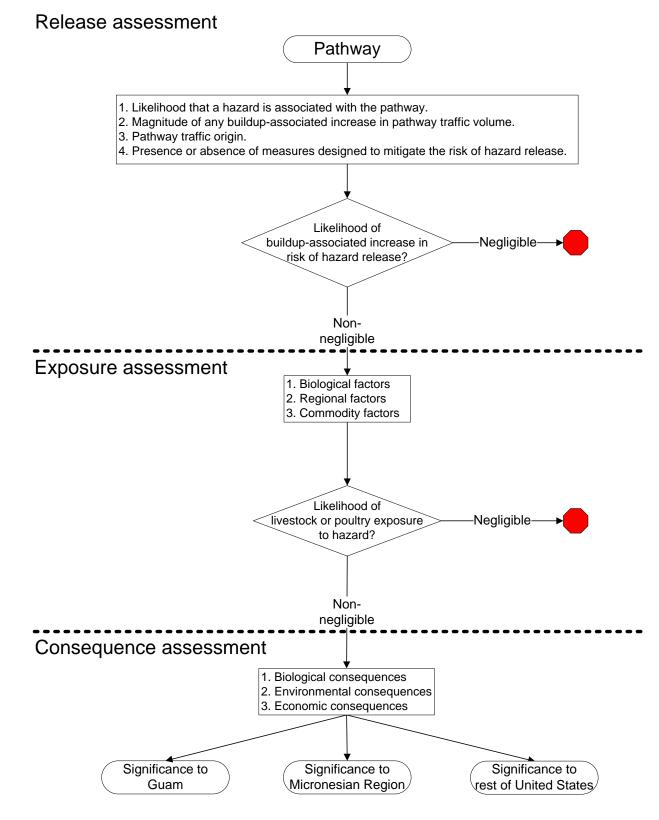
32 A6.3.1.2 Pathways Risk Analysis Methods

33 First, we identified and characterized pathways by which hazards could be released into the Micronesia

- Region. Second, we determined which pathways are likely to increase in traffic volume as a direct or
- 35 indirect result of the military relocation. For each pathway likely to increase in traffic volume as a result

- 1 of the relocation, we performed a risk assessment, consisting of release, exposure, and consequence
- 2 assessments, as outlined in Figure A6-1.

Figure A6-1: Risk Assessment: Release, Exposure, and Consequence Assessments



- 1 For each pathway likely to increase in traffic volume as a result of the relocation, we qualitatively
- 2 assessed the likelihood that the military relocation will be associated with an increase in the risk of
- 3 hazard release into the Micronesia Region through that pathway. Hazard release into the Micronesia
- 4 Region by any of the pathways requires the presence of the hazard in the country of origin; the presence
- 5 of the hazard in the pathway; and passage of the hazard through any mitigation procedures, such as
- 6 inspection or quarantine. Therefore, for each release pathway, we based our likelihood estimation on:
- 1) the likelihood that a hazard is associated with the pathway, 2) the magnitude of any relocation-
- 8 associated anticipated increase in pathway traffic volume, 3) pathway traffic origin, and 4) the presence
- 9 or absence of measures in place that are designed to mitigate the risk of hazard release.
- 10 Then, for each pathway for which the release assessment result was non-negligible, we qualitatively
- assessed the likelihood of exposure of livestock or poultry in the Micronesia Region to hazards released
- 12 through that pathway. We based our likelihood estimation on: 1) biological factors, such as disease
- 13 agent survival characteristics; 2) regional factors, such as cultural practices and livestock demographics;
- 14 and 3) commodity factors, such as the intended use of imported animals.
- 15 We expressed our likelihood estimates for release and exposure qualitatively, as negligible, very low,

16 low, medium, high, or very high. These categories are intended to indicate relative likelihoods among

- 17 the pathways. The levels are described in Table A6-2.
- 18

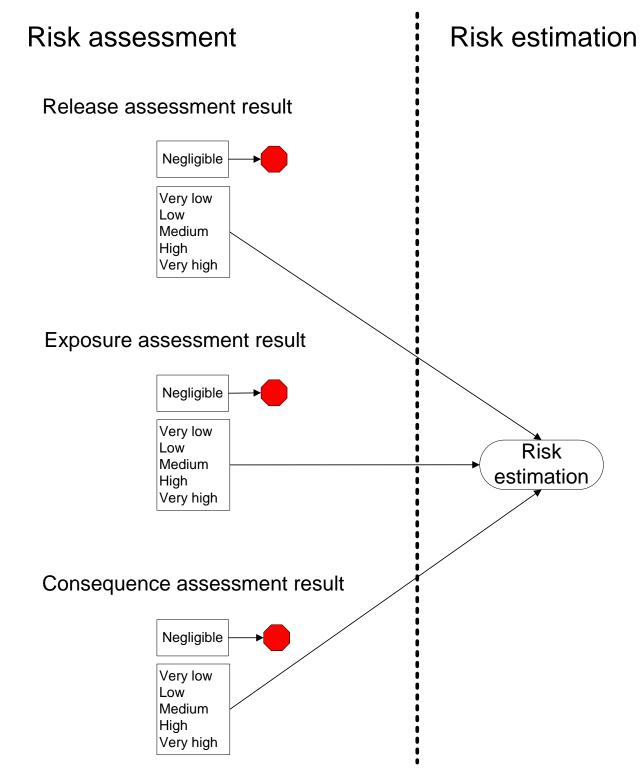
Table A6-2: Risk Assessment Estimation Terms and Definitions

Term	Definition	
Negligible	So rare that it does not merit consideration	
Very Low	Very rare but cannot be excluded	
Low	Rare but does occur	
Medium	Occurs regularly	
High	Occurs very often	
Very High	Occurs extremely often	

19

20 For each pathway for which the exposure assessment result was non-negligible, we qualitatively

- 21 evaluated the consequences of livestock or poultry exposure to hazards. The scope of the consequence
- 22 assessment is limited to biologic, environmental, and economic consequences, in keeping with the OIE
- 23 guidelines for import risk analysis (OIE 2010c). The biological consequences we considered include
- 24 hazard characteristics, such as disease agent transmissibility; the number of susceptible host species;
- and the magnitude of impact of host species infection, in terms of morbidity and mortality. We
- 26 considered biodiversity and impacts on environmental resources as environmental consequences of
- 27 hazard exposure. The economic consequences we considered include the magnitude of production and
- trade losses and costs associated with surveillance and disease control as a result of host species
- 29 exposure or infection.
- 30 We evaluated consequences in terms of significance to Guam, the Micronesia Region, and the rest of
- 31 the United States, and expressed our results qualitatively as negligible, very low, low, medium, high, or
- 32 very high. These categories are intended to indicate relative significance among the pathways.



- 3 For each pathway for which the consequence assessment result was non-negligible, we integrated the
- 4 results of the release, exposure, and consequence assessments to produce an overall measure of risk
- 5 posed by the pathway (Figure A6-2). We expressed risk levels qualitatively, as negligible, very low, low,

medium, high, or very high. These categories are intended to indicate relative risk levels among the
 pathways.

3 A6.3.1.3 Animal Health Data Sources and Limitations

- 4 The information evaluated for this assessment includes data gathered from relevant scientific literature
- 5 and other public sources, information provided to APHIS by the DoD, and information gathered by APHIS
- 6 during two site visits to the Micronesia Region in November 2009 and January 2010. For information
- 7 regarding livestock numbers and industry trends, we relied primarily on the most current USDA Census
- 8 of Agriculture (2007) (USDA-NASS 2009b, a).
- 9 During the site visits to the Micronesia Region, APHIS staff interviewed staff of the University of Guam as
- 10 well as federal and local government staff and agricultural industry representatives in Guam, CNMI,
- 11 Palau, and FSM. Agencies represented include GCQA, GDOA, PPQ, the Joint Guam Program Office, the
- 12 U.S. Army Veterinary Command, and NAVFAC Pacific. In addition, APHIS staff visited animal production
- 13 facilities, animal research facilities, maritime and air ports of entry, postal facilities, and garbage
- 14 handling facilities.
- 15 Veterinary and laboratory infrastructure is not well developed in the Micronesia Region, where no
- 16 formal, systematic surveillance of animal health occurs (Poole 2009; SPC 2010). Therefore, little
- 17 information is available regarding the status of animal health in the Micronesia Region. Our sources for
- animal health information include the OIE databases Handistatus II and the World Animal Health
- 19 Information Database, which include sporadic reports for some island groups in the Micronesia Region
- 20 from 1997 to 2010 (OIE 2004, 2010h). We also sourced reports of convenience sampling-based surveys
- of livestock health conducted in the 1990s in Guam, Palau, and FSM (Saville 1999; Duguies et al.
- 22 2000;Simms 2000).
- 23 Because data about tick interceptions from live animals, live plants, and inanimate articles arriving in
- 24 Guam and elsewhere in the Micronesia Region are sparse, we used data on ticks intercepted from
- 25 imports entering the United States to characterize the potential risks of tick-transporting pathways.
- 26 Databases we used include the USDA national tick survey database which includes records from 1969
- through 2006, and the USDA-APHIS-PPQ pest interception database which includes records from 1989
- through 2009, as well as published reports of tick surveys (USDA-APHIS-VS CEAH 2006; USDA-APHIS-PPQ
- 29 2010a). Data on mosquitoes in tropical climates were more widely available.
- 30 In general, the data supporting this analysis are sparse and incomplete. Thus, our conclusions should be
- 31 interpreted with caution, in the context of high levels of uncertainty.

32 A6.3.1.4 Assumptions

- 33 We assume that current regulations and inspection and quarantine procedures designed to mitigate
- hazard release are effectively enforced; and that the origins of pathway movement to the Micronesia
- 35 Region will not substantially change as a result of the military relocation. We realize that our first

- 1 assumption is not likely true, as is pointed out elsewhere within the MBP and this section. This is a
- 2 unfortunate element of our risk assessment and may lead to less than ideal conclusions.

3 A6.3.2 Hazard Identification

- 4 We categorized our hazards as disease agents or vectors. Below, we list these hazards, further
- 5 categorized based on whether they are known or suspected to be present in the Micronesia Region, or
- 6 not known or suspected to be present in the Micronesia Region.

7 A6.3.2.1 Disease Agents

- 8 A list of disease agents that are known or suspected to be present in the Micronesia Region is presented
- 9 in Table A6-3. Other disease agents might exist in the Micronesia Region, but where available data
- sources are not sufficient to allow us to conclude with confidence that they are present, we assume that
- 11 they are not.
- 12 Because available data are inadequate to determine baseline and overall risk for the introduction of
- disease agents, our assessment is limited to the additional risk posed by the relocation on potential
- 14 disease agents and their pathways. Similarly, we did not consider the risk for increased introduction of
- pathogens already known or believed to be present on Guam or in the Micronesia Region, nor new
- 16 strains of these same pathogens. Thus, we did not consider these indigenous disease agents further in
- 17 our analysis.
- 18 A list of disease agents that are not known or suspected to be present in the Micronesia Region is
- 19 presented in Table A6-4. These disease agents are the focus of our analysis.

Disease agent	Disease	References
	Multiple species	
Bluetongue virus	Bluetongue	Duguies et al. 2000; OIE 2004
Brucella melitensis	Ovine and caprine brucellosis	Benkirane 2006
Brucella suis	Swine brucellosis	OIE 2010h
Coxiella burnetii	Q fever	Duguies et al. 2000; OIE 2004
Leptospira spp.	Leptospirosis	Saville 1999; Duguies et al. 2000;
		Simms 2000, OIE 2004
Mycobacterium avium	Paratuberculosis	Saville 1999
paratuberculosis		
Pseudorabies virus	Aujeszky's disease	Simms 2000
Trichinella spp.	Trichinellosis	Saville 1999; OIE 2004
	Domesticated ruminants	
Anaplasma spp.	Bovine anaplasmosis	Duguies et al. 2000; OIE 2004
Babesia spp.	Bovine babesiosis	Duguies et al. 2000; OIE 2004
Bovine leukosis virus	Enzootic bovine leukosis	Saville 1999; Duguies et al. 2000; OIE
		2004
Caprine arthritis/encephalitis virus	Caprine arthritis/encephalitis	Saville 1999
Infectious bovine	Infectious bovine	Saville 1999; Duguies et al. 2000; OIE
rhinotracheitis/infectious pustular	rhinotracheitis/infectious pustular	2004

20 Table A6-3: Disease Agents Known or Suspected To Be Present in the Micronesia Region

Disease agent	Disease	References
vulvovaginitis virus	vulvovaginitis	
	Domesticated swine	
Taenia solium	Porcine cysticercosis	CFSPH 2005d
	Domesticated equids	
Equine herpesvirus-1	Equine rhinopneumonitis	Duguies et al. 2000
Equine influenza virus	Equine influenza	Duguies et al. 2000
Equine viral arteritis virus	Equine viral arteritis	OIE 2004
	Poultry	
Chlamydia psittaci	Avian chlamydiosis	Totten 2008
Gallid herpesvirus-2	Marek's disease	Duguies et al. 2000
Infectious bursal disease virus	Infectious bursal disease	Saville 1999; Duguies et al. 2000
	(Gumboro disease)	
Infectious bronchitis virus	Avian infectious bronchitis	Saville 1999; Duguies et al. 2000
Infectious laryngotracheitis virus	Avian infectious laryngotracheitis	Duguies et al. 2000
Mycoplasma gallisepticum	Avian mycoplasmosis (M. gallisepticum)	Duguies et al. 2000
Mycoplasma synoviae	Avian mycoplasmosis (M. synoviae)	Duguies et al. 2000
Pasteurella multocida	Fowl cholera	(OIE 2008j

2 Table A6-4: Disease Agents not Known or Suspected to be Present in the Micronesia Region

Disease agent	Disease	
	Multiple species	
Bacillus anthracis	Anthrax	
Brucella abortus	Brucellosis (Brucella abortus)	
Cochliomyia hominivorax	New world screwworm myiasis	
Chrysomya bezziana	Old world screwworm myiasis	
Crimean Congo hemorrhagic fever virus	Crimean Congo hemorrhagic fever	
Echinococcus granulosus; E. multilocularis	Echinococcosis/hydatidosis	
Ehrlichia ruminantium	Heartwater	
Foot and mouth disease virus	Foot and mouth disease	
JEV	Japanese encephalitis	
Leishmania spp.	Leishmaniasis	
Rabies virus	Rabies	
Rift Valley fever virus	Rift Valley fever	
Rinderpest virus	Rinderpest	
Vesicular stomatitis virus	Vesicular stomatitis	
WNV	West Nile fever	
	Domesticated ruminants	
Bovine spongiform encephalopathy agent	Bovine spongiform encephalopathy	
Bovine viral diarrhea virus	Bovine viral diarrhea	
Brucella ovis	Ovine epididymitis	
Campylobacter fetus venerealis; C. fetus fetus	Bovine genital campylobacteriosis	
Capripoxvirus	Lumpy skin disease	
Chlamydophila abortus	Enzootic abortion of ewes (ovine chlamydiosis)	
Maedi-visna virus	Maedi-visna	
Malignant catarrhal fever virus	Malignant catarrhal fever	
Mycobacterium bovis	Bovine tuberculosis	
Mycoplasma agalactiae; Mycoplasma spp.	Contagious agalactia	

Disease agent	Disease		
Mycoplasma capricolum capripneumoniae; M.	Contagious caprine pleuropneumonia		
mycoides capri			
Mycoplasma mycoides mycoides	Contagious bovine pleuropneumonia		
Nairobi sheep disease	Nairobi sheep disease		
Pasteurella multocida subsp. multocida	Hemorrhagic septicemia		
Peste des petits ruminants virus	Peste des petits ruminants		
Salmonella Abortusovis	Paratyphoid abortion		
Scrapie agent	Scrapie		
Sheep pox and goat pox virus	Sheep pox and goat pox		
Theileria spp.	Theileriosis		
Tritrichomonas foetus	Trichomonosis		
Trypanosoma spp. (African)	Trypanosomiasis (African animal)		
	Domesticated swine		
African swine fever virus	African swine fever		
Classical swine fever virus	Classical swine fever		
Nipah virus	Nipah virus encephalitis		
Porcine reproductive and respiratory	Porcine reproductive and respiratory syndrome		
syndrome virus			
Swine vesicular disease virus	Swine vesicular disease		
Transmissible gastroenteritis virus	Transmissible gastroenteritis		
	Domesticated equids		
African horse sickness virus	African horse sickness		
Babesia caballi and Theileria equi	Equine piroplasmosis		
Burkholderia mallei	Glanders		
Equine encephalomyelitis viruses (Eastern,	Equine encephalomyelitis (Eastern, Western,		
Western, and Venezuelan)	and Venezuelan)		
Equine infectious anemia virus	Equine infectious anemia		
Taylorella equigenitalis	Contagious equine metritis		
Trypanosoma equiperdum	Dourine		
Trypanosoma evansi	Surra		
	Poultry		
Avian metapneumovirus	Turkey rhinotracheitis		
Duck hepatitis virus types I, II, and III	Duck virus hepatitis		
Exotic NDV	Exotic Newcastle disease		
HPAIV	НРАІ		
Salmonella Gallinarum	Fowl typhoid		
Salmonella Pullorum	Pullorum disease		

2 **A6.3.2.2** Vectors

3 Several of the disease agents that we consider in our analysis can be transmitted by arthropod vectors,

4 such as ticks, mosquitoes, or midges. Introduction and establishment of exotic vectors can increase the

5 likelihood of disease agent transmission to a susceptible vertebrate host (Korch Jr. 1994), and can be

6 associated with disease outbreaks. For example, *Dermacentor (Anocenter) nitens*, a tick species that had

7 not been seen in Florida prior to 1958, was the primary vector for an equine piroplasmosis outbreak in

8 Florida during the 1960s (Strickland and Gerrish 1964: Knowles et al. 1966: Becklund 1968: Holbrook

9 1969).

- 1 Based on our list of disease agents (see Table A6-4), we developed a list of vectors of those disease
- 2 agents. As we did for disease agents, we categorized the vectors based on whether they are known or
- 3 suspected to be present in the Micronesia Region, or not known or suspected to be present in the
- 4 Micronesian Region.
- 5 A list of vectors that are known or suspected to be present in the Micronesia Region is presented in
- 6 Table A6-5. We did not consider these vectors further in our analysis. Although other vectors might be
- 7 present in the Micronesia Region, where available data sources are not sufficient to allow us to conclude
- 8 with confidence that they are present, we assume that they are not.

Vectors Known or Suspected to be Present in the Micronesia Region 9 Table A6-5:

Vector	Disease	References
Tick		
Rhipicephalus (Boophilus) microplus	Equine piroplasmosis	Kohls 1953; Ueti et al. 2005; Wolf 2010
Mosquito ^a		
Aedes albopictus	Aedes spp. have been reported to transmit	CFSPH 2007h; Mackenzie
Ae. pandani	African horse sickness, equine	2007; CFSPH 2008c, a; OIE
Ae. rotanus	encephalomyelitis (Eastern, Western, and	2009n, p, v, f; Pepin et al.
Ae. vexans	Venezuelan), Japanese encephalitis, lumpy skin disease, Rift Valley fever, and vesicular stomatitis	2010; Wolf 2010
Anopheles indefinites	Anopheles spp. have been reported to transmit African horse sickness, equine encephalomyelitis (Western), Japanese encephalitis, and Rift Valley fever	Mackenzie 2007; CFSPH 2008a; OIE 2009p, f; Wolf 2010
Culex annulirostris	Culex spp. have been reported to transmit	CFSPH 2007h; Mackenzie
Cx. fusocephalus	African horse sickness, equine	2007; CFSPH 2008c, a,
Cx. quinquefasciatus	encephalomyelitis (Eastern, Western, and	2009q; OIE 2009n, p, f; Pepi
Cx. tritaeniorhynchus	Venezuelan), Japanese encephalitis, lumpy skin disease, Rift Valley fever, and West Nile fever	et al. 2010; Wolf 2010
Other arthropod ^a		
Ceratopogonidae midges	Ceratopogonidae midges have been reported	CFSPH 2008g; OIE 2009f;
Culicoides guttifer	to transmit African horse sickness and	Wolf 2010
C. peregrinus	vesicular stomatitis	
Simulium aureohirtum	Simulium spp. (blackflies) have been reported	OIE 2009v; Wolf 2010
S. guamense	to transmit vesicular stomatitis	
Stomoxys calcitrans	<i>Stomoxys</i> spp. have been reported to transmit equine infectious anemia and surra	CFSPH 2009n, i; OIE 2009t; Wolf 2010
Tabanus striatus	Tabanid flies have been reported to transmit equine infectious anemia, surra, and trypanosomiasis (African animal)	CFSPH 2009a, i; OIE 2009t; Wolf 2010

- Not all species of all families or genera transmit each of the etiologic agents of the diseases listed.
- 12 A list of vectors that are not known or suspected to be present in the Micronesia Region is presented in
- 13 Table A6-6. These vectors we considered further in our analysis.

Vector ^{a,b}	Disease	References	
Tick			
Amblyomma cajennense	Equine piroplasmosis	OIE 2009c	
A. variegatum	Heartwater; Nairobi sheep disease; theileriosis	Musisi et al. 1984; CFSPH 2007g, 200	
Amblyomma spp.	Heartwater; theileriosis	CFSPH 2007g, 2009p	
Dermacentor (Anocentor) nitens	Equine piroplasmosis	Roby and Anthony 1963	
D. marginatus	Equine piroplasmosis	Friedhoff 1988	
D. nuttalli	Equine piroplasmosis	Friedhoff 1988; Rüegg et al. 2007	
D. reticulatus	Equine piroplasmosis	Friedhoff 1988	
D. silvarum	Equine piroplasmosis	Friedhoff 1988	
Haemaphysalis intermedia	Nairobi sheep disease	CFSPH 2009I	
Haemaphysalis spp.	Theileriosis	CFSPH 2009p	
Hyalomma anatolicum subspecies anatolicum and excavatum	Equine piroplasmosis	Neitz 1956; Friedhoff 1988; Zapf and Schein 1994; Kumar et al. 2007; Taylor et al. 2007	
Hy. dromedarii	Equine piroplasmosis	Neitz 1956; Zapf and Schein 1994	
Hy. lusitanicum	Equine piroplasmosis	Zapf and Schein 1994; Kahn and Line 2008	
Hy. marginatum	Equine piroplasmosis	Neitz 1956; Friedhoff 1988; Taylor et a 2007	
Hy. scupense (=Hy. detritum)	Equine piroplasmosis	Enigk 1944; Taylor et al. 2007	
Hy. truncatum	Equine piroplasmosis	De Waal and van Heerden 2004; Rothschild and Knowles 2007	
Hyalomma spp.	African horse sickness; theileriosis	CFSPH 2009p; OIE 2009f	
Ornithodoros marocanus (erraticus)	African swine fever	Kahn and Line 2008	
O. porcinus porcinus (O. moubata porcinus)	African swine fever	Kahn and Line 2008	
Rhipicephalus appendiculatus	Nairobi sheep disease	CFSPH 2009I	
R. bursa	Equine piroplasmosis	Enigk 1943; Neitz 1956; Taylor et al. 2007	
R. evertsi evertsi	Equine piroplasmosis	Young and Purnell 1973, Potgieter et a 1992, De Waal and van Heerden 2004	
R. pulchellus	Nairobi sheep disease	CFSPH 2009I	
R. simus	Nairobi sheep disease	CFSPH 2009I	
Rhipicephalus spp.	African horse sickness; theileriosis	CFSPH 2009p; OIE 2009f	
Aosquito			
Aedes spp.	African horse sickness; equine encephalomyelitis (Eastern, Western, and Venezuelan); Japanese encephalitis; lumpy skin disease; Rift Valley fever; vesicular stomatitis	CFSPH 2007h; Mackenzie 2007; CFSPH 2008c, a; OIE 2009n, p, v, f; Pepin et a 2010	
Anopheles spp.	African horse sickness; equine encephalomyelitis (Western); Japanese encephalitis; Rift Valley fever	Mackenzie 2007; CFSPH 2008a; OIE 2009p, f	
Coquilletidia perturbans	Equine encephalomyelitis (Eastern)	CFSPH 2008a	

1 Table A6-6: Vectors Not Known or Suspected to be Present In the Micronesia Region

Vector ^{a,b}	Disease	References	
Culex spp.	African horse sickness; equine encephalomyelitis (Eastern, Western, and	CFSPH 2007h; Mackenzie 2007; CFSPH 2008c, a, 2009q; OIE 2009n, p, f; Pepin	
	Venezuealan); Japanese encephalitis; lumpy skin disease; Rift Valley fever; West Nile fever	et al. 2010	
Culiseta melanura	Equine encephalomyelitis (Eastern)	CFSPH 2008a	
Eretmapodites spp.	Rift Valley fever	OIE 2009p; Pepin et al. 2010	
Mansonia spp.	Equine encephalomyelitis (Venezuelan); Japanese encephalitis; Rift Valley fever	Mackenzie 2007; CFSPH 2008a; OIE 2009p	
Ochlerotatus spp.	Equine encephalomyelitis (Eastern); Japanese encephalitis; West Nile fever	Mackenzie 2007; CFSPH 2008a, 2009q	
Psorophora spp.	Equine encephalomyelitis (Venezuelan)	CFSPH 2008a	
Other arthropod			
Atylotus spp.	Surra	CFSPH 2009n; OIE 2009t	
Chrysops spp.	Equine infectious anemia; surra	CFSPH 2009i, n	
Culicoides spp.	African horse sickness; vesicular stomatitis	CFSPH 2008g; OIE 2009f	
Glossina spp.	Trypanosomiasis (African animal)	CFSPH 2009a	
Haematopota spp.	Surra	CFSPH 2009n	
Hybomitra spp.	Equine infectious anemia	CFSPH 2009i	
Lutzomyia spp.	Leishmaniasis; vesicular stomatitis	CFSPH 2009k; OIE 2009v	
Lyperosia spp.	Surra	CFSPH 2009n; OIE 2009t	
Musca spp.	Surra	CFSPH 2009n; OIE 2009t	
Phlebotomus spp.	Leishmaniasis; vesicular stomatitis	CFSPH 2009k; OIE 2009v	
Simuliidae	Vesicular stomatitis	OIE 2009v	
Stomoxys calcitrans	Equine infectious anemia	CFSPH 2009i	
Stomoxys spp.	Surra	CFSPH 2009n, OIE 2009t	
Tabanidae	Trypanosomiasis (African animal)	CFSPH 2009a	
Tabanus spp.	Equine infectious anemia; surra	CFSPH 2009i; OIE 2009t	

^a Species other than those listed in Table A6-5.
 ^b Not all species of all families or genera transm

^b Not all species of all families or genera transmit each of the etiologic agents of the diseases listed.

3 A6.3.3 Pathways Risk Analysis

- 4 Hazards can move into, through, or out of the Micronesia Region through any of numerous pathways,
- 5 including movement of infected live animals or contaminated cargo. Types of movement can be
- 6 categorized in terms of whether the movement is initiated by people (intentional movement),
- 7 proceeding through either legal or illegal means, or not initiated by people (accidental movement), such
- 8 as through natural spread or stowing away on conveyances. For the purpose of this analysis, stowaways
- 9 are animals, including arthropods, which are carried by, but are not biologically associated with, a
- 10 conveyance.
- 11 We defined pathways based on categories of traffic movement to which animal health import risk
- 12 mitigations are typically applied (CFR; 9 GARR 1, Division 1, Chapter 1; OIE 2010g; USDA-APHIS 2010b).
- 13 Table A6-7 lists the pathways that we considered feasible for transporting hazards along with the
- 14 expected direct and indirect effects of the military relocation on pathway traffic volume, based upon the
- 15 data and discussion elsewhere in this document. We excluded from further analysis pathways for which
- 16 traffic volume is not expected to increase as a result of the relocation.

		Effect of military Relocation on
Pathway	Description	Pathway Traffic Volume
Livestock		
Domesticated ruminants	Cattle, carabaos, goats, and sheep	No effect
Swine	Domesticated swine, including feral swine	No effect
Domesticated equids	Horses, mules, and asses	Increase
Livestock germplasm	Semen, ova, and embryos of livestock	No effect
Birds		
Poultry	Chickens, doves, ducks, geese, grouse, guinea fowl, partridges, peafowl, pheasants, pigeons, quail, swans, and turkeys, including eggs for hatching	Increase
Non-poultry birds	All birds, except poultry	Increase
Cats and dogs		
	Domesticated cats, and domesticated dogs, including working dogs	Increase
Other animals		
Large mammals	Ungulates and carnivores, other than livestock and domesticated cats and dogs	No effect
Small mammals	Small mammals species common in the pet trade, including rodents, lagomorphs, and hedgehogs	Increase
Reptiles and amphibians	Lizards, snakes, turtles, tortoises, frogs, toads	Increase
Humans		
	People and their accompanying baggage	Increase
Animal products		
	Products of animal origin, including meat and meat products, milk and milk products, blood and blood products, skins, feathers, wool and hair, animal feed containing products of animal origin	Increase
Garbage		
	All waste material that is derived in whole or in part from fruits, vegetables, meats, or other plant or animal (including poultry) material, and other refuse that has been associated with any such material	Increase
Other cargo		
	Live plants and inanimate objects, excluding animal products and garbage	Increase
Conveyances		
	Aircraft, maritime vessels, and shipping containers	Increase

1 Table A6-7: Pathways and the Effect of the Military Relocation on Pathway Traffic Volume

2

3 Detailed data on the trends in live animal imports are available elsewhere in this document. We do not

4 expect demand for imports of domesticated ruminants or swine into the Micronesia Region to increase

- 5 as a result of the relocation. The USDA Census of Agriculture documents the decline of livestock farming
- 6 in Guam; both the number of farms and the numbers of cattle, carabaos, goats, and swine have
- 7 decreased in Guam over the past decade, and the relocation will place additional negative pressure on
- 8 animal agriculture through increased urbanization and competition for land resources (USDA-NASS
- 9 2009a; U.S. Navy 2010a). Horseback riding is a popular adventure travel activity, and the adventure

- 1 travel industry is growing worldwide (Heyniger 2006). Therefore, increases in population and tourism in
- 2 the Micronesia Region may increase demand for animals associated with recreational activities,
- 3 particularly horseback riding. Livestock industries in the Micronesia Region have not adopted assisted
- 4 reproduction practices, such as artificial insemination or embryo transfer, to any degree and this is not
- 5 expected to change (Duguies et al. 2000; Poole 2009). We expect the demand for game fowl used in
- 6 cock fighting to increase during the military relocation, and therefore, imports of live poultry and
- 7 hatching eggs may increase as a result. The increase in the human population in the Micronesia Region
- 8 will likely be accompanied by an increase in demand for exotic pets, including birds, small mammals, and
- 9 reptiles.
- 10 The relocation will be associated with a substantial increase in maritime and air conveyance traffic to
- 11 the Micronesia Region. This traffic will support substantial increases in the volume of movement of
- 12 people, animal products, garbage, and other cargo.

13 A6.3.3.1 Livestock

- 14 Livestock can be moved legally or they can be smuggled onto Guam; due to geographic barriers,
- 15 accidental movement (straying) is not feasible.
- 16 Overall, livestock populations in the Region are declining (USDA-NASS 2009a, b). However, compared to
- 17 other islands in the Region, beef cattle production on Tinian is large scale, with over 1,000 animals
- distributed among approximately 60 farms (USDA-NASS 2009b). The military is planning to increase
- 19 training activities on Tinian, related to the relocation.
- 20 Cattle producers on Tinian are interested in improving production and range management practices, as
- 21 well as increasing the size of their industry (Jimenez et al. 2009). Additionally, they are interested in
- 22 developing a certified slaughter industry so they can sell their beef throughout the Region. However,
- 23 current business opportunities for the beef cattle industry in Tinian are hampered by the lack of
- 24 veterinary infrastructure, meat inspection services, and, possibly, by expansion of military operations.
- 25 At present, Tinian cattle are raised on the lease-back area controlled by the military. Expansion of
- 26 training activities may result in reduced access to that land for grazing. This is a concern for Tinian
- 27 ranchers. In addition, there is a concern that training activities may include weapons training, which
- 28 could have a negative impact on cattle production (Jimenez et al. 2009).
- 29 While cattle production on Tinian may be impacted by military training activities, we do not expect that
- 30 the military relocation will directly or indirectly increase legal or illegal traffic volume to the Region in
- 31 most types of livestock, namely domesticated ruminants, swine, or their germplasm. Traffic volume in
- domesticated equids (horses, mules, and asses) to Guam might increase as a result of the military
- 33 relocation. Therefore, we consider only those hazards associated with domesticated equids in the
- release and exposure assessments of the livestock pathway. We consider only intentional movement of
- domesticated equids to the Micronesia Region through legal means; smuggling of domesticated equids
- to the Micronesia Region is infeasible due to geographic barriers.

1 A6.3.3.1.1 Hazards Associated with the Livestock Pathway

2 Domesticated equids can play three roles in the transport of hazards: they can be infected hosts, they

3 can be contaminated with disease agents and serve as fomites, or they can serve as hosts to tick vectors

4 of disease agents. Table A6-8 lists hazards that are associated with domesticated equids through these

- 5 three roles, including hazards for which domesticated equids may serve as dead-end hosts or play a
- 6 minor or theoretical role in transmission.

7 Table A6-8: Hazards Associated with the Livestock Pathway (Domesticated Equids)

Hazard	Disease	Transport role ^a	References
Disease agent			
African horse sickness virus	African horse sickness	I	CFSPH 2006a, OIE 2009f
African swine fever virus	African swine fever	F	CFSPH 2010a
Babesia caballi and Theileria equi	Equine piroplasmosis	I	CFSPH 2008b, OIE 2008i
Burkholderia mallei	Glanders	I	CFSPH 2007f, OIE 2008l
Chrysomya bezziana	Old world screwworm myiasis	I	CFSPH 2007I
Classical swine fever virus	Classical swine fever	F	CFSPH 2009d
Cochliomyia hominivorax	New world screwworm myiasis	I	CFSPH 2007I
Echinococcus granulosus; E. multilocularis	Echinococcosis/hydatidosis	I	CFSPH 2009h
Equine encephalomyelitis viruses (Eastern, Western, and Venezuelan)	Equine encephalomyelitis (Eastern, Western, and Venezuelan)	I	CFSPH 2008a, OIE 2008g
Equine infectious anemia virus	Equine infectious anemia	I	OIE 2008h, CFSPH 2009i
Foot and mouth disease virus	Foot and mouth disease	F	CFSPH 2007e, 2008
JEV	Japanese encephalitis	Ι	CFSPH 2007h
Leishmania spp.	Leishmaniasis	Ι	CFSPH 2009k
Mycobacterium bovis	Bovine tuberculosis	Ι	CFSPH 2009c
Nipah virus	Nipah virus encephalitis	I	CDC
Pasteurella multocida serotypes 6:B and 6:E	Hemorrhagic septicemia	I	OIE 2009k
Rabies virus	Rabies	I	CFSPH 2009m
Taylorella equigenitalis	Contagious equine metritis	I	OIE 2008c, CFSPH 2009f
Trypanosoma equiperdum	Dourine	I	OIE 2008p, CFSPH 2009g
Trypanosoma evansi	Surra	I	OIE 2008q, CFSPH 2009n
Trypanosoma spp.	Trypanosomiasis (African animal)	I	CFSPH 2009a
Vesicular stomatitis virus	Vesicular stomatitis	I	CFSPH 2008g
WNV	West Nile fever	I	OIE 2008s, CFSPH 2009q
Vector			
Tick ^b			
Amblyomma spp.	Equine piroplasmosis; heartwater; Nairobi sheep disease; theileriosis	V	Kolonin 2009
Dermacentor spp.	Equine piroplasmosis	V	Kolonin 2009
Haemaphysalis spp.	Nairobi sheep disease; theileriosis	V	Kolonin 2009

Hazard	Disease	Transport role ^ª	References
Hyalomma spp.	African horse sickness; equine	V	Kolonin 2009
	piroplasmosis; theileriosis		
Rhipicephalus spp.	African horse sickness; equine	V	Kolonin 2009
	piroplasmosis; Nairobi sheep		
	disease; theileriosis		

Pathway's role in hazard transport: I: infected host, F: fomite, V: vector transporter.

^b Not all species of all genera feed on domesticated equids.

3 4

5

A6.3.3.1.2 Release Assessment: Livestock Pathway

Likelihood of Hazard Association

6 Infected domesticated equids are the primary source for the etiologic agents of African horse sickness,

7 contagious equine metritis, dourine, equine infectious anemia, equine piroplasmosis, and glanders

8 (CFSPH 2006a, 2007f, 2008b, 2009f, g, i). Domesticated equids can be infected with and serve as

9 reservoirs for Nipah, rabies, Venezuelan equine encephalitis, and vesicular stomatitis viruses, but they

are not the only, or the most important, hosts (CFSPH 2007j, 2008g, 2009m; OIE 2009u). Other hosts are

11 epidemiologically more important than domesticated equids for harboring screwworms, *Echinococcus*

12 spp., and *Leishmania* spp. parasites (Eckert and Deplazes 1999; CFSPH 2009k; OIE 2009q; Pavlin et al.

13 2009). Domesticated equids can be infected with, but do not serve as reservoirs for transmission of, *M*.

14 *bovis*, and eastern equine encephalitis, Japanese encephalitis, western equine encephalitis, and WNV

15 (Calisher 1994; CFSPH 2007h; 2009c, q).

16 African swine fever, classical swine fever, and foot and mouth disease viruses can be mechanically

17 spread by domesticated animals, such as equids, which have been in contact with affected premises

18 (CFSPH 2007e, 2009d, 2010a).

19 Domesticated equids are frequently reported hosts for tick species that are competent vectors for

20 equine piroplasmosis, and less frequently host tick species that are competent vectors for heartwater

21 (Estrada-Peña et al. 2004).

22 Traffic Volume

Detailed data on livestock imports are available elsewhere in this document. According to the Territorial Veterinarian of Guam, no livestock, including domesticated equids, have been imported to Guam over the last five years (Poole 2009). The equine industry on Guam is small; the USDA Census of Agriculture (2007) identified only two farms with horses on the island (USDA-NASS 2009a). The high cost of feed, most of which is imported, and the lack of services, such as farriers and equine practitioners, are cited as challenges to keeping horses on Guam (Earth.org 2009). If the volume of domesticated equid imports to Guam increases as a result of increased demand by the tourism industry, we expect the numbers to be

30 very small. We do not expect the military relocation to be associated with an increase in traffic volume

of domesticated equids to the rest of the Micronesia Region.

1 Traffic Origin

- 2 Any domesticated equids imported onto Guam will likely originate in the mainland United States, due to
- 3 Federal regulations pertaining to importation of livestock, discussed below in mitigations. The United
- 4 States is free of African horse sickness, African animal trypanosomiasis, dourine, foot and mouth
- 5 disease, glanders, heartwater, Japanese encephalitis, Nipah virus encephalitis, screwworms, surra, and
- 6 Venezuelan equine encephalomyelitis (USDA-APHIS 2008b). Outbreaks of contagious equine metritis,
- 7 equine piroplasmosis, and vesicular stomatitis have recently occurred in parts of the United States
- 8 (Webb et al. 1987; OIE 2008c; CFSPH 2009f; OIE 2009c, v).

9 Mitigations

- 10 APHIS regulations governing the importation of domesticated equids are set forth in 9 CFR Part 93.
- 11 These regulations pertain to the movement of horses, mules, asses, and zebras from foreign countries
- 12 into any of the 50 States, the Commonwealth of Puerto Rico, CNMI, the District of Columbia, and any
- 13 territories and possessions of the United States. Domesticated equids intended for importation into the
- 14 United States from any part of the world must be shipped directly to an approved port and be
- 15 quarantined at the port until negative results to specified tests, depending upon the country of origin,
- 16 are obtained and the equids are certified by the port veterinarian to be free from clinical evidence of
- disease. In special cases, unapproved ports may be designated as quarantine stations by the APHIS
- 18 Administrator. No ports on Guam are approved for importation of livestock, and therefore, at this time,
- 19 horses intended for import to Guam must first enter through ports in the continental United States.
- 20 Prior to importation, each domesticated equid must be inspected by a veterinarian at the premises of
- 21 origin and found free of evidence of or exposure to communicable disease. Domesticated equids
- intended for import to the United States from regions affected by screwworm, contagious equine
- 23 metritis, and Venezuelan equine encephalomyelitis are subject to inspection or treatment procedures
- 24 specified in 9 CFR § 93.308. Imported domesticated equids, with limited exceptions for those originating
- 25 in certain countries, cannot enter the United States until they have been tested for equine infectious
- anemia, equine piroplasmosis, dourine, and glanders by an official test with negative results. Before a
- 27 horse imported from any part of the world is released from the port of entry into the Unites States, an
- inspector may require the horse and its accompanying equipment to be disinfected as a precautionary
- 29 measure against the introduction of foot and mouth disease or any other disease dangerous to the
- 30 livestock of the United States (9 CFR § 93.314).
- APHIS regulations pertaining to interstate movement of domesticated equids are set forth in 9 CFR §§ 71
- 32 and 75. Animals, including domesticated equids, affected with any communicable disease are generally
- 33 prohibited from interstate movement. Domesticated equids affected with equine piroplasmosis,
- 34 dourine, glanders, contagious equine metritis, or screwworms may not be moved interstate.
- 35 Domesticated equids that have tested positive on an official test for equine infectious anemia are
- 36 prohibited from moving interstate, except under limited circumstances.
- 37 Specific regulations regarding the importation of live animals onto Guam can be found in the Guam
- Administrative Rules and Regulations (9 GARR 1, Division 1, Chapter 1). No animals that are affected

- 1 with or have been exposed to an infectious, contagious, or communicable disease or ectoparasites or
- 2 which originated in an area under state or federal quarantine shall be permitted to be introduced into
- 3 Guam. Horses are subject to specific mitigations to prevent the entry of equine infectious anemia, and
- 4 Eastern, Western, and Venezuelan equine encephalomyelitis viruses.

5 Summary

- 6 Traffic volume in domesticated equids to Guam might increase as an indirect result of the military
- 7 relocation (increased demand for recreational activities). However, we expect that the increase in traffic
- 8 volume will be very small. Due to federal regulations governing the importation of livestock,
- 9 domesticated equids intended for importation to Guam are highly likely to originate in the continental
- 10 United States, which is free of most of the hazards for which domesticated equids are the primary
- 11 source. The risk of importation or interstate movement of hazards for which domesticated equids might
- 12 play a significant role in transporting to Guam is mitigated by APHIS and Guam territorial regulations.

13 Livestock Pathway Release Assessment

The increased risk of release of hazards into the Micronesia Region due to the military relocation through the livestock pathway is negligible.

16 Livestock Pathway Risk Estimation

- 17 Because the increased risk of release of hazards into the Micronesia Region due to the military
- 18 relocation through the livestock pathway is negligible, we conclude that the military relocation-
- 19 associated overall risk for the livestock pathway is negligible.

20 A6.3.3.2 Poultry

- 21 For the purpose of this risk assessment, poultry are chickens, doves, ducks, geese, grouse, guinea fowl,
- 22 partridges, peafowl, pheasants, pigeons, quail, swans, and turkeys, including eggs for hatching. In this
- 23 pathway, poultry can be moved legally or illegally; due to geographic barriers and characteristics of
- 24 these species, we do not consider accidental movement (straying, migration, or stowing away) feasible.
- 25 We expect the popularity of cock fighting to temporarily increase during the military relocation because
- 26 most temporary workers are expected to come from the Philippines (U.S. Navy 2010a). Cock fighting is
- very popular in the Philippines and is a major source of entertainment for Filipino immigrants in the
- continental United States (Bautista 1998). Additionally, previous waves of temporary construction-
- associated immigration from the Philippines have resulted in increased fight attendance (Sgambelluri et
- 30 al. 2009).
- 31 Federal regulations and APHIS policy restrict importation of live poultry, poultry products, and hatching
- eggs from regions affected by exotic Newcastle disease (END) or HPAI subtype H5N1; several of these
- regions include Asia-Pacific countries (9 CFR §§ 93.201 and 94.6). Live poultry permitted to enter the
- 34 United States (except those from Canada) must be inspected, quarantined for 30 days, and tested at a
- quarantine facility on the mainland United States (9 CFR § 93.209). Importers bear the cost of these
- 36 import requirements. The importation of hatching eggs is restricted from countries affected by END,

Appendix A: APHIS Terrestrial Risk Assessments

- 1 which includes the Philippines and several other Asia-Pacific countries (9 CFR § 93.209). These
- 2 regulations reduce the practicality of importing foreign poultry (including hatching eggs and game cocks)
- 3 to Guam from Asia-Pacific countries.
- 4 Experts believe the worldwide movement of people and their demand for familiar, culturally important
- 5 foods and traditional items leads to the smuggling of poultry, particularly hatchlings and hatching eggs
- 6 (Rosenthal 2006). Temporary foreign workers related to the relocation are expected to come primarily
- 7 from Asia-Pacific countries where cock fighting is popular (Jimenez et al. 2009; Poole 2009). These
- 8 workers may be tempted to smuggle fighting fowl onto Guam in order to circumvent import
- 9 requirements. We expect that the military brelocation will increase the volume of illegal traffic in live
- 10 poultry, particularly chickens and chicken eggs for hatching.
- 11 Because of increased urbanization and competition for land resources on Guam, the relocaiton will place
- 12 additional negative pressure on animal agriculture; therefore, we do not expect shipments of live
- 13 poultry for commercial purposes to increase. Nor do we expect that the increased number of military
- 14 personnel or their dependents will result in increased importation of pet poultry species. The high cost
- 15 of shipping and health certification relative to the perceived value of these birds is likely a deterrent to
- bringing pet poultry to Guam. For example, the cost of shipping a bird from Hawai'i to Guam, including
- 17 fees for health certification, shipping box, and air freight, exceeds \$75.00 (Poole 2009). In addition,
- 18 military regulations prohibit poultry in private housing (U.S. Army 2008).

19A6.3.3.2.1Hazards Associated with the Poultry Pathway

- 20 Poultry can transport hazards in three roles: they can be infected hosts, they can be contaminated with
- disease agents and serve as fomites, or they can serve as hosts to tick vectors of disease agents. Table
- A6-9 lists hazards that are associated with the poultry pathway, including hazards for which poultry may
- 23 serve as dead-end hosts or play a minor or theoretical role in transmission.
- 24

Table A6-9: Hazards Associated with the Poultry Pathway

Hazard	Disease	Transport role ^a	References
Disease agent			
African swine fever virus	African swine fever	F	CFSPH 2010a
Avian metapneumovirus	Turkey rhinotracheitis	1	OIE 2009w
Chrysomya bezziana	Old world screwworm myiasis	1	CFSPH 2007I
Classical swine fever virus	Classical swine fever	F	CFSPH 2009d
Cochliomyia hominivorax	New world screwworm myiasis	1	CFSPH 2007I
Duck hepatitis virus types I, II, and III	Duck virus hepatitis	1	OIE 2008d
Equine encephalomyelitis viruses (Eastern, Western, and Venezuelan)	Equine encephalomyelitis (Eastern, Western, and Venezuelan)	1	CFSPH 2008a, OIE 2008g
Exotic NDV	Exotic Newcastle disease	1	CFSPH 2008d
Foot and mouth disease virus	Foot and mouth disease	F	CFSPH 2007e, 2008
HPAIV	HPAI	I	OIE 2009m, CFSPH 2010b, USGS 2010
Salmonella Gallinarum	Fowl typhoid	1	OIE 2008k, CFSPH 2009j

Hazard	Disease	Transport role ^a	References
Salmonella Pullorum	Pullorum disease	1	OIE 2008k, CFSPH 2009j
WNV	West Nile fever	1	CFSPH 2009q
/ector			
Tick ^b			
Amblyomma spp.	Equine piroplasmosis; heartwater; Nairobi sheep disease; theileriosis	V	Kolonin 2009
Haemaphysalis spp.	Nairobi sheep disease; theileriosis	V	Kolonin 2009
Hyalomma spp.	African horse sickness; equine piroplasmosis; theileriosis	V	Kolonin 2009
Rhipicephalus spp.	African horse sickness; equine piroplasmosis; Nairobi sheep disease; theileriosis	V	Kolonin 2009

4

5

^a Pathway's role in hazard transport: I: infected host, F: fomite, V: vector transporter.

^b Not all species of all genera feed on poultry.

A6.3.3.2.2 Release Assessment: Poultry Pathway

Likelihood of Hazard Association

6 Infected poultry are the primary source for the etiologic agents of avian metapneumovirus, duck virus

7 hepatitis, fowl typhoid, and pullorum (OIE 2008d, k; CFSPH 2009j; OIE 2009w). Poultry can be infected

8 with and serve as reservoirs for END, HPAI, equine encephalomyelitis, and WNV, but they are not the
9 only reservoir hosts (Calisher 1994; Falcon 2004; CFSPH 2009q; OIE 2009u; CFSPH 2010b). Infestation of

10 poultry with screwworms occurs, but is rarely reported (OIE 2009q; USDA-APHIS 2009c).

11 African swine fever, classical swine fever, and foot and mouth disease viruses can be mechanically

12 spread by domesticated animals, such as poultry, which have been in contact with affected premises

13 (CFSPH 2007e, 2009d, 2010a).

14 Commercial poultry raised in confinement are unlikely to be infested by ixodid ticks; however,

15 gamefowl, pet, and exhibition poultry may have opportunities to encounter ticks. Hyalomma ticks were

16 removed from partridge (*Perdix perdix*) offered for importation into the United States in the 1960s

17 (USDA-APHIS-PPQ 2010a).

18 Traffic Volume and Origin

19 Data on poultry imports are presented elsewhere in this document. We do not expect the military

20 relocation to be associated with an increase of legally imported poultry to Guam or the rest of the

21 Micronesia Region. Due to import regulations, most poultry breeding stock will likely continue to be

22 imported from the continental United States and Hawai'i. The United States is free of African swine

23 fever, classical swine fever, END, foot and mouth disease, HPAI, screwworms, and Venezuelan equine

24 encephalomyelitis (USDA-APHIS 2008b).

25 Illegal importation of live poultry, including hatching eggs, is known to occur (Poole 2009). The increased

26 interest in cock fighting, related to the number of temporary workers from the Philippines and other

- 1 areas where cock fighting is legal, may result in an increase in smuggling of poultry and hatching eggs.
- 2 END is widespread in Asia, and HPAI is present in some areas as well.

3 Mitigations

4 Federal regulations and APHIS policy restrict importation of live poultry, poultry products, and hatching 5 eggs from regions affected by END or HPAI H5N1, including the Philippines and several other Asian 6 countries, and from free regions that may import and commingle live poultry originating in an END-7 affected region (9 CFR § 92, 9 CFR § 93, 9 CFR §94). Legal poultry imports must be accompanied by an 8 import permit issued by APHIS and be received and inspected at an approved port of entry with 9 guarantine facilities. Approved bird guarantine facilities are located in New York, Miami, and Los 10 Angeles. Birds are quarantined for 30 days, during which they are tested for certain communicable 11 diseases. Since the implementation of guarantine requirements in 1972, introductions of END through 12 legal importation of live birds declined substantially and were essentially eliminated after the 13 requirements for approval of private quarantine facilities were strengthened in 1979 (USDA-APHIS-VS 14 2005).

15 A 2002 modification to the Animal Welfare Act made interstate trade of a bird or birds for the purpose

16 of fighting illegal, regardless of the law in the destination state, including Guam (USDA-APHIS-VS 2003a).

17 However, this amendment does not restrict the possession of fighting fowl for breeding or as show

18 birds. In response to the changes to the Animal Welfare Act, United Airlines stopped accepting

19 shipments of live adult poultry in 2007, although the airline continues to carry day-old poultry and

20 hatching eggs (Huemer 2007). United Airlines provides air freight service to the Micronesia Region.

21 Guam territorial regulations require all imported birds and hatching eggs to be accompanied by an entry

22 permit and a health certificate approved by the chief livestock sanitary officer, or a state or federal

veterinarian (9 GARR 1 § 1110). The health certificate must be issued within 10 days prior to shipment

attesting that the bird has been found free of ectoparasites and symptoms of transmissible disease. No

25 poultry affected by or exposed to an infectious, contagious, or communicable disease or ectoparasites

26 during state or federal quarantine shall be permitted on Guam and will be returned to the point of origin

27 or destroyed.

28 Guam requires imported poultry to 1) originate from flocks and hatcheries free of pullorum disease or

29 with a pullorum controlled status; in the latter case birds must be serologically negative for pullorum

disease within 30 days of entry; 2) be vaccinated for NDV between 30 and 60 days prior to shipment; 3)

31 be free of symptoms of Newcastle disease or other communicable diseases at the time of shipping; and

4) have a health certificate issued by an accredited veterinarian (9 GARR 1 § 1110). Requirements 2, 3,

and 4 above do not apply to hatching eggs and day-old poultry accompanied by an affidavit from the

34 shipper stating that the flock of origin has not been exposed to and is free of Newcastle disease within

- 35 60 days period prior to shipment. All poultry and hatching eggs shall be shipped in new (unused)
- 36 containers and inspected by the territorial veterinarian or deputy prior to entry into Guam.

- 1 Guam has additional quarantine requirements for birds from the continental United States to prevent
- 2 the introduction of WNV. These birds are required to be quarantined for a minimum of seven days in an
- 3 approved quarantine facility or veterinary clinic followed by 30 days of isolation in a mosquito-proof
- 4 cage on Guam (Poole 2009).
- 5 USPS regulations prohibit the mailing of hatchling (day-old) poultry vaccinated for Newcastle disease.
- 6 Day-old chickens, ducks, emus, geese, guinea fowl, partridges, quail, and turkeys must be delivered to
- 7 the addressee within 72 hours of hatching (USPS 2009).

8 Summary

- 9 The number of live poultry legally imported to Guam is unlikely to change as a result of the military
- 10 relocation, but the number of illegally imported live poultry is likely to increase by an unknown quantity
- 11 in response to demand for fighting cocks. The number of illegally imported hatching eggs may increase
- 12 as well. The risk of hazard release through legal entry of live poultry to Guam is reduced by inspection
- and quarantine measures required by federal and territorial regulations. Illegally imported poultry
- 14 bypass mitigations intended to reduce the likelihood of release of hazards.

15 Poultry Pathway Release Assessment

- 16 The increased risk of release of hazards into the Micronesia Region due to the military relocation
- 17 through legal movement of poultry is negligible.
- 18 The increased risk of release of hazards into the Micronesia Region due to the military relocation 19 through illegal movement of poultry is very low.

20 A6.3.3.2.3 Exposure Assessment: Poultry Pathway

21 Biological Factors

- Most poultry disease agent hazards are present in the feces or secretions of infected birds and are
 spread primarily through direct contact between birds. People, other animals, vehicles, and equipment
- can become contaminated with poultry feces or secretions and can carry disease agents from one
- 25 location to another; END, e.g., is readily transmitted on fomites (CFSPH 2008d).

26 **Regional Factors**

27 Chickens are the primary poultry species raised on Guam (USDA-NASS 2009a). Since the disappearance 28 of commercial layer operations on Guam, imports of day-old chicks have declined and most chicken 29 imports supply birds to small, backyard flocks for domestic consumption or to cock fighting operations 30 (Poole 2009). Like on other islands in the Micronesia Region, a sizeable population of feral chickens 31 roams freely on Guam (Poole 2009; GTIS 2010). Epidemiologic investigations of outbreaks around the 32 world have shown the close proximity of backyard flocks, feral chickens, and cockfighting operations to 33 be related to spread of an introduced poultry disease (Awan et al. 1994; Swayne and King 2003; Falcon 34 2004). Outdoor housing and contact with feral and wild birds makes biosecurity for backyard flocks 35 problematic. Similarly, cock fighting operations facilitate the spread of poultry diseases through the frequent movement and commingling of birds. END and HPAI can be spread through direct contact 36

- 1 between live birds or contact between live birds and contaminated objects such as dead birds or
- 2 contaminated hatching eggs.
- 3 If live poultry infected with an arbovirus, such as JEV or WNV, are imported to Guam or elsewhere in the
- 4 Micronesia Region, the disease agent could be transmitted to an existing competent mosquito vector,
- 5 such as *Aedes albopictus* or *Culex quinquefasciatus*, potentially resulting in establishment of the disease
- 6 agent (Reeves and Rudnick 1951; Mitchell et al. 1993; Lounibos 2002).
- 7 Guam's existing livestock population and number of imported live poultry are both small, making
- 8 contact between livestock and imported live poultry unlikely. Therefore, imported live poultry are
- 9 unlikely to have contact with and serve as fomites for exposure of livestock to African swine fever,
- 10 classical swine fever, and foot and mouth disease viruses.

11 Summary

- 12 Poultry imported to Guam are most likely destined for premises on which poultry already exist and have
- 13 exposure to feral chickens and their disease agents. Contact between livestock and imported poultry is
- 14 much less likely. Competent mosquito vectors for arboviruses are present in the Micronesia Region, and
- 15 imported live poultry infected with an arbovirus could serve as a source to infect mosquitoes.
- 16 **Poultry Pathway Exposure Assessment**
- The risk of exposure of livestock or poultry to hazards released into the Micronesia Region through thepoultry pathway is medium.

19 A6.3.3.2.4 Consequence Assessment: Poultry Pathway

20 END and HPAI are hazards of high consequence associated with imported live poultry; therefore, these

agents are the focus of the consequence assessment for the poultry pathway. Introduction of

22 arboviruses from the importation of infected live birds, especially JEV and WNV, would have minimal

- 23 effects on poultry populations, though the consequence to native wild bird populations and humans
- 24 could be significant.

25 Biological Consequences

26 END and HPAI are two of the most severe poultry diseases in the world and their animal health

27 consequences are significant. For both diseases, morbidity and mortality rates vary according to the

28 strain of virus, but morbidity may approach 100% and mortality may approach 90% in susceptible

29 chickens (CFSPH 2008d, 2010b).

- 30 Human health consequences of END are minor and generally limited to conjunctivitis, though rare
- 31 serious opportunistic infections may occur in those with compromised immune systems (CFSPH 2008d).
- Humans are not normally susceptible to infection with avian strains of influenza and the risk from HPAI
- 33 is therefore generally low to most people (CFSPH 2010b). However, on rare occasions, influenza viruses
- of avian origin have become more efficient at infecting humans, causing three pandemics within the
- 35 past century (Rappole and Hubálek 2006). The spectrum and severity of AI symptoms in humans

- 1 depends on the specific viral subtype (Capua and Alexander 2004; Hirst et al. 2004) and range from
- 2 typical human influenza-like symptoms (e.g., fever, cough, sore throat, and muscle aches) or
- 3 uncomplicated eye infections, to pneumonia, acute respiratory distress and life-threatening
- 4 complications. In 1997, a virulent avian subtype, H5N1, was first identified as the cause of severe, yet
- 5 sporadic influenza illness in humans. Human cases of H5N1 have since been reported in Asia, Africa, the
- 6 Pacific, Europe, and the Near East according to the WHO (WHO 2010a). Indonesia and Vietnam have
- 7 reported the highest number of human H5N1 cases to date with mortalities of up to 60%, especially in
- 8 individuals hospitalized late in the course of their illness. Nearly all confirmed human cases have
- 9 resulted from direct contact to poultry or their excreta (WHO, CDC 2010b), with little evidence for
- 10 human-to-human transmission. To date, human cases of H5N1 remain rare.
- 11 The introduction of WNV and JEV would have minimal effects on poultry (Ghosh and Basu 2009; OIE
- 12 2010d). Experimental studies have shown that poultry rapidly develop an antibody response capable of
- 13 neutralizing the virus. Infection in chickens is typically asymptomatic or with minimal clinical signs and
- 14 pathology, and no mortality (Senne et al. 2000).
- 15 Some deaths have been reported in horses from WNV and JEV infection, though the number of clinical
- 16 cases is very low compared to the total number of exposed animals (CFSPH 2007h; OIE 2010d). Because
- of the small number of horses in Guam and relatively low importance of this industry, and the
- 18 availability of effective vaccines to protect horses against JEV and WNV, we conclude that the biological
- 19 consequences of introduction of WNV or JEV to the livestock and poultry industries are negligible.
- 20 Guam's native birds have been driven nearly to extinction (Savidge et al. 1992). Exposure to END, HPAI,
- 21 or WNV could have severe negative consequences to the remaining population.
- As in the continental United States, the major impact of WNV establishment would be to humans. Once
- established in a tropical environment and in the absence of preventive measures, spread would be
- 24 expected to be rapid among human populations with no prior exposure or immunity, as would be the
- case in Guam and throughout the Micronesia Region (Hayes et al. 2005). In humans the ratio of
- asymptomatic to clinical infection is high and the majority of clinical illness would be limited to mild
- 27 febrile disease; however about one of every hundred infected may develop severe neurological disease
- 28 with mortality rates as high as 14% (Madden 2003).
- 29 Establishment of Japanese encephalitis on Guam would also be of consequence to humans, especially to
- 30 children. While asymptomatic infection can occur, approximately 30% of Japanese encephalitis cases are
- fatal and nearly half result in permanent neurological sequelae (Ghosh and Basu 2009). However, any
- 32 such introduction might well be short lived. In 1990, a rare introduction of Japanese encephalitis on
- 33 Saipan ended as the population of susceptible pigs which serve as amplifying hosts became infected and
- 34 developed immunity, and Japanese encephalitis has not recurred (Paul et al. 1993).

35 Environmental Consequences

- 36 Environmental consequences of END or HPAI in poultry primarily result from the disposal of large
- 37 numbers of carcasses due to death from disease or depopulation of flocks. Disposal of large amounts of

- 1 litter and manure can also be problematic. Because Guam and the rest of the Micronesia Region lack
- 2 large commercial poultry farms, disposal activities are unlikely to create a significant environmental
- 3 impact.
- 4 On Guam, conservation programs maintain captive breeding populations of the endangered Guam rail,
- 5 Micronesian kingfisher, and Marianas crow (Beauprez and Brock 1999). Guam and other islands of the
- 6 Micronesia Region provide the only habitat for several critically endangered bird species (Sherley and
- 7 Lowe 2000). Introduction of END, HPAI, or other high mortality avian diseases could have a catastrophic
- 8 effect on the very small populations of the Micronesia Region's endangered bird species, potentially
- 9 resulting in extinction.
- 10 The spread of WNV in the continental United States has caused a marked decline in the number of
- 11 particular bird species in entire regions, such as the American crow and eastern bluebirds (Rappole et al.
- 12 2000). Native bird populations on Guam have been severely diminished as a result of invasive species
- and feral cats (Poole 2009); thus WNV, as with END and HPAI, could decimate remaining populations.

14 Economic Consequences

- 15 The assessment of economic consequences is largely based on historical experience of END or HPAI
- 16 outbreaks in the United States, which can be characterized as having either relatively limited disease 17 spread or relatively extensive disease spread.
- 18 The outbreaks in 2002-2003 in Arizona, Nevada, and Texas could each be considered representative of a
- 19 relatively limited outbreak. Arizona and Texas each had only one premise on which infection was
- 20 detected; 10 infected premises were identified in Nevada. Approximately \$3.5 million were spent on
- eradication efforts in Arizona; \$6.2 million in Nevada; and \$4.2 million in Texas (USDA-APHIS-VS 2005).
- 22 Eradication efforts for the extensive 2002-2003 END outbreak in California were labor intensive and
- 23 expensive (USDA-APHIS-VS 2005). Ultimately, birds from 920 premises in California tested positive for
- the disease, and nearly 4 million birds were depopulated. More than \$160 million was spent on
- eradication efforts. More than 1,500 personnel were recruited from various federal, state, county, and
- 26 metropolitan agencies to participate in disease control activities.
- 27 Information from the 2002-2003 outbreaks can be used to characterize the effects of an extensive END
- outbreak on U.S. trade. Immediately following the confirmation of END in the United States in 2002,
- trading partners imposed trade restrictions on live birds; fresh, frozen, or chilled poultry meat; and
- 30 hatching eggs from the United States (USDA-APHIS-VS 2005). At the peak of the incident, 46 countries
- had imposed restrictions. The direct trade impacts were calculated from October 2002 to September
- 32 2003 for five categories of product: live poultry (other than ducks and geese), ducks and geese, poultry
- 33 meat and offal, hatching eggs, and table eggs. The total estimated cost of the poultry restrictions for the
- roughly 12 month period of the END eradication effort was \$121 million, approximately 7% of the trade
- recorded during that period. The trade losses were relatively low due to the regionalization approach
- taken by most countries, in which imports of live birds and products were banned from only areas
- 37 adjacent to affected areas and/or affected areas alone.

Appendix A: APHIS Terrestrial Risk Assessments

- 1 Therefore, in the event of a poultry disease outbreak on U.S. islands in the Micronesia Region, involving
- 2 a significant hazard like END or HPAI, countries would likely use a regionalization approach, in order to
- 3 reduce the wider trade impacts to the United States as a whole. The local effect of trade restrictions is
- 4 not likely to be significant to Guam or the rest of the Micronesia Region, where no commercial poultry
- 5 export trade occurs.
- 6 Release and establishment of WNV or JEV would be expected to result in little or no economic loss to
- 7 the poultry industry or to the few remaining equine operations on Guam; however, significant cost
- 8 would be incurred for human public health and mosquito vector surveillance, and for vector control to
- 9 prevent spread throughout the region. A 2005 outbreak of WNV in Sacramento County, California
- 10 (population 1.3 million) resulted in 163 reported human cases and a response that included emergency
- aerial spray to control vectors. Costs for aerial spray totaled just over \$700,000 and when added to
- 12 estimated medical costs and patients' loss in productivity, the total economic impact was estimated at
- 13 \$2.98 million (Barber et al. 2010).

14 Summary

- 15 Guam's native birds have been driven nearly to extinction by predation, but conservation programs are
- 16 operating in the Region and exposure to END, HPAI, or WNV could have severe negative consequences
- 17 on their attempts to preserve avifauna biodiversity in the Micronesia Region. The islands of the
- 18 Micronesia Region are connected to each other, Hawai'i, and the continental United States by air and
- 19 sea transportation, so the appearance of END or HPAI in the Region poses a threat of introduction into
- 20 North America. The economic impact of trade bans due to a poultry disease outbreak in the Micronesia
- 21 Region is likely to be insignificant to Guam and rest of the region, which lacks commercial poultry
- industries, but potentially significant to the rest of the United States. Regionalization policies would
- 23 likely reduce the trade consequences at the national level. Human health on Guam and other islands of
- 24 the Micronesia Region could likewise be impacted by exposure to WNV, JEV, or other arboviruses
- released as a result of the importation of infected birds, though those risks appear limited and
- 26 manageable.
- 27 Poultry Pathway Consequence Assessment
- 28 The significance of the consequences to Guam of livestock or poultry exposure to hazards released into
- 29 the Micronesia Region through the poultry pathway is low.
- 30 The significance of the consequences to the rest of the Micronesia Region of livestock or poultry
- 31 exposure to hazards released into the Micronesia Region through the poultry pathway is low.
- 32 The significance of the consequences to the rest of the United States of livestock or poultry exposure to
- hazards released into the Micronesia Region through the poultry pathway is medium.
- 34 Poultry Pathway Risk Estimation
- 35 Because the increased risk of release of hazards into the Micronesia Region due to the military
- 36 relocation through the poultry pathway is very low, the risk of exposure of livestock and poultry is

- 1 medium, and the significance of consequences of livestock and poultry exposure is low, we conclude
- 2 that the military relocation-associated overall risk for the poultry pathway is low.

3 A6.3.3.3 Non-poultry Birds

4 In this pathway, we consider the movement of birds other than poultry as previously defined in this

- 5 document. Non-poultry birds moved in this pathway may be intended for zoological collections or
- 6 research, or to be used as pets, performing birds, or commercial birds, which are defined as birds
- 7 imported for resale, breeding, public display, or any other purpose except those already mentioned (9
- 8 CFR § 93.100). Birds in this pathway may be moved through legal or illegal means. We do not consider
- 9 accidental movement of non-poultry birds in our analysis because it is not expected to increase with the
- 10 relocation. The risk posed by free-living birds is considered elsewhere in this document.
- 11 Birds are the fourth most common type of pet owned by U.S. households behind dogs, cats, and
- 12 freshwater fish (APPMA 2008). Rates of pet bird ownership in the United States have remained steady
- 13 for the past two decades at approximately 6% of households. Although few data are available regarding
- rates of pet bird ownership by military families, one survey of 184 military families found at least 7%
- 15 reported keeping a pet bird (Anderson 1985). The sample for the survey was drawn from the population
- 16 of military families recently transferred to duty stations in Hawai'i; roughly 16% of pet-owning military
- 17 families brought their pets with them in the transfer and 41% had acquired their pet after transferring.
- 18 Residents of military base housing on Guam are permitted to keep non-poultry pet birds (VETCOM
- 19 2009). Therefore, we expect the military relocation to result in an increase in the number of non-poultry
- 20 pet birds legally imported to the island as pets or to be sold as pets.
- 21 Worldwide, the illegal trade in live birds is substantial and profitable (Wyler and Sheikh 2009). The
- 22 United States is considered one of the largest markets for illegal wildlife from around the world and wild
- birds are major commodities (Wyler and Sheikh 2009). According to the USFWS, U.S. demand for
- 24 illegally imported live wild animals is driven primarily by demand for exotic pets and tourist souvenirs
- 25 (Wyler and Sheikh 2009). Because the military relocation will expand the human population of Guam,
- 26 demand for live birds for personal use might increase and result in increased illegal traffic of live birds.

27 A6.3.3.3.1 Hazards Associated with the Non-poultry Birds Pathway

- 28 Non-poultry birds can transport hazards in three roles: they can be infected hosts, they can be
- 29 contaminated with disease agents and serve as fomites, or they can serve as hosts to tick vectors of
- disease agents. Table A6-10 lists hazards that are associated with the non-poultry birds pathway,
- 31 including hazards for which non-poultry birds may serve as dead-end hosts or play a minor or theoretical
- 32 role in transmission.
- 33

Table A6-10: Hazards Associated With the Non-Poultry Birds Pathway

	Hazard	Disease	Transport role ^ª	References
D	isease agent			
	African swine fever virus	African swine fever	F	CFSPH 2010a
	Chrysomya bezziana	Old world screwworm myiasis		CFSPH 2007I

Classical swine fever virus	Classical swine fever	F	CFSPH 2009d
Cochliomyia hominivorax	New world screwworm myiasis	1	CFSPH 2007I
Exotic NDV	Exotic Newcastle disease	Ι	CFSPH 2008d
Equine encephalomyelitis viruses (Eastern, Western, and Venezuelan	Equine encephalomyelitis (Eastern, Western, and Venezuelan	I	CFSPH 2008a, OIE 2008g
Foot and mouth disease virus	Foot and mouth disease	F	CFSPH 2007e, 2008
HPAIV	НРАІ	I	OIE 2009m, CFSPH 2010b, USGS 2010
JEV	Japanese encephalitis	I	CFSPH 2007h, Mackenzie 2007, OIE 2010d
Salmonella Gallinarum	Fowl typhoid	1	OIE 2008k, CFSPH 2009j
Salmonella Pullorum	Pullorum disease	1	OIE 2008k, CFSPH 2009j
WNV	West Nile fever	1	OIE 2008s, CFSPH 2009q
Vector			
Tick ^b			
Amblyomma spp.	Equine piroplasmosis; heartwater; Nairobi sheep disease; theileriosis	V	Kolonin 2009
Haemaphysalis spp.	Nairobi sheep disease; theileriosis	V	Kolonin 2009
Hyalomma spp.	African horse sickness; equine piroplasmosis; theileriosis	V	Kolonin 2009
Rhipicephalus spp.	African horse sickness; equine piroplasmosis; Nairobi sheep disease; theileriosis	V	Kolonin 2009

^a Pathway's role in hazard transport: I: infected host, F: fomite, V: vector transporter.

^b Not all species of all genera feed on non-poultry birds.

4 A6.3.3.3.2 Release Assessment: Non-poultry Birds Pathway

5

Likelihood of Hazard Association

6 Like poultry, other birds can be infected with and serve as reservoirs for equine encephalomyelitis, END,

7 HPAI, and WNV, but they are not the only reservoir hosts (Calisher 1994; Falcon 2004; CFSPH 2009q; OIE

8 2009u; CFSPH 2010b). Infected birds can serve as sources for the etiologic agents of fowl typhoid and

9 pullorum. Infestation of birds with screwworms occurs, but is rarely reported (OIE 2009q, USDA-APHIS

10 2009c).

11 African swine fever, classical swine fever, and foot and mouth disease viruses can be mechanically

12 spread by birds which have been in contact with affected premises, though it is difficult to definitively

13 link birds as a primary source for spread in outbreaks and their role remains theoretical.

14 Psittacines (parrots, cockatiels, parakeets, budgerigars, and other parrot-like pet birds), the most

popular pet birds in the United States, are uncommon hosts for vector hazards (Estrada-Peña et al.

- 16 2004, Estrada-Peña 2008). A variety of songbirds are captured and moved around the world in the caged
- bird trade, and some of these birds, particularly the buntings, sparrows, finches, and weavers of the
- 18 families Emberizidae, Passeridae, and Ploceidae, are frequent hosts for European, Asian, or African ticks
- 19 (Estrada-Peña et al. 2004). However, only two records of tick interceptions from imported pet birds
- 20 were found in the USDA national tick survey database (USDA-APHIS-PPQ 2010a).

1 Traffic Volume

- 2 According to the Territorial Veterinarian, the number of pet birds brought to Guam in recent years
- 3 averages less than twelve birds annually (Poole 2009). If, as we expect, the number of pet birds and
- 4 commercial birds imported to the island will increase relative to the increase in the human population,
- 5 the number of birds brought to Guam through legal means will remain small.
- 6 While no reliable estimates of illegal live pet bird import volumes are publicly available, analysts agree
- 7 that demand for illegal wildlife in the United States is likely to parallel U.S. demand for legal wildlife
- 8 (Wyler and Sheikh 2009). We assume this trend to be similarly true for Guam; thus demand for illegal
- 9 live pet bird imports would also be expected to remain small.

10 Traffic Origin

11 Due to strict federal regulations, live birds imported legally to Guam as a result of the relocation are

- 12 likely to originate from the mainland United States. The United States is free of African swine fever,
- 13 classical swine fever, END, foot and mouth disease, heartwater, HPAI, Japanese encephalitis,
- 14 screwworms, and Venezuelan equine encephalomyelitis (USDA-APHIS 2008b).
- 15 Most smuggled live birds seized by U.S. officials between 2004 and 2008 originated from Mexico,
- 16 Central America, and South America, but smuggled birds have also been intercepted from Japan, Hong
- 17 Kong, and Indonesia (USDA-APHIS 2006; USFWS 2009a).

18 *Mitigations*

19 USDA defines pet birds as those that are imported for the personal pleasure of their owners and are not

20 intended for resale (USDA-APHIS 2009a). Commercial birds are those imported for resale, breeding,

- 21 public display, or other similar purpose.
- 22 Birds not of U.S. origin must be accompanied by an import permit and be received and inspected by
- 23 USDA personnel at an approved port of entry with quarantine facilities. Approved bird quarantine
- 24 facilities are located in New York, Miami, and Los Angeles. Birds are quarantined for 30 days, during
- 25 which they are tested for certain communicable diseases. USDA maintains trade restrictions on the
- 26 importation of live birds from countries affected by HPAI H5N1 including certain countries in Africa,
- 27 Europe, and Asia (USDA-APHIS 2009a).
- 28 Importation of exotic birds into the United States must comply with APHIS and USFWS requirements.
- 29 Certain exotic birds are protected by CITES and the Wild Bird Conservation Act (Beissinger 2001). CBP
- 30 and the USFWS enforce the international trade regulations related to exotic birds. The USFWS requires
- 31 an importation permit and the Wild Bird Conservation Act limits imports to two birds per year, per
- 32 person, and that person must have been continuously residing outside the continental United States for
- 33 at least one year.
- 34 All birds entering the territory of Guam must be accompanied by an import permit and an official health
- 35 certificate approved by the chief livestock sanitary officer, or a state or federal veterinarian. The health

- 1 certificate must be issued within 10 days prior to shipment attesting that the bird(s) have been found
- 2 free of ectoparasites and symptoms of transmissible diseases. Animals should have a leg band number
- 3 identifying the scientific name of the animal. Any animal found to be clinically affected or recently

4 exposed to any infectious, contagious, or communicable disease or infested with ectoparasites shall be

- 5 returned to their point of origin or destroyed (9 GARR 1, Division 1, Chapter 1).
- 6 Regulations for the importation of pet birds (all birds except poultry) are found under Title 9 of the
- 7 Guam Administrative Rules and Regulations, in chapter 2, §2101 and §2102 and require pet shops and
- 8 importers to keep a record of each sale made for at least 90 days and make the record available to
- 9 GDOA, if a quarantine is placed on the premises by the territorial veterinarian.
- 10 Guam has introduced additional quarantine requirements for the importation of birds from the
- 11 continental United States to prevent the introduction of WNV. These regulations are similar to the ones
- 12 in place in Hawai'i. All birds are required to be quarantined a minimum of seven days in an approved
- 13 quarantine facility or veterinary clinic followed by 30 days of isolation in a mosquito-proof cage on
- 14 Guam (Poole 2009).
- 15 According to USPS regulations, non-poultry birds cannot be transported via the mail (USPS 2009).
- 16 Illegal imports, by their very nature, are difficult to describe and quantify. Illegally imported birds and
- 17 hatching eggs would need to enter Guam via boat or airplane. Both birds and hatching eggs may be
- 18 carried on private vessels or fishing boats and are relatively easy to conceal. Hatching eggs may be
- 19 carried in a suitcase, and can therefore be brought into Guam via commercial flights. GCQA attempts to
- 20 enforce the regulations, mitigating the risks by these pathways.
- 21 Military personnel and families are unlikely to smuggle birds to Guam. However, it is possible that the
- increased population will lead to an increase in customers for pet shops on Guam. It is then possible that
- 23 unscrupulous pet shop owners may attempt to acquire birds from illicit sources. Private boats or fishing
- 24 vessels may be involved in supplying such trade.
- 25 It is assumed that foreign workers will be traveling to Guam by air, given the time involved in sea travel
- 26 from many of the countries that will be providing workers. United Airlines is reportedly planning to
- 27 increase flight frequencies to the Philippines to accommodate the workers (Arnaldo 2010).
- 28 Opportunities for smuggling live birds on a commercial airline are present, though limited. Therefore, it
- is assumed that immigrant workers will also be unlikely to smuggle non-poultry birds into Guam.
- 30 However, hatching eggs may be smuggled on board flights, as they are small and easily concealed in
- 31 luggage. It is possible that private or fishing vessels may be involved in smuggling non-poultry birds for
- 32 commercial sale. However, it is unlikely that the foreign workers would be supporting such efforts,
- 33 because under the requirements of their contracts, involvement in an illegal activity such as smuggling
- 34 will have serious consequences if they are caught.

1 Summary

- 2 The number of live non-poultry birds imported to Guam is currently small, and may increase slightly as a
- 3 result of the military relocation, due to demand in the pet trade. The risk of hazard release through legal
- 4 entry of live non-poultry birds to Guam is reduced by inspection and quarantine measures required by
- 5 federal and territorial regulations. Illegally imported live non-poultry birds bypass mitigations intended
- 6 to reduce the likelihood of release of hazards.

7 Non-poultry Birds Pathway Release Assessment

- 8 The increased risk of release of hazards into the Micronesia Region due to the military relocation
- 9 through legal movement of non-poultry birds is negligible. Currently, pet birds arriving to Guam are to
- 10 be quarantined by the owner at the owner's home. The Guam territorial veterinarian insures that a
- 11 double mosquito netted quarantine cage is provided pet owner for this purpose, butregulating the
- 12 quarantine period is not feasible at this time. The situation could be improved by developing a bird
- 13 quarantine facility at GDOA and insure compliancy with current import regulations.
- The increased risk of release of hazards into the Micronesia Region due to the military relocation
 through illegal movement of non-poultry birds is very low.
- 16 A6.3.3.3.3 Exposure Assessment: Non-poultry Birds Pathway

17 Biological Factors

- 18 Deliberate or accidental release of imported non-poultry birds provides another potential route of
- 19 exposure of livestock or poultry to hazards or opportunities for dissemination of vector hazards in
- 20 suitable habitats for establishment. Sightings of non-native songbirds by U.S. birders have been
- 21 attributed to accidental escape or deliberate release by importers, breeders, and disinterested pet
- 22 owners (Craves 2008).

23 **Regional Factors**

24 Birds smuggled to Guam or CNMI could readily be dispersed throughout the Micronesia Region.

25 Summary

- 26 We expect the smuggling of non-poultry birds to be an infrequent event; however, once released, the
- opportunities for exposure of livestock and poultry are present, though the overall risk is considered tobe very low.

28 be very low.

29 Non-poultry Birds Pathway Exposure Assessment

- 30 The risk of exposure of livestock or poultry to hazards released into the Micronesia Region through the
- 31 non-poultry birds pathway is very low.

1 A6.3.3.3.4 Consequence Assessment: Non-poultry Birds Pathway

2 Biological Consequences

- 3 Non-poultry pet birds may carry and serve as reservoir hosts for many of the same diseases as poultry,
- 4 including equine encephalomyelitis, END, HPAI, and WNV viruses (Calisher 1994, Falcon 2004, CFSPH
- 5 2009q, OIE 2009u, CFSPH 2010b). Infected birds can serve as sources for the etiologic agents of fowl
- 6 typhoid and pullorum. Infestation of birds with screwworms occurs, but is rarely reported (OIE 2009q,
- 7 USDA-APHIS 2009c); these birds can also serve as fomites for the spread of African swine fever, classical
- 8 swine fever, and foot and mouth disease viruses (CFSPH 2007e, 2009d, 2010a). The consequences would
- 9 be most significant from the resultant release and exposure of END and HPAI, which may cause
- 10 mortality approaching 100% for poultry on Guam.

11 Environmental and Economic Consequences

- 12 Release of infected non-poultry birds may result in similar environmental and economic consequences
- 13 as for infected poultry.

14 Non-poultry Birds Pathway Consequence Assessment

15 The significance of the consequences to Guam of livestock or poultry exposure to hazards released into

- 16 the Micronesia Region through the non-poultry birds pathway is low.
- 17 The significance of the consequences to the rest of the Micronesia Region of livestock or poultry
- 18 exposure to hazards released into the Micronesia Region through the non-poultry birds pathway is low.
- 19 The significance of the consequences to the rest of the United States of livestock or poultry exposure to 20 hazards released into the Micronesian Regio through the non-poultry birds pathway is medium.

21 Non-poultry Birds Pathway Risk Estimation

- 22 Because the increased risk of release of hazards into the Micronesia Region due to the military
- relocation through the non-poultry birds pathway is very low, the risk of exposure of livestock and
- 24 poultry is very low, and the significance of consequences of livestock and poultry exposure is low, we
- 25 conclude that the military relocation-associated overall risk for the livestock pathway is very low.

26 A6.3.3.4 Cats and Dogs

- 27 The domesticated cats and dogs moved in this pathway may be pets or serve as working animals
- 28 performing tasks to assist or entertain people. Specifically, we consider the effect of the military
- relocation on risk to livestock and poultry health through movement of military working dogs and pet
- 30 cats and dogs kept by military or civilian personnel to Guam. Discussion of impacts to human and
- companion animal health is limited to the livestock and poultry hazards associated with dogs and cats.
- 32 Cats and dogs are the most common types of pets owned by U.S. households (APPMA 2008). According
- to the 2007 American Pet Products Manufacturers Association survey, 39% of U.S. households keep at
- least one dog, and 34% keep at least one cat. Rates of cat and dog ownership among U.S. households
- 35 have increased slightly over the past two decades. Although few data are available regarding rates of

- 1 pet cat and dog ownership by military personnel, one survey of 184 military families found 34% reported
- 2 keeping at least one dog and 18% reported keeping at least one cat (Anderson 1985). The sample for the
- 3 survey was drawn from the population of military families who had recently transferred to duty stations
- 4 in Hawai'i, where, similar to Guam, quarantine is required for dogs and cats imported from regions
- 5 affected by rabies. Roughly 16% of the pet-owning military families in this survey brought their pets with
- 6 them in the transfer, undeterred by quarantine requirements. Residents of military base housing on
- 7 Guam are permitted to keep two pet dogs or cats (VETCOM 2009).
- 8 Currently, there are seven military working dogs on the Navy base and 16 on Andersen AFB (U.S. Navy
- 9 2009f). The number of military working dogs present on Guam will probably increase along with the
- 10 military relocation (VETCOM 2009).
- 11 Dog fighting is an illegal activity occurring on Guam (Taijeron 2009) despite recently implemented
- 12 regulations making dog fighting a felony. Additionally, the U.S. Army recently issued a memo banning
- 13 "aggressive or potentially aggressive" dogs from military housing (US Army 2008, CDC 2010c). Therefore,
- 14 we do not anticipate an increase in imports of dogs for fighting associated with the military relocation.
- 15 We expect the military relocation will result in increased numbers of domesticated cats and dogs being
- 16 moved through legal means to Guam. Illegal introduction of dogs or cats to Guam might occur via
- 17 private vessels, such as cruising or fishing vessels, which occasionally carry companion animals aboard
- 18 (Sgambelluri et al. 2009), but we do not expect this traffic to increase as a result of the military
- 19 relocation.

20 A6.3.3.4.1 Hazards Associated with the Cats and Dogs Pathway

- 21 Domesticated cats and dogs can transport hazards in three roles: they can be infected hosts, they can be
- 22 contaminated with disease agents and serve as fomites, or they can serve as hosts to tick vectors of
- disease agents. Table A6-11 lists hazards that are associated with domesticated cats and dogs through
- 24 these three roles, including hazards for which these animals may serve as dead-end hosts or play a
- 25 minor or theoretical role in transmission.
- 26

Table A6-11: Hazards Associated With the Cats and Dogs Pathway

Hazard	Disease	Transport role ^a	References
Disease agent			
African horse sickness virus	African horse sickness	1	CFSPH 2006a, OIE 2009f
African swine fever virus	African swine fever	F	CFSPH 2010a
Chrysomya bezziana	Old world screwworm myiasis	1	CFSPH 2007I
Classical swine fever virus	Classical swine fever	F	CFSPH 2009d
Cochliomyia hominivorax	New world screwworm myiasis	1	CFSPH 2007I
Echinococcus granulosus; E. multilocularis	Echinococcosis/hydatidosis	I	OIE 2008e, CFSPH 2009h
Equine encephalomyelitis virus (Venezuelan)	Equine encephalomyelitis (Venezuelan)	I	OIE 2009u
Foot and mouth disease virus	Foot and mouth disease	F	CFSPH 2007e, 2008
HPAIV	HPAI	I	USGS 2010

Hazard	Disease	Transport role ^a	References
Leishmania spp.	Leishmaniasis	I	Dantas-Torres 2007, OIE
			2008n, CFSPH 2009k
Rabies virus	Rabies	I	CDC 2008a, CFSPH 2009m
Salmonella Pullorum	Pullorum disease	1	CFSPH 2009j
Trypanosoma spp. (African)	Trypanosomiasis (African animal)	1	CFSPH 2009a
Trypanosoma evansi	Surra	1	OIE 2008q, CFSPH 2009n
Vector			
Tick ^b			
Amblyomma spp.	Equine piroplasmosis; heartwater;	V	Kolonin 2009
	Nairobi sheep disease; theileriosis		
Dermacentor spp.	Equine piroplasmosis	V	Kolonin 2009
Haemaphysalis spp.	Nairobi sheep disease; theileriosis	V	Kolonin 2009
Hyalomma spp.	African horse sickness; equine	V	Kolonin 2009
	piroplasmosis; theileriosis		
Rhipicephalus spp.	African horse sickness; equine	V	Kolonin 2009
	piroplasmosis; Nairobi sheep		
	disease; theileriosis		

^a Pathway's role in hazard transport: I: infected host, F: fomite, V: vector transporter.

^b Not all species of all genera feed on cats or dogs.

1

2

3 4

5

A6.3.3.4.2 Release Assessment: Cats and Dogs Pathway

Likelihood of Hazard Association

6 Domesticated dogs and cats can be infected with and serve as reservoirs for rabies (CFSPH 2009m; CDC

7 2010g). Domesticated dogs and cats, among many other mammalian hosts, can harbor screwworms,

8 Echinococcus spp., Leishmania spp., and Trypanosoma spp. parasites (Barr et al. 1991; Bradley et al.

9 2000; Jenkins et al. 2000; USDA-APHIS 2000; Beard et al. 2003a; Dantas-Torres 2007; CFSPH 2009k; OIE

10 2009q, t). Cats and dogs are susceptible to infection with HPAI virus, although the significance of their

11 roles in transmission of the virus has not been elucidated (CFSPH 2010b). Dogs can be infected with

12 African horse sickness and Venezuelan equine encephalomyelitis viruses, and both cats and dogs can be

13 infected with Salmonella Pullorum, but most sources suggest that dogs and cats do not play a significant

role in the maintenance or spread of these hazards (CFSPH 2006a, 2008a, 2009j).

15 African swine fever, classical swine fever, and foot and mouth disease viruses can be mechanically

16 spread by domesticated animals which have been in contact with affected premises (CFSPH 2007e,

17 2009d, 2010a). Theoretically, this would include dogs and cats, though it is difficult to definitively link

18 dogs or cats as a primary source for spread in prior outbreaks.

19 Dogs are common hosts for several tick species that are competent vectors of equine piroplasmosis and

20 heartwater (Estrada-Peña et al. 2004). In a few instances, hazard ticks, specifically Amblyomma spp.,

- 21 have been found on dogs imported to the United States (James and Freier 2004; USDA-APHIS-VS CEAH
- 22 2006). Hazard ticks are infrequently collected from domesticated cat hosts, perhaps because the
- 23 grooming behavior of cats limits tick attachment (Hart 1990).

Traffic Volume 1

- 2 We were unable to find data on the importation to Guam of civilian pets, except for FY 2002 (Table A6-
- 3 12) (GovGuam 2002; Campbell 2010c). The number of cats and dogs imported to Guam annually is low,
- 4 with estimates ranging from 10 to 100 animals a year (Poole 2009). As described elsewhere in this
- 5 document, the military and civilian population on Guam will grow during the military relocation, and
- 6 some people will bring pet cats and dogs with them. A 1985 survey suggests that many pet owners
- 7 choose not to bring their pets with them when transferring to an overseas assignment, after considering
- 8 the time, expense, and animal's physiologic stress associated with shipping and quarantine procedures
- 9 (Anderson 1985). Based upon the anticipated increase in the number of military and civilian families,
- 10 U.S. household pet ownership rates, and the estimate of the rate of pets accompanying transferring
- 11 military personnel, we estimate that at least 500 additional pet cats and dogs will be imported over the
- 12 course of the relocation.
- 13 Due to the increased military presence on Guam, it is likely that the number of military working dogs will
- 14 increase (VETCOM 2009). Estimates are not available, because decisions on redeployment have not yet
- 15 been made, but the number of additional dogs is expected to be small.

16 Traffic Origin

17 The majority of past imports originated from the continental United States and Australia, with a few

18 animals imported from Japan and CNMI (USDA-APHIS-PPQ 1997).

19 Table A6-12: Country of Origin and Total Numbers of Cats and Dogs 20 Imported to Guam, 2002

Country of origin	Cats	Dogs
United States	0	53
Australia	20	54
Japan	4	4
CNMI	0	2
Total	24	113

21

Source: GovGuam 2002; Campbell 2010c

22

23 It is unusual for military personnel to have two consecutive assignments outside of the continental

- 24 United States (VETCOM 2009). Therefore, most of the cats and dogs imported due to the relocation will
- 25 come from the continental United States or Hawai'i. Civilian personnel employed by the military are also
- 26 likely to come mostly from the continental United States or Hawai'i (VETCOM 2009). Guam territorial
- 27 import regulations for cats and dogs, which are discussed below, are likely to dissuade or prevent many
- 28 foreign temporary workers from bringing pets with them to Guam, except workers from regions
- 29 unaffected by rabies, including Japan, Australia, and New Zealand.
- 30 Of the more than one million tourists that visit Guam yearly, 80% come from Japan. Japanese tourists
- 31 average a three night stay on the island, making it unlikely that they will bring any pets with them (Mok

- 1 and Iverson 2000). The time and expense of pet quarantine is likely to deter tourists from most other
- 2 areas from traveling with their pets to Guam.
- 3 The United States is free of most of the livestock and poultry disease agents that can be associated with
- 4 cats and dogs (see Table A6-11), with the exception of *Echinococcus* spp., *Leishmania* spp., and rabies
- 5 (USDA-APHIS 2008b).

6 *Mitigations*

- 7 Under 42 CFR § 71.51, cats and dogs imported to the United States are subject to inspection at ports of
- 8 entry and may be denied entry if they have evidence of an infectious disease that can be transmitted to
- 9 humans. Dogs imported to the United States, with limited exceptions, must be accompanied by a
- 10 certificate for rabies vaccination; imported cats are not required to be vaccinated for rabies. The entry
- of pets from areas affected by screwworms is subject to APHIS regulations (9 CFR § 93.600), requiring a
- 12 health certificate stating that the dog was examined and found to be free of screwworm infestation
- 13 within 5 days of export (USDA 2000; USDA-APHIS 2009c; 9 CFR § 93.600).
- 14 Guam's restrictions on the importation of cats and dogs are even more stringent than federal
- 15 requirements and include additional specific quarantine requirements to protect its rabies-free status.
- 16 Cats and dogs must enter Guam through A.B. Won Pat International Airport or the maritime port of Apra
- 17 Harbor. All cats and dogs must be accompanied by documentation including an entry permit, a health
- 18 certificate signed by a veterinarian no more than 14 days prior to shipment, and a confirmed quarantine
- 19 kennel reservation. They must also have identification, comply with all quarantine procedures, and
- 20 undergo rabies vaccination and testing prior to arrival (9 GARR 1, Division 1, Chapter 1). Dogs must have
- a rabies vaccination certificate dated no less than 30 days and no more than one year prior shipment;
- and a certificate of immunization against distemper, hepatitis, leptospirosis, parainfluenza, parvovirus,
- 23 coronavirus, and bordetella. Cats must have a certificate of immunization for feline distemper, feline
- viral rhinotracheitis, calicivirus, panleukopenia, and chlamydia (9 GARR 1, Division 1, Chapter 1).
- 25 The importation of pets to Guam is regulated by GDOA (5 GCA § 60108). Title 10 Guam Code Annotated
- 26 Chapter 34 Article 3 states that animals imported are to complete a maximum of 120-day confinement
- in a commercial quarantine facility. Animals may undergo 30 days of quarantine if they meet pre- and
- 28 post-arrival requirements, including the administration of two doses of rabies vaccine; the presence of
- 29 an adequate protective antibody titer against rabies based on a fluorescent antibody virus neutralization
- 30 (FAVN) rabies test as tested by the GDOA quarantine program; and a properly implanted identification
- 31 microchip (GCA 2010b). A five-day quarantine program is available for pets if the FAVN test is conducted
- 32 by an eligible laboratory no less than 120 days or more than 12 months prior to arrival on Guam (GDOA
- 2007b). Under certain conditions, pets may qualify for the option of home quarantine (GDOA 2009).
- 34 Animals originating from Japan, Hong Kong, Oceania, and the continental United States (except for
- 35 counties on the Mexican border) can be quarantined on Guam. Animals originating from elsewhere
- 36 must be quarantined in Hawai'i prior to arrival on Guam. Cats and dogs originating from rabies-free

- 1 areas, such as Hawai'i, New Zealand, Australia, and the United Kingdom, will be exempted from
- 2 quarantine if they comply with all other requirements.
- 3 Other import regulations for cats and dogs are included in the Guam Administrative Rules and
- 4 Regulations, Title 9, Division 1, Chapter 1, § 1109. All cats and dogs originating from Africa, Asia, or
- 5 islands of the Pacific Ocean (except Australia, Hawai'i, and New Zealand) must have a certificate from
- 6 the national chief livestock sanitary officer stating that the animals originated in a state, country, or
- 7 other political subdivision officially declared free of surra, African animal trypanosomiasis, and
- 8 leishmaniasis.
- 9 Cats and dogs that do not comply with regulations may be declared ineligible to enter and remain in the
- 10 custody of the carrier at a designated inspection area at the port of entry until the animal is sent back
- 11 (maximum 72 hours) or humanely disposed of. In addition, the carrier is fined between \$500 and \$1,000
- 12 for transporting the animal without an entry permit (GDOA, GCA 2010b).
- 13 The U.S. military has published rules and regulations for the importation of cats and dogs. These
- regulations include the federal and state requirements, and are published in the Quarantine Regulations
- 15 of the Armed Forces (DoD 1992). General requirements for the admission of cats and dogs include
- 16 these: 1) all animals arriving in the United States are subject to inspection by a public health or military
- 17 quarantine officer; 2) animals will require testing and confinement when they do not appear in good
- 18 health or in the event that they have been exposed during shipment to a sick or dead animal suspected
- 19 to have a communicable disease; 3) unsanitary containers of cats and dogs arriving in the United States
- 20 must be cleaned and disinfected before the animal can be admitted; and 4) a valid rabies certificate is
- required for dogs. The military requires dogs to be vaccinated for rabies and inspected at the port in
- accordance with Quarantine Regulations (DoD 1992). In addition, all pets belonging to military personnel
- 23 must meet the requirements for importation to Guam.
- 24 GDOA does not operate a quarantine facility for imported cats and dogs. One private veterinary clinic on
- 25 Guam maintains a quarantine facility. The military has one veterinary clinic and a boarding and
- 26 quarantine facility at Andersen AFB and another veterinary treatment facility at the Navy base (USMA
- 27 2008). The Andersen AFB facility maintains 14 canine and 6 feline quarantine kennels. A new Navy
- facility will be constructed to include space for 10 military working dogs, a veterinary examination area,
- an outdoor dog wash, and 4 quarantine runs (U.S. Navy 2009f). The kennel will be fenced and the
- 30 building and gate will have an intrusion detection system to avoid escape or intrusion of other animals
- 31 into the kennel. The facilities are designed to prevent disease transmission between dogs. Solid waste
- 32 will go to the Navy landfill.
- 33 Since the Vietnam War era, when many military working dogs could not return to the United States after
- 34 deployment due to the threat of introduction of exotic diseases, veterinary care and treatment for
- 35 military working dogs has significantly improved (English 2000). Following the 1990-1991 Persian Gulf
- 36 conflict, the health records of 118 military working dogs were reviewed and none indicated evidence of
- 37 zoonotic disease (Burkman et al. 2001). More recent studies have shown that few military working dogs

- 1 are exposed to infectious diseases and that the major cause of mortality is natural death or euthanasia
- 2 associated with advanced age (Moore et al. 2001; Evans et al. 2007).

3 Summary

- 4 The number of domesticated cats and dogs imported to Guam is likely to increase as result of the
- 5 military relocation. Most of these animals are likely to originate from the continental United States,
- 6 which is free of most of the poultry and livestock disease hazards for which domesticated cats and dogs
- 7 are epidemiologically significant sources. The one important exception is rabies, which is present in the
- 8 continental United States. However, the risk of importation or interstate movement of hazards for which
- 9 domesticated cats and dogs might play a significant role in transporting to Guam is mitigated by U.S.
- 10 military and Guam territorial regulations.

11 Cats and Dogs Pathway Release Assessment

12 The increased risk of release of hazards into the Micronesia Region due to the military relocation 13 through the cats and dogs pathway is negligible.

14 Cats and Dogs Pathway Risk Estimation

- 15 Because the increased risk of release of hazards into the Micronesia Region due to the military
- relocaiton through the cats and dogs pathway is negligible, we conclude that the military relocation-
- associated overall risk for the cats and dogs pathway is negligible.

18 A6.3.3.5 Other Animals

19 In this pathway, we consider the effect of the military relocation on the risk to livestock and poultry 20 health through the movement of terrestrial vertebrates, other than livestock, birds, cats, dogs, and 21 humans, into the Micronesia Region. These animals include non-domesticated mammals, reptiles, and 22 amphibians that might be intended for pets, food, zoological collections, research, or commercial trade. 23 Animals intended for any of these purposes may be moved through legal or illegal means. We do not 24 consider accidental movement of these animals in this analysis, because the risk posed by free-living 25 non-domesticated animals is considered elsewhere in this document. In this section, discussion of risk to 26 human and companion animal health is limited to the livestock and poultry hazards associated with 27 these animals; information on other hazards is addressed elsewhere in this document. 28 With certain exceptions, live non-domesticated animals may legally enter the United States through

- Guam (Jenkins 2007; Jenkins et al. 2007). However, in the USFWS Law Enforcement Management
- 30 Information System (LEMIS) database we found no records of importation of large exotic mammals to
- Guam between 2006 and 2008 (USFWS 2009a). On Guam, animal agriculture is in decline, due in part to
- 32 competition for land use and the relatively high cost of feed, most of which must be imported (Poole
- 33 2009); these conditions probably also limit the potential for game ranching and the establishment or
- expansion of zoological collections. Therefore, we do not expect that the military relocation will alter
- 35 this trend and increase traffic volume in large non-domesticated mammals, such as carnivores or hoofed
- 36 animals.

- 1 On the other hand, the U.S. live animal trade in small mammals, reptiles, and amphibians has grown
- 2 significantly since the 1990s, driven in part by the increasing popularity of exotic pets and demand for
- 3 traditional foods and medicines (Jenkins 2007; TRAFFIC 2008). The United States is the leading import
- 4 market in this global trade, receiving millions of animals each year (Bergman 2009; Pavlin et al. 2009).
- 5 Worldwide, illegal trade in these animals is also substantial and profitable, though challenging to
- 6 quantify (Wyler and Sheikh 2009). The larger human population resulting from the military relocation
- 7 will likely increase demand for exotic pets and for traditional foods and medicines, and therefore,
- 8 increase pathway traffic volume in small mammals and reptiles through either legal or illegal means.

9 A6.3.3.5.1 Hazards Associated with the Other Animals Pathway

- 10 The groups of terrestrial vertebrates considered in this pathway are limited to species common in the
- 11 pet or wildlife trade, which have been associated with pathogen or vector hazards. These are small
- 12 mammals (rodents, lagomorphs, and hedgehogs), and reptiles and amphibians (lizards, snakes, turtles,
- 13 tortoises, frogs, and toads).
- 14 Small mammals, reptiles, and amphibians can transport hazards in three roles: they can be infected
- 15 hosts, they can be contaminated with disease agents and serve as fomites, or they can serve as hosts to

16 tick vectors of disease agents. Table A6-13 lists hazards that are associated with these animals through

17 these three roles, including hazards for which these animals may serve as dead-end hosts or play a

18 minor or theoretical role in transmission.

19Table A6-13: Hazards Associated with the Other Animals Pathway (Small Mammals,20Reptiles, and Amphibians)

Hazard	Disease	Transport role ^a	References
Disease agent			
African swine fever virus	African swine fever	F	CFSPH 2010a
Chrysomya bezziana	Old world screwworm myiasis	1	CFSPH 2007I
Classical swine fever virus	Classical swine fever	F	CFSPH 2009d
Cochliomyia hominivorax	New world screwworm myiasis	1	CFSPH 2007I
Echinococcus granulosus; E. multilocularis	Echinococcosis/hydatidosis	1	OIE 2008e, CFSPH 2009h
Equine encephalomyelitis viruses (Western and Venezuelan)	Equine encephalomyelitis (Western and Venezuelan)	1	CFSPH 2008a, OIE 2009u
Foot and mouth disease virus	Foot and mouth disease	F	Thomson et al. 2003, CFSPH 2007e
HPAIV	HPAI	1	USGS 2010
JEV	Japanese encephalitis	1	CFSPH 2007h
Rabies virus	Rabies	1	OIE 2008o, CFSPH 2009m
Salmonella Pullorum	Pullorum disease	1	CFSPH 2009j
Trypanosoma evansi	Surra	1	CFSPH 2009n
Trypanosoma spp. (African)	Trypanosomiasis (African animal)	1	CFSPH 2009a
Vesicular stomatitis virus	Vesicular stomatitis	Ι	OIE 2009v

Hazard	Disease	Transport role ^a	References
WNV	West Nile fever	1	OIE 2008s, CFSPH 2009q
Vector			
Tick ^b			
Amblyomma spp.	Equine piroplasmosis; heartwater; theileriosis	V	Kolonin 2009
Dermacentor spp.	Equine piroplasmosis	V	Kolonin 2009
Haemaphysalis spp.	Nairobi sheep disease; theileriosis	V	Kolonin 2009
Hyalomma spp.	African horse sickness; equine piroplasmosis; theileriosis	V	Kolonin 2009
Ornithodoros spp.	African swine fever	V	Kahn and Line 2008
Rhipicephalus spp.	African horse sickness; equine piroplasmosis; Nairobi sheep disease; theileriosis	V	Kolonin 2009

^a Pathway's role in hazard transport: I: infected host, F: fomite, V: vector transporter.

^b Not all species of all genera feed on other animals.

1

2

3 4

5

A6.3.3.5.2 Release Assessment: Other Animals Pathway

Likelihood of Hazard Association

6 Small mammals, reptiles, and amphibians can carry a variety of disease agents, either mechanically, as in 7 the case of rodents spreading African swine fever, classical swine fever, or foot and mouth disease virus 8 (CFSPH 2007e, 2009d, 2010a), or as biological hosts. All mammals are susceptible to screwworm 9 infestation and rabies virus infection (CFSPH 2007I, 2009m). Rodents are intermediate hosts of 10 Echinococcus species, and are reservoir hosts of Venezuelan equine encephalomyelitis virus (CFSPH 2008a; OIE 2008e). HPAI virus, Salmonella Pullorum, WNV, and JEV infections occur primarily in avian 11 12 species but can also occur in rodents (CFSPH 2007h; Cardona et al. 2009; CFSPH 2009j, g; USGS 2010). 13 The etiologic agents of surra and African animal trypanosomiasis have a wide host range that includes 14 most domesticated mammals and some wild species, including rodents (CFSPH 2009n, a). Vesicular 15 stomatitis affects primarily livestock, although evidence of infection has been detected in rodents 16 (CFSPH 2008g). Although birds are the main reservoir hosts of Eastern and Western equine 17 encephalomyelitis viruses, other animals including reptiles and amphibians can be infected with these 18 viruses (CFSPH 2008a). JEV infections have also been reported to occur in reptiles and amphibians 19 (CFSPH 2007h). 20 The increased international movement of reptiles for the pet trade has been cited as a high risk pathway

- for introduction of exotic ticks and pathogens to new geographic locations (Burridge and Simmons
- 22 2003). Members of the genera Amblyomma, Dermacentor, Haemaphysalis, Hyalomma, and
- 23 Ornithodoros frequently parasitize reptiles, particularly terrestrial chelonians, snakes, and lizards, in
- tropical regions (Pietzsch et al. 2006). Numerous ticks, primarily exotic species of Amblyomma and
- 25 Hyalomma, have been found on reptiles imported to the United States, sometimes after the animals had

- 1 reached their destinations within the country (Burridge and Simmons 2003; USDA-APHIS-VS CEAH 2006).
- 2 There is evidence that exotic ticks introduced with imported reptiles could be infected with organisms
- pathogenic to domestic livestock populations (Pietzsch et al. 2006). For example, *E. ruminantium*, the
- 4 causative agent of heartwater, was detected in Amblyomma sparsum ticks collected from tortoises
- 5 imported to the United States (Burridge et al. 2000).

6 Traffic Volume and Origin

- 7 The largest group of mammals imported to the United States from 2004 to 2008 was rodents, and the
- 8 number of rodents imported during those years steadily increased from nearly 40,000 animals in 2004
- 9 to more than 240,000 in 2007 alone (USFWS 2009a). These imported rodents, which include popular
- 10 pets such as rats, mice, hamsters, and gerbils, were almost exclusively bred and raised in captivity
- 11 (USDA-APHIS-VS CEAH 2010). Lagomorphs (rabbits and hares) were also among the top four most
- 12 frequently imported groups of animals from 2004 to 2008, although the total number of imported
- 13 lagomorphs declined during that period of time (USFWS 2009a; USDA-APHIS-VS CEAH 2010). Imported
- 14 rabbits and hares, like rodents, were almost exclusively bred and raised in captivity, and were imported
- 15 for commercial purposes or as personal pets.
- 16 The international trade in reptiles and amphibians has grown dramatically in the last decade, and the
- 17 U.S. pet trade is recognized as a major consumer of live reptiles and amphibians (Burridge and Simmons
- 18 2003). LEMIS records show that the United States imported an average of 1.5 million reptiles and
- amphibians in more than 8,000 shipments per year during 2004 to 2008 (USFWS 2009a). In contrast to
- 20 the small mammal trade, most shipments of reptiles and amphibians imported to the United States
- 21 include specimens captured from the wild (USFWS 2009a).
- 22 Data are unavailable to quantify the number of small mammals, reptiles, and amphibians imported to
- 23 Guam or the Micronesia Region, although there is evidence that importation of these animals occurs,
- 24 through both legal and illegal means. Pet stores exist in Guam, CNMI, and FSM, where small mammals,
- reptiles, and amphibians may be purchased (Vice 2010a). Several species of exotic snakes and turtles
- have been discovered in the Micronesia Region in recent years; their presence has been attributed to
- release by visitors on fishing vessels or by citizens returning from foreign travel (Buden et al. 2001, Vice
- 28 2010a).
- As a result of USFWS requirements for most imported wildlife traffic to pass through designated ports
- 30 on the mainland United States or Hawai'i, most small animals, reptiles, and amphibians shipped to
- Guam for the legal pet trade likely originate in or transit through the continental United States or
- Hawai'i (Wyler and Sheikh 2009). LEMIS records show that the Port of Guam received no direct
- shipments of live small mammals, reptiles, or amphibians from non-U.S. sources from 2006 to 2008,
- 34 with the exception of one shipment of turtles originating in Hong Kong, which was refused entry (USFWS
- 2009a). Countries in Africa and southeast Asia represent the top ten most commonly declared countries
- of origin for reptile and amphibian shipments to the United States (USFWS 2009a). Illegal trade in
- 37 wildlife is identified as an economically significant activity in southeast Asia (TRAFFIC 2008).

1 Mitigations

- 2 Importation of wild mammals, reptiles, and amphibians into the United States is regulated by the
- 3 USFWS, whose major concern is compliance with the CITES agreement, which is intended to ensure that
- 4 international trade in animals does not threaten the survival of endangered species. Beyond CITES
- 5 regulations, no governmental agency in the United States has complete jurisdiction or comprehensive
- 6 import regulations for wild mammals, reptiles, or amphibians. According to USFWS regulations,
- 7 importers must declare animal shipments to USFWS inspectors at the port of entry and make the
- 8 animals available for visual inspection prior to removing them from the port. The USFWS reportedly
- 9 inspects approximately 25% of declared wildlife shipments at the U.S. border (Wyler and Sheikh 2009).
- 10 Other federal agencies regulate imports of certain wild animal species through a patchwork of controls.
- 11 Importation of African rodents into the United States is prohibited by Centers for Disease Control and
- 12 Prevention restrictions intended to prevent the spread of monkeypox (CDC 2003). The Department of
- 13 Health and Human Services regulates importation and sale of small freshwater turtles to prevent the
- spread of Salmonella bacteria to humans (21 CFR § 1240.62) (CDC 2007c). Since 1991, federal
- 15 regulations intended to prevent the spread of foot and mouth disease have restricted the importation of
- 16 hedgehogs (all members of the family Erinaceidae) (9 CFR § 93.700-707). Importation of leopard
- 17 tortoises (*Geochelone pardalis*), African spurred tortoises (*Geochelone sulcata*), and Bell's hingeback
- 18 tortoises (*Kinixys belliana*) into the United States is prohibited and interstate movement of these three
- species in restricted to prevent the spread of exotic ticks (9 CFR § 93.701 and 9 CFR § 74.1) (USDA-APHIS
- 20 2001).
- 21 Live animals entering the territory of Guam must be accompanied by an import permit and an official
- 22 health certificate approved by the chief livestock sanitary officer, or a state or federal veterinarian.
- 23 Animals imported to Guam are subject to inspection and quarantine, and any animal found to be
- 24 clinically affected or recently exposed to any infectious, contagious, or communicable disease or
- 25 infested with ectoparasites shall be returned to its point of origin or destroyed (9 GARR 1, Division 1,
- 26 Chapter 1). It is unclear to what extent these regulations are enforced for small mammals, reptiles, or
- amphibians legally imported to Guam for the pet trade.

28 Summary

- 29 The larger human population resulting from the military relocation will likely increase demand for exotic
- 30 pets and for traditional foods and medicines, and therefore, we expect a slight increase in pathway
- 31 traffic volume in small mammals and reptiles.
- 32 Caged, captive-bred small mammals are unlikely to encounter livestock or poultry pathogens or host
- ticks of importance to livestock. Although the role of small mammals in the introduction of hazards
- 34 listed in Table A6-13 to new regions is theoretically possible, we found no documentation of release of
- 35 hazards through importation of captive-bred rodents or lagomorphs. The Centers for Disease Control
- 36 and Prevention ban on importation of African rodents indirectly reduces the risk of introduction of
- 37 livestock diseases endemic in Africa, such African swine fever, foot and mouth disease, and
- 38 trypanosomiasis, through the small mammal pathway.

Appendix A: APHIS Terrestrial Risk Assessments

- 1 The United States is a major importer of reptiles and amphibians, and import records show that many of
- 2 these animals are captured from the wild in African countries. The primary hazards of concern
- 3 associated with reptiles or amphibians are tick vectors of several livestock pathogens, including the
- 4 etiologic agent of heartwater, which is endemic to regions of Africa. Reptiles are frequently parasitized
- 5 by several species of hazard ticks exotic to the Micronesia Region, and current mitigations are not
- 6 sufficient to prevent importation of tick-infested reptiles to the United States (Burridge and Simmons
- 7 2003). Illegal introductions of reptiles into the Micronesia Region have been reported (Buden et al.
- 8 2001; Vice 2010a).

9 Other Animals Pathway Release Assessment

- 10 The increased risk of release of hazards into the Micronesia Region due to the military relocation 11 through intentional movement of reptiles (legal or illegal) is low.
- 12 The increased risk of release of hazards into the Micronesia Region due to the military relocation
- 13 through intentional movement of non-domesticated mammals and amphibians is negligible.

14 A6.3.3.5.3 Exposure Assessment: Other Animals Pathway

15 Biological Factors

- 16 Amblyomma ticks known to be capable of transmitting heartwater are generally hardy, long-lived
- 17 species that attach to their reptile hosts for prolonged periods of time, possibly weeks to months
- 18 (Petney et al. 1987). The etiologic agent of heartwater, *E. ruminantium*, has been shown to persist in
- 19 these ticks for up to 15 months (Ilemobade 1976). These characteristics are favorable for both tick and
- 20 pathogen to survive transit with their imported reptile host to a new environment where susceptible
- 21 hosts may be present.
- 22 Populations of exotic ticks, including heartwater vectors, have become established in Florida, after
- 23 introduction via imported tick-infested reptiles (Burridge et al. 2000). After arrival in Florida, the ticks
- 24 apparently were disseminated from reptile importers to breeders, zoos, wildlife theme parks, pet stores,
- and private hobbyists. Intentional release and subsequent establishment of exotic reptiles in the United
- 26 States has been documented, providing evidence of another plausible route for introduction and
- establishment of exotic tick species (Brown et al. 1995).

28 **Regional Factors**

- 29 There are several examples of exotic ticks successfully invading tropical island ecosystems. Originating in
- 30 Southeast Asia, the cattle fever tick R. (B). microplus has spread throughout the tropics, including islands
- 31 such as Guam, the Mariana Islands, Puerto Rico, and the U.S. Virgin Islands (Jongejan and Uilenberg
- 32 2004). The tropical bont tick Amblyomma variegatum, along with heartwater, has become established in
- 33 several Caribbean islands, presumably following introduction with imported cattle from West Africa in
- the 18th or 19th century (Jongejan and Uilenberg 2004).
- 35 The presence of suitable habitat for tick survival in the Micronesia Region strongly influences the
- 36 likelihood that an introduced exotic tick species will become established and therefore, the likelihood

- 1 that a domesticated animal will be exposed to an exotic tick or tick-borne disease. Two essential factors
- 2 that control habitat suitability for ticks are the presence of hosts and a favorable environment (Keirans
- 3 and Durden 2001).
- Among the most significant tick pests of livestock, ticks of the genera Amblyomma, Hyalomma, and
 Rhipicephalus, in general, are well-adapted to tropical environments (Rajput et al. 2006). More specific
- 6 statements about candidates for establishment in the Micronesia Region, based upon habitat suitability,
- 7 cannot be made with certainty, because there is limited data on tick distributions throughout the
- 8 tropics, and much of the information about tick distributions in the Micronesia Region is anecdotal or
- 9 outdated.
- 10 Maintenance of water balance is essential to tick survival. In tropical environments, ticks seek sheltered,
- 11 humid microenvironments, generally woodlands and grasslands, to avoid desiccation (Sonenshine and
- 12 Mather 1994). Human alteration of natural communities and ecological changes at a local level are
- 13 factors that contribute to movement or emergence of tick populations and tick-borne disease (Korch Jr.
- 14 1994). When human pressures on the local environment are relaxed to allow lush growth of vegetation,
- 15 such as through reforestation or allowing cultivated fields to lie fallow, expansions of tick populations
- 16 have occurred (Sonenshine and Mather 1994). Conversely, habitat modification by destroying
- 17 vegetation through mowing or burning is a proven method of reducing tick populations (Piesman and
- 18 Gray 1994).
- 19 The military relocation in Guam is likely to reduce favorable tick habitat by altering vegetation on the
- 20 island. Construction activities associated with the military relocation are expected to result in loss of
- 21 woodlands and grasslands in Guam. For example, in Guam, construction could result in clearing of more
- than 600 hectares of limestone forest, approximately 3.5% of existing limestone forest (U.S. Navy 2009f,
- i). Estimates of potential impact also include clearing of almost 200 hectares of scrub, shrub, and
- tangantangan forest; and approximately 8 hectares of savanna (U.S. Navy 2009i).
- 25 A tick requires a suitable host as a blood source which is needed for development and reproduction.
- 26 Host availability may be more important than climate in determining tick abundance (Estrada-Peña
- 27 2008, Randolph 2008). Introduced predators and land use changes in Guam limit the populations of
- 28 small mammals, birds, and large hoofed mammals, three important groups of vertebrate hosts for ticks.
- 29 Due to the presence of BTS, there are areas in Guam that lack all native vertebrates except for a few
- 30 species of small lizards (Rodda and Savidge 2007). Most species of birds have been extirpated from
- Guam as a result of BTS predation, and small mammals are less numerous than before the arrival of the
- 32 snake (Rodda and Savidge 2007). The USDA Census of Agriculture documents the decline of livestock
- farming in Guam; both the number of farms and the numbers of cattle, carabaos (*Bubalus bubalis*),
- 34 goats, and swine have decreased in Guam over the past decade (USDA-NASS 2009a).
- 35 Although Guam's populations of farmed hoofed mammals are in decline, wild hoofed mammals are
- 36 thriving and serve as hosts for introduced ticks. Feral populations of carabaos, Philippine deer (*Cervus*
- 37 *mariannus*), and swine are present and increasing in Guam (Specht 2003; Wiles 2005). In Guam,

- 1 carabaos and deer are frequently infested by R. (B.) microplus ticks (Kohls 1953). Bovids and cervids, in
- 2 general, are preferred as hosts for numerous species of ticks (Kolonin 2009).
- 3 Because Guam serves as a distribution point for the rest of the Micronesia Region, exotic ticks
- 4 introduced to Guam could be disseminated elsewhere in the Region. The distribution of suitable
- 5 vertebrate hosts for ticks, particularly birds and small mammals, differs on other islands of the
- 6 Micronesia Region from that in Guam, and other islands may provide more suitable habitat for
- 7 introduced ticks than Guam.

- 9 Given the opportunity through introduction, exotic tick species currently existing in tropical areas may
- 10 extend their distributions to the Micronesia Region. In Guam, availability of vertebrate hosts and
- 11 suitable microclimate environments are limiting factors to the likelihood of establishment of exotic tick
- 12 species. The low density of some groups of vertebrate hosts for ticks may reduce the likelihood that
- 13 some exotic tick species, if introduced, will find suitable hosts and establish a population in Guam. The
- 14 military relocation is predicted to result in development in some woodlands and grasslands in Guam,
- 15 and therefore, remove some habitat suitable for ticks and their vertebrate hosts. There is no indication
- 16 that the military relocation will create a more favorable environment for tick establishment, and
- 17 therefore, the military relocation is unlikely to increase the risk of exposure of domesticated animals to
- 18 exotic ticks or tick-borne disease.
- 19

Other Animals Pathway Exposure Assessment

The risk of exposure of livestock or poultry to hazards released into the Micronesia Region through theintentional movement of reptiles is low.

22 A6.3.3.5.4 Consequence Assessment: Other Animals Pathway

The two potential adverse events caused by the introduction of tick-infested reptiles are introduction of an exotic tick-borne disease carried by an exotic tick, or establishment of an exotic tick species that serves as a more effective vector of endemic disease, or causes more severe physical damage to hosts than endemic ticks. *Ehrlichia ruminantium*, the etiologic agent of heartwater, a tick-borne disease of ruminants, is a hazard of high consequence associated with imported reptiles; therefore, this agent is the focus of the consequence assessment for this pathway.

29 Biological Consequences

- 30 Mortality due to infection with *E. ruminantium* in naive populations of ruminants may be high; mortality
- rates of 40, 60, and 90% have been observed in calves, adult cattle, and goats, respectively (Kasari et al.
- 32 2010). *Ehrlichia ruminantium* is not thought to be zoonotic (CFSPH 2007g). Heartwater is readily
- introduced into new regions in infected animals or ticks, and therefore, the presence of heartwater in
- 34 Guam would increase the risk of introducing this disease into the rest of the Micronesia Region, Hawai'i,
- or the continental United States (CFSPH 2007g). If heartwater is introduced into the continental United
- 36 States, critical factors of tick vectors, suitable environment, and susceptible hosts are present to support
- 37 establishment of the disease (Kasari et al. 2010).

- 1 The direct effects of tick infestation of livestock, such as dermatitis, anemia, and loss of condition, due
- 2 to new tick/host interactions, are difficult to predict. Parasitism of cattle by the heartwater vector
- 3 *Amblyomma variegatum* is associated with bovine dermatophilosis, a severe skin disease with
- 4 significant impact on tropical animal health and production (Morrow et al. 1996).

5 Environmental Consequences

- 6 Chemical control using acaricides continues to be the primary means of tick control and eradication
- 7 (Kunz and Kemp 1994). Intensive use of these products on livestock has led to resistance in ticks to
- 8 several classes of pesticides. Environmental concerns, particularly the persistence of pesticide residues
- 9 in the environment and their effects on non-target species, have been raised regarding the use of
- 10 pesticides on livestock. The environmental costs of area-wide or large-scale host applications of
- 11 acaricides may be unacceptable (Kunz and Kemp 1994).
- 12 Fatal heartwater infections have been reported in water buffalo and several species of deer and
- 13 antelope (Peter et al. 2002). Presumably, Philippine deer and feral carabaos on Guam would be
- susceptible to infection, suffer high mortality, and serve as reservoirs, but confirmation is lacking.

15 Economic Consequences

- 16 Historically, the United States has responded to the establishment of exotic tick species by mounting
- 17 eradication campaigns. These programs are expensive and require long-standing efforts, exemplified by
- 18 ongoing attempts to eradicate Amblyomma variegatum from the Caribbean. To date, control efforts
- 19 have reduced the numbers of ticks on some islands and eradicated them from others, but complete
- 20 eradication throughout the Caribbean remains elusive (CFSPH 2007g). Creating and executing a
- 21 successful tick eradication program in the present era is a difficult, if not impossible, task due to several
- 22 challenges: acaricide resistance, the abundance of white-tailed deer and other wildlife hosts, restrictions
- 23 on the use of pesticides, cost, and public attitudes (George et al. 2002).
- 24 Heartwater is a serious constraint to livestock production in areas of the world where it is endemic
- 25 (CFSPH 2007g). The greatest direct economic losses due to heartwater in endemic areas are attributable
- to tick control costs, milk revenue loss, and livestock treatment costs (Mukhebi et al. 1999). In 1993,
- 27 USDA estimated that, if heartwater became established in the United States, the value of potential
- 28 livestock losses could total \$494 million over five years (USDA-APHIS 1993). In addition to direct losses,
- 29 introduction of heartwater into the continental United States would likely result in severe indirect
- 30 economic effects due to trade restrictions. In the event of a heartwater disease outbreak on U.S. island
- 31 territories, such as Guam or CNMI, countries would likely use a regionalization approach, imposing
- 32 restrictions on ruminants from the affected area only. The effect of regionalization would most likely
- reduce the trade consequences at the national level. The local effect of trade restrictions for live
- ruminants is not likely to be significant to Guam or the rest of the Micronesia Region, where no
- 35 commercial ruminant export trade occurs.

- 2 Importation of reptiles is a recognized pathway for introduction and establishment of exotic ticks and
- 3 exotic tick-borne diseases of livestock, such as heartwater. Establishment of exotic tick species or
- 4 introduction of heartwater in Guam, the rest of the Micronesia Region, or the rest of the United States
- 5 poses a significant threat in terms of biological, environmental, and economic consequences.

6 Other Animals Pathway Consequence Assessment

- 7 The significance of the consequences to Guam of livestock or poultry exposure to hazards released into
- 8 the Micronesia Region through intentional movement of reptiles is very low.
- 9 The significance of the consequences to the rest of the Micronesia Region of livestock or poultry
- exposure to hazards released into the Micronesia Region through intentional movement of reptiles isvery low.
- 12 The significance of the consequences to the rest of the United States of livestock or poultry exposure to
- 13 hazards released into the Micronesia Region through the intentional movement of reptiles is medium.

14 Other Animals Pathway Risk Estimation

- 15 Because the increased risk of release of hazards into the Micronesia Region due to the military
- 16 relocation through the intentional movement of reptiles is low, the risk of exposure of livestock and
- 17 poultry is low, and the significance of consequences of livestock and poultry exposure to Guam, the rest
- 18 of the Micronesia Region, and the rest of the United States is low, we conclude that the military
- 19 relocation-associated overall risk from reptiles is low.

20 A6.3.3.6 Humans

- 21 In this pathway, we consider the effect of the military relocation on risk to livestock and poultry health
- through the movement of people into the Micronesia Region. The number of people travelling into the
- 23 Region will increase as a result of the military relocation. Discussion of risk to human health is limited to
- the livestock and poultry hazards associated with people.
- In this section, we do not cover objects potentially carried by humans, such an animal products or
 smuggled live birds. Those are covered in the animal products and poultry pathways, respectively.

27 A6.3.3.6.1 Hazards Associated with the Humans Pathway

- People can transport hazards in three roles: they can be infected hosts, they can be contaminated with disease agents and serve as fomites, or they can serve as hosts to tick vectors of disease agents. Baggage or other personal belongings accompanying travelers can be contaminated with disease agents or transport tick vectors. Animal products can also be carried in baggage or personal belongings; this possibility is covered in the animal products pathway. Table A6-14 lists hazards that are associated with people or their accompanying baggage through the roles associated with humans, including hazards for
- 34 which humans may serve as dead-end hosts or play a minor or theoretical role in transmission.

Hazard	Disease	Transport role ^a	References
Disease agent			
African swine fever virus	African swine fever	F	CFSPH 2010a
Bacillus anthracis	Anthrax	1	CFSPH 2007a
Brucella abortus	Brucellosis (Brucella abortus)	1	CFSPH 2009b, OIE 2009a
Burkholderia mallei	Glanders	1	CFSPH 2007f
Campylobacter fetus venerealis; C.	Bovine genital	1	OIE 2008b
fetus fetus	campylobacteriosis		
Chlamydophila abortus	Enzootic abortion of ewes (ovine chlamydiosis)	1	OIE 2008f
Chrysomya bezziana	Old world screwworm myiasis	I	CFSPH 2007I, OIE 2009q
Classical swine fever virus	Classical swine fever	F	CFSPH 2009d, OIE 2009h
Cochliomyia hominivorax	New world screwworm myiasis	I	CFSPH 2007l, OIE 2009q
Equine encephalomyelitis viruses (Eastern, Western, and Venezuelan)	Equine encephalomyelitis (Eastern, Western, and Venezuelan)	I	CFSPH 2008a
Exotic NDV	Exotic Newcastle disease	I, F	CFSPH 2008d
Foot and mouth disease virus	Foot and mouth disease	F	CFSPH 2007e, 2008
HPAIV	HPAI	I, F	CFSPH 2010b
JEV	Japanese encephalitis	1	OIE 2010d
Leishmania spp.	Leishmaniasis	1	CFSPH 2009k
Mycobacterium bovis	Bovine tuberculosis	1	CFSPH 2009c, OIE 2009b
Nipah virus	Nipah virus encephalitis	1	CFSPH 2007j, WHO 2009e
Rabies virus	Rabies	1	OIE 2008o
Rift Valley fever virus	Rift Valley fever	I	OIE 2009p, WHO 2010i
Salmonella Gallinarum	Fowl typhoid	F	Shivaprasad 2003
Salmonella Pullorum	Pullorum disease	F	Shivaprasad 2003
Trypanosoma spp. (African)	Trypanosomiasis (African animal)	1	OIE 2008r
Vesicular stomatitis virus	Vesicular stomatitis	1	OIE 2009v
WNV	West Nile fever	1	OIE 2008s
Vector			
Tick ^b			
Amblyomma spp.	Equine piroplasmosis; heartwater; Nairobi sheep disease; theileriosis	V	Kolonin 2009
Dermacentor spp.	Equine piroplasmosis	V	Kolonin 2009
Haemaphysalis spp.	Nairobi sheep disease; theileriosis	V	Kolonin 2009
Hyalomma spp.	African horse sickness; equine piroplasmosis; theileriosis	V	Kolonin 2009
Rhipicephalus spp.	African horse sickness; equine piroplasmosis; Nairobi sheep disease; theileriosis	V	Kolonin 2009

Table A6-14: Hazards Associated with the Humans Pathway

2 3

4

1

Pathway's role in hazard transport: I: infected host, F: fomite, V: vector transporter.

Not all species of all genera feed on humans.

1 A6.3.3.6.2 Release Assessment: Humans Pathway

2 Likelihood of Hazard Association

- 3 Infected humans can serve as reservoirs for transmission of Leishmania parasites to other mammals.
- 4 Worldwide, the incidence of human leishmaniasis is widespread and increasing, with 1 to 2 million
- 5 estimated new cases each year according to the WHO. Spread of leishmaniasis is facilitated by
- 6 international travel, and cases have been identified among military personnel after their return to the
- 7 United States from deployment to the Middle East (Aronson et al. 2006).
- 8 Infected humans can potentially serve as sources of transmission of *Bacillus anthracis* (CFSPH 2007a),
- 9 Brucella abortus (CFSPH 2007d), Burkholderia mallei (CFSPH 2007f), Mycobacterium bovis (CFSPH
- 10 2009c), or Nipah (CFSPH 2007j), rabies (CFSPH 2009m), Rift Valley fever (CFSPH 2007k), Venezuelan
- equine encephalomyelitis (CFSPH 2008a), and vesicular stomatitis viruses (CFSPH 2008g), though the
- 12 role of humans in transmission of these disease agents is either theoretical or rarely reported. Other
- 13 hosts are epidemiologically more important than humans for harboring Campylobacter fetus bacteria
- 14 and screwworms (CFSPH 2009o). Human infection with trypanosomes that cause African animal

15 trypanosomiasis is very rare (OIE 2008r). Humans are generally thought to be dead-end hosts for

16 Echinococcus parasites and Eastern and Western equine encephalomyelitis, Japanese encephalitis, and

- 17 WNV (CFSPH 2007h, 2008a, 2009h).
- 18 Human infection with END or HPAI viruses can occur, but people play a more important role as fomites,
- 19 particularly by carrying the disease agents on contaminated clothing, than as infected hosts. African
- 20 swine fever, classical swine fever, and foot and mouth disease viruses and Salmonella bacteria can be
- 21 mechanically spread by people, clothing, or other personal belongings, which have been in contact with
- affected premises (Sellers 1971; Pharo 2001; Sanchez et al. 2002; CFSPH 2009d, 2010a).
- Ticks, including heartwater vectors *Amblyomma variegatum* and *A. hebraeum*, have been intercepted
 from international travelers and their baggage arriving in the United States (Burridge et al. 2002; USDA-
- 25 APHIS 2009a).

26 Traffic Volume and Origin

27 Population summary information for the Micronesia Region can be found elsewhere in this document,

including expected increases in population from off-island individuals. Details concerning traffic volume

and origin information in this section may be found elsewhere in this document unless specifically

- 30 referenced below.
- 31 Significant increases in traffic will occur for military personnel and their dependents, who will be
- 32 assigned a tour of duty on Guam, either directly from other areas of the United States, or by way of the
- 33 United States for those being reassigned from current overseas locations. Hence, the impact to Guam
- 34 from additional military personnel and dependents will be from exposures common to the entire United
- 35 States which is free of foot and mouth disease, African swine fever, classical swine fever, END,
- 36 screwworms, Venezuelan equine encephalomyelitis, and HPAI.

- 1 The construction process will bring significant foreign labor forces to Guam. Foreign temporary workers
- 2 will include mainly small numbers of H1 professional and larger numbers of H2-B non-agricultural
- 3 workers. Direct impacts will be from a temporal influx of as many as 23,000 foreign, non-immigrant
- 4 temporary workers to support the relocation. We are assuming that the majority will be coming from
- 5 the Philippines, based on past worker recruitment patterns for Guam. In the past, the military has
- 6 preferred to hire Filipino workers because they are conversant in English. Smaller numbers of
- 7 managerial (H1) positions will be expected to come from Japan and Korea, in addition to the continental
- 8 United States or Hawai'i.
- 9 In-migrant workers are those who enter Guam from the Freely Associated States, including FSM, Palau,
- 10 and RMI, and thus share similar work status to Guam residents and are considered distinct from foreign
- 11 workers. They would be expected to marginally increase in numbers; however, their impact would be
- 12 minimal since they share common exposures in the Micronesia Region to those presently on Guam.
- 13 In terms of temporary visitors, Guam accommodates over one million tourists every year, primarily from
- 14 Japan, Korea, Taiwan, Hong Kong, and the Philippines, but also from the rest of the United States.

15 However, we have no reason to expect a significant increase in temporary visitors, specifically related to

- 16 the relocation.
- 17 The majority of tourism originates from Asia and the rest of the United States. Travel between Guam
- 18 and areas known to pose a risk for disease-carrying ticks in baggage or attached to returning travelers,
- 19 including Africa and the Caribbean, is not common. This is not expected to change with the military
- 20 relocation.
- Guam has been subject to waves of illegal immigration in past decades, primarily from Asia. However,
- intense efforts on the part of the Immigration and Naturalization Service to crack down on those
- attempting to enter the United States through Guam or CNMI were effective in reversing this trend and
- there is no reason to believe illegal trafficking of humans will increase with the military relocation
- 25 (1999).

26 Mitigations

- 27 All international flights are channeled to the international airport on Guam. GCQA has customs
- 28 jurisdiction, and passengers from flight arrivals go through GCQA inspections.
- All flights from Guam to the mainland United States go through Hawai'i where all passengers and cargo
- 30 are treated as foreign arrivals by Honolulu PPQ inspectors. In Hawai'i, all passengers, officers, and crew
- 31 members arriving by commercial aircraft or vessel and carrying plants, animals, microbial cultures, or
- 32 soil must complete the mandatory agricultural declaration form and submit the imported items for
- 33 inspection.
- 34 Currently U.S. CBP declaration forms for arriving international passengers collect information that
- 35 enables customs officials to identify those travelers who have been in recent contact with livestock or
- 36 poultry and to require disinfection of shoes and clothing or other steps as necessary to prevent disease

- 1 spread. The effectiveness of this measure will depend on awareness of the animal disease outbreak
- 2 status in countries of origin or embarkation and the ability of GCQA staff to rapidly adapt procedures
- 3 accordingly.

- 5 Traffic volume for temporary visitors is unlikely to increase as a result of the military relocation. Nor do
- 6 we expect a change in travel patterns to areas that would increase risk for hazard introduction from
- 7 returning travelers or their baggage.
- 8 Military personnel and dependents will arrive directly from other parts of the United States, or after
- 9 having spent time in the rest of the United States following previous overseas deployment (Jimenez et
- al. 2009). We assume that the time spent in other areas of the United States between deployments
- 11 would be sufficient to allow for the development of symptoms from most infections acquired while
- 12 overseas and thus allow for diagnosis and treatment. Thus, the risks that they will bring to Guam will
- 13 largely reflect those present in the rest of the United States and are considered to be negligible.
- 14 We expect a significant increase in temporary workers, with the majority expected to come from the
- 15 Philippines. A number of livestock diseases of concern are present in this area. However, the likelihood
- 16 of introduction via humans as fomites is mitigated by the inspection processes in place.
- 17 Current customs procedures allow for identification of international passengers that report recent
- 18 contact with livestock or poultry or presence on farms. If, as we believe, procedures are in place to
- 19 identify passengers arriving from areas with ongoing outbreaks of foot and mouth disease, END, HPAI,
- 20 and similar hazards, and exposure to farms, the risk will be negligible.

21 Humans Pathway Release Assessment

- 22 The increased risk of release of hazards into the Micronesia Region due to the military relocation
- through the legal movement of people is negligible.
- The increased risk of release of hazards into the Micronesia Region due to the military relocation through the illegal movement of people is negligible.

26 Humans Pathway Risk Estimation

- 27 Because the increased risk of release of hazards into the Micronesia Region due to the military
- 28 relocation through the movement of people is negligible, we conclude that the military relocation-
- associated overall risk for the human pathway is negligible.

30 A6.3.3.7 Animal Products

- In this pathway, we consider the effect of the military relocation on the risk to livestock and poultry
- health through the movement of animal products into the Micronesia Region. For the purpose of this
- analysis, animal products are defined as products of animal origin, including meat and meat products,
- 34 milk and milk products, blood and blood products, skins, feathers, wool and hair, and animal feed

1 containing products of animal origin. Animal products may be moved through legal or illegal means. The

2 volume of animal products moving into the Region will increase as a result of the military relocation, due

3 to increased numbers of people travelling into Guam and demands for animal products by a larger

4 population.

5 A6.3.3.7.1 Hazards Associated with the Animal Products Pathway

6 Animal products can transport hazards as fomites. Table A6-15 lists hazards that can be associated with

7 animal products, including hazards for which animal products may serve as only a minor or theoretical

- 8 source.
- 9

Table A6-15: Hazards Associated with the Animal Products Pathway

Hazard	Disease	Transport role ^a	References
Disease agent			
African horse sickness virus	African horse sickness	F	(CFSPH 2006a, OIE 2009f)
African swine fever virus	African swine fever	F	(OIE 2009g, CFSPH 2010a)
Babesia caballi and Theileria equi	Equine piroplasmosis	F	(CFSPH 2008b)
Bacillus anthracis	Anthrax	F	(CFSPH 2007a)
Bovine spongiform encephalopathy agent	Bovine spongiform encephalopathy	F	(CFSPH 2007c)
Brucella abortus	Brucellosis (Brucella abortus)	F	(CFSPH 2009b)
Capripoxvirus	Lumpy skin disease	F	(OIE 2009o)
Classical swine fever virus	Classical swine fever	F	(CFSPH 2009d, OIE 2009h)
Duck hepatitis virus types I, II, and III	Duck virus hepatitis	F	(Kahn and Line 2008)
Echinococcus granulosus; E. multilocularis	Echinococcosis/hydatidosis	F	(CFSPH 2009h)
Equine encephalomyelitis virus (Eastern)	Equine encephalomyelitis (Eastern)	F	(CFSPH 2008a)
Exotic DV	Exotic Newcastle disease	F	(CFSPH 2008d)
Foot and mouth disease virus	Foot and mouth disease	F	(CFSPH 2007e, OIE 2009j)
HPAIV	НРАІ	F	(OIE 2009m, CFSPH 2010b)
Maedi-visna virus	Maedi-visna	F	(CFSPH 2007i)
Mycoplasma agalactiae; Mycoplasma spp.	Contagious agalactia	F	(CFSPH 2009e)
Mycobacterium bovis	Bovine tuberculosis	F	(CFSPH 2009c)
Nairobi sheep disease virus	Nairobi sheep disease	F	(CFSPH 2009I)
Porcine reproductive and respiratory syndrome virus	Porcine reproductive and respiratory syndrome	F	(FAO 2007b)
Rabies virus	Rabies	F	(CFSPH 2009m)
Rift Valley fever virus	Rift Valley fever	F	(CFSPH 2007k)
Rinderpest virus	Rinderpest	F	(CFSPH 2008e)
Salmonella Abortusovis	Paratyphoid abortion	F	(CFSPH 2005b)
Salmonella Gallinarum	Fowl typhoid	F	(CFSPH 2009j)
Salmonella Pullorum	Pullorum disease	F	(CFSPH 2009j)
Scrapie agent	Scrapie	F	(OIE 2009e)
Sheep and goat pox viruses	Sheep and goat pox	F	(CFSPH 2008f)
Swine vesicular disease virus	Swine vesicular disease	F	(CFSPH 2007m, OIE 2009r)

Hazard	Disease	Transport role ^a	References
Theileria spp.	Theileriosis	F	(OIE 2009s)
Transmissible gastroenteritis virus	Transmissible gastroenteritis	F	(Cook et al. 1991)
Trypanosoma evansi	Surra	F	(CFSPH 2009n)
Trypanosoma spp. (African)	Trypanosomiasis (African animal)	F	(OIE 2008r)
WNV	West Nile fever	F	(CFSPH 2009q)
Vector			
Ticks ^b		V	

1 2 3 ^a Pathway's role in hazard transport: I: infected host, F: fomite, V: vector transporter.

^b See Table A6-6. Not all species of all genera are associated with animal products.

4 A6.3.3.7.2 Release Assessment: Animal Products Pathway

5 Likelihood of Hazard Association

6 A variety of animal products, including milk, eggs, meat, blood, and other tissues, can serve as disease

7 agent sources. The disease agents listed in Table A6-15 have been detected in animal products, and

8 could at least theoretically be transported to the Micronesia Region in animal products. Such products

9 can enter the Micronesia Region in cargo, mail, or passenger baggage.

10 However, many of these disease agents are spread to susceptible species primarily through routes other

11 than direct exposure to contaminated animal products. For example, African horse sickness virus,

12 Capripoxvirus, Eastern equine encephalomyelitis virus, Nairobi sheep disease virus, Rift valley fever

13 virus, WNV, and the etiologic agents of equine piroplasmosis, surra, African animal trypanosomiasis, and

14 theileriosis are spread primarily by vectors (CFSPH 2006a, 2007k, 2008a, b, OIE 2008r, CFSPH 2009l, q, n,

15 OIE 2009f, o, s). Other disease agents are spread primarily through close contact with infected animals;

16 these agents include Brucella abortus, duck hepatitis virus, END virus, HPAI virus, sheep and goat pox

17 viruses, rinderpest virus, porcine reproductive and respiratory syndrome (PRRS) virus, and Salmonella

Abortusovis, Gallinarum, and Pullorum (CFSPH 2005b, 2008d, f, e; Kahn and Line 2008; CFSPH 2009b, j,

19 OIE 2009m; CFSPH 2010b). Rabies is usually transmitted in saliva through bites from an infected animal

20 (CFSPH 2009m).

21 Bacillus anthracis transmission in animals occurs by ingestion or inhalation of spores; in humans, spread

22 is primarily through cutaneous contact, such as with contaminated hides or skins, or through ingestion

of contaminated meat (CFSPH 2007a). *Mycobacterium bovis* is transmitted through ingestion or

24 inhalation, or through breaks in the skin (CFSPH 2009c). The most common route of human infection

with *M. bovis* is through aerosol inhalation, or ingestion of contaminated dairy products (CFSPH 2009c).

26 Contaminated milk or colostrum is a primary source of transmission of Maedi-visna virus and the

27 *Mycoplasma* spp. that cause contagious agalactia (CFSPH 2007i, 2009e).

28 Echinococcus granulosus and E. multilocularis are spread primarily through ingestion of contaminated

29 tissues. The bovine spongiform encephalopathy agent is spread primarily through ingestion of

30 contaminated tissues, or feed that contains ruminant-derived protein (Sejvar et al. 2008). The scrapie

1 agent is transmitted through ingestion of contaminated blood, tissues, or secretions including milk

- 2 (Sejvar et al. 2008, OIE 2009e).
- African swine fever, classical swine fever, foot and mouth disease, and swine vesicular disease viruses
 are readily spread to swine through ingestion of contaminated meat, typically through garbage feeding
- 5 (OIE 2009g, h, j, r). foot and mouth disease virus can also be spread through ingestion of contaminated
- 6 milk (OIE 2009j).
- 7 The duration that disease agents remain viable in animal products varies by agent and environmental
- 8 conditions. For example, African swine fever virus can remain viable in blood at 4°C for 18 months, in
- 9 meat at 4°C for 5 months, in salted dried ham for more than 4 months, and in frozen carcasses for years
- 10 (CFSPH 2010a). Similarly, classical swine fever virus can remain infectious for three months in
- 11 refrigerated meat, more than 4 years in frozen meat, and more than 6 months in cured and smoked
- 12 meats (CFSPH 2009d). Foot and mouth disease virus is inactivated in animal muscle as pH decreases to
- 13 less than 6.5 after death, but can survive in chilled lymph nodes and bone marrow (CFSPH 2007e). Foot
- and mouth disease virus in milk can be inactivated by heating at 100°C for more than 20 minutes, but is
- 15 not inactivated by low-temperature pasteurization (72°C for 15 seconds) (CFSPH 2007e). Swine vesicular
- 16 disease virus can remain viable in ham for 6 months, dried sausage for more than 1 year, and processed
- 17 intestinal casings for more than 2 years (OIE 2009r). Bacillus anthracis spores can remain viable for
- 18 decades on processed animal products such as dried hides or wool, and for 10 years in milk (CFSPH
- 19 2007a).
- 20 Imported meat has been confirmed or strongly implicated as a disease agent source. For example,
- classical swine fever virus was detected in frozen meat imported into Switzerland from China in 1993
- 22 and from Romania in 1994 (Krassnig et al. 1995). Imported meat was identified as the most likely disease
- agent source in a foot and mouth disease outbreak in the United Kingdom in 2001 and classical swine
- fever outbreaks in Germany and Switzerland in the 1990s (Hofmann and Bossy 1998; Fritzemeier et al.
- 25 2000; DEFRA 2002). Imported unpasteurized cheese has been identified as a source of *Mycobacterium*
- 26 *bovis* in the United States (Winters et al. 2005; Harris et al. 2007; Kinde et al. 2007).
- 27 Hides, skins, hair, or wool are animal products that are plausible as transport vehicles for ticks. Ticks
- reside on the hide or skin of living animals; however, the host becomes unattractive once the animal is
- 29 slaughtered and the tick is no longer able to ingest blood. There is evidence that some partially fed
- ixodid ticks will detach from a recently slaughtered animal to seek a living host (Ergönül 2007). The
- 31 USDA national tick survey and PPQ pest interception databases include records of nearly 100
- 32 interceptions of vector ticks on hides, skins, hair, or wool (James and Freier 2004; USDA-APHIS-VS CEAH
- 33 2006; USDA-APHIS-PPQ 2010a). The tick collection reports do not indicate whether the ticks were alive
- 34 or dead at the time of collection, or whether the hides were raw or processed. Exotic ticks of the genera
- 35 Rhipicephalus and Hyalomma were the ticks identified most commonly in association with hides and
- 36 skins.
- 37 Illegal imports, by their nature, are difficult to describe and quantify. However, immigrant workers have
- 38 been reported to carry prohibited animal products in their accompanying baggage. For example,

- 1 immigrant construction workers have reportedly carried eggs and animal products for medicinal
- 2 purposes (Sgambelluri et al. 2009). Studies conducted in Taiwan and the United Kingdom agreed that a
- 3 large percentage of illegally introduced meat and meat products were introduced by passengers coming
- 4 from Asian countries (Shih et al. 2005; Hartnett et al. 2007). We have no data on the amount of animal
- 5 products seized at the A.B. Won Pat International Airport. However, during our site visit, agents from
- 6 GCQA seized products containing meat, animal feed of foreign origin, and smuggled live animals during
- 7 inspections conducted at the airport. Passenger baggage inspections are targeted toward flights deemed
- 8 high risk, such as those from the Philippines (Jimenez et al. 2009). In our visit to A.B. Won Pat
- 9 International Airport, the level of staffing was adequate to handle the number of inspections conducted
- 10 given the volume of passenger traffic and passenger baggage inspections were supported with dog
- 11 teams. However, infrastructure needed for operational support was lacking. For example, none of the
- 12 four x-ray machines were operational, and not all passenger baggage could be screened. Since current
- 13 staffing levels are operating at maximum capacity for conducting inspections, additional passenger
- 14 traffic associated with the relocation will require additional resources.

15 Animal products are likely more frequently smuggled in passenger baggage than via maritime cargo 16 routes. In cargo routes, prohibited agricultural products are commonly smuggled by misidentification of 17 contraband on manifests, such as relabeling of prohibited items as permitted goods (Wyler and Sheikh 18 2009). Increases in cargo and passenger traffic volume and potential changes in the location of trading 19 partners related to the relocation may contribute to an increase in the rate of prohibited animal 20 products entering Guam. The risk associated with food is mainly limited to demand for specialty foods 21 since the major exporters of these products to the Micronesia Region are from countries free of major 22 livestock diseases of importance, such as the United States, Australia, and New Zealand as detailed 23 elsewhere in this document. In addition, there have been reports of animal products such as pet food 24 from prohibited sources being found in local stores on Guam (Jimenez et al. 2009). These products are 25 generally less expensive than similar products from the United States, Australia, or New Zealand, which 26 might contribute to their appeal, especially for lower paid military personnel or their dependents 27 (Jimenez et al. 2009).

- 28 Because the United States is free of many diseases of concern, such as foot and mouth disease and
- 29 classical swine fever, domestic mail does not pose a risk for introduction of these agents; however, mail
- 30 from foreign locations may pose such a risk. All mail originating in the United States and most
- 31 international packages destined for the Micronesia Region are processed in Honolulu, Hawai'i, before
- 32 being sent to Guam. However, it is unclear to what degree foreign mail destined for Guam is inspected
- 33 in Honolulu. While Guam postal officials seem to rely on Hawai'i Department of Agriculture inspectors to
- inspect this mail (Ericksen 2010; Shimizu 2010a), postal officials in Hawai'i seem to believe that GCQA is
- 35 carrying out these inspections (Gonzalez 2010). During the first site visit, we were advised that all
- 36 foreign mail that had passed through the Hawai'i facility was considered domestic mail, and was not
- 37 inspected in Guam. Furthermore, because it was domestic mail, GCQA inspectors could not open any
- first class mail, even if it obviously contained agricultural products. Postal Service employees may notify
- 39 GCQA when they suspect non-first class mail to contain illegal plants or animals, and GCQA may obtain a
- 40 search warrant (Jimenez et al. 2009).

- 1 Evidence of smuggling activities via domestic mail comes from pilot studies conducted by USDA showing
- 2 that a large number of packages leaving Hawai'i for the mainland United States contained undesirable
- 3 organisms (Miller et al. 1992). We do not have estimates on the volumes and types of seized
- 4 commodities but several models have assessed that the risk of introduction of meats via mail is
- 5 relatively small compared with the risk from other pathways such as passenger baggage. A study in
- 6 Great Britain estimated that less than 0.5% of the total weight of illegal meat imports entered via post or
- 7 courier (Hartnett et al. 2007).
- 8 The recent outbreaks of foot and mouth disease in Asia and Europe are a reminder of the vulnerability
- 9 of the Micronesia Region to exotic animal diseases. Factors such as proximity to regions with endemic
- 10 disease, large amounts of boat traffic, larger population, and a large influx of tourists elevate the risk for
- 11 the illegal introduction of pathogens in animal products into Guam and the Micronesia Region. The
- 12 illegal importation of animal products provides a pathway around biosecurity controls and may allow
- 13 contaminated animal products to enter Guam.
- 14 Risk of illegal introduction of pathogens in animal products will come primarily from Asian regions,
- 15 particularly from the Philippines, as the movement of people and products to Guam will increase as a
- 16 result of the military relocation (Jimenez et al. 2009). A clear example of the potential threat is classical
- 17 swine fever, which occurs in several countries in Asia, including the Philippines (OIE 2009h; 2010h).

18 Traffic Volume

19 Summary data for military and civilian imports may be found elsewhere in this document.

- We do not have data on the expected increase in the volume of foreign imports of animal products
 resulting from the potential 45% expansion in Guam's population during the military relocation. As a
- 22 proxy, we reviewed the population increase and corresponding increase in food commodity imports
- between 1990 and 2009. Over this period, the population increased 34% (U.S. Navy 2009f). This was
- associated with a more than a 200% increase in the total volume of imports of commodities; total
- imports of eggs remained stable, while imports of meat and dairy products increased 125 and 450%,
- 26 respectively (GTIS 2010).
- 27 Detailed information for human travel may be found in the human pathways section.

28 Traffic Origin

- 29 According to data provided by the Guam Bureau of Statistics and Plans for 2009, the major import
- 30 partners for all imported commodities to Guam, as measured in terms of U.S. dollar value, were the rest
- of the United States (50%), Japan (14%), Western Europe (France, Italy and Switzerland) (13%), and
- 32 other Asian countries or regions (16%) (including China, Korea, Taiwan, Hong Kong, Singapore, Thailand,
- and the Philippines). Food commodities and non-alcoholic beverages represented the largest
- commodity group, making up over 30% of all imports in 2009 (BSP 2009b).
- However, most animal product imports to Guam originate in the continental United States and the majority of foreign imports of animal products are from New Zealand and Australia (GovGuam 2002;

- 1 Campbell 2010c). In FY 2009, imports from the continental United States accounted for more than
- 2 85% of meat products, 98% of eggs and egg products, and 75% of dairy products. Data for imports of
- 3 animal products and byproducts from foreign sources over the period 2005 to 2009 were obtained from
- 4 the Global Trade Atlas (GTIS 2010). Limited veterinary services and lack of slaughter facilities throughout
- 5 the Micronesia Region limit commercial trade in locally produced animal products, including meat, eggs,
- 6 and milk.
- 7 Specialty egg products, such as salted eggs and balut (embryonated, salted eggs) for which imports are
- 8 not restricted, have been exclusively imported from Asia (Japan, the Philippines, Taiwan, and Thailand),
- 9 but overall import volumes are small and have remained constant over the last decade.
- 10 It is expected that during the military relocation there will be an increase in the Asian population,
- 11 primarily workers from the Philippines (U.S. Navy 2009f), and that some immigrant workers will remain
- 12 on Guam after the construction phase is completed (U.S. Navy 2009g). Hence, there may be an increase
- 13 in demand for animal products from Asian countries. However, we assume that increase in demand will
- 14 have minimal impact on the origin of animal products. It is also assumed that during the construction
- 15 phase food services will be provided by contractors to foreign employees and those products will be
- sourced from U.S. suppliers. Additionally, while Filipinos constitute a large segment of the immigrant
- 17 population working abroad, which is true for all of the United States, including Guam, historically there
- 18 is no evidence that an associated demand for foreign animal products has contributed to the
- 19 introduction of animal disease.
- 20 The relocation will increase the number of pets, primarily cats and dogs, on Guam. Most commercial pet
- food that is imported into Guam is produced in and imported from the continental United States, and
- foreign imports must comply with federal regulations for the processing of commercial animal food.
- 23 The Defense Commissary Agency provides groceries to military personnel, retirees and their dependents
- 24 (Melton 2009). All perishable food products procured by the Defense Commissary Agency, including
- 25 meat, eggs, and fresh dairy products, come to Guam from elsewhere in the United States. All meat
- 26 products procured by the Defense Commissary Agency require USDA certification and are sourced from
- 27 Nebraska. The amount of locally sourced food items is limited and provided by less than 20 local
- retailers or businesses. Most suppliers of locally procured food products are from CNMI (Saipan and
- 29 Rota) (DeCA 2009, Melton 2009).
- 30 Information on origin of human travelers can be found in the human pathways section.

31 *Mitigations*

- 32 Federal rules and regulations for the import of animal products are included in the USDA-APHIS-PPQ
- Animal Product Manual and 9 CFR (USDA-APHIS 2010a). Guam laws and regulations are contained in the
- 34 Guam Administrative Rules and Regulations and the Guam Code Annotated (Supreme Court of Guam,
- 35 Compiler of Laws, Guam Administrative Rules and Regulations
- 36 http://www.justice.gov.gu/compileroflaws/gar.html).

- 1 Various sections of 9 CFR regulate importation of meat, poultry meat and eggs, animal byproducts, milk
- 2 and milk products, hides, skins, wool, hair, animal feed, and garbage. Most regulations restrict
- 3 importation from countries known to be affected with specific diseases of concern, including African
- 4 swine fever, classical swine fever, swine vesicular disease, foot and mouth disease, rinderpest, bovine
- 5 spongiform encephalopathy, HPAI H5N1, and END. Animal products are also restricted for anthrax and
- 6 animal disease vectors, including ticks. Furthermore, the Animal Product Manual cites regulations
- 7 administered by APHIS as well as certain Food Safety and Inspection Service requirements that must be
- 8 met in order to import certain animal products and byproducts and makes reference to other agencies
- 9 such as the Food and Drug Administration, whose requirements must also be followed (9 CFR § 94,
- 10 USDA-APHIS 2010a). Like live animals, animal products must be imported into the United States through
- 11 an approved port (9 CFR § 92, 9 CFR § 93, 9 CFR § 94, 9 CFR § 95,).
- 12 In addition to federal regulations, several Guam territorial laws and regulations are applicable. These
- 13 may be found in the Government Code of Guam Public Law (1956) and the Guam Administrative Rules
- 14 and Regulations. Regulations covered by these two documents pertain primarily to issues of food safety,
- 15 including import regulations that require milk pasteurization and grade standards. Additionally, the
- 16 Guam Administrative Rules and Regulations provide rules for processing garbage used to feed any
- 17 livestock species (26 GARR 14).
- 18 Importation of animal skin to Guam is limited to inspected tanned and chromed leather hides, which, in
- contrast to untreated skins from freshly slaughtered animals, would be unlikely to harbor ticks (Ergönül2006).
- 21 In 2008, 8,985 cargo documents (cargo manifests) were reviewed and cleared, and 19,180 cargo
- inspections were conducted by GCQA inspectors, representing more than 19% of incoming cargo. Data
- provided by the Maritime port indicate that two shipments for the FY 2009 contained prohibited meat.
- Also, officials from GCQA have reported the entry of high risk cargo including eggs from Japan, China
- and Korea (Sgambelluri et al. 2009).
- 26 The U.S. Army and Air Force have veterinarians who provide food safety and inspection services. Food
- 27 purchased by the military comes to the warehouse in the military port where it is inspected by military
- 28 veterinarians prior to distribution.
- 29 International flights to Guam arrive at A.B. Won Pat International Airport. GCQA has customs jurisdiction
- 30 and passengers from arriving flights go through GCQA inspections. Passenger inspections are targeted
- towards flights considered to be high risk for importation of prohibited animal products, including flights
- originating from Korea, China, the Philippines, Palau, and CNMI (Sgambelluri et al. 2009; Taijeron 2009).
- Approximately 9% of passengers from high risk flights have their baggage inspected. GCQA detector dog
- 34 teams trained to detect agricultural products conduct regular operations in arrival halls at the airport.
- 35 Four dogs work two shifts for morning and night flights. Detection of undeclared items may result in
- 36 flight delays and fines up to \$1,000.

- 1 All seized goods containing animal products are destroyed. In the past, the use of x-ray machines
- 2 permitted the rapid screening of 100% of passenger baggage. At the time of our visit in November 2009,
- 3 four x-ray machines were present at the airport, but they were not functioning. While the use of x-ray
- 4 machines is important for detecting prohibited agricultural products, use of dogs can increase detection
- 5 by as much as two-fold (Shih et al. 2005). Overall, studies have found that the combined use of detector
- 6 dogs with x-ray screening results in 85% of meat products being detected (Pharo 2001). It is not clear
- 7 that there are sufficient functional x-ray units and detector dogs on Guam to achieve this level of
- 8 efficacy, however.
- 9 All flights from Guam to the mainland United States go through Hawai'i where all passengers and cargo
- 10 are treated as foreign arrivals by Honolulu PPQ inspectors. In Hawai'i, all passengers and crew members
- 11 arriving by commercial aircraft or vessel who are carrying plants, animals, microbial cultures, or soil
- 12 must complete a mandatory agricultural declaration form and submit the items for inspection.
- 13 Movement of plant products between Guam and the rest of the United States is restricted; however,
- 14 movement of animal products from Guam to the rest of the United States is considered a domestic
- 15 movement and, therefore, is not restricted.
- 16 Most military personnel and their dependents will be relocated to Guam from the mainland United
- 17 States and therefore will not pose a risk for introduction of contaminated animal products. In addition,
- 18 the military has procedures in place to mitigate the risk of introduction of prohibited animal products
- 19 into Guam. According to personnel at Andersen AFB, no cargo has ever been rejected (Hicks 2010). If the
- 20 regulations are properly enforced and inspections are performed appropriately, the risk should be
- 21 adequately mitigated.

- 23 The volume of imports of animal products, including food commodities, animal feed, and hides and
- 24 skins, will increase with the military relocation. Most animal product imports to Guam originate in the
- 25 continental United States, New Zealand, and Australia, areas free from most hazards considered in this
- assessment that could be associated with animal products. Federal and territorial regulations and
- 27 inspection procedures provide further mitigation against hazards for legal imports. However,
- 28 interdiction of smuggled products is unlikely to be 100% and increased demand for such products is
- 29 likely.
- 30 Despite current inspection procedures and GCQA fines for violations, passengers continue to bring high-
- risk animal products into Guam. The predicted large influx of immigrant workers and progressive
- 32 increase in the number of tourists originating from Asian countries is likely to increase the volume of
- 33 smuggled animal products and the likelihood of introduction of livestock or poultry disease agents
- 34 associated with animal products. Passenger baggage passenger may be an important pathway of
- introduction of contaminated animal products. In addition, there may be gaps in inspection of
- 36 international mail destined for the Region and animal products may therefore enter the Micronesia
- 37 Region through the mail.

1 Animal Products Pathway Release Assessment

- 2 The increased risk of release of hazards into the Micronesia Region due to the military relocation
- 3 through legal movement of animal products is negligible.
- 4 The increased risk of release of hazards into the Micronesia Region due to the military relocation
- 5 through illegal movement of animal products is low.

6 A6.3.3.7.3 Exposure Assessment: Animal Products Pathway

Biological Factors

7

- 8 Contaminated meat and other animal products may readily serve as fomites for the spread of a number
- 9 of important viruses, including African swine fever, classical swine fever, foot and mouth disease, HPAI,
- 10 and END viruses (Thomas et al. 2008). Livestock and poultry on Guam could be infected with these
- 11 viruses through being fed uncooked contaminated meat or poultry products, such as in table scraps or
- 12 other garbage. Many of these same issues and factors will also apply to the garbage pathway, a
- 13 discussion of which follows; they will be discussed there in additional detail.

14 **Regional Factors**

- 15 Throughout the Micronesia Region, pigs are often reared in backyards and fed meat scraps. Feral swine
- 16 and poultry are present throughout the Region. Contaminated animal products could end up in waste
- 17 that is intentionally fed to pigs or disposed of where feral swine and poultry can access it.
- 18 Feral animals and birds contribute to spread where there is access to garbage or landfills by dropping
- 19 scraps in proximity to other livestock or feral animals (Hartnett et al. 2007), which is discussed in greater
- 20 detail in the garbage pathway section that follows.

21 Commodity Factors

- 22 Illegal introduction of specialty and culture-specific foods, including meat and eggs, may increase in
- volume, with the influx of workers. The high cost of importing commercial feed may also serve as an
- 24 incentive for illegal importation of animal products.

25 Summary

- 26 Livestock and poultry on Guam may be exposed to animal disease agents through the feeding of
- 27 contaminated meat or poultry products. The presence of backyard poultry and swine, feral poultry and
- 28 swine, and garbage-fed swine operations increases the opportunities for exposure and subsequent
- 29 spread.

30 Animal Products Exposure Assessment

- 31 The risk of exposure of livestock or poultry to hazards released into the Micronesia Region through the
- 32 animal products pathway is medium.

1 A6.3.3.7.4 Consequence Assessment: Animal Products Pathway

2 Biological Consequences

Spread of HPAI and END can be enhanced by the presence of feral and backyard free-ranging chickens.
Morbidity may approach 100% and mortality may be as high as 90% for both diseases in susceptible

chickens (CFSPH 2008d, 2010b). A similar situation is present with respect to feral swine and the swine

6 diseases of concern. Spread by similar means could occur with exposure of swine, cattle, pigs, sheep,

7 goats, and carabaos to foot and mouth disease virus, resulting in significant morbidity (CFSPH 2007e).

8 Because these disease agents are exotic to the United States, their introduction into Guam would likely

9 result in severe restriction of movement of animals and animal products from Guam to the rest of the

10 United States.

11 Environmental Consequences

12 In the face of an outbreak of an exotic livestock or poultry disease, such as END, classical swine fever, or

13 foot and mouth disease, it is likely that steps would be implemented to control or eradicate the disease,

14 which may include depopulation of sick and exposed animals as well as feral animals in the area.

15 Disposal of large numbers of carcasses, as well as litter and manure, would adversely impact the

16 environment, e.g. by leaching contaminants into the soil.

17 Economic Consequences

18 Control of even limited outbreaks could be costly. For example, Arizona and Texas each had only one

19 premises on which END infection was detected in 2002-2003; 10 infected premises were identified in

20 Nevada. Approximately \$3.5 million were spent on eradication efforts in Arizona, \$4.2 million in Texas,

- and \$6.2 million in Nevada (USDA-APHIS-VS 2005).
- 22 Even more significant may be the possibility of trade restrictions being imposed by other countries on
- trade in animals or animal products from the rest of the United States. Restrictions on trade from
- 24 anywhere in the United States could remain in place until steps are taken to regionalize Guam, which
- 25 would likely involve restricting the current free movement of animals and animal products from Guam
- 26 to the rest of the United States and through the Micronesia Region.
- 27 While livestock are not economically important to inhabitants of Guam and the rest of the Micronesia

28 Region, as evidenced by the total value of agricultural sales, estimated at \$2.8 million, and the size of

the agricultural sector as compared to other sectors, approximately 0.52% of the total workforce (USDA-

30 NASS 2009a), they are culturally important. Cultural and societal impacts might be more significant than

31 the economic consequences; however, this assessment does not take into consideration these intrinsic

32 values.

33 Summary

34 We expect the illegal importation of meat or other animal products contaminated with exotic livestock

35 or poultry disease agents to be a rare occurrence; however, once present in the Micronesia Region,

- 1 there are opportunities for exposure of livestock and poultry. Consequences of an outbreak of a disease
- 2 exotic to the United States would be significant.
- 3 Animal Products Pathway Consequence Assessment
- 4 The significance of the consequences to Guam of livestock or poultry exposure to hazards released into
- 5 the Micronesia Region through the animal products pathway is low.
- 6 The significance of the consequences to the rest of the Micronesia Region of livestock or poultry
- 7 exposure to hazards released into the Micronesia Region through the animal products pathway is low.
- 8 The significance of the consequences to the rest of the United States of livestock or poultry exposure to
- 9 hazards released into the Micronesia Region through the animal products pathway is medium.

10 Animal Products Pathway Risk Estimation

- 11 Because the increased risk of release of hazards into the Micronesia Region due to the military
- 12 relocation through the animal products pathway is low, the risk of exposure of livestock and poultry is
- 13 medium, and the significance of consequences of livestock and poultry exposure is low, we conclude
- 14 that the military relocation-associated overall risk for the animal products pathway is low.

15 A6.3.3.8 Garbage

- 16 Imported garbage includes refuse generated during a voyage, rejected cargo, and prohibited items
- 17 removed from passenger baggage at ports of entry. The main potential sources of garbage arriving in
- 18 the Micronesia Region are military aircraft and maritime vessels, private yachts, commercial airlines, and
- 19 civilian maritime vessels engaged in fishing or carrying passengers and cargo. Imported garbage may
- 20 enter the Micronesia Region through legal or illegal channels.
- 21 The relocation is expected to bring additional people, aircraft, cargo and cargo ships, and military ships
- from foreign countries (U.S. Navy 2010a). Therefore, we expect the military relocation to result in an
- 23 increased volume of imported garbage, including rejected cargo and seizures of prohibited items from
- 24 passenger baggage.

25 A6.3.3.8.1 Hazards Associated with the Garbage Pathway

- Garbage can transport hazards in two roles: it can be, or be contaminated with, a disease agent and serve as a fomite; or it can harbor vectors of disease agents. In this analysis, we consider garbage to be a potential source of all hazards (see Table A6-4 and Table A6-6), including hazards for which garbage may
- 29 serve as only a minor or theoretical source.

30A6.3.3.8.2Release Assessment: Garbage Pathway

31 Likelihood of Hazard Association

- 32 Any of the hazards listed in Tables A6-4 and A6-6 could at least theoretically be transported to the
- 33 Micronesia Region in or as garbage. For many of these hazards, garbage is not a major means of spread.
- 34 However others, in particular disease agents associated with animal products, are readily spread

- 1 through contact with garbage. For example, contaminated meat in garbage is a well known source of
- 2 transmission of African swine fever, classical swine fever, foot and mouth disease, and swine vesicular
- 3 disease viruses, typically through garbage feeding to swine (OIE 2009g, h, j, r).

4 Garbage, including imported garbage, has been confirmed or strongly implicated as a disease agent 5 source in several outbreaks of African swine fever, classical swine fever, and foot and mouth disease. 6 Feeding swine with imported garbage that contains uncooked pork is the most common means of 7 introduction of African swine fever virus into uninfected swine herds in African swine fever-free regions 8 outside of Africa (EFSA 2010). For example, an African swine fever outbreak in Portugal in 1957 was 9 attributed to feeding of swine with contaminated garbage from an international flight (EFSA 2010). 10 Ship's garbage fed to swine was identified as the most likely source of foot and mouth disease virus in 11 foot and mouth disease outbreaks in California in the 1920s (USDA-APHIS-VS CEAH 1994). Illegally 12 imported ship's garbage fed to swine was implicated as a source of classical swine fever virus in an 13 outbreak in New Zealand in 1933 (Davidson 2002). Discarded food scraps in garbage sourced from a 14 naval shore base were identified as the most likely source of classical swine fever virus in a classical 15 swine fever outbreak in New Zealand in 1953 (Watt and Wallace 1954). More recently, discarded meat

- 16 fed to swine was identified as the most likely disease agent source in classical swine fever outbreaks in
- 17 Germany in the 1990s and an foot and mouth disease outbreak in the United Kingdom in 2001
- 18 (Fritzemeier et al. 2000; DEFRA 2002).
- 19 The duration that disease agents remain infectious in the environment varies by agent and
- 20 environmental conditions. Garbage can provide a dark, moist environment rich in organic matter that is
- 21 conducive to survival of some disease agents. For example, AIVs can survive for weeks in cool, moist
- 22 environments that contain organic matter (OIE 2009m). *Echinococcus* species can remain viable for
- 23 weeks to months in dark, moist environments (CFSPH 2009h). END virus can survive for weeks in
- 24 contaminated litter or soil (CFSPH 2008d). As noted above, African swine fever, classical swine fever, and
- swine vesicular disease viruses can remain viable in dried meats and other animal products for months
- to years. In contrast, other disease agents, such as the etiologic agents of dourine, heartwater, and
- 27 Japanese encephalitis, are much less stable outside of living hosts (CFSPH 2007h; OIE 2009i, I).
- Accumulated garbage and trash provides food and harborage for rodents and breeding grounds for
- arthropod vectors, including Culex and Aedes species mosquitoes, thereby potentiating risk for Japanese
- 30 encephalitis and dengue outbreaks (Gratz 1999a; Gratz 1999b).

31 Traffic Volume

- 32 We expect the volume of garbage arriving in Guam to increase as a result of the relocation-associated
- increase in the volume of movement of people and conveyances to Guam. The current system for
- 34 disposal of garbage in Guam appears to be working at capacity, and likely will not be able to
- 35 accommodate an increase in demand for capacity.

1 Traffic Origin

- 2 Garbage imported into the Micronesia Region can be derived from a wide variety of sources, including
- 3 animal and plant products from regions of origin, embarkation, or transit of people and conveyances
- 4 arriving in the Region. Additionally, according to data provided by the Guam Bureau of Statistics and
- 5 Plans for 2009, the major import partners for all imported animal products to Guam were the United
- 6 States (50%), Japan (14%), Western Europe (France, Italy and Switzerland) (13%) and other Asian
- 7 countries or regions (16%) (including China, Korea, Taiwan, Hong Kong, Singapore, Thailand, and the
- 8 Philippines). After these animal products are used, they would be discarded as garbage and represent
- 9 the potential sources of disease agents. Additionally, garbage generated during training and military
- 10 exercises in Tinian is transported back to Guam. This is problematic, since it may contribute to the
- 11 spread of both agricultural disease agents and invasive species. For this reason, current federal
- 12 regulations prohibit such movement.

13 *Mitigations*

14 Details on the regulation of garbage and solid waste are presented elsewhere in this document.

- 15 For federal regulatory purposes, the term "garbage" refers to all waste material that is derived in whole
- 16 or in part from fruits, vegetables, meats, or other plant or animal (including poultry) material, and other
- 17 refuse that has been associated with any such material (9 CFR §94).
- 18 Importation of garbage from all foreign countries except Canada into the United States is prohibited and
- 19 movement of garbage from Hawai'i, Puerto Rico, American Samoa, CNMI, FSM, Guam, the U.S. Virgin
- 20 Islands, RMI, and Palau to any other State is prohibited with few exceptions. We note, however, that the
- 21 garbage generated during training and military exercises in Tinian is transported back to Guam.
- 22 Garbage is regulated if it is on or removed from a conveyance that has been in any port outside the
- 23 United States and Canada within the previous 2 years. Garbage generated during international or
- 24 interstate movements, including food scraps, table refuse, galley refuse, food wrappers or packaging
- 25 materials, and other waste material from stores, food preparation areas, passengers' or crews' quarters,
- 26 or dining rooms, is regulated; this also includes meals and other food that were available for
- 27 consumption by passengers and crew on an aircraft but were not consumed (9 CFR § 94).
- 28 While on board a conveyance, all regulated garbage must be contained in tight, covered, leak-proof
- receptacles. For Guam and CNMI, this generally extends to territorial waters, 12 nautical miles offshore.
- 30 If unloaded, regulated garbage must be moved under the direction of an inspector to an approved
- facility for incineration, sterilization, or grinding into an approved sewage system (9 CFR § 94). Within
- 32 the Micronesia Region, port demand for waste reception facilities is highest in Guam (Nawadra et al.
- 33 2002). Waste, including regulated garbage, from large merchant vessels is generally not accepted in
- 34 Guam, and the commercial port generally does not accept waste from international vessels. At the
- 35 commercial port, commercial marinas, and fisheries wharves in Guam, waste is collected by private
- 36 waste collection companies under compliance agreements with APHIS and is subject to Port Authority
- 37 and government policies and regulations. In general in the Micronesia Region, waste from international

- 1 vessels that contains food waste is treated as quarantine regulated garbage. In Guam, regulated garbage
- 2 and rejected cargo seized from international vessels are incinerated.
- 3 Solid waste generated on land can be broadly categorized as municipal, commercial, or industrial.
- 4 Domestic solid waste generated on Pacific islands, including islands of the Micronesia Region, has been
- 5 estimated to include large proportions of packaging waste, food waste, and garden waste (WHO 1996).
- 6 Municipal, commercial, and industrial waste in Guam is disposed of at Ordot Dump, an unlined,
- 7 uncapped landfill that is scheduled to be closed in 2011 (GSWRIC 2010). A new landfill is under
- 8 construction. Household food waste is fed to pigs and chickens, or used as fertilizer (Nawadra et al.
- 9 2002). Quarantine and hospital waste is incinerated (Nawadra et al. 2002).
- 10 DoD waste is disposed of at the Navy Sanitary Landfill located on the Navy base, or at a landfill located
- at Andersen AFB (U.S. Navy 2010a). At both of these landfills, waste is buried daily. Wood, such as
- 12 crates, and other green waste at the Andersen AFB landfill is shredded; the shredded waste is used for
- 13 landscaping on and off base. Waste from Navy ships berthed at Apra Harbor is disposed of at the Navy
- 14 Sanitary Landfill.

- 16 Garbage is a potential source of introduction and spread of several hazards. The volume of international
- 17 and domestic garbage arriving in Guam is expected to increase as a result of the military relocation. As
- 18 risk increases with additional volumes of animal products imported, so too will the risk from the garbage
- 19 created from illegal imports of animal products. Despite the strength of regulations that serve to
- 20 mitigate risk, we conclude that some residual additional risk of hazard release remains.

21 Garbage Pathway Release Assessment

- 22 The increased risk of release of hazards into the Micronesia Region due to the military relocation
- 23 through legal movement of imported garbage is negligible.
- 24 The increased risk of release of hazards into the Micronesia Region due to the military relocation
- 25 through illegal movement of imported garbage is very low.

26 A6.3.3.8.3 Exposure Assessment: Garbage Pathway

27 Biological Factors

- 28 Disease agents associated with animal products are readily spread through contact with garbage. Fomite
- 29 spread of African swine fever, classical swine fever, foot and mouth disease, and swine vesicular disease
- 30 viruses from contaminated meat in garbage is well known to occur, typically exposing livestock through
- 31 garbage feeding to swine (OIE 2009g, h, j, r). Similarly, feeding uncooked chicken or other fowl
- 32 contaminated with HPAI or END viruses to poultry can result in poultry infection with these viruses
- 33 (Thomas et al. 2008).

1 **Regional Factors**

- 2 The relocation is expected to bring additional people, airplanes, cargo and cargo ships, and potentially
- 3 additional military ships from foreign countries. Increased garbage, seizures from baggage, and rejected
- 4 commodities can reasonably be expected. This increase may overburden the system to the point where
- 5 it cannot adequately address the risk these items may pose to Guam.
- 6 Pigs and poultry are the two production animal species of importance on Guam and are most likely to be
- 7 fed uncooked food waste, given the high cost of importing commercial feed and limited space for
- 8 garbage disposal on the island. Other livestock exposure to food waste is generally considered to be
- 9 limited to accidental access to improperly disposed of waste.
- 10 The feeding of garbage (as defined above) to swine is regulated by USDA (9 CFR § 166). While feeding
- 11 personal household garbage is not restricted, any garbage collected from other premises, including
- 12 restaurants, must be cooked and handled as described in the regulations. These regulations are not
- 13 currently enforced for backyard swine on Guam, leaving this pathway open.
- 14 Feral animals may be exposed to contaminated garbage while foraging in landfills. Scavenger species can
- 15 frequent landfills, including primarily feral pigs, but also dogs, cats, and birds. Landfills are fenced to
- 16 inhibit wind dispersal and to exclude animals from accessing the landfill. However, fencing is not always
- 17 fully effective. Although the military landfills have a perimeter fence, they may need a redesign or
- 18 upgrading to ensure that they are feral pig proof. Certain birds, in particular gulls (the black-headed gull,
- 19 Larus ridibundus) are scavengers at landfills and may carry meat scraps offsite, increasing risk of
- 20 exposure of other animals, including livestock and other feral animals (Hartnett et al. 2007).

21 Summary

- 22 The expected increase in the volume of garbage imported into Guam may overburden the waste
- disposal system in Guam to the point at which it cannot adequately mitigate the risk that imported
- 24 garbage poses to livestock and poultry health on Guam. We expect importation of garbage containing
- 25 meat or other animal products contaminated with livestock or poultry disease agents to be a rare
- 26 occurrence, generally as importation of prohibited garbage; however, once garbage is imported,
- 27 opportunities for exposure of livestock and poultry are present. In addition, items illegally moved into
- 28 Guam as passenger baggage may end up in garbage fed to swine. The Swine Health Protection
- regulations are not enforced on Guam, providing a pathway for disease agents to enter the swine
- 30 population.

31 Garbage Pathway Exposure Assessment

- 32 The risk of exposure of livestock or poultry to hazards released into the Micronesia Region through the
- 33 garbage pathway is medium.

1 A6.3.3.8.4 Consequence Assessment: Garbage Pathway

2 Biological Consequences

- 3 While the biological consequences are dependent on disease agent exposure to poultry or livestock on
- 4 Guam, END, HPAI, or foot and mouth disease virus, if introduced, could be spread widely by fomites.
- 5 Chickens are very susceptible to END and HPAI, experiencing significant mortality as a consequence of
- 6 infection. The presence of feral and backyard free-ranging chickens would likely enhance spread. For
- 7 both diseases, morbidity and mortality rates vary according to the strain of virus, but morbidity may
- 8 approach 100% and mortality may approach 90% in susceptible chickens (CFSPH 2008d, 2010b). Spread
- 9 by similar means could occur with exposure of swine cattle, pigs, sheep, goats, and carabaos to foot and
- 10 mouth disease virus, resulting in significant morbidity though generally low mortality (CFSPH 2007e).
- 11 Because these disease agents are exotic to the United States, their introduction into Guam would likely
- 12 result in severe restriction of movement of animals and animal products from Guam to the rest of the
- 13 United States.

14 Environmental Consequences

15 The volume of international and domestic garbage arriving in Guam is expected to increase as a result of

- 16 the military relocation. Such an increase would tax existing resources for disposal. In the face of an
- 17 outbreak of an exotic disease, such as END, classical swine fever, or foot and mouth disease, it is likely
- 18 that steps would be implemented to control or eradicate the disease, which may include depopulation
- 19 of sick and exposed animals as well as feral animals in the area. Disposal of large numbers of carcasses,
- as well as litter and manure, would adversely impact the environment, e.g. by leaching contaminants
- 21 into the soil.

22 Economic Consequences

- 23 Control of even limited outbreaks would be costly. For example, Arizona and Texas each had only one
- 24 premise on which END infection was detected in 2002-2003; 10 infected premises were identified in
- 25 Nevada. Approximately \$3.5 million were spent on eradication efforts in Arizona, \$4.2 million in Texas,
- and \$6.2 million in Nevada (USDA-APHIS-VS 2005).
- 27 Even more significant may be the possibility of trade restrictions being imposed by other countries on
- trade in animals or animal products from the rest of the United States. Restrictions on trade from
- anywhere in the United States could remain in place until steps are taken to regionalize Guam, which
- 30 would likely involve restricting the current free movement of animals and animal products from Guam
- to the rest of the United States and through the Micronesia Region.
- 32 While livestock are not economically important to inhabitants of Guam and the rest of the Micronesia
- Region, as evidenced by the total value of agricultural sales, estimated at \$2.8 million, and the size of
- 34 the agricultural sector as compared to other sectors, approximately 0.52% of the total workforce (USDA-
- 35 NASS 2009a), they are culturally important. Cultural and societal impacts might be more significant than
- 36 the economic consequences; however, this assessment does not take into consideration these intrinsic
- 37 values.

- 2 In a worst case scenario, an outbreak of a foreign animal disease such as END, HPAI, or foot and mouth
- 3 disease in the Micronesia Region poses a threat of introduction into Hawai'i or the continental United
- 4 States, given the interconnections between the islands of the Micronesia Region to each other, Hawai'i,
- 5 and the continental United States by air and sea. The economic impact of trade bans due to a poultry or
- 6 livestock disease outbreak in the Micronesia Region is likely to be insignificant to Guam and rest of the
- 7 Region, which lacks commercial livestock and poultry industries, as evidenced by the limited value of
- 8 agricultural sales and size of the agricultural workforce, but significant to the rest of the United States

9 (USDA-NASS 2009a). Regionalization policies would likely reduce the trade consequences at the national

10 level.

11 Garbage Pathway Consequence Assessment

12 The significance of the consequences to Guam of livestock or poultry exposure to hazards released into 13 the Micronesia Region through the garbage pathway is low.

- 14 The significance of the consequences to the rest of the Micronesia Region of livestock or poultry
- 15 exposure to hazards released into the Micronesia Region through the garbage pathway is low.
- 16 The significance of the consequences to the rest of the United States of livestock or poultry exposure to
- 17 hazards released into the Micronesia Region through the garbage pathway is medium.

18 Garbage Pathway Risk Estimation

- 19 Because the increased risk of release of hazards into the Micronesia Region due to the military
- 20 relocation through the garbage pathway is very low, the risk of exposure of livestock and poultry is
- 21 medium, and the significance of consequences of livestock and poultry exposure is low, we conclude
- that the military relocation-associated overall risk for the garbage pathway is low.

23 A6.3.3.9 Other Cargo

- 24 In this pathway, we consider the effect of the military relocation on the risk to livestock and poultry
- 25 health through the movement of cargo other than live animals, animal products, or garbage into the
- 26 Micronesia Region. Mail is considered within this pathway. We expect that pathway traffic volume in
- 27 cargo moved through legal or illegal means will increase as a result of the military relocation, due to
- 28 demands for consumer goods by a larger population.

29 A6.3.3.9.1 Hazards Associated with the Other Cargo Pathway

- 30 Cargo can transport hazards in two roles: it can be, or be contaminated with, a disease agent and serve
- 31 as a fomite; or it can harbor vectors of disease agents. In this analysis, we consider cargo to be a
- 32 potential source of all hazards (Table A6-4 and Table A6-6), including hazards for which other cargo may
- 33 serve as only a minor or theoretical source.

1 A6.3.3.9.2 Release Assessment: Other Cargo

2 Likelihood of Hazard Association

3 Although ticks have a biotic requirement for living hosts, they are only intermittent parasites. Most tick

- 4 species spend the majority of their lifecycle free within the environment, and ticks at all lifecycle stages
- 5 have been reported to survive off the host for long periods of time, sometimes for months or years
- 6 (Randolph 2004). Ticks have been found on a wide variety of other inanimate articles offered for
- 7 importation. The USDA national tick survey database and PPQ pest interception database include
- 8 records of approximately 50 tick interceptions on various articles, ranging from construction materials to
- 9 pottery to wood packing materials (USDA-APHIS 2009a). The PPQ pest interception database includes
- 10 records of more than 80 instances of ticks having been transported to the United States on a wide
- 11 variety of imported live plants and plant material such as cut flowers, dried herbs, or handicrafts. There
- 12 is no distinguishable pattern in these interceptions. Most of the interceptions were of R. sanguineus, a
- 13 cosmopolitan tick species already present in the Micronesia Region, but exotic ticks of the genera
- 14 Amblyomma, Dermacentor, Haemaphysalis, and Hyalomma were also found. In general, it is possible for
- 15 ticks to be associated with almost any article, but considering the large number of articles that enter the
- 16 United States each day, relatively few interceptions have been recorded. Ticks have occasionally been
- 17 intercepted from the hides and skins of recently slaughtered animals.
- 18 In the 1990s, the majority of interceptions of non-indigenous mosquito species occurred around seaport
- areas. Multiple studies have identified such interceptions (Whelan 1998; Whelan et al. 2001; Derraik
- 20 2004; Frampton 2005). Past and current data show that cargo containers are a pathway for the
- successful introduction of non-indigenous mosquitoes at seaports (Lounibos 2002). Lounibos noted that
- 22 most successful mosquito invaders arrived by ship as larvae in containers or cargo (Lounibos 2002). It
- takes approximately five to 15 days for a ship to travel to Guam from an Asian (China, Korea, Japan,
- 24 Indonesia, Malaysia, Philippines, Singapore), Oceanic (Australia and New Zealand), or American seaport.
- 25 It is likely that any adult mosquitoes aboard will die or disperse before the ship reaches Guam. However,
- 26 modern vessels can transport containers and cargo, which can carry a large number of propagules
- 27 (Frampton 2005).
- 28 Container shipping and the global used tire industry have contributed to the increased geographic
- distribution of selected mosquito species (Frampton 2005). Approximately 75% of mosquitoes
- 30 intercepted on board cargo vessels were found in used machinery or used tires on board ships (Derraik
- 31 2004). Live mosquito larvae have also been found in tires and other salvage equipment brought back
- from combat areas in the Pacific (Frampton 2005). Examples of recent introductions of non-indigenous
- mosquitoes associated with the transport of used tires have occurred in Europe (Romi et al. 1997;
- 34 Schaffner 2004; Roiz et al. 2007). There are numerous reports of the importation of exotic mosquito
- 35 species to Australia (Whelan 1991, 1995; Whelan 1998; Lamche et al. 2004; Nguyen and Whelan 2007),
- 36 and sea containers have been proposed as a potential pathway for the introduction of mosquitoes into
- 37 Australia and New Zealand (Derraik and Calisher 2004). On a global scale, many insect vector invasions
- 38 go unnoticed because of a lack of adequate surveillance.

1 To better understand the risk associated with the movement of containers, we utilized data published in

- 2 New Zealand where a strict surveillance system, including exhaustive cargo inspection and a detailed
- 3 recording of findings, was implemented at ports of entry (Border Management Group 2003). New
- 4 Zealand received an annual total of 260,000 loaded sea containers in 2003. More than 11,000 sea
- 5 containers were inspected by New Zealand's Ministry of Agriculture and Forestry. In the review, it was
- found that approximately one in five containers contained some form of contamination, and that most
 of the contamination was inside rather than outside the containers. Vehicles and machinery accounted
- for 33% of product seizures, with nearly 29% of all vehicles intercepted requiring treatment. Cane ware
- 9 and used tires that require mandatory fumigation on arrival accounted for 24% of seizures. The Pacific
- 10 Islands were the region with the highest incidence of risky cargo (72%) and contamination in loaded
- 11 (40%) and unloaded (22%) containers. Nearly half of empty containers (45.8%) arriving in New Zealand
- 12 came from the Pacific Islands. Organisms, of which 40% were insects, were found in 6.1% of loaded
- 13 containers and 1.3% of unloaded containers. Approximately 40% of the containers had live organisms.
- 14 Organisms were found on the inside and outside of containers (Gadgil et al. 1999). A total of nine
- 15 containers held mosquitoes, four of them with live specimens (Border Management Group 2003).
- 16 Despite past occurrence of outbreaks of arboviral diseases on Guam, such as Japanese encephalitis, the
- 17 occurrence of arboviral diseases in Guam in the last 30 years is rare and mostly related to low-level
- 18 sporadic transmission of dengue viruses (Gubler 2003). WNV and JEV are pathogens of importance
- 19 based on the relatively high prevalence of these diseases in parts of the world. They can be introduced
- via adult infected mosquitoes or eggs and immature forms, as the mosquitoes have been shown to
- vertically transmit the viruses to their offspring (Rosen et al. 1989; Baqar et al. 1993). It is not always
- 22 clear whether recent introduction of these arboviruses is due primarily to mosquitoes or to infected
- birds or humans travelling into new areas, and thereby introducing virus to the local mosquitoes.
- 24 Humans remain infectious with JEV for a short period of time making transmission back to biting
- 25 mosquitoes unlikely (Fischer et al. 2009); thus, there is reason to assume that arriving infected
- 26 mosquitoes have been the source for spread of JEV, similar to the pattern seen with the reintroduction
- 27 of dengue and spread through the Micronesia Region (Paul et al. 1993; Gubler 2002). The current level
- of surveillance on Guam is not sufficient for detection and interception of infested cargo, particularly for
- 29 mosquito eggs and larvae; nor does a surveillance system exist in seaport areas for the detection of
- 30 newly introduced non-indigenous vectors.
- As to Culicoides species (biting midges), a 2007 assessment of risk for the importation of bluetongue into Ireland from the United Kingdom estimated the risk of transportation of parous infected Culicoides in vehicles or containers or in hay straw or plants to be low. There is no evidence from the literature that such accidental transportation of Culicoides has ever occurred or that parous female midges could survive the transport conditions (Duignan et al. 2007).

36 Traffic Volume

- Additional data on cargo imports are presented elsewhere in this document. Guam depends on imports
- 38 from foreign nations. In the last decade, the total number of sea lift containers increased over 35%

(103,000 in 2007) and it is expected to reach 190,000 (84% increase) at the peak of the military
 relocation.

3 Traffic Origin

4 In 2009, more than half of the total dollar value of imports to Guam came from the United States (53%),

5 with about 30% and 13% coming from Asia and Europe, respectively (BSP 2009b; Ferrier 2009; Guam

6 Visitors Bureau 2009).

7 Mitigations

8 GCQA serves as the primary filter for goods that represent a threat to the agriculture of the island.

9 Agents from GCQA are responsible for inspecting and clearing imports from all vessels, cargo and people

10 entering Guam, whether from the mainland United States or foreign countries. If GCQA agents discover

any plants, plants materials, insects or certain types of animal products, they will refer the material to

12 USDA-APHIS-PPQ for further inspection.

13 GCQA requires a manifest from the shipping agent for all incoming cargo. Upon arrival the shipper holds 14 imported goods against a bond. GCQA will always inspect certain types of cargo considered to be of high 15 risk before granting entry. Most of the inspection activities apply only to shipments entering Guam from 16 foreign sources. Inspections are complemented by the use of an x-ray machine. Container inspection 17 takes 30 minutes and most commodity inspections occur during two consecutive weekdays coinciding 18 with the arrival of the majority of domestic cargo from the United States. Low staffing levels relative to 19 the large volume of goods entering Guam do not allow for inspection of all cargo. Instead GCQA relies 20 on documentation such as a manifest for identification and internal inspection of high risk containers. All 21 declared items that include animals, animal products and byproducts, and propagative plant materials 22 are considered risk goods and GCQA agents will inspect them. Holds are placed on shipments of interest 23 that are fully inspected and remain unloaded until cleared. In 2008, 8,985 cargo documents (cargo 24 manifests) were reviewed and cleared and 19,180 cargo inspections were conducted by GCQA; that 25 represents inspection of over 19% of all incoming cargo shipments. Inspections conducted in Guam 26 during fiscal year 2009 found live insects in one cargo shipment. However, we do not know the number 27 of containers that were opened and inspected. We do not have information on the species, number of 28 specimens intercepted, and whether they were dead or alive (GCQA 2009). In Guam, inspections are 29 more stringent for outbound than inbound cargo due to the lack resources and infrastructure (Brown 30 2010a).

31 Military maritime and airport facilities are subject to GCQA inspection, but such inspections are limited

32 due to the lack of staff and difficulties getting permission from military command. GCQA is currently

33 establishing cooperative agreements with military bases that will clarify each agency's inspection and

34 interception responsibilities. Although Guam is a territory of the United States, it is outside of CBP

- 35 jurisdiction.
- Relocation of military and dependents to Guam will occur mostly from the mainland United States. If
- 37 some personnel are transferred from foreign locations, the military has procedures in place to mitigate

- 1 the risk of introduction of arthropod vectors via this route. Military Customs Inspections inspectors are
- 2 responsible for implementation of federal customs statutes for transfer of military personnel and goods
- 3 from overseas destinations into a territory within U.S. jurisdiction. These inspectors will conduct
- 4 inspections on aircraft arriving from foreign destinations for the presence of insects in cabin areas and
- 5 spray when necessary. Air Force Joint Instruction (AFJI) 48-104, the Quarantine Regulations of the
- 6 Armed Forces (DoD 1992), incorporate regulations to mitigate the risk of introduction and dissemination
- 7 of arthropod vectors by movement of vessels, aircraft, and other transport of the Armed Forces arriving
- 8 at or leaving installations in the United States and foreign countries, ports or other facilities where
- 9 arthropod vector-borne diseases are known to exist. The information on the materials and procedures
- 10 for disinsectation can be found in the Military Entomology Operational Handbook (NAVFAC M0-310,
- 11 Army TM 5-632, Air Force AFM 91-16) (U.S. Navy 1972; USAPHC 2010).

13 The military relocation is expected to be accompanied by a significant increase in cargo imports to

14 Guam. Cargo will likely come from the United States rather than countries of concern for ticks carrying

exotic livestock disease. This fact, along with inspection, should adequately mitigate the risk for release

- 16 of disease-carrying ticks through the movement of cargo.
- 17 Low numbers of mosquito vectors have been identified hitchhiking on cargo in numerous studies,
- 18 primarily focused on tires and equipment. Because we expect an increase in cargo coming into the
- 19 Micronesia Region as a result of the relocation, the probability of introduction of vectors will likely
- 20 increase concurrently. While vectors may be introduced, the likelihood that an introduced mosquito will
- 21 be infected with an animal disease agent is reported in multiple studies to be less than 0.1% (Nasci and
- 22 Mitchell 1996; Kramer and Bernard 2001; O'Leary et al. 2004; Reisen et al. 2004).

23 Other Cargo Pathway Release Assessment

The increased risk of release of hazards into the Micronesia Region due to the military relocation through the movement of cargo other than live animals, animal products, or garbage is very low.

26 A6.3.3.9.3 Exposure Assessment: Other Cargo

27 Biological Factors

28 Increased risk for the exposure of livestock or poultry to hazards via mosquitoes introduced by this

29 pathway would require an infected mosquito to find its way aboard a conveyance and survive to release

- 30 a disease agent on Guam. Alternatively, an adult mosquito could lay eggs on that conveyance, and pass
- 31 the agent along to its offspring through its eggs. The eggs would hatch and complete the cycle to
- 32 production of adult mosquitoes that will require exposure to a susceptible animal on Guam and in most
- cases, a competent alternative mosquito host present on the island to maintain infection. Fewer than a
- dozen mosquito species were reported in the Micronesia Region at the beginning of the 20th century,
- 35 and no major disease vectors were present. However, in the course of the last century, this number
- increased four-fold with the introduction of exotic species, such as Aedes albopictus and Aedes aegypti
- 37 (Reeves and Rudnick 1951) and numerous Culex species, which may be competent alternative hosts for

- 1 the etiologic agents of several arboviral diseases of human and animal importance (Lounibos 2002), in
- 2 particular WNV and JEV (Mitchell et al. 1993).

3 **Regional Factors**

4 Mosquitoes released on Guam may be able to bite and infect susceptible populations of wild birds such 5 as pigeons and Eurasian tree sparrows (Passer montanus) that are abundant on Guam, and other known 6 susceptible passerine birds, e.g. the Micronesian starling (Aplonis opaca) and the Marianas crow (Corvus 7 kubaryi). There is evidence of the establishment of exotic vectors as a result of accidental introduction 8 related to human activity; however, circumstantial evidence of a disease outbreak via infected vectors 9 has only been seen in the case of malaria (Lounibos 2002). In the case of WNV, spread is more likely to 10 occur from introduction of an infected live bird transmitting the disease agent to an established 11 competent mosquito vector, such as Aedes albopictus, Ae. vexans and Ochlerotatus japonicus (Turell et

- 12 al. 2005).
- 13 Backyard and feral pigs serve as amplifying hosts for JEV and are present in sufficient numbers to
- 14 establish an outbreak, as occurred in 1990 on Saipan (Paul et al. 1993).

15 Summary

16 Mosquitoes released on Guam will be able to bite and infect susceptible populations of wild birds,

- 17 transmitting arboviruses, including WNV and JEV. Competent alternative mosquito vectors are present
- 18 on Guam, Saipan, and potentially other islands of the Micronesia Region and could sustain infection.
- 19 Susceptible populations of domestic and feral pigs are present and can serve as amplifying hosts for JEV.
- 20 Thus, we conclude that the factors necessary for exposure are present.

21 Other Cargo Pathway Exposure Assessment

The risk of exposure of livestock or poultry to vector hazards released into the Micronesia Region through the movement of cargo other than live animals, animal products, or garbage is medium.

24 A6.3.3.9.4 Consequence Assessment: Other Cargo

25 Biological Consequences

The predominant impacts from the introduction of WNV and JEV would be to humans and to native wild bird populations, with minimal effects on poultry (Ghosh and Basu 2009; OIE 2010d). WNV is a threat to the native wildlife population and may have profound effects on native wild bird populations, resulting in elimination of some susceptible species. Native bird populations on Guam have been severely diminished as a result of invasive species and feral cats and the expected impacts of WNV on remaining native bird populations might result in elimination of some species. Experimental studies have shown that poultry rapidly develop an antibody response capable of neutralizing the virus. Infection in chickens

is typically asymptomatic or with minimal clinical signs and pathology, and no mortality (Senne et al.

- 34 2000).
- 35 Some deaths have been reported in horses from WNV and JEV infection, though the number of clinical
- cases is very low compared to the total number of exposed animals (CFSPH 2007h; OIE 2010d). Because

- 1 of the small number of horses in Guam and relatively low importance of this industry, and the
- 2 availability of effective vaccines to protect horses against the viruses, we conclude that the biological
- 3 consequences for introduction of WNV or JEV to the livestock and poultry industries are negligible.
- 4 As in the continental United States, the major impact of WNV establishment would be to humans. Once
- 5 established in a tropical environment and in the absence of preventive measures, spread would be
- 6 expected to be rapid among human populations with no prior exposure or immunity, as would be the
- 7 case in Guam and throughout the Micronesia Region (Hayes et al. 2005). In humans the ratio of
- 8 asymptomatic to clinical infection is high and the majority of clinical illness would be limited to mild
- 9 febrile disease; however about one of every hundred infected may develop severe neurological disease
- 10 with mortality rates as high as 14% (Madden 2003).
- 11 Establishment of Japanese encephalitis on Guam would also be of consequence to humans, especially to
- 12 children. Annually, up to 50,000 cases of Japanese encephalitis are reported worldwide and more than
- 13 15,000 deaths are reported in eastern and southern Asia. While asymptomatic infection can occur,
- 14 approximately 30% of Japanese encephalitis cases are fatal and nearly half result in permanent
- 15 neurological sequelae (Ghosh and Basu 2009). However, any such introduction might well be short lived.
- 16 In 1990, a rare introduction of Japanese encephalitis on Saipan ended as the population of susceptible
- 17 pigs which serve as amplifying hosts had been infected and developed immunity, and has not recurred
- 18 (Paul et al. 1993).
- 19 Environmental Consequences

Native bird populations on Guam have been severely diminished as a result of invasive species and feral
 cats (Poole 2009). WNV, as with END and HPAI viruses, could decimate remaining populations.

22 Economic Consequences

23 Release and establishment of WNV or JEV would be expected to result in little or no economic loss to 24 the poultry industry or to the few remaining equine operations on Guam; however, significant cost 25 would be incurred for human public health and mosquito vector surveillance, and for vector control to 26 prevent spread throughout the region. A 2005 outbreak of WNV in Sacramento County, California 27 (population 1.3 million) resulted in 163 reported human cases and a response that included emergency 28 aerial spray to control vectors. Costs for aerial spray totaled just over \$700,000 and when added to 29 estimated medical costs and patients' loss in productivity, the total economic impact was estimated at 30 \$2.98 million (Barber et al. 2010).

31 Other Cargo Pathway Consequence Assessment

- 32 The significance of the consequences to Guam of livestock or poultry exposure to hazards released into
- the Micronesia Region through the other cargo pathway is very low.
- 34 The significance of the consequences to the rest of the Micronesia Region of livestock or poultry
- exposure to hazards released into the Micronesia Region through the other cargo pathway is very low.

- 1 The significance of the consequences to the rest of the United States of livestock or poultry exposure to
- 2 hazards released into the Micronesia Region through the other cargo pathway is very low.
- 3 Other Cargo Pathway Risk Estimation
- 4 Because the increased risk of release of hazards into the Micronesia Region due to the military
- 5 relocation through the other cargo pathway is very low, the risk of exposure of livestock and poultry is
- 6 medium, and the significance of consequences of livestock and poultry exposure is very low, we
- 7 conclude that the military relocation-associated overall risk for the other cargo pathway is very low.

8 A6.3.3.10 Conveyances

- 9 In this pathway, we consider the effect of the military relocation on the risk to livestock and poultry
- 10 health through the movement of conveyances, in which vector hazards are transported at large (in the
- 11 absence of vertebrate hosts), into the Micronesia Region. For the purpose of this analysis, conveyances
- 12 are defined as aircraft, maritime vessels, and shipping containers. Vector hazards include mosquitoes,
- 13 ticks, and other arthropods (see Table A6-6). The relocation will be associated with a substantial
- 14 increase in conveyance traffic to the Micronesia Region.

15 A6.3.3.10.1 Hazards Associated with the Conveyances Pathway

16 Conveyances can transport vectors of disease agents. In this analysis, we consider other conveyances to 17 be a potential source of all vectors (see Table A6-6), including vectors for which conveyances may serve 18 as only a minor or theoretical source.

19 A6.3.3.10.2 Release Assessment: Conveyances Pathway

20 Likelihood of Hazard Association

21 Ticks have been found at large in conveyances, including airplanes and containers (USDA-APHIS 2009a).

- 22 Recently, a soft tick of seabirds, Carios capensis (previously, Ornithodoros capensis), was identified as a
- competent vector for transmission of WNV in New Zealand (Spurr and Sandlant 2004; Hutcheson et al.
- 24 2005). It is not known whether the species currently inhabits Guam or other islands in the Micronesia
- 25 Region, though it has been sporadically reported in the past (Kohls 1957); it does occur in Hawai'i
- 26 (Alicata 1948) and seabirds carrying the tick might find their way aboard conveyances.
- 27 The origin of most military personnel coming to Guam as a result of the relocation will be the
- continental United States, and for workers, the Philippines (Jimenez et al. 2009), areas of little concern
- 29 for importation of most important animal disease-transmitting tick species aboard conveyances to
- 30 Guam. Import records confirm that cargo is most likely to be coming from the United States. While there
- 31 is evidence of ticks successfully establishing in tropical island ecosystems, introduction is more likely to
- 32 occur as a result of introduction of infested animals into the region and is considered in the livestock
- and cats and dogs pathways.
- Large flies from the Philippines and much of Asia may find their way aboard vessels. Blowflies, including
- 35 the Old World screwworm (*Chrysomya* spp.), could theoretically reproduce on aircraft, ships, or boats.
- 36 However, reproduction requires rotting flesh or other sources of filth in which to lay eggs and to

- 1 maintain optimal temperature, and a prolonged number of days to complete the life cycle (Bram and
- 2 George 2000). This is a less likely scenario on commercial airlines, commercial ships or military
- 3 conveyances not transporting animals. The lack of reproduction will reduce the vector numbers at the
- 4 destination.
- 5 Based on historical evidence, mosquito vectors are the most likely vectors to be introduced into a new
- 6 area via this pathway. In 1961, the U.S. Public Health Service published comprehensive survey findings
- 7 of insects found in aircraft over a 13 year period. Among the more than 20,000 insects were 92 species
- 8 of mosquito, 51 of which were not known to be present in the United States, Hawai'i, or Puerto Rico.
- 9 Since then several similar reports have echoed these findings (Gratz et al. 2000). Mosquito species
- 10 commonly intercepted from flights of Asiatic origin include *Culex pipiens, Culex quinquefasciatus, Culex*
- 11 tritaeniorhynchus, Ochlerotatus japonicus, Aedes albopictus, Aedes aegypti, and Anopheles subpictus
- *indefinitus* (Joyce 1961; Takahashi 1984; Goh et al. 1985). The variety of mosquitoes on Guam and
- 13 throughout the Micronesia Region increased nearly six-fold from just prior to World War II to the end of
- 14 the Vietnam War, and may be traced to increased air and maritime traffic associated with the rapid
- 15 deployment of troops and equipment (Savidge 1984).
- 16 The survival of mosquitoes in aircraft in empirical and experimental situations has been extensively
- 17 studied. Laird (Laird 1947) reported that mosquitoes can survive an air journey under a variety of
- 18 conditions. He reviewed several studies regarding the ability of mosquitoes to survive air travel. The
- 19 longest survival period recorded aboard aircraft was 6-1/2 days. Furthermore, adult and newly hatched
- 20 mosquitoes can survive and go on to breed and lay eggs in other locations (Laird 1947). Mosquitoes tend
- 21 to remain aboard an airliner despite multiple stopovers. Flights from major Asian countries to Guam are
- 22 on average less than 5 hours. The cabin in modern commercial aircraft is pressurized and kept at an
- ambient temperature, which implies that mosquitoes aboard will be able to survive for the duration of
- 24 the flight.
- Adult insects travel almost exclusively within the fuselage. It seems that they are attracted more to the
- 26 illuminated cabins than to the baggage compartments. The exterior surface and wheel housing are of
- 27 lesser importance (Goh et al. 1985). Several researchers (Sullivan 1958; Russell 1987) have studied
- 28 mosquito survival rates under various conditions in different compartments of jet aircraft. Russell has
- 29 shown that *Cx. quinquefasciatus* can survive on a wheel bay during the course of an international flight
- 30 despite high altitude and external temperatures of less than -40° C.
- A recent U.S. study determined an average of 0.1 mosquitoes may be found aboard an inbound flight
- 32 (Board on Environmental Studies and Toxicology 2002). In the same study, the average number of
- insects recovered per plane ranged from one to 20 and the average percentage of infected aircraft
- 34 ranged from 10 to 100%.
- 35 The primary areas of concern for the risk of introduction of mosquito species to Guam are Southeast
- Asia, Japan, and other Pacific Islands. In a 1974 Japanese study, Joyce and colleagues examined 36
- passenger and seven cargo aircraft, with over half originating in China or Southeast Asia. A total of 24%

- 1 carried pests, including numerous mosquitoes, mainly in aircraft originating from Bangkok, Manila, and
- 2 Hong Kong, which may be attributed to the high prevalence of mosquitoes in these areas (Joyce 1961).
- 3 The regular occurrence of airport malaria in the United States and Europe suggests that aircraft are a
- 4 potential pathway for introduction of exotic mosquitoes and vector-borne diseases (Gratz et al. 2000).
- 5 There is at least one report of airport dengue fever in a German couple who travelled to Hawai'i in 1998
- 6 (Jelinek et al. 1998). According to the authors, the most plausible explanation is that the couple was
- 7 bitten by one or more infected mosquitoes on an aircraft in Hawai'i that originated in an Asian country.
- 8 By contrast, adult mosquitoes are rarely intercepted on maritime vessels. Of the invasive pests and
- 9 exotic mosquitoes that are intercepted, most are found in containers or commodities, such as tires or
- 10 plants. Therefore, the role of maritime conveyances in the introduction of exotic mosquito species is
- 11 mainly the transport of infested goods and materials. As additional evidence, decades of seaport and
- 12 vessel surveillance in Honolulu have not detected adult or larval mosquitoes aboard sea conveyances
- 13 (Joyce 1961); other studies have reported low prevalence of people complaining of mosquitoes and
- 14 other biting insects aboard ferries (Mouchtouri et al. 2008).

15 Traffic Volume

The military relocation is expected to increase the volume of maritime and air traffic in the Micronesia
 Region. Additional data on conveyances are presented elsewhere in this document.

18 Traffic Origin

- 19 Import records confirm that conveyances carrying cargo are most likely to be coming from the United
- 20 States, rather than countries of concern for ticks carrying exotic livestock disease, though Asia is an area
- of concern for the risk of introduction of mosquito species. In 2009, more than half of the imported
- cargo shipments came from the United States (53%), with about 30% and 13% coming from Asia and
- 23 Europe respectively (BSP 2009b; Ferrier 2009; Guam Visitors Bureau 2009).

24 *Mitigations*

- 25 Mosquitoes can be introduced via ships as either eggs, larvae, or adults travelling inside boat cabins or
- 26 shipping containers. Of the invasive pests and exotic mosquitoes that are intercepted, most are found in
- 27 containers or commodities, such as tires or plants, rather than uncontained on maritime vessels. Hitch-
- hiking adult mosquitoes tend to die after a few days. The great distances between the Micronesia
- 29 Region and the continents of Asia and North America further diminish the probability of adult mosquito
- 30 survival (Joyce 1961). Additionally, modern ocean-going vessels have enclosed water supplies and
- 31 covered lifeboats, and offer very little in the way of mosquito breeding possibilities.
- 32 Currently in Guam, as with the rest of the United States, commercial aircraft are not disinsected, nor are
- there specific surveillance activities in place for the detection of mosquitoes in aircraft (Jimenez et al.
- 2009). These circumstances coupled with the expected increase in the number of commercial and
- 35 military flights to Guam mean that there is an increased risk for introduction of invasive mosquitoes.

- 1 Presently, the major risk is flights from Asian countries due to the abundance and diversity of mosquito
- 2 fauna (WHO 1995; Gratz et al. 2000).
- 3 As for military planes, Military Customs Inspections inspectors are trained to look for prohibited animals
- 4 and animal products, and will conduct inspection activities in planes arriving from foreign destinations
- 5 for the presence of insects in cabin areas and spray when necessary. Air Force Joint Instruction (AFJI) 48-
- 6 104, the Quarantine Regulations of the Armed Forces (DoD 1992), incorporate regulations to mitigate
- 7 the risk of introduction and dissemination of arthropod vectors by movement of vessels, aircraft, and
- 8 other transport of the Armed Forces arriving at or leaving installations in the United States and foreign
- 9 countries, ports, or other facilities where arthropod vector-borne diseases are known to exist. The
- 10 information on the materials and procedures for disinsectation can be found in the Military Entomology
- 11 Operational Handbook (NAVFAC M0-310, Army TM 5-632, Air Force AFM 91-16) (U.S. Navy 1972,
- 12 USAPHC 2010).
- 13 There may be specific issues related to contamination of equipment brought into Guam by the military
- 14 related to exercises or deployments. The military has specific decontamination procedures designed to
- 15 mitigate this risk.

16 Summary

- 17 The number of conveyances coming into Guam is expected to rise due to the relocation. Mosquito
- 18 vectors have been identified hitchhiking on cargo in numerous studies, primarily focused on tires and
- 19 equipment. However, the number of mosquitoes found is very low. In addition, it is not clear that
- 20 infected mosquitoes have ever been the vehicle for introduction of an animal disease agent into a
- disease-free country, although there is reason to believe that infected mosquitoes on aircraft and on
- 22 cargo may have spread arboviruses of human significance, including dengue virus and JEV (Mackenzie et
- 23 al. 2004).
- 24 Because we expect an increase in conveyances coming into the Micronesia Region as a result of the
- relocation, the probability of introduction of vectors will likely increase concurrently. While vectors may
- 26 be introduced, the likelihood that the introduced mosquito will be infected with an animal disease agent
- is reported in multiple studies to be less than 0.1% (Nasci and Mitchell 1996; Kramer and Bernard 2001;
- 28 O'Leary et al. 2004; Reisen et al. 2004).
- As described in elsewhere in the document, imports and people associated with the buildup are most
- 30 likely to be coming from the United States rather than countries of concern for ticks carrying exotic
- 31 livestock disease. But over time and in a broader consider, including both civilian and military imports,
- 32 this may change to some degree. While there is evidence of ticks successfully establishing in tropical
- island ecosystems, introduction is most likely to occur as a result of importation of infested animals
- 34 (George et al. 2002).

1 Conveyances Pathway Release Assessment

The increased risk of release of vector hazards into the Micronesia Region due to the military relocation
through the conveyances pathway is very low.

4 A6.3.3.10.3 Exposure Assessment: Conveyances Pathway

Biological Factors

5

6 Increased risk for exposure of livestock or poultry to disease agents via mosquitoes introduced by this 7 pathway would require an infected mosquito to find its way aboard a conveyance and survive to release 8 a disease agent on Guam. Alternatively an adult mosquito could, in some instances, lay eggs on that 9 conveyance, and pass the agent along to its offspring through its eggs. The eggs would hatch and 10 complete the cycle to production of adult mosquitoes that will require exposure to a susceptible animal 11 on Guam and in most cases, a competent alternative mosquito host present on the island to maintain 12 infection. Fewer than a dozen mosquito species were reported in the Micronesia Region at the beginning of the 20th century, and no major disease vectors were present. However, in the course of 13 14 the last century, this number increased four-fold with the introduction of exotic species, such as Aedes 15 albopictus and Aedes aegypti (Reeves and Rudnick 1951) and numerous Culex species, which may be 16 competent alternative hosts for the etiologic agents of several arboviral diseases of human and animal

importance (Lounibos 2002), in particular WNV and JEV (Mitchell et al. 1993).

18 The risk for exposure of livestock or poultry to disease agents via introduced ticks is discussed elsewhere 19 in this document.

20 **Regional Factors**

21 Mosquitoes released onto Guam may be able to bite and infect susceptible populations of wild birds 22 such as pigeons and Eurasian tree sparrows (Passer montanus) that seem to be abundant on Guam and 23 other known susceptible passerine birds, e.g. the Micronesian starling (Aplonis opaca) and the Marianas 24 crow (Corvus kubaryi). There is evidence for the establishment of exotic vectors as a result of accidental 25 introduction from antropogenic activities; however, circumstantial evidence of a disease outbreak via 26 infected vectors was only in the case of malaria (Lounibos 2002). In the case of WNV spread is more 27 likely to occur from introduction of an infected live bird transmitting the disease agent to an established 28 competent mosquito vector, such as Aedes albopictus, Ae. vexans and Ochlerotatus japonicus (Turell et 29 al. 2005).

- 30 Backyard and feral pigs serve as amplifying hosts for JEV and are present in sufficient numbers to
- establish an outbreak, as occurred in 1990 on Saipan (Paul et al. 1993).

32 Summary

- 33 Mosquitoes released on Guam will be able to bite and infect susceptible populations of wild birds,
- 34 transmitting arboviruses, including WNV and JEV. Competent alternative mosquito vectors are present
- 35 on Guam, Saipan, and potentially other islands of the Micronesia Region to sustain infection. Susceptible

- 1 populations of domestic and feral pigs are present which may serve as amplifying hosts for JEV. Thus, we
- 2 conclude that the factors necessary for exposure are present.
- 3 Conveyances Pathway Exposure Assessment
- 4 The risk of exposure of livestock or poultry to vector hazards into the Micronesia Region through the
- 5 movement of conveyances is medium.

6 A6.3.3.10.4 Consequence Assessment: Conveyances Pathway

7 Biological Consequences

- 8 The predominant impacts from the introduction of WNV and JEV would be to humans and to native wild
- 9 bird populations, with minimal effects on poultry (Ghosh and Basu 2009; OIE 2010d). Experimental
- 10 studies have shown that poultry rapidly develop an antibody response capable of neutralizing the virus.
- 11 Infection in chickens is typically asymptomatic or with minimal clinical signs and pathology, and no
- 12 mortality (Senne et al. 2000).
- 13 Some deaths have been reported in horses from WNV and JEV infection, though the number of clinical
- 14 cases is very low compared to the total number of exposed animals (CFSPH 2007h; OIE 2010d). Because

of the small number of horses in Guam and relatively low importance of this industry, and the

- 16 availability of effective vaccines to protect horses against JEV and WNV, we conclude that the biological
- 17 consequences for introduction of WNV or JEV to the livestock and poultry industries are negligible.
- 18 As in the continental United States, the major impact of WNV establishment would be to humans. Once
- 19 established in a tropical environment and in the absence of preventive measures, spread would be
- 20 expected to be rapid among human populations with no prior exposure or immunity, as would be the
- 21 case in Guam and throughout the Micronesia Region (Hayes et al. 2005). In humans the ratio of
- asymptomatic to clinical infection is high and the majority of clinical illness would be limited to mild
- 23 febrile disease; however about one of every hundred infected may develop severe neurological disease
- 24 with mortality rates as high as 14% (Madden 2003).
- 25 Establishment of Japanese encephalitis on Guam would also be of consequence to humans, especially to
- 26 children. Annually, up to 50,000 cases of Japanese encephalitis are reported worldwide and more than
- 27 15,000 deaths are reported in eastern and southern Asia. While asymptomatic infection can occur,
- approximately 30% of Japanese encephalitis cases are fatal and nearly half result in permanent
- 29 neurological sequelae (Ghosh and Basu 2009). However, any such introduction might well be short lived.
- 30 In 1990, a rare introduction of Japanese encephalitis on Saipan ended as the population of susceptible
- pigs which serve as amplifying hosts became infected and developed immunity, and Japanese
- 32 encephalitis has not recurred (Paul et al. 1993).

33 Environmental Consequences

- 34 The spread of WNV in the continental United States has caused a marked decline in the number of
- 35 particular bird species in entire regions, such as the American crow and eastern bluebirds (Rappole et al.

- 1 2000). Native bird populations on Guam have been severely diminished as a result of invasive species
- 2 and feral cats (Poole 2009). WNV, as with END and HPAI viruses, could decimate remaining populations.

3 Economic Consequences

4 Release and establishment of WNV or JEV would be expected to result in little or no economic loss to

- 5 the poultry industry or to the few remaining equine operations on Guam; however, significant cost
- 6 would be incurred for human public health and mosquito vector surveillance, and for vector control to
- 7 prevent spread throughout the region. A 2005 outbreak of WNV in Sacramento County, California
- 8 (population 1.3 million) resulted in 163 reported human cases and a response that included emergency
- 9 aerial spray to control vectors. Costs for aerial spray totaled just over \$700,000 and when added to
- 10 estimated medical costs and patients' loss in productivity, the total economic impact was estimated at
- 11 \$2.98 million (Barber et al. 2010).

12 Conveyances Pathway Consequence Assessment

- 13 The significance of the consequences to Guam of livestock or poultry exposure to hazards released into
- 14 the Micronesia Region through the conveyances pathway is very low.
- 15 The significance of the consequences to the rest of the Micronesia Region of livestock or poultry
- 16 exposure to hazards released into the Micronesia Region through the conveyances pathway is very low.
- The significance of the consequences to the rest of the United States of livestock or poultry exposure to
 hazards released into the Micronesia Region through the conveyances pathway is very low.

19 Conveyances Pathway Risk Estimation

- 20 Because the increased risk of release of hazards into the Micronesia Region due to the military
- relocation through the conveyances pathway is very low, the risk of exposure of livestock and poultry is
- 22 medium, and the significance of consequences of livestock and poultry exposure is very low, we
- 23 conclude that the military relocation-associated overall risk for the conveyances pathway is very low.

24 A6.4 DISCUSSION AND CONCLUSIONS

- 25 A summary of our risk analysis results is presented in Table A7-16.
- 26 We found that any incremental increase in risk for most hazards, specifically related to the relocation,
- 27 was relatively small in all pathways considered, yet highest in those that afforded opportunities to
- 28 thwart existing mitigations via illegal movements. We found that in most cases there were measures in
- 29 place to mitigate the likelihood of the hazard being introduced. However, these same mitigation
- 30 measures could be bypassed by illegal means in certain pathways, or if the measures were inconsistently
- or ineffectively applied. Smuggling of poultry or the illegal importation of food and other animal
- 32 products would bypass the regulations, as might the improper disposal of domestic and international
- 33 garbage. These actions could result in the introduction and spread of foreign animal disease agents to
- 34 susceptible domestic and feral animals. The impact of an outbreak could extend beyond Guam and the
- 35 Micronesia Region, posing a risk for spread to the rest of the United States that could impact trade with

- 1 other countries. These pathways should receive the most attention as plans proceed. Initial
- 2 recommendations follow at the end of this document and are supplemented more extensively in
- 3 preceding sections.

4

	Release assessment			Consequence assessment			
	Legal	Illegal	Exposure		Micronesia	United	Risk
Pathway	introduction	introduction	assessment	Guam	Region	States ^c	estimation
Livestock ^a	Negligible	Negligible	N/A ^b	N/A	N/A	N/A	Negligible
Poultry	Negligible	Very low	Medium	Low	Low	Medium	Low
Non-poultry							
birds	Negligible	Very low	Very low	Low	Low	Medium	Very low
Cats and dogs	Negligible	Negligible	N/A	N/A	N/A	N/A	Negligible
Other							
animals ^d	Low	Low	Low	Very low	Very low	Medium	Low
Humans	Negligible	Negligible	N/A	N/A	N/A	N/A	Negligible
Animal							
products	Negligible	Low	Medium	Low	Low	Medium	Low
Garbage	Negligible	Very low	Medium	Low	Low	Medium	Low
Other cargo	Very low	N/A	Medium	Very low	Very low	Very low	Very low
Conveyances	Very low	N/A	Medium	Very low	Very low	Very low	Very low

Table A7-16: Summary of Risk Analysis Results

^a Domesticated equids.

^b Not applicable. We conducted exposure and consequence assessments only for those pathways for which the release assessment result was non-negligible.

^c Rest of the United States, other than Guam.

9 ^d Reptiles.

10

5

6

7

8

11 In interpreting these results, it is important to note that we did not define a baseline risk, but focused 12 only on that incremental change in risk attributable to the influx of people and the associated changes that will come during the course of the relocation. The inevitable outcome of this approach is the 13 14 paradox that we may conclude a risk to be present or even significant, yet discount it from further 15 consideration if there is not an increase in risk that we can attribute to the military relocation. For 16 example, introduction of a disease hazard by the movement of people to and from Guam, who might 17 unknowingly carry the hazard on their clothing or body, is always a possibility. Yet, if there is not an 18 increase in people coming to Guam from areas at high risk for exposing them to the hazard as a 19 consequence of the military relocation, that risk would not be considered further in this assessment. We 20 also limited our consideration of the impacts to humans and pet dogs, cats, and non-poultry birds, to 21 those consequences that arise from their association with livestock or poultry disease hazards. Thus, 22 there are disease hazards of primary human health importance that are not considered here because 23 they have no association with livestock or poultry health. 24 We based our risk assessment on available data and information that we believe to be accurate to the

- 25 period during which it was collected but which could be subject to change. Data were lacking in a
- number of areas. In those cases, we supplemented with published reports from other parts of the world,
- where available. We assumed that mitigations, including inspection practices and regulatory
- 28 enforcement, were consistently applied and that resources were adequate, at a minimum, to meet

Appendix A: APHIS Terrestrial Risk Assessments

- 1 current demands. Finally, there are related aspects to our risk assessment, including wildlife hazards or
- 2 those risks arising from introduction of invasive species that are not considered here, but are discussed
- 3 in other sections of the document. We encourage the reader to review those sections as well.

4 A6.5 RECOMMENDATIONS

The introduction of many of the diseases of livestock and poultry considered in this risk assessment
could have major consequences to animal and human health throughout the Micronesia Region and far
reaching impact on trade to the rest of the United States. While federal, territorial, and military
regulations serve to mitigate against introduction of hazards, the influx of people and goods associated
with the military relocation will strain current systems for inspection and interdiction of illegal goods.
We have reason to suspect that there may be current deficiencies in the ability of GCQA personnel to

- appropriately inspect cargo, passenger baggage, and conveyances. Further, with the expected arrival of
- 12 increased numbers of pet dogs and cats, we suspect that current resources for inspection and follow-up
- 13 will be overwhelmed.
- 14 Currently, there is no ongoing surveillance for livestock and poultry disease on Guam. Therefore, it is
- 15 difficult to know what disease agents are already present in the Region and to identify the introduction
- 16 of an exotic disease agent. A lack of a diagnostic laboratory in the Region also diminishes the ability to
- 17 detect disease agents. Rapid detection is critical in order to mount a timely response to new disease
- 18 introductions, especially in the case of the highly transmissible exotic diseases considered in this
- 19 assessment.
- 20 Specific recommendations to mitigate the risk of release of livestock and poultry disease hazards include
- 21 measures to address the need for additional resources and improvements in surveillance and
- 22 communication, and to ensure adequate inspection and follow-up.

23 A6.5.1 Staffing and Infrastructure

- 24 Ensure sufficient staffing to accomplish all necessary inspection and quarantine activities in the
- 25 Micronesia Region. Staffing levels will become further strained as a consequence of the military
- relocation as the workload at airports, maritime ports, and mail facility increases. Quarantine officers
- 27 must be adequately trained in all aspects of their jobs and should receive periodic refresher training.
- Ensure availability of necessary equipment. Equipment necessary for effective safeguarding must be
 available to quarantine officers. X-ray machines must be provided where needed. All equipment must be
 maintained in working order over the long term.
- 31 **Provide detector dogs and handlers**. An adequate number of teams must be available at airports for
- 32 screening passenger baggage for animal products.
- 33 **Ensure there are appropriate resources** to implement response plans.

1 A6.5.2 Point-of-entry Activities (Cleaning, Inspection, Treatment)

- 2 Carry out inspection of all arriving conveyances, military and non-military, for illegal animals or animal
- 3 products. In the case of military vessels, either PPQ specialists must be made available to inspect
- 4 military vessels, or GCQA officers must be allowed to inspect military vessels.
- 5 Establish an effective mail inspection system on Guam. For international mail arriving via Hawai'i,
- 6 either ensure adequate level of inspection in Hawai'i or else carry out inspection in Guam. Establish
- 7 effective working relationships to ensure that safeguarding personnel can carry out their
- 8 responsibilities. Safeguarding personnel must have sufficient access to the postal facility.

9 A6.5.3 Regulations, Guidelines, and Compliance

- 10 **Systematically review all guidelines and SOPs** relevant to livestock or poultry disease. Ensure that they
- are clear, complete and detailed. Develop guidelines or SOPs where they are lacking.
- 12 Enforce full compliance with all applicable existing federal and territorial regulations, guidelines, and
- 13 SOPs, and harmonize military guidelines and SOPs with those requirements.
- 14 Develop a hazard response plan in coordination with military and civilian public health authorities for
- 15 those diseases with serious animal health and zoonotic potential.

16 A6.5.4 Education and Training

- 17 **Provide adequate education** about the potential negative consequences of the introduction of an exotic
- 18 livestock or poultry disease, especially with respect to smuggled animal products.
- Facilitate training/education programs regarding changes in livestock and poultry hazards forinspectors.
- 21 **Reinforce enforcement of existing regulations**, such as these:
- Health certificates must accompany imported livestock and such livestock is subject to health
 inspection by the territorial veterinarian and quarantine if needed.
- Imported poultry and eggs must be quarantined, and inspected, and poultry must be vaccinated by the territorial veterinarian for Newcastle disease prior to entry to Guam in accordance with Title 9 of the Guam Administrative Rules and Regulations (9 GARR 1, Division 1, Chapter 1). Use USDA-APHIS-VS import permits for restricted animal products.
- Enforce Guam Administrative Rules and Regulations requiring a permit, health certificate, and
 inspection for imported reptiles (9 GARR 1, Division 1, Chapter 1).
- Enforce current Swine Health Protection regulations requiring cooking of certain types of waste
 prior to feeding to pigs (9 CFR § 166).

1 A6.5.5 Additional Safeguarding Practices

- 2 Develop a system of routine systematic surveillance for livestock and poultry diseases and vector
- 3 hazards.
- 4 **Develop situational monitoring** for the occurrence of foreign animal diseases.
- 5 **Develop procedures** that will allow GCQA and GDOA to react to changing risks posed by arriving
- 6 travelers, cargo, and conveyances, based on countries of origination or embarkation.

7 A6.6 ACKNOWLEDGMENTS

- 8 We gratefully acknowledge the individuals listed below for their assistance during this project, in
- 9 particular preparation of Section A6.6 of this terrestrial RA.
- 10 Paul Bassler, Guam Department of Agriculture
- 11 Dallas Berringer, USDA-APHIS-PPQ
- 12 Anne Brooke and Mark Cruz, Naval Facilities Engineering Command
- 13 Ignacio Dela Cruz, CNMI Department of Lands and Natural Resources
- Lawrence Duponcheel, Northern Marianas College-Cooperative Research, Extension and Education
 Service
- 16 David Fletcher, U.S. Army Veterinary Corps
- 17 Shawn Gumataotao, Office of the Governor of Guam
- 18 Nate Hawley, U.S. Fish and Wildlife Service; and CNMI Department of Lands and Natural Resources
- 19 William Melton, U.S. Department of Defense, Defense Commissary Agency
- 20 Darlene Merfalen, Guam Customs and Quarantine Agency
- 21 Joel Miles, Palau Ministry of Natural Resources, Environment, and Tourism, Bureau of Agriculture
- 22 Ben Pangelinan, Raffaele Sgambelluri, Annette Shimizu, Philip Taijeron and Dennis Santo Tomas, Guam
- 23 Customs and Quarantine Agency
- 24 Tom Poole, Guam Department of Agriculture
- 25 Columb Rigney, USDA-APHIS-PPQ
- 26 James Stanford, U.S. Geological Survey
- 27 Dan Vice and Dana Lujan, USDA-APHIS-Wildlife Services

- 1 John Wichep, FSM Department of Resources and Development
- 2 We would also like to thank all of the individuals who spent time answering our questions and providing
- 3 us information while we were in the Micronesia Region and in follow-up conversations. All of your
- 4 contributions are greatly appreciated.

5

Editors Note: The following sections (A7 through A25) consider some species which either are known invasive species or potential invasive species to micronesia and/or hawai'i. These sections should not be considered as comprehensive for all potential invasive species for the region. These lists should in fact be considered as generic and if fact they actually include species that are already established in parts of the region or which are native to sections of the region. There are various established resources which include information on invasive species for both Micronesia and Hawai'i and these resources should be utilized by policy makers and managers when considering best management practices (for example see the issg ias data set at: http://www.issg.org/).

8

9 A7 EXOTIC PLANT PESTS WITH THE POTENTIAL TO BE INTRODUCED INTO THE 10 MICRONESIA REGION

11 This list contains some plant pests that would cause damage to agricultural crops and native plant

12 species in the Micronesia and Hawai'i if permitted to establish. Structural wood pests, stored-grain

13 pests, and pests of plant pollinators are also included. Shaded rows on the following pages indicate

14 species associated with WPM.

Species	Distribution	Host(s)	References
ARTHROPODS			
Mites			
	e direct feeding dama	age but also frequent	tly vector plant pathogens. Mites are minute and thus difficult to detect. Due to high fecundity
-	_		tal conditions and can rapidly develop resistance to pesticides (Jeppson et al. 1975, Ochoa 2005).
	oved on infested plan		
Acari: Eriophyidae			
Aceria guerreronis	Africa, Central	Cocos nucifera	(Fernando et al. 2003, Navia et al. 2005, Lawson-Balagbo et al. 2007)
Keifer	and South		
	America, India,		
	Sri Lanka United		
	States		
Aceria sheldoni	Africa, Argentina,	Citrus spp.	(CAB 1980, Childers and Achor 1999, Hong et al. 2006)
(Ewing)	Australia, Brazil,		
	China, Hawai'i,		
	Southern Europe,		
	United States,		
	Southeast Asia		
Aceria tulipae	Brazil, China,	Poaceae, Allium	(Somsen and Sill Jr. 1970, Perring 1996, Hong et al. 2006)
(Keifer)	Cuba, Egypt,	spp. <i>, Tulipa</i> spp.	
	Europe, India,		
	Mexico, New		
	Zealand,		
	Thailand, United		
	States		
Aculops lycopersici	Africa, Asia,	Solanaceae	(CABI 1987, Hong et al. 2006, CABI 2007)
(Massee)	Australia,		
	Canada, Central		
	and South		
	America, China,		
	Europe, Hawai'i,		
	Melanesia,		
	Mexico, United		
	States		

1

Phyllocoptruta oleivora (Ashmead)	Africa, Australia, Caribbean, Central and South America, Cook and Fiji Islands, Hawai'i, Mexico, Middle East, United States, Southeast Asia, Southern	<i>Citrus</i> spp.	(CAB 1970, Jeppson et al. 1975, Hong et al. 2006)
Acari: Laelapidae	Europe		
Tropilaelaps clareae Delfinado and Baker	South and Southeast Asia, Philippines	Apis mellifera	(ISSG 2010)
Acari: Tenuipalpidae	2		
<i>Brevipalpus chilensis</i> Baker	Argentina, Chile	Actinidia chinensis, Ampelopsis spp., Annona cherimola, Citrus limon, Diospyros kaki, Ficus spp., Ligustrum spp., Pyrus communis	(Jeppson et al. 1975, González 1989, Prado 1991, Navia and Mendonça 2005, Figueroa 2008)
Brevipalpus lewisi McGregor	Australia, Bulgaria, Egypt, Iran, Japan, Lebanon, Mexico, United States	Citrus spp., Juglans spp., Pistacia spp., Punica granatum	(Baker et al. 1975, Jeppson et al. 1975, Childers et al. 2003, Navia and Mendonça 2005, Namaghi 2010)
Raoiella indica (Hirst)	Caribbean, India, Malaysia, Mauritius, Middle East, Réunion, Philippines	Arecaceae, Musaceae, Zingiberaceae	(Peña et al. 2006, Vásquez et al. 2008, ISSG 2009)

	Venezuela		
Acari: Tetranychidae	2		·
Amphitetranychus	Europe, Middle	Ficus carica,	(Bolland et al. 1998, Navia and Mendonça 2005)
viennensis (Zacher)	East	Plumeria spp.	
Tetranychus evansi	Africa,	Solanaceae,	(Tsagkarakou et al. 2007, Migeon and Dorkeld 2010)
Baker & Pritchard	Caribbean,	Amaranthus spp.,	
	Hawai'i,	Ipomoea batatas,	
	Mediterranean,	Passiflora foetida,	
	South America,	Psidium guajava	
	United States		
INSECTS			
Coleoptera: Bostrich			
			oducts (Liu et al. 2008). Bostrichids are often moved in WPM, timber, and furniture.
Dinoderus minutus	Africa,	Bambusa spp.,	(Chûjô 1958, Stone 1970, Buchelos 1991, CABI 2007, PIER 2010)
(F.)	Caribbean, China,	Dendrocalamus	
	CNMI, Germany,	spp., Manihot	
	Guam, Israel,	spp.,	
	Japan, South	Phyllostachys spp.	
	America, Southeast Asia,		
	United States		
Dinoderus ocellaris	India, New	Bambusa spp.	(Tanaka 1927, Atkinson 1936, Stone 1970, Spilman 1982, CABI 2007, Rajendran and Kumar
Stephens	Guinea,	bumbusu spp.	2008)
Stephens	Philippines		
Heterobostrychus	Cuba, India,	Albizia spp.,	Chûjô 1958, Stone 1970, Woodruff and Fasulo 2006, Benker 2008)
aequalis	Indonesia,	Bambusa spp.,	
(Waterhouse)	Madagascar,	Canarium spp.,	
(,	CNMI, Guam,	Cassia spp.,	
	Malaysia, New	Dalbergia spp.,	
	Guinea,	Dendrocalamus	
	Philippines, Sri	spp.,	
	Lanka, Suriname,	Endospermum	
	United States	spp., Leucaena	
		spp., Mangifera	
		spp., Morus spp.,	
		Poinciana spp.,	

		Pterocarpus spp.,	
		Sterculia spp.,	
		Tectona spp.,	
		Terminalia spp.	
Heterobostrychus	Sub-Saharan	Albizia spp.,	(Stone 1970, Selander 1986, Pasek 2000, Haack 2006, Schabel 2006, PIER 2010)
brunneus (Murray)	Africa, United	Bambusa spp.,	
	States	Canarium spp.,	
		Cedrela spp.,	
		Dendrocalamus	
		spp.,	
		Endospermum	
		spp., <i>Leucaena</i>	
		spp., Mangifera	
		spp., Pterocarpus	
		spp., Sterculia	
		spp. <i>, Tectona</i>	
		spp. <i>, Terminalia</i>	
		spp.	
Heterobostrychus	China, France,	Acacia catechu,	(Hutacharern and Tubtim 1995, Wang et al. 1998, Fassotte 2005, Halbert 2007, Aberlenc 2008,
hamatipennis	Hawai'i, India,	Bambusa spp.,	Benker 2008)
(Lesne)	Japan,	Bombax ceiba,	
	Madagascar,	Garuga pinnata,	
	Malaysia,	Lithocarpus	
	Mauritius,	calanthiformis,	
	Philippines,	Paulownia	
	Thailand	tomentosa	
Lyctus africanus	Africa, India,	<i>Bambusa</i> spp.,	(Stone 1970, Halperin and Geis 1999, Rajendran and Kumar 2008)
Lesne	Israel, Japan,	Dendrocalamus	
	Southeast Asia	spp.	
Sinoxylon anale	Australia, Brazil,	Acacia spp.,	(Stone 1970, Argaman 1987, Pasek 2000, Teixeira et al. 2002, Karnkowski 2006, CABI 2007,
Lesne	China, India,	Albizia spp.,	Krehan 2007)
	Indonesia, New	Casuarina spp.,	
	Zealand,	Dalbergia spp.,	
	Philippines, Saudi	Delonix spp.,	
	Arabia, Sri Lanka,	Eucalyptus spp.	
	Southeast Asia,		
	United States,		
	Venezuela		

Sinoxylon conigerum	China, India, Israel, Italy,	Bambusa spp., Hevea spp.,	(Stone 1970, Filho et al. 2006, Haack 2006, Karnkowski 2006, CABI 2007, Benker 2008)
Gerstaecker	Japan, South	Manihot spp.	
	America,		
	Southeast Asia,		
	Spain, Sub-		
	Saharan Africa,		
	United States,		
	Vietnam		
Sinoxylon crassum	East Africa, India,	Acacia spp.,	(Stebbing 1914, Stone 1970, Singh and Bhandari 1987, Rathore 1995, Gul and Bajwa 1997,
Lesne	Pakistan,	Albizia spp.,	Pasek 2000, Krehan 2007)
	Southeast Asia	Bambusa spp.,	
		Cassia spp.	
Sinoxylon pugnax	Afghanistan, East	Prosopis spp.	(Lesne 1904, Allen 2007b, CABI 2007, PIER 2010)
Lesne	Africa, India, New		
	Guinea		

Coleoptera: Cerambycidae

These beetles are extremely important wood boring pests of live trees. Adults feed on flowers, foliage, and bark; larvae destructively bore into wood (Gillott 1995). Cerambycids are often moved on nursery stock and in WPM.

Anoplophora	China, Hawai'i,	Citrus spp.,	(CABI/EPPO 1997a, Benker 2008)			
chinensis (Forster)	Korea, Malaysia,	Cryptomeria				
	Myanmar,	japonica, Ficus				
	Vietnam	spp., Hibiscus				
		spp., Mallotus				
		spp.				
Ceresium flavipes	China, Hong	Artocarpus spp.,	(Samuelson and Gressitt 1965, Stone 1970, Allen 2001, Allen and Humble 2002)			
(F.)	Kong, Philippines,	Casuarina spp.,				
	Southeast Asia,	Citrus spp., Hevea				
	Taiwan	spp., Streblus spp.				
Curtomerus flavus	Caribbean,	Acacia spp.,	(Linsley 1963, Gressitt and Davis 1972, Sugiura et al. 2008, Peck 2009)			
(F.)	Central and	Bidens spp.,				
	South America,	Eucalyptus spp.,				
	Hawai'i, Japan,	Leucaena				
	Marquesas	leucocephala,				
	Islands,	Nicotiana				
	Philippines,	tabacum, Psidium				
	United States	spp., Sapindus				

		spp.	
Psacothea hilaris (Pascoe)	China, Japan, Taiwan	Ficus spp., Morus spp.	(Allen and Humble 2002, CABI 2007, EPPO 2008)
<i>Rhytidodera bowringii</i> White	China	Anacardium spp., Mangifera spp.	(Stone 1970, FAO 2006b, NAPPO 2006, CABI 2007)
Stromatium barbatum (F.)	Bangladesh, East Africa, India, Myanmar, Pakistan, Sri Lanka	Acacia spp., Bahuinia spp., Citrus spp., Coffea spp., Eriobotrya spp., Grevillea spp., Rosa spp., Tectona spp.	(Stone 1970, CAB 1985, Singh and Bhandari 1987, Phukan et al. 1995, Thakur 1999, Pasek 2000)
Xylotrechus chinensis (Chevrolat)	China, Japan, Korea, Taiwan	<i>Morus</i> spp.	(Gressitt 1951, Benker 2008)
Xystrocera globosa (Olivier)	Australia, Caribbean, Egypt, Hawai'i, Israel, Madagascar, Mauritius, New Guinea, Southeast Asia	Acacia spp., Acrocarpus spp., Adenanthera spp., Adina spp., Albizia spp., Bauhinia spp., Cassia spp., Duabanga spp., Grewia spp., Haematoxylon spp., Paraserianthes spp., Parkia spp., Salmalia spp., Xylia spp.	(Mathew 1987, Friedman et al. 2008)
Coleoptera: Curculio			
Hypothenemus hampei	Hawai'I, Africa, South and Central America	Rubiaceae	(Vega et al. 2009; Burbano et al. 2011)

Coleoptera: Chryson	nelidae		
There are over 35,00	0 described species	of Chrysomelids (leaf	beetles). Adults feed on leaves and flowers, and larvae feed on leaves, roots, or stems (Gillott
1995). Leaf beetles a	re often moved in in	fested plant material	, particularly in ornamental plants.
Brontispa longissima Gestro	Australia, Cambodia, China Indonesia, Laos, Malaysia, The Maldives, Myanmar, New Guinea, Philippines, Singapore, Taiwan, Thailand, Vietnam	Arecaceae	(Sankaran 2007, ISSG 2009)
<i>Diabrotica balteata</i> Leconte	Central America, Mexico, South America, United States	Cucurbitaceae, Ipomoea spp., Manihot esculenta, Phaseolus vulgaris, Solanaceae	(Peña and Waddill 1982, CABI 2007)
Diabrotica undecimpunctata Mannerheim	Bermuda, Canada, Central America, Mexico, United States	Cucurbitaceae, Ipomoea spp., Phaseolus vulgaris	(Foster and Brust 1995, CABI 2007)
Diabrotica virgifera LeConte	Canada, Central America Europe, Mexico, United States	Cucurbitaceae, Glycine max, Helianthus annuus, Zea mays	(CABI/EPPO 1997d, EPPO 2006a, Ciosi et al. 2008, Gray et al. 2009, Meinke et al. 2009)
Microtheca ochroloma Stål	South America, United States	Brassica spp., Raphanus sativus, Rosa spp., Zea mays	(Balsbaugh Jr. 1978, Fasulo 2010)

Coleoptera: Curculionidae

There are over 40,000 species in Curculionidae. Most larvae and adults feed on plant parts including fruits, nuts, stems, and roots. Many Curculionids are very serious plant pests. For example, the red palm weevil, *Rhynchophorus ferrugineus*, a devastating pest of various palm species, has been introduced into several parts of the world; it is not known to occur in Micronesia.

Diaprepes abbreviatus (L.)	Caribbean, United States	Carica papaya, Citrus spp., Ipomoea batatas, Psidium guajava, Saccharum officinarum, Solanum tuberosum	(Ascunce et al. 2009, Weissling et al. 2009)
<i>Metamasius callizona</i> (Chevrolat)	Guatemala, Mexico, United States	Bromeliaceae, Ananas comosus	(Cooper 2008, Frank and Fish 2008, Larson and Frank 2009)
Rhynchophorus ferrugineus (Olivier)	Africa, Asia, Australia, India, Middle East, Spain	Arecaceae, especially <i>Cocos</i> <i>nucifera</i> and <i>Phoenix</i> spp.	(Kehat 1999, CABI 2007)
Rhynchophorus palmarum (L.)	Caribbean, Central and South America, Mexico	Arecaceae	(EPPO 2005a)
	e (<i>Aethina tumida</i>) fe		ney, burrowing through honey combs and causing damage to bee colonies. Small hive beetles guipment, and soil (Neumann and Elzen 2004).
Aethina tumida Murray	Africa, Australia, Canada, Egypt, Mexico, Portugal, United States	Apis mellifera, Bombus spp.	(Neumann and Elzen 2004)
Coleoptera: Scaraba Scarabaeid adults ca material.		feeding pests; larvae	damage plant roots (Gillott 1995). These beetles may be introduced in infested propagative
Oryctes rhinoceros (L.)	Asia, Australia, Fiji, Guam, Hawai'iIndonesia , Palau, Southeast Asia, New Guinea,	Arecaceae	(ISSG 2010)

	Tonga, Vanuatu, Wallis		
Papuana spp.	Papua New Guinea, Solomon Islands, Vanuatu, Fiji and Kiribati	Colocasia, Musa, Canna, Xanthosoma, Solanum, Pandanus, Angiopteris, and Cocos	(SPC 1987; Aloalii et al. 1980)
Cyclocephala pasadenae (Casey)	Hawai'i, Mexico, United States	Poaceae	(Bauernfeind 2001, Jameson et al. 2009, Ratcliffe 2009)

Coleoptera: Scolytidae

Scolytids are very small wood boring beetles (Anderson and Burgin 2002). They complete almost their entire life cycle in the bark or the wood of trees (Rudinsky 1962), making them difficult to detect. Of the total tree mortality in the United States caused by insects, more than 60% is attributable to species of Scolytidae. Scolytidae often vector plant pathogenic fungi. Scolytidae are most frequently intercepted in WPM, but may also be moved in propagative materials and wooden handicrafts.

Coccotrypes dactyliperda (F.)	Australia, Cuba, Egypt, Hawai'i, India, Israel, Japan, Mexico, Panama, South America, Southeast Asia, Sudan, United States	Arecaceae	(Wood 1982, Atkinson and Peck 1994, El-Sherif et al. 1998, Holzman et al. 2009)
Cyrtogenius brevior (Eggers)	Japan	Dipterocarpus spp., Mangifera spp.	(Bright and Skidmore 1997, Brockerhoff et al. 2003)
Hypocryphalus mangiferae Eggers	Brazil	Mangifera spp.	(Stone 1970, Haack 2001, CABI 2007)
Hypothenemus birmanus (Eichhoff)	Singapore	Manilkara spp.	(Stone 1970, Haack 2001, CABI 2007)
Xyleborinus saxeseni (Ratzeburg)	Australia, Ecuador, South Africa, United	Eucalyptus spp., Juglans spp., Persea spp.	(Stone 1970, Brockerhoff et al. 2003, HEAR 2004, CABI 2007, Haack and Petrice 2009)

	States		
<i>Xyleborus affinis</i> Eichhoff	Africa, Brazil, United States	Dracaena spp., Juglans spp. Macadamia spp., Saccharum spp.	(Stone 1970, Brockerhoff et al. 2003, HEAR 2004, CABI 2007)
<i>Xyleborus glabratus</i> Eichhoff	Bangladesh, India, Japan, Myanmar, Taiwan, United States	Lauraceae, including Persea americana	(Rabaglia et al. 2006, Fraedrich et al. 2007, Cognato 2008, Harrington et al. 2008, Mayfield et al. 2008, Goldberg and Heine 2010)
Xyleborus perforans (Wollaston)	Africa, Asia, New Guinea, Philippines, South America	Citrus spp., Cocos spp., Eucalyptus spp., Mangifera spp., Persea spp.	(Stone 1970, Brockerhoff et al. 2003)
Xyleborus similis Ferrari	Africa, Asia, Australia, FSM, New Guinea, United States	Artocarpus spp., Durio spp., Ficus spp., Mangifera spp., Theobroma spp.	(Stone 1970, Brockerhoff et al. 2003, HEAR 2004, Rabaglia et al. 2006, CABI 2007)
Xyleborus volvulus (F.)	United States	Acacia spp., Bauhinia spp., Citrus spp., Cocos spp., Terminalia spp.	(Stone 1970, Brockerhoff et al. 2003, CABI 2007)
Xylosandrus crassiusculus (Motschulsky)	Africa, Hong Kong, United States	Coffea spp., Eucalyptus spp., Persea spp.	(Stone 1970, Bright and Skidmore 1997, Brockerhoff et al. 2003, HEAR 2004, LaBonte et al. 2005, CABI 2007)
Xylosandrus morigerus (Blandford)	Asia, Europe, Africa, United States, Mexico, Central America, South America, Australia, Guam, CNMI, FSM	Coffea spp., Dendrobium spp., Persea spp., Tectona spp., Theobroma spp.	(Stone 1970, Bright and Torres 2006, CABI 2007)

Diptera: Tephritidae			
			damage. Fruit flies are introduced into new areas in infested fruit (White and Elson-Harris 1992).
Bactrocera	Asia, Guam,	Cucurbitaceae,	(ISSG 2010)
cucurbitae	Hawai'i, Kenya,	Carica papaya,	
(Coquillett)	Mauritius, New	Phaseolus	
	Guinea, Tanzania	vulgaris, Vigna	
		ungiculata	
Bactrocera dorsalis	Asia, French	Annona	(USDA-APHIS-PPQ 1982, Allwood et al. 1999, SPC 2002, Iwaizumi 2004, Aketarawong et al.
(Hendel)	Polynesia,	squamosa,	2007, Chen et al. 2007)
	Hawai'i	Capsicum spp.,	
		Solanum	
		lycopersicon,	
		Mangifera indica,	
		Musa paradisiaca,	
		Psidium guajava	
Bactrocera	Australia, FSM,	Achras sapota,	(Hollingsworth et al. 2003, GDOA 2005, Sengebau et al. 2005)
frauenfeldi	Kiribati, Nauru,	Annona muricata,	
(Schiner)	New Guinea,	Artocarpus spp.,	
	Palau, RMI,	Averrhoa	
	Solomon Islands	carambola,	
		Barringtonia	
		edulis, Carica	
		papaya, Citrus	
		spp., Diospyros	
		spp., Eugenia	
		uniflora,	
		Fortunella	
		japonica,	
		Inocarpus fagifer,	
		Mangifera indica,	
		Persea	
		americana,	
		Psidium guajava,	
		Syzygium	
		malaccense,	
		Terminalia spp.,	
		Trichosanthes	
		cucumerina	

Bactrocera	Africa, Bhutan,	Annona spp.,	(Drew et al. 2005, Mwatawala et al. 2006, White 2006, Drew et al. 2007, Rwomushana et al.
invadens Drew,	Sri Lanka	Carica papaya,	2008)
Tsuruta, & White		Chrysophyllum	
		albidum, Citrullus	
		lanatus, Citrus	
		spp., Cucumis	
		spp., Diospyros	
		montana,	
		Dracaena	
		steudneri,	
		Eriobotrya	
		japonica,	
		Mangifera indica,	
		Musa spp., Persea	
		americana,	
		Psidium guajava,	
		Sclerocarya	
		birrea, Spondias	
		cytherea,	
		Solanum	
		lycopersicum,	
		Strychnos	
		mellodora,	
		Terminalia	
		catappa	
Bactrocera	China, Hawai'i,	Baccaurea	(White and Elson-Harris 1992, Shimizu et al. 2007)
latifrons (Hendel)	India, Japan,	motleyana,	
	Laos, Malaysia,	Capsicum	
	Pakistan, Sri	annuum, Solanum	
	Lanka, Taiwan,	spp.	
	Thailand		
Bactrocera	Brunei, Malaysia,	Mangifera indica,	(Drew and Hancock 1994, CABI/EPPO 1997b, Iwaizumi 2004, GDOA 2005, Sengebau et al. 2005,
occipitalis (Bezzi)	Palau, Philippines	Psidium guajava	Chen et al. 2007)
Bactrocera	Palau, Philippines	Artocarpus	(Drew and Hancock 1994, CABI/EPPO 1997b, Iwaizumi 2004, GDOA 2005, Sengebau et al. 2005,
philippinensis Drew		communis,	Chen et al. 2007, USDA NRCS 2009)
and Hancock		Averrhoa	
		carambola, Carica	
		papaya, Citrus	

		madurantia	
		madurensis,	
		Mangifera indica,	
		Pouteria duklitan,	
		Psidium guajava,	
		Syzygium	
		malaccensis	
Bactrocera	China, Japan,	Solanaceae,	(Ohno et al. 2006, CDFA 2009)
<i>scutellata</i> (Hendel)	Malaysia,	Cucumis sativa,	
	Taiwan, Thailand	Cucurbita spp.,	
		Trichosanthes	
		spp.	
Bactrocera	China,	Diplocyclos	(Chang et al. 2003, Ohno and Tamura 2008)
synnephes	Philippines,	palmatus, Luffa	
(Hendel)	Taiwan, Thailand	cylindrica,	
		Melothria	
		formosana	
Bactrocera tryoni	Australia, Cook	Annona spp.,	(White and Elson-Harris 1992, ISSG 2009)
(Froggatt)	Islands, French	Capsicum	
	Polynesia, New	frutescens, Carica	
	Caledonia,	papaya, Citrus	
	Pitcairn	spp., Coffea	
		arabica, Ficus	
		spp., Mangifera	
		indica, Morus	
		spp., Musa	
		acuminata,	
		Opuntia ficus-	
		indica, Passiflora	
		spp., Persea	
		americana,	
		Phoenix	
		dactylifera,	
		Psidium spp.,	
		Solanum spp.	
Bactrocera zonata	Egypt, India,	Carica papaya,	(White and Elson-Harris 1992, White 2006, Duyck et al. 2008)
(Saunders)	Indonesia, Laos,	Citrus spp.,	(
(Libya, Mauritius,	Mangifera indica,	
	Middle East, Sri	Momordica	
		momoralea	

	Lanka, Thailand,	charantia,	
	Vietnam	Phoenix	
		dactylifera,	
		Psidium guajava,	
		Punica granatum,	
		Terminalia	
		catappa	
Ceratitis capitata	Australia,	Carica spp.,	(ISSG 2010)
(Wiedemann)	Hawai'i,	Diospyros spp.,	
	Mediterranean,	Mangifera spp.,	
	North Africa,	Musa spp., Persea	
	South America,	spp.	
	United States		
Ceratitis rosa	Sub-Saharan	Capsicum	(White and Elson-Harris 1992, Duyck et al. 2008)
Karsch	Africa	frutescens, Carica	
		papaya, Citrus	
		spp., Coffea	
		arabica, Ficus	
		carica, Garcinia	
		mangostana,	
		Litchi chinensis,	
		Mangifera indica,	
		Persea	
		americana,	
		Psidium guajava,	
		Solanum spp.	

Hemiptera: Aleyrodidae

Aleyrodidiae (whiteflies) damage plants through direct feeding and also vector plant viruses. Whiteflies are introduced to new areas on infected plant material (Martin et al. 2000). After introduction into a new area whitefly populations often undergo rapid population growth (Byrne and Bellows Jr. 1991).

Aleurotrachelus	Caribbean, FSM,	Annona spp.,	(Mound and Halsey 1978, Peña and Bennett 1995, SPC 2005)
trachoides (Back)	Guyana, Peru,	Bidens pilosa,	
	Réunion, Tahiti	Capsicum	
		frutescens,	
		Casuarina spp.,	
		Datura spp.,	
		Dioscorea spp.,	
		Duranta erecta,	

		Ipomoea batatas,	
		Morinda citrifolia,	
		Solanum spp.,	
		Tectona grandis,	
		Piper metisticum	
		(host)	
Paraleyrodes	Bermuda, China,	Annona glabra,	
pseudonaranjae	Hawai'i, United	Calophyllum	
Martin	States	inophyllum, Citrus	
		spp., Mangifera	
		indica, Morinda	
		citrifolia,	
		Rhododendron	
		pulchrum	
Trialeurodes	Africa, Australia,	Brassica oleracea,	(Mound and Halsey 1978, Martin et al. 2000, McKee et al. 2009)
vaporariorum	Canada, Central	Citrus spp.,	
(Westwood)	and South	Cucurbita spp.,	
	America,	Diospyros spp.,	
	Caribbean,	Hibiscus spp.,	
	Mexico, Hawai'i,	Ipomoea spp.,	
	Europe, South	Lonicera spp.,	
	Asia, United	Nerium oleander,	
	States	Passiflora spp.,	
		Persea	
		americana,	
		Pittosporum	
		eugenioides,	
		Psidium guajava,	
		Rhododendron	
		spp., Solanum	
		spp.	
	•		
Hemiptera: Aphidic	lae		
		d host ranges, and me	ove readily with imported horticultural commodities (Messing et al. 2007). Aphids cause direct
feeding damage and	d vector many plant v	viruses.	
Acyrthosiphon ilka	Middle East,	Asteraceae,	(Blackman and Eastop 2000)
Mordvilko	Mediterranean,	Brassicaceae,	
	Southern Russia	Linaceae,	
	•	•	

		Papaveraceae,	
		Thymelaeaceae	
Acyrthosiphon kondoi Shinji	Argentina, Asia, Australia, Chile, Hawai'i, New Zealand, United States	Fabaceae	(Rethwisch 1989, Blackman and Eastop 2000)
Aphis coreopsidis (Thomas)	North, Central, and South America	Asteraceae, Malvaceae	(Blackman and Eastop 1994)
Aphis menthaeradicis Cowen	United States	Artemisia spp., Aster spp., Mentha spp., Taraxacum spp.	(Blackman and Eastop 2000)
<i>Aphis nasturtii</i> Kaltenbach	Asia, Chile, Ethiopia, Europe, Kenya, North America, South Africa	Solanaceae, Brassicaceae, Polygonaceae	(Blackman and Eastop 2000)
Aulacorthum circumflexum (Buckton)	Hawai'i	Pinopsida spp., Pteridophyta spp.	(Beardsley Jr. 1979, Blackman and Eastop 2000)
Aulacorthum magnoliae (Essig & Kuwana)	China, India, Japan, Korea	Cucurbitaceae, Citrus spp.	(Blackman and Eastop 2000)
Aulacorthum solani (Kaltenbach)	Africa, Asia, Australia, Central America, Europe, South America, United States	Glycine max, Solanum tuberosum	(Beardsley Jr. 1979, Blackman and Eastop 2000)
Brachycaudus helichrysi (Kaltenbach)	Africa, Asia, Central America, Europe, New Zealand, South America, United States	Asteraceae, Boraginaceae, Cucurbitaceae, Fabaceae, Polygonaceae, Rosaceae, Saxifragaceae,	(Beardsley Jr. 1979, Blackman and Eastop 2000, CABI 2007)

		Scrophulariaceae	
Cavariella aegopodii (Scopoli)	Asia, Australia, Europe, Hawai'i	Apiaceae	(Beardsley Jr. 1979, Blackman and Eastop 2000)
Cerataphis orchidearum (Westwood)	Africa, Asia, Central America, Hawai'i	Orchidaceae	(Beardsley Jr. 1979, Blackman and Eastop 2000)
<i>Dysaphis apiifolia</i> (Theobald)	Africa, Australia, Central Asia, Europe, Middle East, North and South America	Apiaceae	(Blackman and Eastop 2000)
Dysaphis foeniculus (Theobald)	Africa, Australia, Mediterranean, Middle East, North and South America, South Asia	Apiaceae, Polygonaceae	(Blackman and Eastop 2000)
<i>Dysaphis tulipae</i> (Boyer de Fonscolombe)	India, Jordan, United Kingdom, United States	Araceae, Iridaceae, Liliaceae, Musaceae	(Beardsley Jr. 1979, Blackman and Eastop 2000, CABI 2007)
Greenidea mangiferae Takahashi	Taiwan	Euphoria longans, Mangifera indica	(Blackman and Eastop 2000)
<i>Greenidea psidii</i> van der Goot	Asia, Central America, Hawai'i, United States	Clusiaceae, Juglandaceae, Loranthaceae, Lythraceae, Moraceae, Myrtaceae, Rhamnaceae, Rutaceae	(Beardsley 1995, Blackman and Eastop 2000, Halbert 2004, Pérez Hidalgo et al. 2009)
Hyadaphis coriandri (Das)	Africa, Central and South Asia, Mediterranean, Middle East, Peru, United	Amaranthaceae, Apiaceae, Fabaceae, Lamiaceae	(Blackman and Eastop 2000)

	States		
Hyadaphis foeniculi (Passerini)	Egypt, Europe, Middle East, South America, United States	Daucus carota, Foeniculum vulgare, Petrosalinum spp., Solanum tuberosum, Viburnum spp.	(Smith and Cermeli 1979, CABI 2007, Kavallieratos et al. 2007, Kaygin et al. 2009)
Hyperomyzus lactucae (L.)	Australia, Central and South Asia, Europe, Hawai'i, Japan, Mediterranean, Middle East, North and South America	Sonchus spp.	(Beardsley Jr. 1979, Blackman and Eastop 2000, CABI 2007)
Macrosiphoniella sanborni (Gillette)	Asia, Central America, Europe, South America, United States	Asteraceae	(Beardsley Jr. 1979, Blackman and Eastop 2000, CABI 2007)
Macrosiphum euphorbiae (Thomas)	Africa, Asia, Australia, Canada, Central America, Europe, Mexico, New Zealand, South America, United States	Solanaceae	(Beardsley Jr. 1979, Blackman and Eastop 2000, CABI 2007)
Macrosiphum rosae (L.)	Africa, Asia, Australia, Canada, Europe, Mexico, New Zealand, South America, United States	Dipsacaceae, Onagraceae, Rosaceae, Valerianaceae	(Blackman and Eastop 2000, CABI 2007)
<i>Melanaphis</i> <i>sacchari</i> (Zehntner)	Australia, Central and South America, Hawai'i,	Poaceae	(Blackman and Eastop 2000, White et al. 2001)

	South Africa, Southeast Asia, United States		
<i>Melanaphis sorghi</i> (Theobald)	Africa, Asia, Middle East	Saccharum spp., Sorghum spp., Zea mays	(Blackman et al. 1990)
Metopolophium dirhodum (Walker)	Africa, Australia, Japan, North and Central America, West and Central Asia	Poaceae	(Blackman and Eastop 2000, CABI 2007)
<i>Metopolophium festucae</i> (Theobald)	Europe	Poaceae	(Blackman and Eastop 2000)
<i>Myzus ascalonicus</i> Doncaster	Canada, Europe, New Zealand, Russia, United States	Polyphagous on many vegetable crops including Allium spp., Beta vulgaris, Fragaria spp., Solanum spp.	(Hill 1983, CABI 2007, Verbeek et al. 2010)
<i>Myzus ornatus</i> Laing	Africa, Australia, Central America, Europe, Mediterranean, South America, United States	Asteraceae, Bignonaceae, Labiatae, Polygonaceae, Primulaceae, Rosaceae, Violaceae	(Beardsley Jr. 1979, Blackman and Eastop 2000)
Neotoxoptera oliveri (Essig)	Africa, Australia, Bermuda, Brazil, Korea, Mexico, New Zealand, Panama, Pakistan, Portugal, United States	Allium cepa, Stellaria media, Viola spp.	(Blackman and Eastop 2000)
Ovatus	Africa, Europe,	Lamiaceae	(Beardsley Jr. 1979, Blackman and Eastop 2000)

crataegarius	Hawai'i, Mexico,		
(Walker)	United States		
Patchiella reaumuri (Kaltenbach)	Bulgaria, Balkan States, Hawai'i, Solomon Islands, Turkey, Western Europe	Araceae	(Blackman and Eastop 2000)
Pemphigus populitransversus Riley	Azores, North and South America, South Africa	Brassicaceae	(Blackman and Eastop 2000)
Rhopalosiphoninus latysiphon (Davidson)	Africa, Australia, Europe, Hawai'i, North and South America, South Asia	Apocynaceae, Convolvulaceae, Iridaceae, Liliaceae, Myrtaceae, Poaceae, Rosaceae, Solanaceae, Urticaceae	(Beardsley Jr. 1979, Blackman and Eastop 2000)
Rhopalosiphoninus staphylaeae (Koch)	Africa, Australasia, Europe, North America, Peru	Iridaceae, Liliaceae	(Blackman and Eastop 2000)
Rhopalosiphum padi (L.)	Africa, Asia, Australia, Canada, Europe, Mexico, Hawai'i, New Zealand, Puerto Rico, South America, United States	Cyperaceae, Iridaceae, Juncaceae, Poaceae, Typaceae	(Beardsley Jr. 1979, Blackman and Eastop 2000, CABI 2007)
Schizaphis graminum (Rondani)	Africa, Asia, North, Central and South America, Southern Europe	Poaceae	(Blackman and Eastop 2000)

Schizaphis	Africa, Asia,	Arecaceae,	(Blackman and Eastop 2000)
rotundiventris	Australia,	Cyperaceae	
(Signoret)	Hawai'i,		
	Southern Europe,		
	United States		
Sipha flava	Azores, Western	Arecaceae,	(Beardsley et al. 1992, Blackman and Eastop 2000)
(Forbes)	hemisphere	Cyperaceae	
Sitobion luteum	Australia, Central	Orchidaceae	(Beardsley Jr. 1979, Blackman and Eastop 2000)
(Buckton)	and South		
	America, Europe,		
	Fiji, Hawai'i,		
	India,		
	Madagascar,		
	Mauritius,		
	Singapore, Tahiti,		
	United States		
Sitobion miscanthi	Australia, Cook	Poaceae,	(Beardsley Jr. 1979, Blackman and Eastop 2000, CABI 2007)
(Takahashi)	Islands, Fiji,	Polygonaceae	
()	Hawai'i,		
	Southeast Asia,		
	Tahiti, Tonga		
Tetraneura	Africa, Asia,	Poaceae	(Blackman and Eastop 2000)
nigriabdominalis	Australia,		
(Sasaki)	Europe, New		
	Zealand, South		
	America, United		
	States		
Tetraneura ulmi	Eastern Siberia,	Poaceae	(Blackman and Eastop 2000)
(L.)	Europe, North		
	America, West		
	and Central Asia		
Therioaphis trifolii	Asia, Australia,	Astragalus spp.,	(Beardsley Jr. 1979, Blackman and Eastop 2000, CABI 2007)
(Monell)	Hawai'i, Japan,	Lotus spp.,	
	Mexico, South	Medicago spp.,	
	Africa, South	Melilotus spp.,	
	America, United	Onobrychis spp.,	
	States	Ononis spp.,	
		Trifolium spp.	

<i>Toxoptera odinae</i> (van der Goot)	Asia, Sub- Saharan Africa	Anacardiaceae, Araliaceae, Caprifoliaceae, Ericaceae, Pittosporaceae, Rubiaceae, Rutaceae	(Blackman and Eastop 2000)
Wahlgreniella nervata (Gillette)	Africa, England, Hawai'i, North and South America, Pakistan	<i>Rosa</i> spp.	(Beardsley Jr. 1979, Blackman and Eastop 2000)
Hemiptera: Coccida	9		
•		concealed places on r	plants and are frequently transported on commodities and plant materials (Miller et al. 2002).
			eed serious problems when introduced into new areas (Miller et al. 2005).
Ceroplastes	Brazil, Canary	Polyphagous	(Miller and Miller 2003, Ben-Dov et al. 2009)
, actiniformis Green	Islands, Egypt,	// 0	
-	India, Indonesia,		
	Israel, Sri Lanka		
Ceroplastes	Africa	Citrus spp., Coffea	Ben-Dov et al. (2009) (Miller and Miller 2003)
<i>brevicauda</i> Hall		spp.	
Ceroplastes	Caribbean,	Citrus spp.,	(Ben-Dov et al. 2009)
cirripediformis	Hawai'i,	Ipomoea batatas,	
Comstock	Indonesia,	Mangifera indica,	
	Mexico, South	Passiflora edulis,	
	America,	Psidium guajava,	
	Southern Europe,	Solanum	
	United States	melongena	
Ceroplastes	Africa, Australia,	Citrus spp., Coffea	(Miller and Miller 2003, CABI 2007, Ben-Dov et al. 2009)
destructor	India, New	arabica, Diospyros	
Newstead	Guinea, New	kaki, Psidium	
	Zealand	guajava	
Ceroplastes	Africa, Australia,	Polyphagous on	(Ben-Dov et al. 2009)
floridensis	Caribbean,	tropical fruits in	
Comstock	Central and	at least 69 plant	

South America,	families	
West, South, and		
Southeast Asia		
South America	Citrus spp.,	(Miller and Miller 2003, Ben-Dov et al. 2009)
	Diospyros kaki,	
	Psidium guajava,	
	Punica granatum	
Central and East	Citrus spp.	(Miller and Miller 2003, Ben-Dov et al. 2009)
Asia, England,		
		(Miller and Miller 2003, Ben-Dov et al. 2009)
Asia		
-	Polyphagous	(Miller and Miller 2003, Ben-Dov et al. 2009)
		(Miller and Miller 2003, CABI 2007, Ben-Dov et al. 2009)
,		
,		
United States		
Asia Australia		(Miller and Miller 2003, Ben-Dov et al. 2009)
	-	
	Mangifera indica,	
	ivianairera inaica	
	Southeast Asia South America Central and East	Europe, Hawai'i, United States, West, South, and Southeast AsiaCitrus spp., Diospyros kaki, Psidium guajava, Punica granatumCentral and East

Philephedra	Africa,	Annona spp.,	(Miller and Miller 2003, Ben-Dov et al. 2009)
tuberculosa	Caribbean,	Carica papaya,	
Nakahara & Gill	Central and	Citrus spp.,	
	South America,	Mangifera indica,	
	Mexico, United	Persea	
	States	americana,	
		Pouteria sapota,	
		Psidium guajava	
Protopulvinaria	Caribbean,	Carica papaya,	(Miller and Miller 2003, Ben-Dov et al. 2009)
pyriformis	Central and	Citrus spp.,	
(Cockerell)	South America,	Hibiscus sinensis,	
	Israel, Mexico,	Mangifera indica,	
	Southern Europe,	Musa cavendishi,	
	United States	Passiflora spp.,	
		Persea	
		americana,	
		Plumeria spp.,	
		Psidium guajava	
Pulvinaria	Australia,	Citrus spp.,	(Ben-Dov et al. 2009)
floccifera	Canada,	Nerium spp.,	
(Westwood)	Caribbean,	Psidium guajava	
	Europe, Mexico,		
	South Africa,		
	South America,		
	Southeast Asia,		
	United States		
Saissetia miranda	Caribbean,	Citrus spp., Cocos	(Ben-Dov et al. 2009)
(Cockerell &	Central and	nucifera,	
Parrott)	South America,	Mangifera indica,	
	Hawai'i, India,	Nerium oleander,	
	Indonesia,	Persea	
	Mexico, South	americana,	
	Africa, South	Plumeria spp.,	
	Pacific Islands,	Psidium guajava	
	United States		
Saissetia neglecta	Caribbean,	Annona muricata,	(Ben-Dov et al. 2009)
De Lotto	Central and	Citrus spp., Coffea	
	South America,	arabica,	

	Mexico, United	Mangifera indica,	
	States, Vanuatu	Manihot	
		esculenta,	
		Manilkara zapota,	
		Musa spp.,	
		Psidium guajava,	
		Tamarindus indica	
Vinsonia stellifera	Africa, Australia,	Citrus spp., Cocos	(Ben-Dov et al. 2009)
(Westwood)	Caribbean,	nucifera, Eugenia	
(,	Netherlands,	jambos, Garcinia	
	New Guinea,	mangostana,	
	South America,	Mangifera indica,	
	Southeast Asia,	Musa spp., Persea	
	Taiwan, United	americana,	
	States	Plumeria	
		acutifolia	
infested propagative		Citrus and Cases	
Aulacaspis	Africa, Asia,	Citrus spp., Cocos	(Miller et al. 2005, CABI 2007)
tubercularis	Australia, Central	nucifera,	
Newstead	America, India,	Cucurbita spp.,	
	South America,	Mangifera indica,	
	United States	Persea	
		americana,	
		Pittosporum	
		undulatum	
Auscalaspis	Caribbean, CNMI,	Cycadaceae,	(ISSG 2010)
<i>yasumatsu</i> Takagi	France, Guam,	Stangeriaceae,	
	Hong Kong, New	Zamiaceae	
	Zealand, Palau,		
	Singapore,		
	Taiwan, United		
	States		
Aonidiella aurantii	Africa, Australia,	Acacia spp.,	(Miller et al. 2005, CABI 2007, Ben-Dov et al. 2009)
<i>Aonidiella aurantii</i> (Maskell)		Acacia spp., Agave spp., Ambrosia	(Miller et al. 2005, CABI 2007, Ben-Dov et al. 2009)

	Mexico, Middle	artomicijfalia	
		artemisiifolia,	
	East, South	Artocarpus spp.,	
	America, South	Bambusa spp.,	
	Asia, United	Brassica nigra,	
	States, Western	Capsicum	
	Europe	frutescens, Carica	
		рарауа,	
		Casuarina spp.,	
		Citrus spp., Cocos	
		nucifera,	
		Cucurbita pepo,	
		Cycas spp.,	
		Diospyros kaki,	
		Ficus spp.,	
		Hibiscus spp.,	
		Jasminum spp.,	
		Mangifera indica,	
		Musa sapientum,	
		Nerium oleander,	
		Pandanus	
		tectorius, Persea	
		americana,	
		Poinsettia spp.,	
		Psidium guajava	
Chrysomphalus	Africa, Australia,	Acacia spp.,	(Miller et al. 2005, Ben-Dov et al. 2009)
aonidum (L.)	Caribbean,	Annona spp.,	
	Central and	Artocarpus spp.,	
	South America,	Citrus spp., Cocos	
	China, Europe,	nucifera, Cycas	
	FSM, Hawai'i,	spp., Diospyros	
	Melanesia,	kaki, Dodonaea	
	Mexico, Middle	viscosa, Garcinia	
	East, South Asia,	spp., Gardenia	
	Taiwan, Vietnam,	spp., Hibiscus	
	United States	spp., Heliconia	
		spp., Ficus spp.,	
1			
		Mangifera indica,	

Diaspidiotus	Africa, Canada,	Nerium oleander, Opuntia spp., Pandanus spp., Persea americana, Phoenix dactylifera, Plumeria spp., Psidium guajava, Punica granatum Actinidia	(Miller et al. 2005, Ben-Dov et al. 2009)
perniciosus (Comstock)	Europe, Hawai'i, South America, Southeast Asia, United States	chinensis, Cannabis sativa, Citrus spp., Diospyros kaki	
Diaspis boisduvalii Signoret	Africa, Asia, Australia, Canada, Caribbean, Central and South America, Europe, Hawai'i, Mexico, Palau, United States	Agave spp., Ananas comosus, Cattleya spp., Citrus spp., Cocos spp., Garcinia mangostana, Heliconia spp., Mangifera indica, Musa spp., Pandanus spp., Persea americana, Phoenix spp., Strelitzia spp., Vanda spp.	(Miller et al. 2005, Ben-Dov et al. 2009)
<i>Fiorinia theae</i> Green	Caribbean, Central and South America, Mexico, South and East Asia	Camellia spp., Citrus spp., Olea spp., Spondias spp.	(Miller et al. 2005, Ben-Dov et al. 2009)
Gymnaspis aechmeae Newstead	Argentina, Caribbean, Costa Rica, Europe,	Bromeliaceae, Ananas comosus, Cymbidium spp.	(Miller et al. 2005, Ben-Dov et al. 2009)

	Hawai'i, United		
	States		
Lepidosaphes ulmi	Australia,	Citrus spp., Cocos	(Miller et al. 2005, CABI 2007, Ben-Dov et al. 2009)
(L.)	Canada, China,	nucifera,	
	Europe, Hawai'i,	Diospyros kaki,	
	India, Middle	Ginkgo spp.,	
	East, North	Persea spp., Ficus	
	Africa, South	carica, Nerium	
	Africa, South	oleander, Olea	
	America, Taiwan,	europaea, Punica	
	United States	granatum	
Lindingaspis rossi	Africa, Australia,	Citrus spp., Cocos	(Miller et al. 2005, Ben-Dov et al. 2009)
(Maskell)	Hawai'i, Mexico,	nucifera, Cycas	
	New Zealand,	spp., Eucalyptus	
	New Caledonia,	spp., Garcinia	
	Philippines,	spp., Macadamia	
	Samoa, South	ternifolia,	
	America, South	Mangifera indica,	
	and East Asia,	Nerium oleander	
	Southern Europe,		
	United States		
Parlatoria oleae	Australia,	Acacia spp., Citrus	(Miller et al. 2005, Ben-Dov et al. 2009)
(Colvée)	Mexico, Northern	spp., Dianthus	
	Africa, South	spp., Diospyros	
	America,	kaki, Eriobotrya	
	Southern Asia,	japonica, Hibiscus	
	Southern Europe,	syriacus,	
	United States	Jasminum spp.,	
		Mangifera indica,	
		Nerium spp., Olea	
		europaea, Oryza	
		sativa, Phoenix	
		spp., Punica	
<u>Diana ana in</u>	Africa Canada	granatum A susia sus	
Pinnaspis	Africa, Canada,	Acacia spp.,	(Miller et al. 2005, CABI 2007, Ben-Dov et al. 2009)
aspidistrae	Caribbean,	Annona spp.,	
(Signoret)	Central and	Citrus spp., Cocos	
	South America,	nucifera,	1

		Condulin c	
	Europe, FSM,	Cordyline	
	Hawai'i,	terminalis,	
	Melanesia,	Cymbidium spp.,	
	Mexico,	Cycas spp.,	
	Philippines,	Dracaena spp.,	
	United States	Heliconia spp.,	
		Hibiscus	
		rosasinensis,	
		Jatropha	
		integerrima,	
		Mangifera indica,	
		Musa paradisiaca,	
		Pandanus	
		odoratissimus,	
		Persea spp., Piper	
		spp., Plumeria	
		acutifolia,	
		Portulaca lutea,	
		Psidium guajava,	
		Solanum spp.	
Unaspis citri	Africa, Australia,	Acacia spp.,	(Miller et al. 2005, Ben-Dov et al. 2009)
(Comstock)	Caribbean,	Ananas spp.,	
(,	Central and	Annona muricata	
	South America,	spp., Citrus spp.,	
	FSM, Hawai'i,	Cocos spp.,	
	Melanesia,	Euonymus spp.,	
	Mexico,	Hibiscus spp.,	
	Southeast Asia,	Mangifera spp.,	
	United States	Musa spp., Persea	
	officed offices	americana,	
		Psidium guajava	
		guajara	l
Hemiptera: Keriid	ae		
-		ind subtropical in dist	ribution (Gillott 1995) and can be spread to new areas in infested propagative material. They can
	f various plant species.		
Paratachardina	Christmas Island,	Acacia spp.,	(Howard et al. 2004, Ben-Dov et al. 2009)
lobata	India, Sri Lanka,	Annona spp.,	
(Chamberlin)	United States	Artocarpus	
(Chamberlin)	United States	Aitocuipus	I

		heterophyllus,	
		Bambusa vulgaris,	
		Casuarina spp.,	
		Citrus spp.,	
		Dimocarpus	
		longan, Diospyros	
		spp., Garcinia	
		spp., Gardenia	
		spp. <i>, Litchi</i>	
		sinensis,	
		Mangifera indica,	
		Manilkara spp.,	
		Persea spp.,	
		Psidium spp.,	
		Solanum spp.	
	United States	Mangifera indica	(Ben-Dov et al. 2009, ISSG 2009)
Paratachardina pseudolobata Kondo & Gullan	United States		(Ben-Dov et al. 2009, ISSG 2009)
pseudolobata	United States		(Ben-Dov et al. 2009, ISSG 2009)
<i>pseudolobata</i> Kondo & Gullan			(Ben-Dov et al. 2009, ISSG 2009)
pseudolobata Kondo & Gullan Hemiptera: Miridae		Mangifera indica	(Ben-Dov et al. 2009, ISSG 2009) s, flowers, and forage crops (Gillott 1995). They are often moved in infested plant materials.
pseudolobata Kondo & Gullan Hemiptera: Miridae Many mirids cause s		Mangifera indica	
pseudolobata Kondo & Gullan Hemiptera: Miridae Many mirids cause s Lygus hesperus	e severe feeding damag	Mangifera indica ge to vegetables, fruit	s, flowers, and forage crops (Gillott 1995). They are often moved in infested plant materials.
pseudolobata Kondo & Gullan Hemiptera: Miridae Many mirids cause s Lygus hesperus	evere feeding damag Canada, United	Mangifera indica ge to vegetables, fruit Daucus carota,	s, flowers, and forage crops (Gillott 1995). They are often moved in infested plant materials.
pseudolobata Kondo & Gullan Hemiptera: Miridae Many mirids cause s Lygus hesperus Knight	evere feeding damag Canada, United	Mangifera indica ge to vegetables, fruit Daucus carota, Solanum	s, flowers, and forage crops (Gillott 1995). They are often moved in infested plant materials.
pseudolobata Kondo & Gullan Hemiptera: Miridae Many mirids cause s Lygus hesperus Knight Lygus lineolaris	evere feeding damag Canada, United States Canada, Central America, Mexico,	Mangifera indica ge to vegetables, fruit Daucus carota, Solanum Iycopersicum Polyphagous. Hosts include	s, flowers, and forage crops (Gillott 1995). They are often moved in infested plant materials. (Scott 1977, CABI 2007)
pseudolobata Kondo & Gullan Hemiptera: Miridae	e severe feeding damag Canada, United States Canada, Central	Mangifera indica ge to vegetables, fruit Daucus carota, Solanum lycopersicum Polyphagous. Hosts include Brassica spp.,	s, flowers, and forage crops (Gillott 1995). They are often moved in infested plant materials. (Scott 1977, CABI 2007)
pseudolobata Kondo & Gullan Hemiptera: Miridae Many mirids cause s Lygus hesperus Knight Lygus lineolaris	evere feeding damag Canada, United States Canada, Central America, Mexico,	Mangifera indica ge to vegetables, fruit Daucus carota, Solanum Iycopersicum Polyphagous. Hosts include	s, flowers, and forage crops (Gillott 1995). They are often moved in infested plant materials. (Scott 1977, CABI 2007)

Hemiptera: Ortheziidae

Orthziidae can live on almost any host plant part, including the roots (Triplehorn and Johnson 2005). These insects can be moved to new areas on infested plant materials.

Insignorthezia Africa, Australia, Artemisia spp., (Ben-Dov et al. 2009, ISSG 2009)
--

Phaseolus vulgaris, Prunus spp., Solanum

spp.

insignis (Browne)	Canada,	Citrus spp., Coffea
	Caribbean,	spp., Euphorbia
	Central and	spp., Geranium
	South America,	spp., Ipomoea
	China, Europe,	spp., Lantana
	Hawai'i, India,	spp., Oxalis spp.,
	Indonesia, Japan,	Solanum spp.,
	Malaysia,	<i>Viola</i> spp.
	Mexico, Sri	
	Lanka, Taiwan,	
	United States	

Hemiptera: Pseudococcidae

Pseudococcidae (mealybugs) often attain high population densities, killing their host plants by depleting sap, injecting toxins, transmitting viruses, and/or excreting honeydew (Williams and Granara de Willink 1992). They are moved on infested plant materials.

Balanococcus poae (Maskell)	New Zealand	Poaceae	(Miller et al. 2002, Ben-Dov et al. 2009)
<i>Dysmicoccus grassii</i> (Leonardi)	Caribbean, Central and South America, France, Italy Malaysia, Mexico, Nigeria	Ananas comosus, Annona squamosa, Artocarpus spp., Carica papaya, Coffea arabica, Mangifera indica, Musa spp., Passiflora edulis, Persea spp., Punica granatum, Sechium edule, Theobroma cacao	(Ben-Dov et al. 2009)
<i>Dysmicoccus</i> sp. nr. <i>bispinosus</i>	Caribbean, Central America, Mexico, Puerto Rico, South America	Acacia spp., Coffea spp., Citrus spp., Dieffenbachia spp., Inga spp., Musa spp., Psidium guajava,	(Williams and Granara de Willink 1992, Rung et al. 2007)

		Solanum spp.	
Dysmicoccus	Central America,	Acacia spp.,	(Williams and Granara de Willink 1992, Santa-Cecília et al. 2002, Miller et al. 2005, Bigger 2009)
texensis (Tinsley)	Mexico, South	<i>Coffea</i> spp.	
	America, Trinidad		
	and Tobago,		
	United States		
Exallomochlus	Southeast Asia	Annona muricata,	(Miller et al. 2002, Ben-Dov et al. 2009)
hispidus (Morrison)		Artocarpus	
		heterophyllus,	
		Citrus maxima,	
		Cocos nucifera,	
		Dimocarpus	
		longan, Durio	
		spp., Garcinia	
		mangostana,	
		Manilkara zapota,	
		Nephelium	
		lappaceum,	
		Psidium guajava,	
		Saccharum	
		officinarum,	
		Theobroma cacao	
Ferrisia malvastra	Australia,	Ambrosia	(Ben-Dov et al. 2009)
(McDaniel)	Caribbean,	artemisifolia,	
	Hawai'i, India,	Arachis hypogaea,	
	Israel, Mexico,	Brassica rapa,	
	New Guinea,	Citrus paradisi,	
	South Africa,	Gossypium	
	South America,	hirsutum,	
	United States	Macadamia spp.,	
		Manihot	
		esculenta, Persea	
		americana,	
		Phaseolus	
		vulgaris, Punica	
		granatum,	
		Solanum spp.,	
		Tectona grandis	

Geococcus coffeae	Africa, Australia,	Ananas comosus,	(Miller et al. 2002, Ben-Dov et al. 2009)
Green	Caribbean,	Dioscorea spp.,	
	Central and	Acacia koa, Citrus	
	South America,	spp., Coffea	
	FSM, Hawai'i,	arabica, Colocasia	
	Mexico, New	esculenta,	
	Guinea,	Mangifera indica,	
	Southeast Asia,	Musa spp.,	
	United States,	Nerium oleander,	
	Western Europe	Theobroma cacao	
Phenacoccus	Caribbean, Japan,	Capsicum	(Ben-Dov et al. 2009)
<i>gossypii</i> Townsend	Mexico, South	annuum,	
& Cockerell	America,	Gossypium spp.,	
	Southern Europe,	Helianthus spp.,	
	United States	<i>Lantana</i> spp.,	
		Mangifera indica,	
		Phaseolus	
		vulgaris, Solanum	
		lycopersicum	
Phenacoccus	Africa, Australia,	Actinidia	(Ben-Dov et al. 2009)
parvus Morrison	Caribbean,	deliciosa,	
	Central and	Capsicum spp.,	
	South America,	Cucumis sativus,	
	India, Indonesia,	Lantana camara,	
	Israel, Mexico,	Mangifera indica,	
	New Caledonia,	Musa spp.,	
	Thailand, United	Psidium guajava,	
	States	Saccharum	
		officinarum,	
		Solanum spp.	
Phenacoccus solani	Caribbean,	Artemisia	(Ben-Dov et al. 2009)
Ferris	Central and	heterophylla,	
	South America,	Aster spp.,	
	Hawai'i, India,	Brassica oleracea,	
	Italy, Kiribati,	Centaurea diffusa,	
	North America,	Chenopodium	
	RMI, Southern	spp.,	
	Africa, West and	Chrysanthemum	

	Couthoast Asia	marifalium Citrus	
	Southeast Asia	morifolium, Citrus	
		aurantifolia,	
		Dendrobium spp.,	
		Euphorbia spp.,	
		Helianthus spp.,	
		Lantana camara,	
		Narcissus spp.,	
		Raphanus sativus,	
		Solanum spp.,	
		<i>Viola</i> spp.	
Planococcus ficus	Caribbean,	Bambusa spp.,	(Ben-Dov et al. 2009)
(Signoret)	Middle East,	Ficus spp.,	
	South America,	Mangifera indica,	
	South Asia,	Nerium oleander,	
	Southern Africa,	Persea	
	Southern Europe,	americana,	
	United States	Phoenix	
		dactylifera,	
		Punica granatum,	
		Theobroma cacao	
Planococcus	China, Japan,	Actinidia spp.,	(Ben-Dov et al. 2009)
kraunhiae	Korea,	Agave americana,	
(Kuwana)	Philippines,	Artocarpus	
. ,	Taiwan, United	lanceolata,	
	States	Casuarina stricta,	
		Citrus spp., Coffea	
		arabica Cucurbita	
		moschata,	
		Diospyros kaki,	
		Ficus carica, Musa	
		basjoo, Nerium	
		indicum, Pyrus	
		ussuriensis	
Planococcus minor	Australia,	Acacia spp.,	(Miller et al. 2002, Ben-Dov et al. 2009)
(Maskell)	Caribbean,	Aleurites	
· · · · /	Central America,	moluccana,	
	FSM, Guam,	Ananas comosus,	
	Mexico, South	Annona spp.,	
		,ond spp.,	1

	· ·		
	America,	Artocarpus spp.,	
	Southeast Asia,	Brassica spp.,	
	Taiwan	Capsicum spp.,	
		Citrus spp., Cocos	
		nucifera, Coffea	
		spp., Colocasia	
		esculenta,	
		Cucumis spp.,	
		Cucurbita spp.,	
		Heliconia spp.,	
		Hibiscus spp.,	
		<i>Ipomoea</i> spp.,	
		Leucaena spp.,	
		Manihot	
		esculenta,	
		Mangifera indica,	
		Mimosa spp.,	
		Musa spp.,	
		Pandanus spp.,	
		Passiflora edulis,	
		Persea	
		americana,	
		Plumeria rubra,	
		Psidium guajava,	
		Saccharum	
		officinarum,	
		Solanum spp.,	
		Tectona grandis	
		spp., Theobroma	
		сасао	
Pseudococcus	Africa, Australia,	Brassica spp.,	(CABI 2007, Ben-Dov et al. 2009)
calceolariae	Caribbean, China,	Citrus spp.,	
(Maskell)	Europe,	Helianthus spp.,	
	Indonesia	Hibiscus spp.,	
	Mexico, United	Nerium oleander,	
	States, South	Persea indica,	
	America	Solanum spp.,	
		Theobroma	

		cacao, Trifolium	
		spp.	
Pseudococcus	Caribbean,	Ananas sativa,	(Ben-Dov et al. 2009)
cryptus Hempel	Central and	Annona muricata,	
,, ,	South America,	Artocarpus spp.,	
	FSM, Hawai'i,	Bambusa spp.,	
	Middle East,	Cocos nucifera,	
	Palau, Southeast	Coffea spp., Citrus	
	Asia	spp., Garcinia	
		mangostana,	
		Litchi chinensis,	
		Mangifera indica,	
		Moringa oleifera,	
		Musa spp.,	
		Pandanus spp.,	
		Passiflora foetida,	
		Persea	
		americana,	
		Psidium guajava,	
		Punica granatum	
Pseudococcus	Canada,	Ananas comosus,	(Ben-Dov et al. 2009)
jackbeardsleyi	Caribbean,	Annona spp.,	
Gimpel & Miller	Central and	Carica papaya,	
	South America,	Cereus spp.,	
	FSM, Hawai'i,	Coccinia grandis,	
	Mexico,	Cocos spp., Citrus	
	Southeast Asia,	spp., <i>Coffea</i>	
	Taiwan, United	arabica, Cucumis	
	States	melo, Cucurbita	
		spp., Ficus spp.,	
		Gossypium spp.,	
		Ipomoea spp.,	
		Lantana camara,	
		Litchi chinensis,	
		Mangifera indica,	
		Musa spp., Persea	
		spp., Psidium	
		guajava, Punica	

		granatum,	
		Solanum spp., Zea	
		mays, Zingiber	
		officinale	
Pseudococcus	Caribbean,	Artocarpus altilis,	(Ben-Dov et al. 2009)
landoi	Central America,	Coffea spp.,	
(Balachowsky)	Mexico, South	Heliconia spp.,	
	America	Manihot	
		esculenta, Musa	
		spp., Passiflora	
		spp., Phaseolus	
		lunatus, Schinus	
		terebinthifolius,	
		Theobroma	
		сасао, Үисса	
		elephantipes	
Pseudococcus	Africa, Asia,	Acacia spp.,	(CABI 2007, Ben-Dov et al. 2009)
longispinus	Australia,	Ananas comosus,	
(Targioni Tozzetti)	Caribbean,	Annona muricata,	
	Central and	Artocarpus spp.,	
	South America,	Averrhoa	
	Europe, Hawai'i,	carambola, Carica	
	Mexico, New	papaya, Citrus	
	Zealand, United	spp., <i>Cocos</i>	
	States	nucifera, Coffea	
		spp., Colocasia	
		esculenta, Cycas	
		spp., Ficus carica,	
		Garcinia	
		mangostana,	
		Hibiscus spp.,	
		Jasminum spp.,	
		Mangifera indica,	
		Manihot	
		esculenta, Musa	
		spp., Nephelium	
		lappaceum,	
		Nerium oleander,	

		<i>Opuntia</i> spp., <i>Pandanus</i> spp., <i>Persea</i> <i>americana</i> , <i>Plumeria rubra</i> ,	
		Psidium guajava,	
		Solanum spp.	
Pseudococcus	Canada,	Allium sativum,	(CABI 2007, Ben-Dov et al. 2009)
viburni (Signoret)	Caribbean,	Ananas comosus,	
(0.8.10100)	Central and	Annona spp.,	
	South America,	Brassica spp.,	
	Europe, Hawai'i,	Carica papaya,	
	Mexico, Middle	Citrus spp.,	
	East, New	<i>Cucurbita</i> spp.,	
	Zealand, South	Diospyros kaki,	
	Africa, Southeast	Ficus spp.,	
	Asia, United	Eugenia	
	States	jaboticaba,	
		Helianthus spp.,	
		Litchi cinensis,	
		Mangifera indica,	
		Manihot	
		esculenta, Nerium	
		oleander, Opuntia	
		spp., Passiflora	
		spp., Solanum	
		spp., Tamarix	
		spp., Theobroma	
		cacao, Zingiber	
		officinale	
Puto barberi	Caribbean,	Bougainvillea	(Miller et al. 2002, Ben-Dov et al. 2009)
(Cockerell)	Venezuela	glabra, Cajanus	
		spp., Citrus spp.,	
		Coffea arabica,	
		Geranium spp.,	
		Hibiscus spp.,	
		Lantana camara,	
		Manihot	

		· -	
		esculenta, Persea	
		americana,	
		Physalis	
		micondroi,	
		Psidium guajava,	
		Tamarix spp.,	
		Theobroma cacao	
Rhizoecus	Caribbean,	Chrysanthemum	(Ben-Dov et al. 2009)
americanus	Central and	spp., Coffea	
(Hambleton)	South America,	arabica,	
	Italy, Mexico,	Dieffenbachia	
	Thailand, United	spp., Euphorbia	
	States	spp., Ficus nitida,	
		Hibiscus rosa-	
		sinensis, Lantana	
		spp., <i>Melaleuca</i>	
		leucadendron,	
		Musa spp.,	
		Paspalum spp.,	
		Phoenix loureirii,	
		Physalis	
		pubescens	
Dhizooouo	Australia Canamu		
Rhizoecus	Australia, Canary	Aloe spp., Bromus	(Ben-Dov et al. 2009)
cacticans	Islands, Central	spp., Caesalpinia	
(Hambleton)	and South	pulcherrima,	
	America, Europe,	Coffea spp.,	
	United States	Cyperus rotundus,	
		Fragaria spp.,	
		<i>Opuntia</i> spp.	
Rhizoecus dianthi	Australia,	Chrysanthemum	(Ben-Dov et al. 2009)
Green	Canada, Europe,	spp., Dianthus	
	New Zealand,	spp., Lantana	
	United States	spp., Pelargonium	
		spp., Solanum	
		sodomaeum,	
		Yucca afoifolia	
Rhizoecus falcifer	Australia,	Chrysanthemum	(Ben-Dov et al. 2009)
Kunckel	Caribbean,	frutescens, Citrus	
		,	1

d'Herculais	Europe, Mexico,	sinensis, Coffea	
u rici culuis	North Africa,	spp., Convolvulus	
	South Africa,	spp., Cynodon	
	Suriname, United	dactylon,	
	States	Geranium spp.,	
		Hibiscus spp., Iris	
		spp., Matthiola	
		spp., Passiflora	
		edulis, Phoenix	
		spp., Prunus	
		persica, Solanum	
		spp., Theobroma	
		сасао	
Ripersiella hibisci	Caribbean, China,	Carex spp.,	(Miller et al. 2002, Ben-Dov et al. 2009)
(Kawai & Takagi)	Hawai'i, Japan,	Hibiscus rosa-	
	Taiwan, United	sinensis, Nerium	
	States	oleander, Phoenix	
		spp.	
Vryburgia	Australia,	Asclepiadaceae,	(Ben-Dov et al. 2009)
brevicruris	Europe, Israel,	Gerbera spp.,	
(McKenzie)	United States	Solanum	
		tuberosum,	
		Taraxacum	
		officinale,	
		Trifolium spp.	
	1		L

Hemiptera: Psyllidae

The toxic saliva of psyllids may cause galling and stunting of plants (Gillott 1995). These small insects also transmit viruses and phytoplasmas. *Diaphorina citri* vectors '*Candidatus* Liberibacter asiaticus', the phytoplasma that causes Huanglongbing (citrus greening) in *Citrus* spp. (Gottwald et al. 2007).

Australia, Central	Citrus spp.	(Grafton-Cardwell et al. 2006, ISSG 2010)
and South		
America, Guam,		
Hawai'i,		
Southeast Asia,		
United States		
	and South America, Guam, Hawai'i, Southeast Asia,	and South America, Guam, Hawai'i, Southeast Asia,

Hemiptera: Triozidae

Triozidae (jumping plant lice) are small insects that feed on plants, causing galling and stunting (Gillott 1995). The potato psyllid, Bactericera cockerelli, feeds on

-	itous bacteria (Candid		nts (Abdullah 2008). Some Triozid species (especially the one included in the assessment) vector lanacearum). There are multiple strains/biotypes of both the Triozid, and the vectored bacteria
Bactericera cockerelli (Sulc)	Central America, Mexico, New Zealand, United States, Europe	Polyphageous, favoring Solanaceae	(Abdullah 2008)
agricultural produc imported fire ants	cies have been introdu tivity and biodiversity (Solenopsis invicta) sti	(O'Dowd et al. 2003 ng people, often cau	Region, many by human activities (McGlynn 1999); they have had devastating impacts, reducing 5, Krushelnycky et al. 2005, Lester et al. 2009, Savage et al. 2009) and affecting human health. Red Ising severe allergic reactions, and can make public areas, such as parks, unsafe for people (ISSG ther items, including WPM, shipping containers, soil, construction materials, and vehicles.
Acromyrmex octospinosus (Reich)	Caribbean, South America		(ISSG 2009)
<i>Lasius neglectus</i> Van Loon, Boomsma, & Andrásfalvy	Europe, Georgia, Kyrgyzstan, Turkey, Uzbekistan		(Seifert 2000, Schultz and Seifert 2005, ISSG 2009)
Linepithema humile (Mayr)	Australia, Bermuda, Hawai'i, Japan, Mexico, New Zealand, South Africa, South America, United Arab Emirates, United States, Western and Southern Europe		(Suarez et al. 2001, Holway et al. 2002, Krushelnycky et al. 2005)
Monomorium pharaonis (L.)	Africa, Asia, Australia, Europe, Galápagos Islands, Hawai'i, North, Central and South		(ISSG 2009)

	America		
Myrmica rubra (L.)	Australia, Canada, Europe, United States		(Groden et al. 2005, CABI 2007, ISSG 2009)
<i>Solenopsis invicta</i> Buren	Australia, Caribbean, New Zealand, South America, United States		(Vinson 1997, Holway et al. 2002, Morrison et al. 2004b)
<i>Solenopsis richteri</i> Forel	South America, United States		(ISSG 2009)
Solenopsis papuana Emery	American Samoa, Fiji, New Zealand, Hawai'i, United States	Cocos, Colocasia	(SPREP 2000, ISSG 2009)
Tapinoma melanocephalum (Fabricius)	Australia, Brazil, Canada, Caribbean, Costa Rica, Japan, United States		
Wasmannia auropunctata (Roger)	Africa, Caribbean, Central and South America, Galápagos Islands, Hawai'i, New Caledonia, North America, Solomon Islands, Tahiti, Vanuatu		(Holway et al. 2002, Wetterer and Porter 2003)
Lonidontoro, Rodolli		in Fiii	
Lepidoptera: Bedelli Native species in Har	war I and also found		

	new areas in infested	plant material.	
Tuta absoluta (Meyrick)	North Africa, South America, Southern Europe	Solanaceae	(EPPO 2005b; CABI/EPPO 2009)
Lepidoptera: Gracil			
			arvae of which are leaf miners (Gillott 1995). Marmara gulosa larvae make serpentine mines in
			market (Kirkland 2009).
Marmara gulosa	United States	Capsicum	(Kirkland 2009)
Guillén and Davis		annuum, Citrus	
		spp.,	
		Cucurbitaceae,	
		Persea	
		americana,	
		Prunus spp., Vitis	
		spp.	
other species are at Darna pallivitta	oundant in hardwood China, Hawai'i,		an be moved to new areas on infested plant material. (Robinson et al. 2001, Nagamine and Epstein 2007, Conant et al. 2008, Jang et al. 2009)
		Arecaceae,	(Robinson et al. 2001, Nagamine and Epstein 2007, Conant et al. 2008, Jang et al. 2009)
(Moore)	Indonesia, Malaysia,	Poaceae, Adenostemma	
		Adenostennind	
	Taiwan Thailand	spp Brownia spp	
	Taiwan, Thailand	spp., Breynia spp.,	
	Taiwan, Thailand	Cordyline	
	Taiwan, Thailand	Cordyline terminalis, Ficus	
	Taiwan, Thailand	Cordyline terminalis, Ficus spp., Macadamia	
	Taiwan, Thailand	Cordyline terminalis, Ficus	
Lepidoptera: Noctu		Cordyline terminalis, Ficus spp., Macadamia	
	idae	Cordyline terminalis, Ficus spp., Macadamia integrifolia	es (Barlow 1982). Noctuids are moved to new areas on infested plant material and can be
Noctuid larvae may	idae cause severe damage	Cordyline terminalis, Ficus spp., Macadamia integrifolia e to many plant specie	es (Barlow 1982). Noctuids are moved to new areas on infested plant material and can be
Noctuid larvae may	idae	Cordyline terminalis, Ficus spp., Macadamia integrifolia e to many plant specie	es (Barlow 1982). Noctuids are moved to new areas on infested plant material and can be (Pearson et al. 1988, CABI 2007)
Noctuid larvae may attracted to cargo a Autographa	i dae cause severe damage nd conveyances durir	Cordyline terminalis, Ficus spp., Macadamia integrifolia to many plant specie ng night loading. Medicago sativa,	
Noctuid larvae may attracted to cargo a	iidae cause severe damage ind conveyances durin Malaysia, United	Cordyline terminalis, Ficus spp., Macadamia integrifolia to many plant specie ng night loading.	
Noctuid larvae may attracted to cargo a Autographa	iidae cause severe damage ind conveyances durin Malaysia, United	Cordyline terminalis, Ficus spp., Macadamia integrifolia to many plant specie ng night loading. Medicago sativa, Mentha piperita,	

D 0.01		- · ·	
Pogue & Simmons	Ecuador, Peru	spp., Ammi spp.,	
		Asparagus spp.,	
		Aster spp.,	
		Brassica spp.,	
		Callistephus spp.,	
		<i>Iris</i> spp.,	
		Limonium spp.,	
		Lysimachia spp.	
Lepidoptera: Papilio	onidae		
The lime swallowtail	, Papilio demoleus, is	s a pest of citrus nurse	ery stock. Larvae are capable of defoliating entire nursery groves (Lewis 2009). Larvae can be
moved on citrus nur	sery stock and adults	s may be deliberately	introduced through the hobby trade.
Papilio demoleus L.	Australia,	Rutaceae,	(Guerrero et al. 2004, Eastwood et al. 2006, Lewis 2009)
	Caribbean,	Fabaceae	
	Indonesia,		
	Middle East,		
	Southern Asia		
-			
Lepidoptera: Tineida	ае		
		often mine into plant	parts (Gillott 1995). Tineoid moths can be moved to new areas on infested plant materials.
Opogona sacchari	Africa, Brazil,	Alpinia spp.,	(CABI/EPPO 1997f, Nishida 2002, Wang et al. 2008a)
(Bojer)	Caribbean, China,		
(20)0.7	Central America,	Bambusa spp.,	
	Europe, Hawai'i,	Begonia spp.,	
	United States	Bougainvillea	
	Officed States	spp., Cordyline	
		spp., cordymic	
		Dieffenbachia	
		spp., Dracaena	
		spp., Euphorbia	
		pulcherrima,	
		Gloxinia spp.,	
		Heliconia spp.,	
		Musa spp.,	
		Philodendron	
	1	spp., Saccharum	
		officinarum	

Lepidoptera: Tortricidae

Larvae of tortricids cause damage by mining into fruits, seeds, and bark, or by defoliating plants (Gillott 1995). Tortricids can be moved to new areas in infested plant material. The light brown apple moth (*Epiphyas postvittana*) is a significant horticultural and agricultural pest in both its native and introduced ranges and is highly polyphagous with at least 500 host plant species in 121 families.

Epiphyas	Australia,	Polyphagous,	(Suckling and Brockerhoff 2010)
postvittana	Hawai'i, Ireland	including fruits	
(Walker)	New Zealand,	and cut flowers	
	United Kingdom,		
	United States		

Lepidoptera: Yponomeutidae

Yponomeutidae are small moths. Larvae may be miners, web builders, or exposed feeders (Gillott 1995). *Acrolepiopsis* species mine into the leaves of *Allium* spp., which severely weakens the plant (CABI 2007).

Acrolepiopsis assectella (Zeller)	Algeria, Asia, Canada, Europe, Hawai'i	Allium spp.	(CABI 2007, CABI/EPPO 2007, Jenner et al. 2010)
Acrolepiopsis sapporensis (Matsumura)	East Asia, Hawai'i	Allium spp.	(Landry 2007)

Thysanoptera: Phlaeothripidae

Thrips damage plants by direct feeding and by vectoring plant viruses. Thrips are extremely difficult to detect in consignments, particularly in bulky shipments (Lewis 1997). Many of the thrips associated with grasses (Poaceae) are readily transported in straw as well as with grass seeds (Mound and Teulon 1995). The habit of crawling into confined spaces makes some species enter packaged goods (Palmer et al. 1989).

Holopothrips	Caribbean,	Amphitecna	(Gilman and Watson 1994, Cabrera and Segarra 2008, Michel et al. 2008)
<i>tabebuia</i> Cabrera	United States	latifolia,	
& Segarra		Schefflera	
		actinophylla,	
		<i>Tabebuia</i> spp.	
Chaetanaphothrips	Africa, Australia,	Anthurium	(Lewis 1973, CAB 1981, Denmark and Osborne 1985, Hara et al. 2002, Hussain and Annamalai
signipennis	Brazil, Fiji,	palmatum,	2006)
(Bagnall)	Hawai'i,	Alocasia spp.,	
	Honduras, India,	Citrus spp.,	
	Indonesia, New	Cordyline	
	Guinea, Panama,	terminalis,	
	Philippines, Sri	Dracaena spp.,	

	Lanka, United States	Maranta leuconeura, Musa spp., Phaseolus vulgaris, Solanum	
		lycopersicum, Strelitzia reginae	
Frankliniella cephalica (Crawford)	Caribbean, Central America, Japan, Mexico, United States	Amaranthus spinosus, Ambrosia artemisifolia, Bidens spp., Citrus spp., Commelina diffusa, Euphorbia spp., Heterotheca subaxillaris, Ipomoea spp., Lantana camara, Mangifera indica, Morrenia odorata, Taraxacum officinale, Youngia japonica	(Jeppson 1989, Lamberts and Crane 1990, Nakahara 1997, Masumoto and Okajima 2004, Childers and Nakahara 2006, Ohnishi et al. 2006)
Frankliniella intonsa (Trybom)	Canada, Europe, Israel, New Zealand, South and East Asia, Turkey, United States	Solanaceae	(Nakahara 1997, CABI/EPPO 1999a, Nakahara and Foottit 2007)
Frankliniella occidentalis (Pergande)	Australia, Canada, Caribbean, Central and South America, Europe, Hawai'i, Japan, Korea, Malaysia, Middle East, Mexico,	Cucurbitaceae, Allium cepa, Citrus spp., Daucus carota, Fragaria spp., Gossypium spp., Phaseolus spp., Solanum lycopersicum	(CABI/EPPO 1997e, 1999b, CABI 2007, Funderburk et al. 2009)

	New Zealand, Sri		
	Lanka, Southern		
	Africa, United		
	States		
Scirtothrips	Australia,	Fabaceae, Allium	(CABI/EPPO 1997i, Silagyi and Dixon 2006, Funderburk et al. 2009)
<i>dorsalis</i> Hood	Hawai'i, New	cepa, Actinidia	
	Guinea, Solomon	chinensis,	
	Islands, South	Camellia sinensis,	
	Africa, South and	Capsicum spp.,	
	East Asia, United	Citrus spp.,	
	States	Fragaria spp.,	
		Gossypium	
		hirsutum, Hevea	
		brasiliensis,	
		Hydrangea spp.,	
		Mangifera spp.,	
		Nelumbo spp.,	
		Ricinus spp., Rosa	
		spp.	

MOLLUSKS

Snails and slugs can cause considerable damage to agriculture and horticulture (Godan 1983) by causing direct feeding damage, and by vectoring or indirectly facilitating the entry of plant pathogens. They can also vector pathogens to humans. Mollusks are often intercepted on WPM. They are also likely to be introduced on agricultural and horticultural commodities, containers and conveyances, vehicles and equipment, items that were stored outdoors, and in potting media (Cowie 2001).

Achatina fulica	FSM (except	A wide variety	(SPC 1999)
	Chuuk and Yap),	fruit and	
	RMI, Palau,	vegetable crops	
	Guam, CNMI,		
	American Samoa,		
	French Polynesia,		
	Hawai'i, New		
	Caladonia, Papua		
	New Guinea,		
	Samoa, Vanuatu		
	and Wallis and		
	Fortuna		

Allopeas	American Samoa,	Polyphagous	(Auffenberg and Stange 1988, SPREP 2000, Cowie et al. 2008)
<i>clavulinum</i> (Potiez	East Africa, Fiji,	1 0.7 p	
and Michaud)	Hawai'i, Japan,		
[Subulinidae]	United States		
Allopeas micra (d'Orbigny) [Subulinidae]	American Samoa, Europe, Galápagos Islands, Hawai'i, United States	Polyphagous	(Auffenberg and Stange 1988; SPREP 2000; Delivering Alien Invasive Species Inventories for Europe 2009)
Arion ater (L.) [Arionidae]	Canada, Europe, United States	Polyphagous	(Godan 1983)
Arion hortensis Férussac [Arionidae]	Australia, Europe, Russia	Polyphagous	(Godan 1983)
Arion intermedius Normand [Arionidae]	Australia, Azores, Canada, Chile, Europe, Hawai'i, New Zealand, North Africa, South Africa, United States	<i>Coleus</i> spp., <i>Datura</i> spp., Iris spp., Solanum tuberosum, Tulipa spp.	(Godan 1983, Cowie 2001, Glen and Moens 2002, Quinteiro et al. 2005, Cádiz and Gallardo 2007, Mc Donnell et al. 2009)
Arion lusitanicus (Mabille) [Arionidae]	Southern Europe	Beta vulgaris, Brassica spp., Fragaria ananassa, Lactuca sativa	(Grimm and Paill 2001, Kozłowski 2005, Weidema 2006, Kozłowski 2007)
Arion rufus (L.) [Arionidae]	Canada, Europe, United States	Polyphagous	(Godan 1983)
Beckianum beckianum (Pfeiffer) [Subulinidae]	Caribbean, Central and South America, Hawai'i, United States	Polyphagous	(SPREP 2000, DPI 2003, Cowie et al. 2008)
<i>Bradybaena fruticum</i> (Mabille) [Bradybaenidae]	Europe	Polyphagous	(Godan 1983, Staikou et al. 1990)
Candidula	Australia,	Polyphagous	(Godan 1983, Baker 1986a)

intersecta (Poiret)	Europe,		
[Hygromiidae]	Mediterranean		
Cathaica fasciola (Draparnaud) [Bradybaenidae]	China	Polyphagous	(Barker 2002)
Cepaea hortensis (Müller) [Helicidae]	Europe, United States	Polyphagous	(Godan 1983, Kozlowski et al. 2006)
Cepaea nemoralis (L.) [Helicidae]	Canada, Europe, United States	Polyphagous	(Godan 1983, Delivering Alien Invasive Species Inventories for Europe 2009)
Cernuella cisalpina (Rossmässler) [Hygromiidae]	Europe, Mediterranean, United States	Polyphagous	(Mack 2003, Delivering Alien Invasive Species Inventories for Europe 2009)
Cernuella (Xerocincta) neglecta (Draparnaud) [Hygromiidae]	Australia, Europe, Mediterranean	Polyphagous	(Godan 1983, Baker 1986a)
Cernuella virgata (Da Costa) [Hygromiidae]	Australia, Europe, Israel, Mediterranean, Turkey	Polyphagous	(Pomeroy 1967, Godan 1983, Baker 1986a, AFPMB 2008, Roll et al. 2009)
<i>Cochlicella acuta</i> (Müller) [Cochlicelidae]	Australia, Bermuda, Europe, Mediterranean, United States	Grains	(Godan 1983, Baker 1986a)
<i>Cochlicella barbara</i> (L.) [Cochlicelidae]	Australia, Bermuda, Europe, Japan, Mediterranean, South Africa	Polyphagous	(Godan 1983, Baker 1986a, AFPMB 2008)
Cochlicella conoidea (Draparnaud) [Cochlicelidae]	France, Italy, Morocco, Portugal, Spain	Polyphagous	(Godan 1983, AFPMB 2008)

Cochlicella ventrosa (Férussac) [Cochlicelidae]	Australia	Polyphagous	(Pomeroy 1967, Godan 1983)
Cryptomphalus aspersus (Müller) [Helicidae]	Australia, Central and South America, Hawai'i, Mediterranean, United States, Western Europe	Polyphagous	(Godan 1983, Smith 1989, Cowie 2001, Cowie et al. 2008)
Cryptozona belangiri (Deshayes) [Ariophantidae]	India	Polyphagous	(Godan 1983, Srivastava 1992)
Cryptozona bistrialis (Beck) [Ariophantidae]	India	Polyphagous	(Godan 1983, Raut and Ghose 1984, Srivastava 1992)
Cryptozona semirugata (Beck) [Ariophantidae]	India	Polyphagous	(Godan 1983, Srivastava 1992)
Deroceras caruanae (Pollonera) [Agriolimacidae]	Australia, Europe, North and South America, South Africa	Polyphagous	(Godan 1983, Smith 1989)
Deroceras laeve (Müller) [Agriolimacidae]	Africa, Europe, Fiji, Hawai'i, New Caledonia, United States	Polyphagous	(Godan 1983, Smith 1989, Cowie 1997, Cowie 2001)
Deroceras reticulatum (Müller) [Agriolimacidae]	Australia, Central and South America, Europe, Hawai'i, United States	Polyphagous	(Godan 1983, Smith 1989, Cowie 2001)
Eobania vermiculata (Müller) [Helicidae]	Europe, Mediterranean, South Africa, United States	Polyphagous	(Godan 1983, Delivering Alien Invasive Species Inventories for Europe 2009)

<i>Helicella itala</i> (L.) [Hygromiidae]	Europe	Polyphagous	(Godan 1983, Nordsieck 2009)
Helicella neglecta (Draparnaud) [Hygromiidae]	Australia	Polyphagous	(Pomeroy 1967, Godan 1983)
<i>Helix aperta</i> (Born) [Helicidae]	Australia, Europe, United States	Polyphagous	(Godan 1983, Smith 1989)
<i>Helix cincta</i> (Müller) [Helicidae]	Greece, Israel, Italy, Romania, Turkey	Polyphagous	(Delivering Alien Invasive Species Inventories for Europe 2009, Roll et al. 2009)
<i>Helix lucorum</i> (L.) [Helicidae]	France, Greece, Italy, Turkey, Ukraine	Polyphagous	(Godan 1983, Delivering Alien Invasive Species Inventories for Europe 2009)
Hygromia cinctella (Draparnaud) [Hygromiidae]	Europe, Mediterranean	Polyphagous	(Godan 1983, Delivering Alien Invasive Species Inventories for Europe 2009)
<i>Lehmannia marginata</i> (Müller) [Limacidae]	Europe, Japan	Polyphagous	(Godan 1983, Tanaka et al. 2001)
Lehmannia valentiana (Férussac) [Limacidae]	Australia, Central and South America, Europe, Hawai'i, Israel, Japan, United States	Polyphagous	(Godan 1983, Cowie 2001)
<i>Limacus flavus</i> (L.) [Limacidae]	Cook Islands, Europe, Hawai'i, United States, Vanuatu	Polyphagous	(Godan 1983, Cowie 2001)
Limax cinereoniger (Wolf) [Limacidae]	Australia, Europe	Polyphagous	(Godan 1983, Shoaib and Cagan 2004)
<i>Limax maximus</i> (L.) [Limacidae]	Australia, Africa, Europe, Hawai'i, United States	Fruit crops	(Godan 1983, Cowie 1997)
Limax tenellus	Europe, Hawai'i,	Polyphagous	(Godan 1983, Cowie 2001, Suominen et al. 2003)

(Müller) [Limacidae]	United States		
Microxeromagna armillata (Lowe) [Hygromiidae]	Australia, Europe, Israel, Mediterranean, Turkey	Polyphagous	(Zhao et al. 2004, Delivering Alien Invasive Species Inventories for Europe 2009)
Monacha cantiana (Montagu) [Hygromiidae]	Europe	Polyphagous	(Godan 1983, Schultes 2009)
<i>Monacha</i> <i>cartusiana</i> (Müller) [Hygromiidae]	France, Greece, Israel, Italy, Spain	Polyphagous	(Godan 1983, AFPMB 2008)
<i>Monacha syriaca</i> (Ehrenberg) [Hygromiidae]	Greece, Italy, Turkey	Polyphagous	(Godan 1983, AFPMB 2008)
Opeas mauritianum (Pfeiffer) [Subulinidae]	Hawai'i, Mauritius, United States	Polyphagous	(Tryon et al. 1906, Godan 1983, SPREP 2000)
<i>Opeas pumilum</i> (Pfeiffer) [Subulinidae]	South America, United States	Polyphagous	(Godan 1983, Auffenberg and Stange 1988)
Otala lactea (Müller) [Helicidae]	Europe, United States	Polyphagous	(Godan 1983, Mienis 1999)
Otala punctata (Müller) [Helicidae]	Europe, United States	Polyphagous	(Godan 1983, Mienis 1999)
Oxychilus alliarius (Miller) [Oxychilidae]	Europe, Hawai'i, United States	Polyphagous	(Godan 1983, Cowie 1997, Cowie 2001)
Oxychilus cellarius Müller [Oxychilidae]	Canada, Europe, Hawai'i, South Africa, United States	Polyphagous	(Godan 1983, Cowie 1997, Giusti and Manganelli 1997)
Oxychilus draparnaudi (Beck)	Europe, Africa, United States	Greenhouse crops	(Godan 1983, Giusti and Manganelli 1997)

[Oxychilidae]			
Parmarion martensi Simroth [Ariophantidae]	American Samoa, Cambodia, Hawai'i, Indonesia, Japan, Malaysia, Singapore, Taiwan, Vietnam	Polyphagous	(Liao and Wang 1999, Cowie 2001, Hollingsworth et al. 2007)
<i>Rumina decollata</i> (L.) [Subulinidae]	Europe, Mexico, United States	Polyphagous	(Godan 1983, Delivering Alien Invasive Species Inventories for Europe 2009)
Succinea tenella Morelet [Succineidae]	Asia, Europe, Hawai'i, United States	Polyphagous	(Hayes et al. 2007, Cowie et al. 2008)
Theba pisana (Müller) [Helicidae]	Australia, Bermuda, Canary Islands, Europe, Mediterranean, South Africa, United States	Vegetables and <i>Citrus</i> spp.	(Godan 1983, Baker 1986a, Cowie et al. 2009)
Trochoidea elegans (Gmelin) [Hygromiidae]	Europe, Mediterranean	Polyphagous	(Godan 1983, Delivering Alien Invasive Species Inventories for Europe 2009)
Trochoidea pyramidata (Draparnaud) [Hygromiidae]	Europe	Polyphagous	(Godan 1983, Delivering Alien Invasive Species Inventories for Europe 2009)
<i>Xerolenta obvia</i> (Menke) [Hygromiidae]	Europe, Turkey	Polyphagous	(Shoaib and Cagan 2004, Nordsieck 2009)
Xeropicta derbentina (Krynicki) [Hygromiidae]	Greece, Italy, Turkey	Polyphagous	(AFPMB 2008)
Xerotricha conspurcata (Draparnaud) [Hygromiidae]	Europe, Mediterranean, United States	Polyphagous	(Delivering Alien Invasive Species Inventories for Europe 2009)

Zonitoides	Canada,	Orchidaceae	(Godan 1983, Cowie 1997, Roll et al. 2009)
arboreus (Say)	Caribbean, China,		
[Gastrodontidae]	Hawai'i, Israel,		
	Mexico,		
	Philippines,		
	South America,		
	United States		
Zonitoides nitidus	Asia, Europe,	Orchidaceae	(Godan 1983, Porcelli and Parenzan 1988)
(Müller)	North America		
[Gastrodontidae]			

NEMATODES

Nematodes are estimated to cause agricultural losses that exceed 100 billion dollars annually worldwide (Veech and Dickson 1987, Koenning et al. 1999). Soilborne plant parasitic nematodes feed on plant roots causing yellowing, stunting, root deformation, resulting in reduced crop yields and plant death (Perry and Moens 2006). Some nematodes damage above ground plant parts. *Bursaphelenchus cocophilus* infects coconut (*Cocos nucifera*) roots, stems, and leaves, causing red ring disease which can result in crop losses as high as 80 to 98% (Dean 1979). The most likely pathways of introduction for nematodes include plant roots and tubers, growing media, WPM, and articles contaminated with soil (Chen et al. 2004, Perry and Moens 2006). The baggage and footwear of international travelers have also been shown to be pathways for introduction of pest nematodes (Hockland et al. 2008).

Bursaphelenchus	China, Thailand	Unknown –	(Tomiczek et al. 2003, Gu et al. 2006)
aberrans Fang et		described from	
al.		WPM	
Bursaphelenchus	Korea, Taiwan	Unknown –	(Gu et al. 2006)
arthuri		described from	
Burgermeister, Gu		WPM	
and Braasch			
Bursaphelenchus	Taiwan	Unknown –	(Li et al. 2008)
<i>chengi</i> Li et al.		described from	
		WPM	
Bursaphelenchus	Caribbean,	Arecaceae,	(Brammer and Crow 2001, Griffith et al. 2005, GDOA 2005)
cocophilus (Cobb)	Central and	Attalea cohune,	
Baujard	South America,	Cocos nucifera,	
	Mexico	Elaeis guineensis,	
		Phoenix spp.,	
		Roystonea regia	
Bursaphelenchus	India, Taiwan	Unknown –	(Gu et al. 2008b)
macromucronatus		described from	
Gu, Zheng, Braasch		WPM	

& Burgermeister			
Bursaphelenchus obeche Braasch, Zhen, Burgermeister & Lin	Unknown	Unknown – described from WPM	(Gu et al. 2008a)
Bursaphelenchus sinensis Palmisano, Ambrogioni, Tomiczek & Brandstetter	China	Unknown – described from WPM	(Palmisano et al. 2004)
Bursaphelenchus singaporensis Gu, Zhang, Braasch & Burgermeister	East Asia	Unknown – described from wWPM	(Gu et al. 2006)
Meloidogyne mayaguensis Rammah & Hirschmann	Brazil, Caribbean, United States, West and South Africa	Apium graveolens, Beta vulgaris, Bidens pilosa, Brassica oleracea, Capsicum annuum, Citrullus lanatus, Cucurbita spp., Nicotiana tabacum, Petroselynum crispum, Psidium guajava, Solanum spp.	(SON 2003a, De Waele and Elsen 2008, Randig et al. 2009)
Pratylenchus coffeae (Zimmermann) Filipjev & Schuurmans Stekhoven	Africa, Australia, Caribbean, Central and South America, Fiji, Hawai'i, Kiribati, New Guinea, Niue, Mexico, Palau, Samoa, Solomon	Citrus spp., Colocasia esculenta, Dioscorea spp., Ipomoea batatas, Manihot esculenta, Momordica charantia, Musa	(Bridge 1988, Campos et al. 1990, Inserra et al. 1990, CABI/EPPO 2000, Kavitha et al. 2008)

	Islands, Southern	spp., Theobroma	
	Europe,	cacao, Zingiber	
	Southeast Asia,	officinale	
	Tonga, United		
	States, Vanuatu		
Zygotylenchus	Europe, Pakistan,	Apium	(SON 2003b, Stinner et al. 2010)
<i>guevarai</i> (Tobar	South Africa,	graveolens,	
Jiménez) Braun &	Tunisia, United	Capsicum	
Loof	States Uzbekistan	annuum, Cucumis	
2001		melo, Daucus	
		carota,	
		Gossypium	
		hirsutum, Lactuca	
		scariola,	
		Phaseolus	
		vulgaris, Pisum	
		sativum, Solanum	
		spp., Vicia spp.,	
		Zea mays	
		200 11095	I

FUNGI and STRAMENOPILES

More than 10,000 species of fungi and stramenopiles (fungal-like organisms) cause plant diseases (Agrios 2005), often resulting in lesions, cankers, stunting, necrosis, rots, deformation, dieback, reduced yields, and plant death. Some fungi also produce mycotoxins, which make plants toxic to people and animals (Agrios 2005). Fungi can be moved to new areas on infected plant materials, and with contaminating soil (McCullough et al. 2006).

Armillaria fuscipes Petch	Africa, India	Acacia spp., Cordia spp.	(USDA-APHIS and USDA-FS 2000, Farr and Rossman 2010)
Armillaria gallica Marxm. & Romagn.	Europe, Japan, South Africa, United States	Diospyros spp.,Galeola spp., Prunus spp.,Umbellularia spp.	(USDA-APHIS and USDA-FS 2000, Farr and Rossman 2010)
<i>Armillaria sinapina</i> Bérubé & Dessur.	Canada, Hawai'i, Japan, United States	Acacia spp.,Corynocarpu s spp.	(USDA-APHIS and USDA-FS 2000, Farr and Rossman 2010)
Armillaria tabescens (Scop.) Emel	Europe, Fiji, India, Japan, United States	Acacia spp., Aleurites spp., Casuarina spp.,	(USDA-APHIS and USDA-FS 2000, Ramsden et al. 2002, Farr and Rossman 2010)

Apiospora montagnei Sacc.	Central America, China, New	Citrus spp., Cycas spp., Ixora spp., Musa spp., Persea spp. Poaceae, Bambusa spp.,	(Khan 1961, Farr and Rossman 2010)
[Anamorph: Arthrinium arundinis (Corda) Dyko & B. Sutton]	Guinea, Philippines, United States	Elaeis spp.	
<i>Ceratocystis</i> <i>albifundus</i> M.J. Wingf., De Beer & M.J. Morris	South Africa, Tanzania, Uganda	Acacia spp., Protea spp., Terminalia spp.	(Farr and Rossman 2010)
<i>Ceratocystis fimbriata</i> Ellis & Halst	Asia, Africa, Central and South America, United States	Acacia spp., Citrus spp., Cocos spp., Hevea spp., Mangifera spp.	(CMI 1983, Wingfield et al. 1993)
Ceratocystis moniliformis (Hedgc.) C. Moreau	Australia, Canada, Chile, China, Japan, Philippines, South Africa, United States	Calamus spp., Erythrina spp., Hevea spp.	(Wingfield et al. 1993, Farr and Rossman 2010)
Colletotrichum lindemuthianum (Sacc. & Magn.) Scribn. (= Gloeosporium lindemuthianum Sacc. & Magnus)	Africa, Asia, Australia, Canada, Caribbean, Central and South America, Europe, Mexico, New Zealand, United States	Allium cepa, Cucumis melo, Glycine spp., Oryza sativa, Phaseolus spp., Philodendron bipinnatifidum, Vigna spp.	(Vasey and Galloway 1889, Bancroft 1910, Lloyd 1918, Mordue 1971, Farr and Rossman 2010)
Daedaleopsis flavida (Lev.) Roy and Mitra	India	Bambusa spp., Cocos spp., Diospyros spp., Mangifera spp., and other	(De 1994)

		hardwoods	
<i>Ganoderma applanatum</i> (Pers.) Pat.	Africa, Australia, Chile, Europe, Japan, United States	Acacia spp., Casuarina spp., Citrus spp., Cocos spp., Diospyros spp., Persea spp., Tamarindus spp.	(USDA-FS 1993, Schwarze and Ferner 2003, Farr and Rossman 2010)
Ganoderma boninense Pat.	Japan	<i>Cocos</i> spp., <i>Elaeis</i> spp., <i>Livistona</i> spp.	(Sinclair and Lyon 2005, Farr and Rossman 2010)
Ganoderma resinaceum Boud.	Canada, Europe, Pakistan, Russia, West Indies	Dalbergia spp., Mangifera spp.	(Schwarze and Ferner 2003, Farr and Rossman 2010)
Ganoderma zonatum Murrill.	Caribbean, Congo, Tanzania, United States	Acacia spp., Citrus spp., Cocos spp., Grevillea spp., Persea spp., Phoenix spp., Saba spp.	(Sinclair and Lyon 2005, Farr and Rossman 2010)
Gibberella subglutinans (E. Edwards) P.E. Nelson, Toussoun & Marasas] [Anamorph: <i>Fusarium</i> subglutinans (Wollenw. & Reinking) P.E. Nelson, Toussoun & Marasas]	China, India, Mexico, Philippines, South Africa, South America, United States	Acacia spp., Ananas spp., Cocos spp., Dracaena spp., Musa spp.	(Farr and Rossman 2010)
Heterobasidion annosum (Fr. : Fr.) Bref [Anamorph: Spiniger meineckellus (A. Olson) Stalpers]	Africa, Europe, Fiji, Japan, Pakistan, United States	Chamaecyparis spp., Citrus spp., Diospyros spp.	(Ramsden et al. 2002, Kohl 2007, Farr and Rossman 2010)

Inonotus hispidus (Bull.: Fr.) P. Karst.	China, Europe, Japan, Mexico, United States	Albizia spp., Citrus spp., Rosa spp., Sophora spp.	(Sinclair and Lyon 2005, Farr and Rossman 2010)
Inonotus rheades (Pers.) Bondartsev & Singer.	Australia, Brazil, China, New Zealand, United States	Acacia spp.	(USDA-FS FPL 2003, Farr and Rossman 2010)
<i>Lasiodiplodia crassispora</i> Burgess & Barber	Australia, South Africa, Venezuela	Santalum spp., Syzygium spp., and other hardwoods	(Burgess et al. 2006, Farr and Rossman 2010)
Nectria cinnabarina (Tode: Fr.) Fr. [Anamorph: Tubercularia vulgaris Tode : Fr.]	China, Europe, Japan, Russia, United States	Acacia spp., Citrus spp., Sambucus spp., Sophora spp.	(Farr and Rossman 2010)
Neonectria coccinea (Pers.: Fr.) Rossman & Samuels [Anamorph: Cylindrocarpon candidum (Link) Wollenw.]	Malaysia, Japan, Europe, South Africa, United States	Acacia spp., Cocos spp., Sambucus spp.	(Spaulding 1961, Farr and Rossman 2010)
Neonectria ditissima (Tul. & C. Tul.) Samuels & Rossman [Anamorph: Cylindrocarpon heteronemum (Berk. & Broome) Wollenw.]	Brazil, Canada, Japan, Mexico, New Zealand, South Africa, South America, United States	Acacia spp., Citrus spp., Persea spp., Swietenia spp.	(Spaulding 1961, Farr and Rossman 2010)
<i>Oidium caricae</i> Noack	Africa, Australia, Bermuda, Central and South America, China,	Carica spp.	(Ploetz et al. 1994, Farr and Rossman 2010)

	Cuba, Europe, Hawai'i, India, Mexico, New Caledonia,		
	Taiwan, United States		
Ophiostoma quercus (Georgev.) Nannf. [Anamorph: Pesotum roboris (Georgescu, Teodoru & Badea) Grobbelaar, Z.W. de Beer & M.J. Wingf.]	China, Europe, Japan, Russia, South Africa, United States	Acacia spp.	(Farr and Rossman 2010)
<i>Ophiostoma</i> <i>stenoceras</i> (Robak) Melin & Nannf.	Europe, Indonesia, New Zealand, South Africa, South America, United States	Acacia spp.	(Farr and Rossman 2010)
Perenniporia medulla-panis (Jacq.) Donk	Chile, Japan, New Zealand, United States	Acacia spp.	(Sinclair and Lyon 2005, Farr and Rossman 2010)
Pestalotiopsis versicolor (Speg.) Steyaert	Africa, China, Mexico, South America, Virgin Islands	Achras spp., Ananas spp., Artocarpus spp., Coccoloba spp., Cocos spp., Elaeis spp., Pandanus spp., Persea spp.	(Sinclair and Lyon 2005, Farr and Rossman 2010)
Phellinus conchatus (Pers. Fr.) Quél.	Canada, China, Japan, New Zealand, South Africa, United States	Acacia spp., Casuarina spp.	(USDA-APHIS and USDA-FS 2000, Farr and Rossman 2010)
<i>Phellinus lamaensis</i> (Murrill) R. Heim	China, New Zealand, New	Agathis spp., Araucaria spp.,	(USDA-APHIS and USDA-FS 2000, Farr and Rossman 2010)

	Caledonia, Palau,	Hevea spp.	
Phellinus linteus (Berk. & M.A. Curtis) S. Teng.	New Guinea China, Japan, Pakistan, United States, West Indies	Cinnamomum spp., Cordia spp., Diospyros spp.	(USDA-APHIS and USDA-FS 2000, Farr and Rossman 2010)
Phellinus pachyphloeus (Pat.) Pat.	Africa, Australia, New Zealand, Philippines, Southern Asia	Metrosideros spp., Podocarpus spp.	(USDA-APHIS and USDA-FS 2000, Farr and Rossman 2010)
<i>Phellinus rimosus</i> (Berk.) Pilát	Australia, China, India, Japan, Mexico, Puerto Rico, South Africa	Acacia spp., Casuarina spp., Vatica spp.	(USDA-APHIS and USDA-FS 2000, Farr and Rossman 2010)
<i>Phytophthora</i> <i>heveae</i> Thompson	Australia, Brazil, China, Côte d'Ivoire, Guatemala, India, Malaysia, Philippines, Taiwan, United States	Areca catechu, Bertholletia excelsa, Caesalpinia pulcherrina, Cocos nucifera, Hevea spp., Mangifera indica, Persea americana, Psidium guajava, Theobroma cacao	(Stamps 1978, Chang and Shu 1988, Zhang et al. 1995, Zeng et al. 2009, Farr and Rossman 2010)
Phytophthora megakarya Brasier & Griffin	Africa	Irvingia spp., Theobroma cacao	(Stamps 1984, Guest 2007, Paulin et al. 2008, Farr and Rossman 2010)
<i>Seiridium</i> <i>cardinale</i> (W. Wagener) B. Sutton & I. Gibson	Europe, New Zealand, South Africa, South America, United States	Chamaecyparis spp., Protea spp.	(Sinclair and Lyon 2005, Farr and Rossman 2010)
<i>Seiridium unicorne</i> (Cooke & Ellis) B. Sutton [Teleomorph:	Africa, India, Japan, United States	Chamaecyparis spp., Ixora spp.	(Sinclair and Lyon 2005, Farr and Rossman 2010)

Lepteutypa			
cupressi (Nattrass,			
C. Booth & B.			
Sutton) H.J. Swart]			
BACTERIA and PHYT			
(Agrios 2005). Bacter	rial plant diseases are	e often severe in trop	ay infect plants, causing leaf spots, blights, cankers, soft rots, reduced crop yield, and plant death ical climates. As infected plants may be asymptomatic for a long time, it is often impossible to
detect the presence material and in soil c		olasmas by visual insp	pection. Bacteria and phytoplasmas are most likely to be spread to new areas on infected plant
Acidovorax avenae	Australia,	Citrullus lanatus,	(Saddler 1994, Hopkins et al. 2000)
subsp. <i>citrulli</i>	Indonesia, United	Cucumis melo	
(Schaad et al.)	States		
Willems et al.			
Erwinia papayae	Caribbean,	Carica papaya	(Gardan et al. 2004, Maktar et al. 2008)
Gardan et al.	Malaysia		
Ralstonia	Africa, Australia,	Nicotiana spp.,	(CABI/EPPO 1997h, Cerkauskas 2004, Elphinstone 2005, Hacisalihoglu et al. 2007, Vanitha et al.
solanacearum race	Europe, Canada,	Solanum spp.	2009)
1 (Smith) Yabuuchi	Caribbean,		
et al.	Central and		
	South America,		
	FSM, Guam,		
	Hawai'i, Mexico,		
	New Zealand,		
	Southeast Asia,		
	United States		
Ralstonia	Africa, Asia,	Heliconia spp.,	(CABI/EPPO 1997h, Eyres et al. 2005)
solanacearum race	Caribbean,	Musa spp.	
2, biovar 1 (Smith)	Central America,		
Yabuuchi et al.	Guam, Mexico,		
	South America,		
	United States		
Xanthomonas	Africa, Asia,	Persea americana	(Hayward and Waterston 1965, CAB 1978, Pegg et al. 2002)
campestris	Canada,		
(Pammel)	Caribbean,		
	Central and		
	South America		
	Europe, Hawai'i,		

	Mexico, United		
	States		
Xanthomonas campestris pv. celebensis (Gäumann)	India, Indonesia	<i>Heliconia</i> spp., <i>Musa</i> spp.	(Bradbury 1986, Eden-Green 1994, Supriadi 2003, Mackie et al. 2007)
Xanthomonas campestris pv. mangiferaeindicae (Patel et al.)	Australia, Brazil, India, Japan, Kenya, New Caledonia, Pakistan, Réunion, South Africa, Southeast Asia, Sudan Taiwan, United Arab Emirates	Anacardium occidentale, Mangifera indica, Schinus terebinthifolius, Spondias dulcis	(Bradbury 1986, Gagnevin and Pruvost 2001)
Xanthomonas campestris pv. manihotis (Berthet & Bondar)	Africa, Cuba, India, Panama, Southeast Asia, South America	Manihot esculenta	(Bradbury 1986, Lozano 1986)
<i>'Candidatus</i> Liberibacter asiaticus'	China, Indonesia, Belize, Cuba, Iran, Solomon Islands, South America, United States	Citrus spp.	(Da Graca 1991, Gottwald et al. 2007)
Palm lethal yellowing (proposed name: ' <i>Candidatus</i> Phytoplasma palmae')	Belize, Benin, Cameroon, Caribbean, Ghana, Guyana, Honduras, Mexico, Nigeria, Togo, United States	Arecaceae	(CABI/EPPO 1997g, Harrison and Elliott 2009)
Sweet potato little leaf	Australia, Japan, New Caledonia, Korea, New Guinea, Niue,	Cucurbita maxima, Ipomoea batatas, Solanum lycopersicum,	(Jackson et al. 1984, Saqib et al. 2006)

	Palau, Solomon Island, Taiwan, Tonga, Vanuatu	Vigna unguiculata	
vectored by insects s discoloration, deform infected plants is oft introduction of vector	nts are second only to such as aphids, white nation, stunting, redu en the only way to co or organisms.	flies, and thrips, but o uced vigor, crop losse ontrol the outbreak (A	terms of economic significance worldwide (Hadidi et al. 1998). Viruses and viroids are often can also be vectored by nematodes and fungi. Virus and viroid infections in plants lead to s, and plant death (Hull 2002). If plants become infected with a virus or viroid, the destruction of Agrios 2005). The most likely pathway of introduction is infested plant material or the
Avocado sunblotch viroid (ASBV)	Australia, Argentina, Ghana, Israel, Mexico, Peru, South Africa, Spain, United States, Venezuela	Persea americana	(Dale et al. 1982, Ploetz et al. 1994, Darvas et al. 1996, Flores et al. 2000, Pegg et al. 2002, Acheampong et al. 2008, De La Torre et al. 2009)
Banana bract mosaic virus (BBrMV)	Central and South America, India, Philippines, Samoa, Sri Lanka, Vietnam	Musa spp.	(Magnaye and Valmayor 1995, Brunt et al. 1996, Thomas and Magnaye 1996, Rodoni et al. 1997)
Banana bunchy top virus (BBTV)	Guam, Hawai'I, southeast Asia, Philippines, Taiwan, numerous islands in the south Pacific, India, and Africa	Musa spp.	(Ferreira et al. 1997; Per. Comm. Englberger)
Bean pod mottle virus (BPMV)	Canada, United States	Desmodium paniculatum, Glycine max, Phaseolus vulgaris	(Brunt et al. 1996, Glesler et al. 2002, Zhang et al. 2009)
Cadang-cadang viroid (CCCVd)	Philippines, Solomon Islands	Cocos nucifera, Corypha elata, Elaeis guineensis	(CABI/EPPO 1997c, Randles 2003, Agrios 2005)

Cassava green mottle virus (CGMV)	Solomon Islands	Manihot esculenta	(Lennon et al. 1987, Frison and Feliu 1991, Brunt et al. 1996)
Cocoa swollen shoot virus (CSSV)	Côte d'Ivoire, Ghana, Nigeria, Sierra Leone, Sri Lanka, Togo	Adansonia digitata, Ceiba pentandra, Cola chlamydantha, Cola gigantea, Sterculia tragacantha, Theobroma cacao	(Brunt 1970, Brunt et al. 1996, ICTVdB Management 2006)
Colocasia bobone disease virus (CBDV)	New Guinea, Solomon Islands	Colocasia esculenta	(Jackson 1978, Zettler et al. 1989, Onwueme 1999, Yang et al. 2003)
Papaya droopy necrosis virus (PDNV)	United States	Carica papaya	(Ploetz et al. 1994, Aires Ventura et al. 2004)
Papaya mosaic virus (PapMV)	South America, United States, and India	Carica papaya	(Pers. Comm. Englberger)
Papaya yellow crinkle virus (PYCV)	Australia	Carica payaya	(Gibb et al. 1996)
Pepino mosaic virus (PepMV)	Canada, Chile, Europe, Peru, United States	Solanum muricatum, Solanum lycopersicum	(Fakhro et al. 2005, EPPO 2006b, Córdoba-Sellés et al. 2007)
Pepper mild mottle virus (PMMoV)	Argentina, Australia, Europe, Japan, United States	Capsicum spp.	(Brunt et al. 1996, Lamb et al. 2001, Zhang et al. 2006a)
Pepper yellow leaf curl virus (PepYLCIV)	Indonesia	Ageratum conyzoides, Capsicum spp., Glycine max, Helianthus annuus, Nicotiana spp., Solanum	(De Barro et al. 2008, Hidayat et al. 2009)

		spp., <i>Vigna</i> spp.	
Tomato spotted	Africa, Asia,	Ananas comosus,	(Zitter et al. 1989, Brunt et al. 1996)
wilt virus	Australia,	Arachis hypogaea,	
(TSWV)	Canada, Central	Bidens pilosa,	
	and Sounth	Capsicum	
	America, Europe,	annuum, Datura	
	Mexico, New	stramonium,	
	Zealand, United	Helianthus	
	States	annuus, Lactuca	
		sativa, Phaseolus	
		vulgaris, Solanum	
		spp., Zinnia	
		elegans	
Tomato yellow leaf	Africa,	Capsicum	(Navot et al. 1991, Moriones and Navas-Castillo 2000, Melzer et al. 2010)
curl virus	Caribbean,	annuum, Solanum	
(TYLCV)	Hawai'i, Middle	lycopersicum,	
	East, United	Solanum	
	States	melongena	

WEEDS

Agricultural losses due to weeds surpass those caused by any other class of agricultural pest (Pimentel et al. 2001). Weeds may also have enormous ecological impacts by reducing biodiversity, altering fire regimes and hydrological cycles, changing soil chemistry and biology, and promoting siltation or erosion of stream banks and sand dunes. Weeds may also affect human and animal health when they are toxic or cause allergies. Intentional importation of plants for horticultural purposes has been identified as the most important facilitator in the spread of weeds (invasive plants) (Dehnen-Schmutz et al. 2007).

Antigonon	American Samoa,	http://www.issg.org/database/species/distribution.asp?si=203&fr=1&sts=⟨=EN
leptopus	Fiji, French	
	Polynesia, Guam,	
	Kiribati, RMI,	
	Nauru, CNMI,	
	Palau, Samoa,	
	United States	
Bryophyllum	Australia,	(McKenzie and Armstrong 1986, Hannan-Jones et al. 2005, Foxcroft et al. 2008, Nahar et al.
daigremontianum	Bangladesh, Fiji,	2008, USDA NRCS 2009, PIER 2010)
(RaymHamet &	Galápagos	
Perrier)	Islands,	
(Crassulaceae)	Madagascar,	
	New Caledonia,	
	New Zealand,	

	Niue, RMI, South Africa, United States	
<i>Callisia repens</i> (Jacq.) L. (Commelinaceae)	Caribbean, Central and South America, China, Hawai'i, Mexico, RMI, South Africa, United States	(Velde 2003, Foxcroft et al. 2008, Weber et al. 2008, USDA ARS 2009, Frohlich and Lau 2010)
<i>Centaurea diffusa</i> Lam. (Asteraceae)	Canada, Europe, Mediterranean, United States, Western Asia	(Zouhar 2001a, USDA NAL 2010)
Cirsium arvense (L.) Scop. (Asteraceae)	Australia, Canada, India, Japan, Mediterranean, Middle East, New Zealand, Southeastern Europe, Southern Africa, South America, United States	(Holm et al. 1977, Zouhar 2001b, Kaufman and Kaufman 2007, USDA NAL 2010)
Clidemia hirta	Palau, American Samoa, Fiji, Indonesia, Samoa, United States	http://www.issg.org/database/species/distribution.asp?si=53&fr=1&sts=
Coccina grandis	Hawai'I, Fiji, French Polynesia, Guam, RMI, FSM, CNMI, Samoa, Tonga, United States	http://www.ctahr.hawaii.edu/invweed/WeedsHI/W_Coccinia_grandis.pdf; http://www.issg.org/database/species/distribution.asp?si=348&fr=1&sts=⟨=EN
Elymus repens (L.) Gould (Poaceae)	Canada, United States	(Snyder 1992, USDA NAL 2010)

Epipremnum	Southeast Asia,	http://www.cabi.org/isc/?compid=5&dsid=50410&loadmodule=datasheet&page=481&site=14
pinnatum	United States,	4
	Hawai'l,	
	Australia, Fiji,	
	Guam, FSM, RMI,	
	Palau	
Jasminum	Africa, Hawai'i,	(IFAS 2007, Kaufman and Kaufman 2007, USDA NRCS 2009)
<i>dichotomum</i> Vahl,	United States	
J. fluminense Vell.		
(Oleaceae)		
Lygodium	Australia,	(Wilson 2002, Munger 2005, USDA NAL 2010)
<i>japonicum</i> (Thunb.	Caribbean,	
ex Murr.) Sw.	Hawai'i, India,	
(Lygodiaceae)	Southeast Asia,	
	United States	
Miconia calvescens	Hawai'i, French	(Meyer 1996, Medeiros et al. 1997)
De Candolle	Polynesia, and	
(Melastomataceae)	South America	
Mikania micrantha	American Samoa,	http://www.issg.org/database/species/distribution.asp?si=42&fr=1&sts=
	Australia, Fiji,	
	French Polynesia,	
	Guam, FSM,	
	CNM, Palau,	
	Papua New	
	Guinea, New	
	Caledonia,	
	Philippines,	
	Thailand, and	
	numerous other	
	Pacific islands	
Mimosa diplotricha	Hawai'i,	http://www.fao.org/forestry/13377-0977cb34791475aa6a7a360640f09778.pdf
	Australia, Other	
	Pacific Islands	
Persicaria	Canada, East	(Kaufman and Kaufman 2007, Stone 2010, USDA NAL 2010)
perfoliata (L.)	Asia, India,	
Gross (=	Japan,	
Polygonum	Philippines,	

perfoliatum L.)	United States	
(Polygonaceae)		
Piper auritum	Hawai'i, Samoa,	(http://www.hear.org/pier/species/piper_auritum.htm; SPC 2001)
	Tonga, Florida	
Solidago	Australia,	(Lu et al. 2007, Moroń et al. 2009)
canadensis L., S.	Canada, China,	
<i>gigantea</i> Aiton	Europe, New	
(Asteraceae)	Zealand, United	
	States	
Spathodea	Southeast Asia,	http://www.cabi.org/isc/?compid=5&dsid=51139&loadmodule=datasheet&page=481&site=14
campanulata	Africa, United	<u>4</u>
	States, Mexico,	
	Hawai'i, the	
	Caribbean, South	
	and Central	
	America,	
	Australia, Fiji,	
	Guam, CNMI,	
	RMI, Palau	
Syngonium	American Samoa,	(Morgan et al. 2004, Foxcroft et al. 2008, Brunel 2009, PIER 2010)
podophyllum	Australia, Central	
Schott (Araceae)	and South	
	America, FSM,	
	Galápagos	
	Islands, Hawai'i,	
	Solomon Islands,	
	South Africa,	
	United States,	
<i>Tamarix</i> spp.	Asia, Canada,	(Zavaleta 2000, Kaufman and Kaufman 2007)
(Tamaricaceae)	Europe, United	
	States	
Thunbergia	Florida, Hawai'i,	(Starr et al. 2003)
grandiflora	Australia,	
	Singapore	
Tradescantia	Australia, Central	(Lampe 1986, Foxcroft et al. 2008, Chimpan and Şipoş 2009, USDA ARS 2009)
<i>pallida</i> Rose	America, South	
(Commelinaceae)	Africa, United	

	States	
1		

1 A8 SPECIES ACCOUNTS

- 2 A8.1 Amphibians
- 3 A8.1.1 Bufo gargarizans
- 4 Common names: Asiatic toad, common giant toad
- 5 Synonymous scientific names: Bufo asiaticus, Bufo bufo gargarizans, Bufo bufo miyakonis
- 6 Adult description: 56 to 102 mm (2 to 4 in) in length; females larger; spines on the large dorsal
- 7 tubercles; dark gray to olive to brown dorsal color; three light longitudinal bands; black band extends
- 8 from parotid to the flank, turning into spots posteriorly; grayish or yellowish venter
- 9 **Tadpole description**: no information found in the literature
- 10 **Reproduction**: reproduces in lakes, ponds, swamps, puddles, riverbeds, ditches, and stagnant to slow-
- 11 flowing water; lays paired strings of 1,200 to 7,400 eggs; metamorphose in summer; sexually mature in
- 12 3 to 4 years
- 13 Habitat: vegetative cover, in rock crevices, tree hollows, cultivated areas; common in human-inhabited
- 14 areas; limited by high temperatures and low humidity
- 15 Human health impacts: secrete toxins that can cause severe illness or death if ingested
- 16 **Economic impacts**: none found in the literature, but undocumented impacts may exist
- 17 Ecological impacts: predation on native fauna
- 18 **Pathways**: biocontrol; intentional, for education
- 19 **Control measures**: no information found in the literature
- 20 **References**: Brubacher et al. 1999; Lever 2003; Liu et al. 2005; Kraus 2009; AmphibiaWeb 2010; Yu et al.
- 21 2010

22 A8.1.2 Bufo melanostictus

- 23 **Common names**: Asian black-spotted toad, Asian common toad, Asian eyebrow-ridge toad, black-lipped
- toad, black-spined toad, common Indian toad, Indian toad, keeled-nosed toad, South Asian garden toad,
- 25 southeast Asian common toad, spectacled toad
- 26 **Synonymous scientific names**: Ansonia kamblei, Bufo scaber, Bufo tienhoensis, Duttaphrynus
- 27 melanostictus, Rana dubia
- Adult description: females more than 150 mm (6 in) in length; several distinct cranial crests; distinct
- 29 tympanum; double tubercles under third finger only; elliptical parotid; dark spines on tubercles of

- 1 flanks; 8 to 9 large tubercles along sides of dorsum; gray dorsum with brown to reddish spots; speckled,
- 2 whitish ventrum; males have an orange or yellow throat during the breeding season
- 3 **Tadpole description**: 26 to 27 mm (1 in) in length; dark coloration; bufonid body; broad dorsal fin but
- narrow ventral fin; finely serrated beak; inhabit side pools or puddles; metamorphosis in approximately
 25 days
- 5 25 days
- 6 **Reproduction**: breeds during the rainy season or throughout the year, depending on location; breeds in
- 7 any available water; males call from shallow pools; male-male competition; lays paired strings of eggs;
- 8 metamorphosis occurs in about 25 days
- Habitat: Habitat generalist; ponds, paddy fields, low hills, mountains, coastal plains; under stones, logs,
 dense vegetation, crevices
- 11 Human health impacts: secrete toxins that can cause severe illness or death if ingested; may be a host
- 12 for the causative agent of human angiostrongyliasia
- 13 **Economic impacts**: none found in the literature, but undocumented impacts may exist
- 14 **Ecological impacts**: consumes agricultural pests
- 15 Pathways: boat, cargo
- 16 **Control measures**: no information found in the literature
- 17 **References**: Jorgensen et al. 1986; Ding 1988; Saidapur and Girish 2001; Lever 2003; Keomany et al.
- 18 2007; Kraus 2009; AmphibiaWeb 2010; Frost 2010
- A8.1.3 *Eleutherodactylus coqui:* established in Hawai'i, individuals have been detected and removed
 from Guam on multiple occasions.
- 21 **Common names**: coqui frog, Puerto Rican coqui
- 22 Synonymous scientific names: Eleutherodactylus martinicensis, Eleutherodactylus portoricensis
- Adult description: males approximately 34 mm (1.3 in) snout to vent length; females approximately 41
- 24 mm (1.6 in) snout to vent length; well-developed pads at the end of the toes; variable coloration with
- 25 the upper body usually being a grey or grey-brown uniform color; may also have an "M" shape between
- the shoulders; two broad, light-colored bars running from the snout through the eye to the axilla of the
- 27 rear legs that is bordered with black spots; a light bar on top of the head between the eyes; underside is
- 28 usually light-colored and stippled with brown
- **Reproduction**: breeds year-round; internal fertilization; lays 1 to 2 dozen eggs; do not need water, may
- 30 construct nests on the ground or use cavities of birds; males care for the clutches; direct development

- 1 Habitat: Habitat generalist; agricultural areas, natural and planted forests, riparian zones, wetlands,
- 2 urban areas
- 3 Human health impacts: none found in the literature, but undocumented impacts may exist
- Economic impacts: lowering of property values and tourism due to the high noise level associated with
 calls
- 6 **Ecological impacts**: increased nutrient cycling, predation on invertebrates causing declines, prey source
- 7 to potentially support invasive snake populations
- 8 **Pathways**: cargo, intentional, nursery trade
- 9 **Control measures**: bans on importation, hand capture, caffeine, citric acid, cargo restrictions and
- 10 inspections, citric acid spray for imported plants, public education
- 11 References: Bartlett and Bartlett 1999; Campbell and Kraus 2002; Campbell et al. 2002; Kraus and
- 12 Campbell III 2002; Beard et al. 2003b; Kaiser and Burnett 2006; Christy et al. 2007a; Christy et al. 2007c;
- 13 Tuttle et al. 2008; Kraus 2009; AmphibiaWeb 2010; ISSG 2010
- 14 A8.1.4 Eleutherodactylus planirostris: established on Guam and in Hawai'i
- 15 **Common names**: greenhouse frog
- 16 **Synonymous scientific names**: Eleutherodactylus ricordii, Euhyas planirostris, Lithodytes ricordii
- 17 Adult description: males about 19 mm (0.7 in) in length; females may be greater than 25 mm (1 in) in
- 18 length; rust, orange, or brown skin, dark, with warts and a whitish or gray venter; either mottled
- 19 markings or light longitudinal stripes; possible dark triangle between the eyes; enlarged finger pads;
- 20 elongate toe pads which point toward the tips of the toes
- 21 **Reproduction**: breeds from late spring to early autumn in Florida; males call from the ground or plants
- and herbs; reproduces in debris or damp holes; lays 1 to 2 dozen eggs; direct development
- 23 Habitat: Habitat generalist; ubiquitous, diverse habitats; woodlands, scrub, yards, gardens, greenhouses
- 24 and nurseries; beneath boards or natural objects, in crevices
- 25 Human health impacts: none found in the literature, but undocumented impacts may exist
- 26 **Economic impacts**: none found in the literature, but undocumented impacts may exist
- 27 **Ecological impacts**: prey source to potentially support invasive snake populations
- 28 Pathways: cargo, nursery trade
- 29 **Control measures**: caffeine, hydrated lime (no longer allowed), public education

Appendix A: APHIS Terrestrial Risk Assessments

- 1 **References**: Stevenson 1976; Bartlett and Bartlett 1999; Campbell and Kraus 2002; Kraus and Campbell
- 2 III 2002; Christy et al. 2007a; Christy et al. 2007c; Kraus 2009; ISSG 2010
- 3 A8.1.5 Fejervarya cancrivora: established on Guam
- 4 **Common names**: Asian brackish frog, crab-eating frog, mangrove frog, rice field frog
- 5 Synonymous scientific names: Limnonectes cancrivora, Rana cancrivora
- 6 Adult description: information not found
- 7 **Reproduction**: reproduces in any available water
- 8 Habitat: Habitat generalist; mangrove forests, estuarine habitats, swamps, wet coastal areas; swales;
- 9 human-inhabited areas, including rice fields, gardens, and urban areas; can tolerate some salinity
- 10 Human health impacts: none found in the literature, but undocumented impacts may exist
- 11 **Economic impacts**: none found in the literature, but undocumented impacts may exist
- 12 Ecological impacts: prey source to potentially support invasive snake populations
- 13 Pathways: aquaculture contaminant, food
- 14 **Control measures**: no information found in the literature
- 15 **References**: Zhigang et al. 2004; Christy et al. 2007a; Christy et al. 2007c; Kraus 2009
- 16 A8.1.6 Fejervarya limnocharis
- 17 **Common names**: alpine cricket frog, field frog, rice frog
- 18 Synonymous scientific names: Limnonectes limnocharis, Rana limnocharis
- Adult description: 39 to 43 mm (1.5 to 1.7 in) in length; pointed snout projects beyond the mouth;
- 20 obtuse canthus; width of upper eyelid is wider than the internarial distance, which is longer than the
- 21 interorbital width; distinct tympanum; fingers pointed, toes with obtuse or swollen tips and slightly
- 22 webbed; males with mottled brown, loose upper throat and w-shaped marking; gray brown or olive
- 23 skin; dark "v" between the eyes; yellow stripe down the dorsal midline; white venter
- 24 **Tadpole description**: 26 to 27 mm (1 in) in length; long, oval body; convex venter; tail about twice the
- 25 body length and pointed; dorsal fin broader in the middle, while ventral fin follows the line of the tail;
- 26 dark tip on tail
- **Reproduction**: breeds during the rainy season; males call from edges of flowing water; lays batches of
 eggs adhered to grass

- 1 Habitat: habitat generalist; wetlands, plains, alpine; dense vegetation bordering canals, streams,
- 2 torrents, ponds, puddles, and rice fields; can tolerate some salinity
- 3 Human health impacts: none found in the literature, but undocumented impacts may exist
- 4 **Economic impacts**: none found in the literature, but undocumented impacts may exist
- 5 **Ecological impacts**: prey source to potentially support invasive snake populations
- 6 Pathways: aquaculture contaminant, biocontrol, research, pet trade
- 7 **Control measures**: no information found in the literature
- 8 References: Hutchins et al. 2003a; van Dijk et al. 2004a; Lee et al. 2006; Christy et al. 2007a; Christy et
- 9 al. 2007c; Kraus 2009; Wu and Kam 2009; AmphibiaWeb 2010
- 10 **A8.1.7 Hyla cinerea**
- 11 **Common names**: American green tree frog, Carolina tree frog, green tree frog, marsh tree frog

Synonymous scientific names: Calamita cinereus, Calamita lateralis, Hyla blochii, Hyla carolinensis, Hyla
 lateralis, Hyla semifasciata, Rana bilineata, Rana lateralis

- 14 Adult description: 44.5 to 63.5 mm (1.8 to 2.5 in) in length; females larger; slender body; legs one and a
- 15 half times the head and body length; pointed head, flat between the eyes; large eyes extend laterally;
- 16 skin fold over the bronze-colored tympanum to the shoulder; slight webbing of toes; large disks on
- 17 fingers and toes; bold yellow green to gray green on the dorsum with a white or yellow line along the
- 18 sides of the head and body; similar colored bands on the posterior of the arm and anterior and posterior
- 19 of the legs; lower jaw dark; whitish venter; pale yellow throat; can change color from light to dark
- 20 **Tadpole description**: 4.5 to 5.5 mm (0.2 in) in length at hatching; 60 mm (2.4 in) in length at
- 21 metamorphosis; color changes throughout development; blotches eventually form the lateral bands; in
- later stages body is green, venter is yellow to buff, and the long tail is mottled yellow; arched dorsal fin;
- 23 bulging eyes
- 24 **Reproduction**: reproduces in floating or emergent vegetation; lays eggs in clutches of 478 to 3,946 eggs;
- 25 metamorphose in 24 to 45 days
- 26 **Habitat**: habitat generalist; coastal lowlands, ponds, lakes, swamps, marshes, sloughs, dry streambeds,
- 27 cultivated areas; water margins; perches on broad leaves
- 28 Human health impacts: none found in the literature, but undocumented impacts may exist
- 29 Economic impacts: none found in the literature, but undocumented impacts may exist
- 30 **Ecological impacts**: vector of a disease of weedy plants

- 1 Pathways: aquaculture contamination, cargo, nursery trade, pet trade
- 2 **Control measures**: no information found in the literature
- 3 References: Dickerson 1969; Garton and Brandon 1975; Stevenson 1976; Layne Jr. et al. 1989; Wygoda
- 4 and Williams 1991; Wygoda and Garman 1993; Lever 2003; Gunzburger 2006; Kraus 2009;
- 5 AmphibiaWeb 2010; Frost 2010

6 A8.1.8 Kaloula picta

- 7 **Common names**: painted narrow-mouth toad, slender-digit chorus frog
- 8 Synonymous scientific names: Callula picta, Plectropus pictus
- 9 Adult description: males 32.8 to 51.2 mm (1.3 to 2 in) in length, with an average of 39.6 mm (1.6 in);
- 10 females 34.7 to 56.1 mm (1.4 to 2.2 in) in length, with an average of 42.2 mm (1.7 in); females larger on
- 11 average; dorsal tubercles present; prominent, pointed outer metatarsal tubercle; lateral glandular ridge;
- 12 glandular venter; stratified coloration on flank and posterior thigh; may have spots on the lower back
- 13 **Reproduction**: breeds May through February, beginning with the rainy season, and peaks July through
- 14 October; males call from the water; reproduces in ephemeral pools; lays 812 to 4,029 eggs; one clutch
- 15 per female per year; eggs hatch within 13 to 15 hours; 3.1-3.3 mm (0.1 in) in length at hatching;
- 16 metamorphose in 18 days
- 17 **Habitat**: forests, shrublands, grasslands, wetlands, tropics; most common in human-inhabited areas,
- 18 including agricultural lands, ditches, artificial ponds, gardens, and urban areas; burrows or hides in logs,
- 19 dropped coconuts, or stones
- 20 Human health impacts: none found in the literature, but undocumented impacts may exist
- 21 Economic impacts: none found in the literature, but undocumented impacts may exist
- 22 Ecological impacts: none found in the literature, but undocumented impacts may exist
- 23 Pathways: boat, cargo
- 24 **Control measures**: no information found in the literature
- 25 **References**: Cendaña and Fermin 1940; Diesmos et al. 2002; Diesmos et al. 2004a; Christy et al. 2007a;
- 26 Christy et al. 2007c; Kraus 2009; Frost 2010

27 A8.1.9 Kaloula pulchra

- 28 Common names: Asian painted frog, banded bullfrog, beautiful kaloula, Malayan narrow-mouthed frog,
- 29 Malaysian narrow-mouth toad, Malaysian painted frog, ox frog, painted balloon frog, painted bullfrog,
- 30 painted burrowing frog, painted microhylid frog, piebald digging frog

- 1 Synonymous scientific names: Callula macrodactyla, Callula pulchra, Kaloula aureata, Kaloula
- 2 macrocephala
- 3 Adult description: 54 to 75 mm (2.1 to 3 in) in length; females larger; robust body with short, thick hind
- 4 legs; rounded snout; two spades on feet for digging; lacks a cervical vertebrae; generally smooth skin;
- 5 dark grey, light brown or pinkish skin with a large brown spot over much of the back; two large, irregular
- 6 light-colored bands running from the eye to the groin; snout tan; whitish to yellow brown venter with
- 7 brown spots; males have a black throat; inflates body when threatened
- 8 **Reproduction**: breeds during the rainy season or year-round, depending on climate; males call while
- 9 floating in the water; reproduces in small pools or ponds; rapid larval growth
- 10 Habitat: habitat generalist; wetlands, riverbanks, dry forests; burrow or hide in vegetation; human-
- 11 inhabited areas, including agricultural, residential, and urban areas; commensal, no longer found in
- 12 undisturbed habitats
- 13 Human health impacts: none found in the literature, but undocumented impacts may exist
- 14 **Economic impacts**: none found in the literature, but undocumented impacts may exist
- 15 **Ecological impacts**: possible predation on native fauna, due to its generalist habits; potential carrier of
- 16 chytridiomycosis; possible competition with native anurans
- 17 Pathways: aircraft, boat, cargo, intentional, pet trade
- 18 **Control measures**: no information found in the literature
- 19 **References**: Heyer 1973; Hutchins et al. 2003a; Kuangyang et al. 2004b; Hou et al. 2006; Christy et al.
- 2007a; Christy et al. 2007c; Tyler and Chapman 2007; Page et al. 2008; Kraus 2009; AmphibiaWeb 2010;
 Frost 2010
- 22 A8.1.10 Limnodynastes tasmaniensis
- 23 **Common names**: marbled frog, spotted grass frog, spotted marsh frog
- 24 **Synonymous scientific names**: *Limnodynastes peronii var. tasmaniensis, Limnodynastes tasmanicus*
- Adult description: maximum 48 mm (1.9 in) in length; generally Rana-like appearance; green to olive-
- 26 gray back with dark blotches; white venter; dark line from snout to arm; dark spots anteroventral to the
- eye; light ridge from the upper jaw to the top of the foreleg; usually a white stripe along the midline of
- 28 the dorsum; smooth to slightly rough skin; very little webbing on toes
- 29 **Tadpole description**: dark dorsum with gold spots on the ventrum of the tail

- 1 **Reproduction**: breeds year-round, with peaks August through March; males call from vegetation on
- 2 edges of shallow water; aquatic; reproduces in grassy ditches, small pools, grassy marshes, and shallow
- 3 ponds; lays foam nests of 90 to 1,350 eggs adhering to vegetation; metamorphose in 3 to 5 months or
- 4 less; sexually mature at 80 to 100 days after metamorphosis
- 5 Habitat: habitat generalist; streams, lakesides, marshes, shrublands; under logs, stones, or debris
- 6 Human health impacts: none found in the literature, but undocumented impacts may exist
- 7 Economic impacts: none found in the literature, but undocumented impacts may exist
- 8 **Ecological impacts**: known to carry chytridiomycosis, a possible threat to native anurans
- 9 Pathways: cargo
- 10 **Control measures**: no information found in the literature
- **References**: Moore 1961; Hutchins et al. 2003a; Hero et al. 2004b; Kraus 2009; AmphibiaWeb 2010;
 Frost 2010
- 13 **A8.1.11** Litoria aurea
- Common names: golden bell frog, golden frog, golden tree frog, green frog, green and golden bell frog,
 green and golden swamp frog
- 16 **Synonymous scientific names**: Auletris jacksoniensis, Hyla aurea, Hyla jacksoniensis, Hyla jacksonii, Rana 17 aurea, Ranoidea aurea, Ranoidea jacksoniensis, Ranoidea resplendens, Ranoidea ulongae
- 18 Adult description: about 55 to 108 mm (2 to 4.3 in) in length; females larger; glandular stripe from the
- 19 mouth to the base of the forearm; fleshy webbing on toes and disks on fingers and toes; cream or yellow
- 20 fold extending from the eye almost to the groin; fold on chest; sides and abdomen have a rough texture;
- 21 prominent, gold tympanum; smooth, bright green dorsum with brown blotches; white venter; males
- 22 have a yellowish throat
- 23 **Tadpole description**: large at metamorphosis; high tail fin; heavily pigmented
- 24 **Reproduction**: breed in mid-spring to summer, peaking October-March; males call from water; lays a
- 25 mat of 2,400 to 11,600 eggs; hatch in 2 to 3 days; metamorphose in about 2, but up to 11, months
- 26 Habitat: habitat generalist; ponds, lakes, streams, grassy marshes, swamps, low-lying grasslands, forest
- 27 clearings, agricultural lands; prefers isolated, still, shallow, and pristine waters; perches in emergent
- 28 vegetation
- 29 Human health impacts: carries the pathogen which causes eosinophilic meningitis (EM) in humans
- 30 Economic impacts: none found in the literature, but undocumented impacts may exist

- 1 Ecological impacts: predation on native skinks and other vertebrates; known to carry chytridiomycosis, a
- 2 possible threat to native anurans
- 3 **Pathways**: biocontrol, cargo, intentional, pet trade, possibly as food for ducks
- 4 **Control measures**: no information found in the literature
- 5 **References**: Moore 1961; Pyke and White 1996, 2001: Lever 2003: Hero et al. 2004d: Vörös et al. 2008:
- 6 Kraus 2009: AmphibiaWeb 2010: Frost 2010: ISSG 2010
- 7 A8.1.12 Litoria caerulea
- 8 **Common names**: Australian green tree frog, Australian tree frog, blue frog, great green tree frog, green
- 9 tree frog, smiling frog, White's tree frog
- 10 **Synonymous scientific names**: Calamita cyanea, Calamites coreulea, Hyla caerulea, Hyla coerulea, Hyla
- 11 cyaneus, Litoria irrorata, Pelodryas caeruleus, Pelodryas irrorata, Rana austrasiae, Rana caerulea, Rana
- 12 coerulea
- 13 Adult description: about 72.4 to 97.7 mm (2.8 to 3.8 in) in length; dorsum solid, leaf green to greenish
- brown; white venter with greenish throat; anterior and posterior of the thigh is tan or yellow-green;
- 15 occasionally white spots on the dorsum; large glandular ridge of skin between the eye and shoulder;
- 16 prominent tympanum; fingers slightly webbed, toes heavily webbed
- 17 **Reproduction**: breeds October to January in Australia; males call from hiding spots near water;
- reproduces in ponds; lays clusters of 100 to 200 eggs, with 2,000 to 3,000 eggs total; metamorphose in 6
 weeks
- 20 **Habitat**: habitat generalist; deserts, woodlands, grasslands, shrublands, rain forests; often in human-
- 21 inhabited areas, near buildings or objects holding water; perches on or hides in various objects; does not
- 22 need a water body, can withstand severe droughts
- 23 Human health impacts: none found in the literature, but undocumented impacts may exist
- 24 **Economic impacts**: none found in the literature, but undocumented impacts may exist
- 25 **Ecological impacts**: known to carry chytridiomycosis, a possible threat to native anurans
- 26 **Pathways**: biocontrol, cargo, intentional, pet trade
- 27 Control measures: no information found in the literature
- 28 **References**: Moore 1961; Main and Bentley 1964; Buttemer 1990; Christian and Parry 1997; Bartlett and
- 29 Bartlett 1999; Lever 2003; Hero et al. 2004e; Berger et al. 2005; Kraus 2009; AmphibiaWeb 2010; Frost
- 30 2010

1 A8.1.13 Litoria chloris

- 2 **Common names**: Australian red-eyed tree frog, north coast green tree frog, red-eyed green tree frog,
- 3 red-eyed tree frog, southern orange-eyed tree frog
- 4 **Synonymous scientific names**: *Dryomantis chloris, Hyla chloris*
- 5 Adult description: about 52.7 to 65 mm (2 to 2.6 in) in length; distinct tympanum with a ridge from the
- 6 eye across the dorsal side of the membrane; rounded canthus; webbed fingers and toes with large disks;
- 7 leaf green dorsum; white to bright yellow venter; purplish or brown posterior of thigh; inner portion of
- 8 hands is yellow, whereas the outer portion is green; red eyes
- **Tadpole description**: medium sized; coloration is light grey to dark brown; may have gold along the
 sides
- 11 Reproduction: breeds during heavy rains in spring and summer, October to February; males call from
- 12 the ground or shallow pools beside streams; reproduces in flooded spots, mountain streams, and
- 13 grasslands; lays single egg or clumps of eggs within vegetation; each female lays over 1,000 eggs per
- 14 year; sexually mature in 2 to 3 years
- 15 **Habitat**: coastal rain forests, wet sclerophyll forests, and human-inhabited areas, especially in objects
- 16 holding water; perches high in trees
- 17 Human health impacts: none found in the literature, but undocumented impacts may exist
- 18 **Economic impacts**: none found in the literature, but undocumented impacts may exist
- 19 **Ecological impacts**: none found in the literature, but undocumented impacts may exist
- 20 Pathways: cargo, intentional
- 21 Control measures: no information found in the literature
- 22 **References**: Moore 1961; Hero et al. 2004c; Morrison et al. 2004a; FAN 2006; Kraus 2009; AmphibiaWeb
- 23 2010; Frost 2010
- 24 A8.1.14 Litoria ewingii
- Common names: Australian brown tree frog, brown tree frog, Ewing's tree frog, southern brown tree
 frog, whistling tree frog
- Synonymous scientific names: Hyla ewingi, Hyla inguinalis, Rawlinsonia calliscelis, Rawlinsonia ewingi,
 Rawlinsonia parvidens
- Adult description: 26 to 50 mm (1 to 2 in) in length; short legs and a broad head; toes with small disks
- 30 and very slight webbing; distinct tympanum; grey to dark brown, smooth dorsum; brown to black patch

- 1 on back extending from between the eyes to the cloaca, often with a light stripe down the midline;
- 2 white stripe extending from the snout, through the eye and tympanum, to the base of the forelegs;
- 3 whitish venter; ventral side of thighs bright orange
- 4 **Reproduction**: breeds year-round; males call from the ground or short emergent or floating vegetation;
- 5 reproduces in still water of various water bodies; lays clumps of eggs, with 500 to 700 eggs total,
- 6 attached to vegetation below the water surface; metamorphosis varies from 7 to 8 weeks to 6 to 7
- 7 months
- 8 Habitat: habitat generalist; moist environments; streams, lakesides, woods, shrublands, rain forests,
- 9 alpine lakes and meadows, and human-inhabited areas, including gardens, pasturelands, and urban
- 10 areas
- 11 Human health impacts: none found in the literature, but undocumented impacts may exist
- 12 **Economic impacts**: none found in the literature, but undocumented impacts may exist
- 13 Ecological impacts: known to carry chytridiomycosis, a possible threat to native anurans
- 14 Pathways: biocontrol, cargo, intentional, pet releases
- 15 **Control measures**: no information found in the literature
- 16 **References**: Moore 1961; Lever 2003; Hero et al. 2004a; Pauza and Driessen 2008; Kraus 2009;
- 17 AmphibiaWeb 2010; Frost 2010
- 18 **A8.1.15 Litoria fallax:** Established on Guam
- 19 Common names: dwarf tree frog, Eastern dwarf tree frog, Eastern sedgefrog
- 20 **Synonymous scientific names**: Dryomantis fallax, Dryomantis glauerti, Hyla bicolor glauerti, Hyla
- 21 glauerti, Hylomantis fallax, Litoria glauerti
- 22 Adult description: information not found
- 23 **Reproduction**: breeds during heavy rains of summer; lays clumps of eggs attached to vegetation below
- the water surface
- 25 Habitat: vegetation on margins of swamps, streams, lagoons, ponds, and farm dams; dense populations
- 26 Human health impacts: none found in the literature, but undocumented impacts may exist
- 27 Economic impacts: none found in the literature, but undocumented impacts may exist
- 28 **Ecological impacts**: prey source to potentially support invasive snake populations

- 1 **Pathways**: aircraft, cargo, escape
- 2 **Control measures**: no information found in the literature

References: Lever 2003; Christy et al. 2007a; Christy et al. 2007c; Kraus 200;, AmphibiaWeb 2010; Frost
2010

- 5 A8.1.16 Microhyla pulchra: Established on Guam
- 6 **Common names**: beautiful pygmy frog, Guangdong rice frog, marbled pygmy frog, painted chorus frog,
- 7 painted frog, yellow-legged narrow-mouthed frog, yellow-legged pigmy frog
- 8 **Synonymous scientific names**: *Diplopelma pulchrum, Engystoma pulchrum, Microhyla hainanensis,*
- 9 Microhyla major, Microhyla melli, Microhyla pulchrum, Ranina symmetrica, Scaptophryne labyrinthica
- 10 **Adult description**: about 32 mm (1.3 in) in length; slender with a prominent snout; distance between
- 11 the upper eyelids does not exceed the interorbital space; lacks disks on digits but has some webbing on
- 12 toes; large subarticular tubercles; generally smooth, olive, grey, or pinkish brown dorsum; a thin, dark
- 13 bar between the eyes; dark band extending from the eye to the flank; nested v-shaped markings on the
- back, with the arms of the v's often breaking up into spots; barred markings on legs; yellowish white
- 15 venter, with mottling on the throat and chest
- 16 **Reproduction**: breeds during the rainy season, April to October; reproduces in ephemeral pools, ponds,
- 17 and paddy fields; metamorphose in about 23 days
- 18 Habitat: habitat generalist; common in forest edges; ponds, mud, brackish marshes, grasslands, and
- 19 human-inhabited areas including gardens, fields and plantations
- 20 Human health impacts: none found in the literature, but undocumented impacts may exist
- 21 Economic impacts: none found in the literature, but undocumented impacts may exist
- 22 **Ecological impacts**: prey source to potentially support invasive snake populations
- 23 Pathways: aquaculture contaminant
- 24 **Control measures**: no information found in the literature
- **References**: Boring 1934; van Dijk et al. 2004b; Christy et al. 2007a; Christy et al. 2007c; Kraus 2009;
- 26 Frost 2010
- 27 A8.1.17 Osteopilus septentrionalis
- 28 **Common names**: Cuban tree frog, giant tree frog
- 29 Synonymous scientific names: Hyla dominicensis, Hyla septentrionalis

- 1 Adult description: males 27 to 89 mm (1 to 3.5 in), and some up to 100 mm (4 in) in length; females 52
- 2 to 165 mm (2 to 6.5 in) in length; usually warts on dorsum; rounded snout; prominent tympanum; pale
- 3 green, gray, light brown, or reddish brown to bronze skin; dark reticulations or elongate markings,
- 4 possibly with lighter cream or yellow markings on the flanks; venter whitish; gray throat common in
- 5 males; large finger disks with basal webbing; skin on top of head co-ossified with the skull, forming a
- 6 casque
- Tadpole description: 32 mm (1.3 in) in length; large; ovoid body; small, anteroventral mouth; caudal fins
 high with pointed tip; black body with grayish caudal musculature; black or brown spots on fins
- 9 **Reproduction**: breeds throughout the rainy season although males are reported to breed on only a
- single day; population increases dramatically post-breeding; males call from elevated sites, such as in
- 11 bushes or trees; reproduce in ephemeral ponds, flooded areas, ditches, swimming pools, and fountains;
- 12 lays clusters of 25 to 75 eggs, up to more than 200 eggs total
- 13 Habitat: habitat generalist; low to moderate elevations; humid habitats; under objects or in plants;
- 14 human-inhabited areas, including urban areas, city parks, swimming pools, and gardens
- Human health impacts: skin secretions may cause irritation to mucous membranes in humans; matingcalls may be annoying
- 17 **Economic impacts**: clogged drains; water contamination; cause of short circuits in transformers
- 18 **Ecological impacts**: predation of native frogs
- 19 **Pathways**: boat, cargo, intentional, nursery trade, pet trade, vehicle, on/in construction materials
- 20 **Control measures**: early detection, exclusion, hand capture with euthanasia, plant fumigation
- 21 **References**: Allen and Neill 1953; Stevenson 1976; Carmichael and Williams 1991; Bartlett and Bartlett
- 1999; Townsend et al. 2000; Savage 2002; Bomford et al. 2005; Owen 2005; Smith 2005; Platenberg and
- Boulon Jr. 2006; Vargas Salinas 2006; Varnham 2006; Anguilla National Trust 2007; Campbell 2007;
- 24 Johnson 2007; Hedges et al. 2008; Kraus 2009; Perry 2009; Frost 2010; ISSG 2010

25 A8.1.18 Polypedates leucomystax

- 26 **Common names**: Asian brown tree frog, banana frog, bamboo tree frog, common tree frog, four-lined
- tree frog, golden foam-nest frog, golden tree frog, jar tree frog, Java whipping frog, Malayan house frog,
- 28 perching frog, striped tree frog, white-lipped tree frog
- 29 **Synonymous scientific names**: *Hyla leucomystax, Hyla quadrilineata, Hyla sexvirgata, Polypedates*
- 30 rugosus, Polypedates teraiensis, Rhacophorus maculatus leucomystax

- 1 Adult description: males 50 mm (2 in) in length; females 80 mm (3 in) in length; dorsum various shades
- 2 of brown; markings range from spots to longitudinal stripes; is able to change color, from light during
- 3 the day to darker at night
- 4 Tadpole description: about 6 to 14 mm (0.2 to 0.6 in) in length; lateral eyes
- 5 **Reproduction**: can breed year-round, depending on climate, but peaks during the rainy season; aquatic;
- 6 males call from water margins and/or perches in vegetation; reproduces in ephemeral pools; lays a foam
- 7 nest of 100 to 400 eggs, attached to vegetation; metamorphose in 28 to 33 days
- 8 Habitat: habitat generalist; wetlands, forests, edge habitats, beaches, and human-inhabited areas,
- 9 including agricultural lands, ditches, urban areas, garden ponds, and buildings; commensal
- 10 Human health impacts: none found in the literature, but undocumented impacts may exist
- 11 **Economic impacts**: none found in the literature, but undocumented impacts may exist
- 12 **Ecological impacts**: possible competition with endemic anuran species
- 13 Pathways: aircraft, boat, cargo
- 14 **Control measures**: no information found in the literature
- 15 **References**: Heyer 1973; Diesmos et al. 2004b; Christy et al. 2007a; Christy et al. 2007c; Kraus 2009;
- 16 Kuraishi et al. 2009; AmphibiaWeb 2010; Frost 2010
- 17 A8.1.19 Polypedates megacephalus: Established on Guam
- Common names: Hong Kong whipping frog, hour-glass-marked tree frog, spot-legged tree frog, white lipped tree frog
- Synonymous scientific names: Polypedates maculates var. unicolor, Rhacophorus leucomystax
 megacephalus
- Adult description: 40 to 66 mm (1.6 to 2.6 in) in length; x-shaped markings or 4 longitudinal stripes
- 23 **Reproduction**: breeds March to September (in native range); reproduces in shallow, still water with
- 24 aquatic vegetation; lays foam nests of 300 to 400 eggs, in vegetation overhanging water
- 25 Habitat: habitat generalist; wetlands, ponds, marshes, tropical forests, grasslands, shrublands, bamboo
- 26 groves, and cultivated fields, orchards; dense vegetation;
- 27 Human health impacts: none found in the literature, but undocumented impacts may exist
- 28 **Economic impacts**: none found in the literature, but undocumented impacts may exist

- 1 **Ecological impacts**: prey source to potentially support invasive snake populations
- 2 **Pathways**: aquaculture contaminant
- 3 Control measures: no information found in the literature
- 4 References: Lazell et al. 1999; Lau et al. 2004; Lee et al. 2006; Christy et al. 2007a; Christy et al. 2007c;
- 5 Wu et al. 2007; Kraus 2009; Frost 2010

6 A8.1.20 Pseudacris regilla

- 7 **Common names**: Cascade mountain tree frog, northern pacific tree frog, Oregon wood frog, Pacific
- 8 chorus frog, Pacific hyla, Pacific tree frog, Pacific tree-toad, western Oregon tree frog
- 9 Synonymous scientific names: Hyla regilla, Hyla scapularis, Pseudacris pacifica
- 10 Adult description: males 25.5 to 48 mm (1 to 1.9 in) in length; females 25 to 47 mm (1 to 1.9 in) in
- 11 length; toes with large disks and webbing; gray to green to brown dorsum; black stripe extending from
- 12 the snout, through the eye, to the shoulder; commonly a triangular mark on the head and dark spots
- across the back and legs; bands or blotches on legs; able to change colors in different environments;
- 14 males have a wrinkled throat
- 15 **Tadpole description**: 45 to 55 mm (1.8 to 2.2 in) in length at metamorphosis; deep-bodied with a tail
- 16 twice the body length; black, yellowish brown, or dark brown coloration with black spots; whitish venter
- 17 with a bronze tint
- 18 **Reproduction**: breeds January to July; aquatic; males call from ponds; male-male competition;
- 19 reproduces in still or slow-moving waters, often with vegetation; lays clusters of 9 to 80 eggs, with 400
- 20 to 750 eggs total, often attached to submerged vegetation; each female may lay more than 3 clutches
- 21 per year; eggs hatch in 1 to 5 weeks; metamorphose in about 2 to 2.5 months; sexually mature in less
- 22 than 1 year to 2 years
- Habitat: habitat generalist; springs, oases, rivers, ponds, marshes, sloughs, forests, grasslands, deserts,
- 24 and human-inhabited areas, including ditches, plant nurseries, livestock water tanks, and other
- 25 agricultural areas; most time spent on the ground under vegetation or other cover
- 26 Human health impacts: none found in the literature, but undocumented impacts may exist
- 27 Economic impacts: none found in the literature, but undocumented impacts may exist
- Ecological impacts: known to carry chytridiomycosis, a possible threat to native anurans; may compete
 with California tree frogs
- 30 **Pathways**: agricultural trade, cargo, intentional, nursery trade, pet trade

- 1 **Control measures**: no information found in the literature
- 2 **References**: Dickerson 1969; Fellers et al. 2001; Rorabaugh et al. 2004; Christy et al. 2007a; Christy et al.
- 3 2007c; Kraus 2009; AmphibiaWeb 2010; Frost 2010; Somma 2010b

4 A8.1.21 Rana catesbeiana

- 5 **Common names**: American bullfrog, bullfrog
- 6 **Synonymous scientific names**: Lithobates catesbeianus, Rana catesbeana, Rana catesbyana
- 7 Adult description: the largest frog in North America; about 101.6 to 165.1 mm (4 to 6.5 in) in length,
- 8 with a record of 203.2 mm (8 in); skin is various shades of green to dark black; lighter venter; sides of
- 9 face and lips bright green; may have dark spots on forelimbs and/or bands on hind limbs; yellow throats
- 10 common in males, whereas females have white throats; has a ridge from the eye down to the top of the
- 11 foreleg; the longest toe extends beyond the webbing of the foot
- 12 **Tadpole description**: up to 76.2 mm (3 in) in length; stippled olive with lateral lines and a lighter venter
- 13 **Reproduction**: males call from sides of water on floating vegetation; male-male competition during the
- breeding season; aquatic; reproduces in vegetation-choked shallows; lays rafts of up to 20,000 eggs;
- 15 hatch in 3 to 5 days; metamorphose in 2 months to 2 years, depending on climate
- 16 Habitat: habitat generalist; ponds, lakes, swamps, large ditches, wetlands, canals, slow rivers and
- 17 oxbows, rice fields, garden ponds; can withstand high salinity
- 18 Human health impacts: none found in the literature, but undocumented impacts may exist
- 19 **Economic impacts**: consumes agricultural pest insects; damage to aquaculture;
- 20 Ecological impacts: predation on native fauna, especially other herptiles; competition with native
- anurans, in both larval and adult stages; possible disease transmission to native fauna
- 22 Pathways: aquaculture contaminant, biocontrol, farming/hunting for human consumption, intentional,
- 23 lab release, pet trade, natural dispersal
- 24 **Control measures**: Early detection; shooting; use of spears, bow and arrow, clubs, nets, traps; angling;
- electrofishing; hand capture; fencing; collection of egg masses; draining ponds and excavating
- 26 sediments; public education; bans on importation
- 27 **References**: Bartlett and Bartlett 1999; Lever 2003; Kraus 2009; Santos-Barrera et al. 2009;
- 28 AmphibiaWeb 2010; ISSG 2010
- 29 A8.1.22 Rana guentheri: Established on Guam
- 30 **Common names**: Guenther's amoy frog, Guenther's frog, Guenther's red-and-black frog, barking frog

- 1 Synonymous scientific names: Hylarana guentheri, Rana elegans, Sylvirana guentheri
- 2 Adult description: males 65 to 74 mm (2.6 to 2.9 in) in length; females 61 to 74 mm (2.4 to 2.9 in) in
- 3 length; flat head with protruding snout; noticeable maxillary glands at the corners of the mouth; fold
- 4 extending from the tympanum to the shoulder; flattened dorsolateral folds extending from the eye to
- 5 the hip; robust limbs, with hind limbs up to 1.5 times the total body length; lacks disks on fingers and
- 6 toes; smooth skin, excepting the posterior; dark mustard to olive or red brown dorsum; yellowish brown
- 7 to brown dorsum; black marks along the longitudinal folds; lateral black spots; stripes on outside of legs
- 8 and dark spots on posterior of legs; white venter; metallic platinum to gold upper lip
- 9 Tadpole description: dorsolateral eyes; narrow mouth; relatively high tail fin; speckled grayish green
 10 coloration; pointed, speckled brown tail
- **Reproduction**: breeds May to June; reproduces in still water bodies; lays clutches of 2,000 to 3,000 eggs;
 females lay once per year; metamorphose in 45 to 60 days
- 13 Habitat: habitat generalist; lowlands, shrublands, grasslands, riverbanks, ponds, marshes, pools, ditches,
- 14 and paddy fields; disturbed habitats; hides in aquatic vegetation
- 15 Human health impacts: carries the pathogen which causes eosinophilic meningitis (EM) in humans
- 16 **Economic impacts**: none found in the literature, but undocumented impacts may exist
- 17 **Ecological impacts**: prey source to potentially support invasive snake populations
- 18 **Pathways**: aquaculture contaminant
- 19 **Control measures**: no information found in the literature
- 20 **References**: Alicata 1991; Lazell et al. 1999; Kuangyang et al. 2004a; Christy et al. 2007a; Christy et al.
- 21 2007c; Lv et al. 2008; Kraus 2009; AmphibiaWeb 2010; Frost 2010
- 22 A8.1.23 Rana nigromaculata
- 23 Common names: dark-spotted frog, black-spotted pond frog
- 24 Synonymous scientific names: Pelophylax nigromaculatus, Pelophylax nigromaculata, Rana esculenta
- 25 Adult description: vomerine teeth; posterior part of tongue free and forked; toes webbed; horizontal
- 26 pupil; dorsal coloration grey, grayish-olive, olive to green with large dark spots which are sometimes
- 27 absent; numerous longitudinal wrinkles between the dorso-lateral folds; light middorsal line and two
- 28 lines on dorso-lateral folds usually present; no temporal spot; belly white, sometimes with small amount
- 29 of dark spots on throat; males differ from females by having white vocal sacs behind the mouth angles
- 30 and nuptial pads on the first finger

- 1 **Tadpole description**: no information found in the literature
- 2 **Reproduction**: occurs soon after emerging from hibernation; axillary amplexus; 600 to 5,000
- 3 eggs/clutch; metamorphosis depends on latitude and altitude but occurs between May and August;
- 4 sexually mature at 2 years
- 5 Habitat: habitat generalist; meadows; deserts; forests; shrublands; grasslands; wetlands; pastures;
- 6 gardens; urban areas; artificial ponds; prefers stagnant water; hibernate in winter
- 7 Human health impacts: carrier of the Spirometra tapeworm that causes human sparganosis
- 8 Economic impacts: none found in the literature, but undocumented impacts may exist
- 9 **Ecological impacts**: none found in the literature, but undocumented impacts may exist
- 10 Pathways: food, aquaculture, pet trade
- 11 **Control measures**: no information found in the literature
- 12 **References**: Kuzmin et al. 2004; Li et al. 2009; AmphibiaWeb 2010; Frost 2010
- 13 A8.1.24 Rana sylvatica
- 14 **Common names**: wood frog
- Synonymous scientific names: Lithobates sylvaticus, Rana maslini, Rana pennsylvanica, Rana
 temporaria
- 17 Adult description: 37 to 83 mm (1.5 to 3.3 in) in length; females larger; large dorsolateral folds
- 18 extending from the eye to the cloaca, with the lateral edge darker than the medial edge; additional,
- 19 shorter folds along the back; webbed toes; gray to tan to bright reddish brown or golden dorsum; dark
- 20 marking possible on back and sides; some populations have a white line down the dorsal midline; wide,
- dark marking from the snout to the tympanum; white, sometimes mottled, venter with a dark pectoralmark
- Tadpole description: 50 to 60 mm (2 to 2.4 in) in length at metamorphosis; larger individuals are
 cannibalistic
- 25 **Reproduction**: breeds after first rains of late winter to early spring, varies from January to June by
- latitude; aquatic; reproduces in ephemeral pools or ponds; eggs deposited communally; lays clutches of
- 27 500 to 1,500 eggs each; metamorphose in 65 to 130 days; males sexually mature at 1 to 2 years, females
- 28 at 2 to 3 years
- 29 Habitat: habitat generalist; forests, tundra, subalpine woodlands, willow stands, moist meadows,
- 30 swamps, and human-inhabited areas; can be far from water sources; terrestrial hibernator

- 1 Human health impacts: none found in the literature, but undocumented impacts may exist
- 2 Economic impacts: none found in the literature, but undocumented impacts may exist
- 3 **Ecological impacts:** may be a carrier for ranavirus and Batrachochytrium dendrobatidis that can infect
- 4 and kill other amphibians
- 5 **Pathways:** biocontrol, cargo, research
- 6 **Control measures:** no information found in the literature
- 7 **References:** Light 1991; Ouellet et al. 2005; Harp and Petranka 2006; Muir et al. 2007; Kraus 2009;
- 8 AmphibiaWeb 2010; Frost 2010
- 9 A8.1.25 Rhinella marina
- 10 **Common names**: cane toad, giant toad, marine toad
- Synonymous scientific names: Bufo agua, Bufo marinus, Bufo strumosus, Chaunus marinus, Rana
 marina
- Adult description: heavy body with short legs; up to 150 mm (6 in) in length; weight of females up to 1.5
- 14 kg (3.3 pounds); females larger; toes are webbed but fingers are not; large cranial crests; has tarsal
- 15 folds; tan, brown, dark brown, dull green, or black skin with warts; mottled coloration in females; venter
- 16 mottled whitish color; large parotid glands
- Tadpole description: 10 to 25 mm (0.4 to 1 in) in length; ovoid body; subterminal mouth; short tail with
 pointed caudal fin; dark brown or black body and tail
- 19 **Reproduction**: breeds throughout the rainy season (April to November in Costa Rica); males call from
- 20 edges of water bodies; strong male-male competition in populations with high densities; reproduce in
- shallow water with little cover; lays paired strings of 2,500 to 12,500 eggs; hatch in 36 hours to 4 days;
- 22 metamorphose in 14 to 80 days
- 23 Habitat: all lowland and premontane zones, particularly disturbed areas; subtropical forests close to
- 24 fresh water, rainforests, man-made ponds, gardens, drain pipes, debris, under cement piles and boards,
- 25 houses, and disturbed areas; able to withstand a high level of salinity; can withstand a broad
- 26 temperature range
- 27 Human health impacts: secrete toxins (bufotenine toxin) from parotid glands that can cause serious
- 28 illness or death and human fatalities have occurred; reservoirs for Leptospira interrogans that causes
- 29 Weil's disease (infectious jaundice) in humans; calls may disturb sleep
- 30 **Economic impacts**: toxify livestock water sources where they breed and die

- 1 **Ecological impacts**: will eat most anything; competition with native species
- 2 **Pathways**: biocontrol, cargo, seafreight (container/bulk), intentional, natural dispersal, pet trade,
- 3 vehicles, water currents, zoo trade
- Control measures: public education, exclusion; research being conducted: use of parasites and viral
 vectors, pheromones
- 6 **References**: Hinckley 1963; Pernetta and Watling 1979; Brandt and Mazzotti 1990; Catling et al. 1999;
- 7 Crossland 2000; Lever 2001; Christy et al. 2007a; Kraus 2009; ISSG 2010
- 8 **A8.2 Birds:** an important species for Micronesia which in not included in this list is the Eurasian
- 9 Tree Sparrow which is established on various islands within Micronesia including Guam.
- 10 Various other species could readily be added to this list.
- 11 A8.2.1 Columba livia: established on numerous islands in the region and the broader Pacific
- 12 **Common names**: common pigeon, domestic pigeon, feral pigeon, rock dove
- 13 Synonymous scientific names: no information found in the literature
- 14 Adult description: 29 to 36 cm (11.6 to 14.4 in), 194 to 398 g (6.84 to 14.04 oz); variable species,
- 15 generally blue-grey with green and purple sheen on neck; wings with two black bars; white rump; cere
- 16 whitish; bill black; the description above refers to the wild form; are many patterns among feral birds
- 17 from white, red, and black.
- 18 **Reproduction**: most of the year; as many as five broods per year; two eggs per brood; eggs are smooth,
- 19 white, and glossy; nests on ledges and flat surfaces; new nests are built on top of old nests; nests consist
- 20 of twigs, roots, pine needles, straw, and grass stems; incubation length is 18 days; hatchlings are
- 21 altricial; fledging occurs in 25 to 45 days
- 22 Habitat: Cities, towns, villages, farms, and cliffs.
- Human health impacts: carry up to 60 human pathogens including viruses, bacteria, fungi, and
- 24 protozooans; reasonable evidence that they are responsible for the spread of several noxious diseases
- 25 including: psittacosis or ornithosis, cryptococcal meningitis, histoplasmosis, toxoplasmosis, encephalitis,
- 26 Q fever, chlamydia, campylobacter, diarrheagenic *E. coli*, WNV, *Enterocytozoon bieneusi*, fleas that cause
- 27 allergies
- 28 **Economic impacts**: nuisance in most of the larger cities in the world because of their fouling of
- 29 buildings, statues, etc. with droppings; contaminate grain for human consumption; nests clog
- 30 drainpipes; occasionally interfere with crops; compete with domestic fowl for food.
- 31 **Ecological impacts**: none found in the literature, but undocumented impacts may exist
- 32 **Pathways**: escaped or run wild, intentional.

- 1 Control measures: exclusion, habitat modification, hazing, repellents, toxicants, fumigants, trapping,
- 2 shooting, contraception
- 3 References: Long 1981; Lever 1987; Johnston 1992; Williams and Corrigan 1994; To et al. 1998; Stein
- 4 and Raoult 1999; Trávniček et al. 2002; Haag-Wackernagel and Moch 2004; Haag-Wackernagel and
- 5 Śpiewak 2004; Gibbs et al. 2006; Graczyk et al. 2007; Avery et al. 2008; Magnino et al. 2009; Salant et al.
- 6 2009; Silva et al. 2009; Haag-Wackernagel and Bircher 2010; Rosario et al. 2010
- 7 A8.2.2 Dicrurus macrocercus: Established on Guam and Rota
- 8 Common names: black drongo, drongo, king crow
- 9 Synonymous scientific names: no information found in the literature
- 10 Adult description: 22.5 to 31 cm (11 to 12.4 in); 38 to 59 g (1.34 to 2.08 oz); black with a bluish gloss;
- 11 red eyes; usually white spot on nape; prominent rictal bristles; tail deeply forked; bill black.
- 12 **Reproduction**: breed mainly February to August; amount of eggs variable; 2 to 5 eggs.
- 13 Habitat: open country, marshes, roadsides, cultivated areas, cities, and towns
- 14 Human health impacts: none found in the literature, but undocumented impacts may exist
- 15 **Economic impacts**: none found in the literature, but undocumented impacts may exist
- 16 **Ecological impacts**: thought to be responsible for decline of some small passerines in the Marianas
- 17 **Pathways**: intentional, natural spread
- 18 **Control measures**: no information found in the literature
- 19 **References**: Long 1981
- 20 A8.2.3 Francolinus francolinus
- 21 Common names: black francolin, black partridge, Indian black francolin

22 Synonymous scientific names: none

- 23 Adult description: females lighter than males; mostly black below and rufous brown above; crown to
- 24 nape rufous brown; eye region is black; cheeks and ear-coverts are white; prominent broad chestnut
- collar on dorsal surface of neck surrounded by white-spotted black feathers; feathers of nape distinctly
- 26 mottled black and white; back is brown; lower back, rump, chin, throat, and area below the ear-coverts
- are black; breast is black with oval white spots on sides and flanks; lower breast and thighs are black to
- reddish brown with large white spots or bars; center of abdomen and vent are lighter chestnut with
- 29 whitish bars.

- 1 **Reproduction**: may produce two clutches in India; generally nests in well-concealed areas; ground-
- 2 nesting; nest consists of a shallow scrape or depression on the bare ground which may or may not be
- 3 lined sparingly with grass, stems, twigs, leaves, or feathers; eggs are short-subelliptical to short oval and
- 4 are smooth and glossy; egg coloration dependent on habitat but are pale olive brown to chocolate
- 5 brown and often have white specks of calcareous deposits; clutch size is usually 6 to 8 eggs; incubation
- 6 lasts approximately 18 days; hatchlings are precocial.
- 7 Habitat: habitat generalist; dry grasslands, open pasturelands, dry scrubland and savanna, well-
- 8 vegetated habitats, and areas adjacent to fields
- 9 Human health impacts: none found in the literature, but undocumented impacts may exist
- 10 Economic impacts: none found in the literature, but undocumented impacts may exist
- 11 **Ecological impacts**: alternative prey source for BTS
- 12 **Pathways**: introduced as a game bird, natural spread
- 13 **Control measures**: no information found in the literature
- 14 **References**: Long 1981; Conry 1988b; Islam 1999; Birdlife International 2009a

15 A8.2.4 Lonchura malacca

- 16 Common names: tricolored munia, black-headed munia, chestnut-breasted munia, chestnut mannikin,
- 17 black-headed mannikin
- 18 Synonymous scientific names: none
- 19 Adult description: upper parts brown; rump reddish brown; head, neck, and breast black, underparts
- 20 brown with a black or white patch in the center of the abdomen; vent, thighs, and under tail-coverts
- 21 black; upper tail-coverts and tail yellow to orange-red; bill silver-grey or slaty blue
- 22 **Reproduction**: nest is a ball of coarse grass lined with finer grass and contains a lateral entrance hole at
- the end of a short spout; nest in low bushes, trees, or grass tussocks; clutch size is 4 to 8 eggs
- 24 **Habitat**: forests, shrublands, wetlands, arable lands, plantations.
- 25 Human health impacts: none found in the literature, but undocumented impacts may exist
- 26 **Economic impacts**: damage rice
- 27 Ecological impacts: none found in the literature, but undocumented impacts may exist
- 28 **Pathways**: pet trade, natural spread

- 1 **Control measures**: hazing, glue-coated perches
- 2 **References**: Reidinger and Libay 1979; Long 1981; Birdlife International 2009b
- 3 **A8.2.5 Padda oryzivora:** established in Hawai'l and an incipient population on Guam
- 4 **Common names**: Javan finch, Java sparrow, rice or paddy bird
- 5 Synonymous scientific names: no information found in the literature
- 6 Adult description: 14.5 to 16 cm (5.8 to 6.4 in); head, chin, upper throat, band behind ear-coverts;
- 7 upper tail-coverts and tail black; sides of face to ear-coverts and under tail-coverts white; remainder
- 8 grey; belly and lower flanks vinous; bill pink; pure-white form can occur.
- 9 **Reproduction**: may breed seasonally or year-round depending on location; colonial; nests are bell-
- 10 shaped or domed with a side entrance and are located 1 to 18 m (3.3 to 60 feet) above ground in natural
- and artificial crannies; eggs are white, oval, and matte; clutch size: 3 to 8 eggs; may produce a second
- 12 brood; both sexes incubate; incubation lasts 13 to 15 days; hatchlings are altricial; fledging occurs in 15
- 13 to 17 days
- 14 **Habitat**: rice fields, villages, cities, mangroves, open country, and scrub; largely in association with man.
- 15 Human health impacts: none found in the literature, but undocumented impacts may exist
- 16 **Economic impacts**: destroy agricultural crops, especially rice fields.
- 17 Ecological impacts: none found in the literature, but undocumented impacts may exist
- 18 Pathways: intentional, escaped, imported, religious, ship
- 19 **Control measures**: no information found in the literature
- 20 **References**: Long 1981; Lever 1987; Islam 1997
- 21 A8.2.6 Passer domesticus: established in Hawai'i
- 22 Common names: English sparrow, European sparrow, house sparrow
- 23 **Synonymous scientific names**: no information found in the literature
- Adult description: 14.3 to 15.5 cm (5.72 to .2 in). 25 to 37 g (0.88 to 1.3 oz); crown, nape, and lower
- 25 back dark grey; lores black; nape through eye brown; white stripe over eye; back brown streaked black;
- wings brown with a single white bar on middle coverts; throat and breast black; cheeks and sides of
- 27 neck white; belly whitish or grayish; tail dull brown; bill black. Female: generally lacks as much black on
- 28 throat; upper parts dusky brown; bill brown.

- 1 **Reproduction**: breed all year; 2 to 3 or more broods per year; breeding times depend on area; clutch
- 2 size usually 2 to 7 eggs; eggs are glossy and smooth and are oval to long-oval in shape; the eggs are
- 3 white to greenish white or bluish white with dots or spots of grays or browns particularly around the
- 4 larger end; nests consist of dried vegetation and are often found in enclosed spaces; incubation lasts 10
- 5 to 14 days; hatchlings are altricial; fledging occurs at 14 days.
- 6 **Habitat**: open forest, wooded country, grasslands, cultivated areas, parks, gardens, cities, towns, and
- 7 everywhere there is human settlement.
- 8 Human health impacts: cause contamination with droppings, and help spread human disease, such as
- 9 toxoplasmosis, WNV, chlamydiosis, coccidiosis, salmonellosis, transmissible gastroenteritis,
- 10 shistosomiasis, and trichomoniasis.
- 11 **Economic impacts**: does harm in arable areas and lands adjacent to these areas, damage wheat and
- 12 other cereals, damage vegetable crops, dig up newly sewn seeds, eat fruit crops, block drain and water
- 13 pipes with nesting materials, distribute poultry cestodes and nematodes
- 14 Ecological impacts: displace some indigenous insectivorous birds
- Pathways: biocontrol, intentional, ships, cargo vessels, grain boats, followed horses and their food,
 natural spread
- Control measures: exclusion, removal of roosting sites, hazing, repellents, toxicants, trapping, shooting,
 and changes in agricultural practices.
- 19 **References**: Long 1981; Pascual et al. 1999; Komar et al. 2005; Lowther and Cink 2006; Une et al. 2008;
- 20 Gondim et al. 2010
- 21 A8.2.7 Passer montanus
- 22 **Common names**: tree sparrow
- 23 Synonymous scientific names: no information found in the literature
- Adult description: 11.6 to 15 cm (4.64 to 6 in.); 17 to 27 g (0.6 to 0.95 oz); crown and back of head chestnut; lores, line beneath eye to above ear-coverts, chin and throat black; ear-coverts white, with
- 26 black patch; neck almost surrounded by white collar; upper parts brown, streaked black; underparts
- whitish or ashy; rump, upper tail-coverts and tail buffish brown, wing with two white bars; bill brown or
- 28 grayish.
- 29 **Reproduction**: Breed December to June (September to January in Australia); often colonial; 2 to 3
- 30 clutches per year; nests are domed and consist of loosely intertwined stems of grass, straw, and roots
- 31 surrounding a cup lined with soft material (feathers, fur, flower parts, waste paper, cloth, string, green
- leaves); nest has a side entrance; nests in cavities or dense foliage; clutch size is 4 to 7 eggs; eggs are
- 33 subelliptical, slightly glossy, and smooth; eggs are white to pale gray and are heavily marked with spots,

- 1 blotches, or speckling of dark brown, purple, or gray (usually heavier on broad end); incubation is
- 2 approximately 12 days; hatchlings are altricial; fledging occurs around 14 days.
- 3 **Habitat**: wooded regions, open fields, grasslands, parks, gardens, orchards, villages, and towns.
- 4 Human health impacts: none found in the literature, but undocumented impacts may exist
- 5 **Economic impacts**: damage crop fields; cause damage when grain is drying, being threshed, fed to
- 6 domestic animals and stored in open grain bins; spoil grain with their manure; cause damage to fruit
- 7 crops; damage young vegetable seedlings and leaves; cause damage to houses by nesting in them;
- 8 compete for food with domestic poultry
- 9 Ecological impacts: none found in the literature, but undocumented impacts may exist
- 10 **Pathways**: intentional, ship, boat, steamboat
- 11 **Control measures**: no information found in the literature
- 12 **References**: Long 1981; Lever 1987; Barlow and Leckie 2000
- 13 **A8.2.8 Pycnonotus jocosus:** Established in Hawai'I, Fiji, and Majuro
- 14 **Common names**: Red-eared Bulbul, Red-whiskered Bulbul
- 15 **Synonymous scientific names**: no information found in the literature
- 16 Adult description: 17.3 to 22 cm (6.92 to 8.8 in); 23 to 42 grams (0.81 to 1.48 ounces); upper parts
- brown, with crested blackish crown a red patch behind eye; cheeks and throat white; a broken blackish
- 18 or dark brown band from breast around sides of neck; underparts grayish white; under tail-coverts red;
- 19 tail brown, tipped white; bill black.
- 20 **Reproduction**: variable, January to August; 2 to 3 broods per season; nests are cup-shaped and consist
- of rootlets, twigs, dead leaves, and grasses bound by cobwebs on the outside; the nest cup is lined with
- hair, soft fibers, rootlets, and fine materials; clutch is 2 to 5 eggs; eggs are short oval in shape, and are
- smooth with little or no gloss; eggs are pale pink to reddish white marked with numerous reddish-brown
- blotches, spots, and streaks with secondary markings of pale, inky purple; spots on the eggs may form a
- ring or cap around the broad end; incubation lasts 10 to 14 days; hatchlings are altricial; fledging occurs
- 26 in approximately 12 days.
- 27 Habitat: forest edges, secondary growth, woodland, cultivation, parklands, gardens, and villages.
- 28 Human health impacts: none found in the literature, but undocumented impacts may exist

- 1 **Economic impacts**: Not great pests in native range; in non-native range reported damage fruits,
- 2 vegetables, and flowers; may spread seeds of invasive plants and facilitate germination of those seeds
- 3 by passage through the gut
- 4 Ecological impacts: compete with mockingbirds for berries in Florida
- 5 Pathways: Natural spread, escaped, intentional, unauthorized release, ship
- 6 **Control measures**: repellents
- **References**: Long 1981; Lever 1987; Cummings et al. 1994; Islam and Williams 2000; Mandon-Dalger et
 al. 2004; Linnebjerg et al. 2009
- 9 A8.2.9 Streptopelia bitorquata dusimieri

10 **Common names**: Java ring dove, Javan collared dove, Javan turtledove, Javanese collared dove,

- 11 Philippine turtle-dove
- 12 Synonymous scientific names: Streptopelia bitorquata
- 13 Adult description: 30 cm (12 in); forehead, crown, and nape grey; broad black, white-edged, half collar
- 14 on hindneck; remainder of neck and upper mantle pinkish, often with rusty tinge; breast mauvish pink;
- 15 belly and under tail-coverts white or grayish-white; flanks grayish; back brown; primaries and
- secondaries blackish, remainder of wing blue-grey; rump dark grey-brown; central tail-feathers brown,
- 17 outer feathers pale grey with basal third dark grey, under tail grayish white with basal third black; bill
- 18 blackish or dark grey, red at nape.
- 19 **Reproduction**: April to August (eastern Java); Eggs: 2
- 20 **Habitat**: habitat generalist; forest edges, open country with trees, villages, fields, and cultivation.
- 21 Human health impacts: none found in the literature, but undocumented impacts may exist
- 22 Economic impacts: none found in the literature, but undocumented impacts may exist
- 23 Ecological impacts: none found in the literature, but undocumented impacts may exist
- 24 **Pathways**: intentional
- 25 **Control measures**: no information found in the literature
- 26 **References**: Long 1981; USGS 2005b

1 A8.3 Mammals

2 A8.3.1 Clethrionomys rutilus

Common names: red-backed vole, red-backed mouse, northern red-backed vole, northern red-backed
 mouse

5 Synonymous scientific names: Myodes rutilus

6 Adult description: head and body 80 to 110 mm (3.2 to 4.3 in) in length; tail 23 to 44 mm (0.9 to 1.7 in)

7 in length; weight 14.2 tp 42.6 g (0.5 to 1.5 oz); sides of body yellow; upper parts bright reddish to rufous;

8 ear brown; dorsum red, or dark brown to blackish; tail densely furred; under tail yellow; feet whitish or

- 9 buff.
- 10 **Reproduction**: breed from April to October; gestation is 17 to 20 days; litter size is 1 to 8 pups; produce
- 11 3 to 4 litters per year; young are born naked and helpless; young weaned at 3 to 4 weeks; mature at 3 to
- 12 4 months
- 13 Habitat: habitat generalist; forest and taiga, grassland, tundra, woodland, forest, buildings, around
- 14 decaying stumps.
- 15 Human health impacts: reservoir for tularemia, Lyme disease
- 16 **Economic impacts**: none found in the literature, but undocumented impacts may exist
- 17 **Ecological impacts**: may damage trees
- 18 **Pathways**: plants and nursery trade, with firewood
- 19 Control measures: exclusion, habitat modification, zinc phosphide, anticoagulants, trapping
- 20 References: Nakao et al. 1994: O'Brien 1994: Berdal et al. 1996: Long 2003: Tobin and Fall 2004: Linzey
- 21 et al. 2008
- 22 A8.3.2 Didelphis marsupialis
- 23 Common names: American opossum, black-eared opossum, southern opossum, Virginia opossum
- 24 Synonymous scientific names: Didelphis virginiana
- 25 Adult description: head and body 300 to 584 mm (11.8 to 23 in) in length; tail 255 to 535 mm (10 to 21
- in) in length; weight 136 to 504 g (4.8 to 17.8 oz); females smaller than males; fairly heavy-bodied;
- 27 pointed muzzle with pink nose pad; face is white with black patches around eyes; short, black legs with
- 28 white toes; coloration varies regionally, ranging between grey, black, brown, reddish, and rarely white;
- 29 prehensile tail; fur-lined pouch on abdomen of females

- 1 **Reproduction**: breeds year-round with peaks in January to March and May to July; 1 to 2 litters per year;
- 2 gestation 8 to 13 days; 4, 8 to 18, or 25 young per litter, but must find mammae to survive; young
- 3 develop in pouch for 2 months; weaned at 90 to 100 days; males sexually mature at 8 months, females
- 4 at 6 months
- 5 Habitat: habitat generalist; forest, brush areas, woods near streams, cultivated areas with trees; prefers
- 6 areas with hollow trees; common in suburban and agricultural areas
- 7 Human health impacts: carriers of parasites that affect public health and poultry; reservoir for
- 8 leishmaniasis, toxoplasmosis, tularemia, relapsing fever, leptospirosis, and Rocky Mountain spotted
- 9 fever
- 10 **Economic impacts**: predation on poultry, eat vegetable and corn crops
- 11 **Ecological impacts**: predation on birds, such as the ground dove, possibly causing local extinctions;
- 12 Pathways: cargo, boat, escape, intentional, natural spread
- 13 Control measures: exclusion, habitat modification, trapping, shooting
- 14 **References**: Barr 1963; Henry 1969; McManus 1974; Lins and Lopes 1984; Jackson 1994; Carme et al.
- 15 2002; Long 2003; Yai et al. 2003; Schallig et al. 2007
- 16 A8.3.3 Herpestes javanicus: Established in Hawai'l and Fiji
- 17 Common names: Indian mongoose, small Indian mongoose
- 18 **Synonymous scientific names**: *Herpestes auropunctatus*
- 19 Adult description: head and body of males 250 to 350 mm (10 to 13.8 in) in length; tail 200 to 310 mm
- 20 (8 to 12 in) in length; tail shorter than head and body length; weight 312 to 1,300 g (11 to 46 oz);
- females smaller than males; body slender with short legs; elongated head with a pointed muzzle; tail has
- 22 a muscular base; coloration ranges from buff to dark gray-brown; coat has a speckled or grizzled
- 23 appearance
- 24 **Reproduction**: 2 liters per year; gestation 42 to 43 days; 1 to 5 young per litter, with an average of just
- 25 over 2; altricial; weaned at 4 to 5 weeks; sexually mature in first year
- Habitat: open dry bush and savannah; cultivated and disturbed areas; near villages; lives in burrows and
 crevices but climbs well
- 28 Human health impacts: carries diseases transmissible to humans and pets, including rabies,
- 29 leptospirosis, canine distemper, canine hepatitis, toxoplasma, salmonella, feline panleukopenia,
- 30 streptococcus, and pulmonary virus

- 1 **Economic impacts**: predation on poultry, eggs, and small livestock
- 2 **Ecological impacts**: predation on native wildlife, causing the near extinction of many ground-dwelling
- 3 species of frogs, reptiles, mammals and ground-nesting birds
- 4 Pathways: biocontrol, intentional, natural spread
- 5 **Control measures**: trapping, poisoning (diphacinone), and bounties
- 6 **References**: Baker and Russell 1979; Nellis and Small 1983; Coblentz and Coblentz 1985; Nellis 1989;
- 7 Smith et al. 2000; Krebs et al. 2003; Long 2003; Morley 2004; Blanton et al. 2006; Hays and Conant 2007;
- 8 Watari et al. 2008; Leighton et al. 2009; ISSG 2010
- 9 A8.3.4 Macaca fascicularis
- 10 Common names: Crab-eating Macaque. Long-tailed Macaque, Cynomolgus Monkey, Kera
- 11 Synonymous scientific names: *M. cynomolgus* or *M. irus*
- Adult description: Body length in adult 38-55 cm with comparable short arms and legs. Tail is longer than body, 40-60 cm. Females weight 3-6 kg, while males range from 5-9 kg. "In addition to being taller and heavier, males have much larger canine teeth than females. Macaques have cheek pouches in which they can store food as they forage, and transport it away from the foraging site to eat." (Cawthon Lang
- 16 K.A., 2006). Life span 31 years.
- 17 **Reproduction**: Gestation ranges from 167 to 193 days. Females give birth to one infant.
- 18 **Habitat**: "Long-tailed macaques live in primary, secondary, coastal, mangrove, swamp, and riverine
- 19 forests from sea level up to elevations of 2000 m (6561 ft). They prefer forested areas near water and
- are found in higher densities near riverbanks, lakeshores, or along the seacoast. They preferentially
- 21 utilize secondary forest, especially if it borders human settlement, where they have access to gardens
- 22 and farms to crop-raid. Long-tailed macaques are widespread throughout the islands of Southeast Asia
- 23 into mainland Asia." (Cawthon Lang K.A., 2006)
- 24 Human health impacts: Carrier of B-virus (Cercopethecine herpesvirus 1), which can be transmitted to
- humans, and is estimated to be lethal in 70-80% of untreated human cases (Cohen et al. 2002). Most
- 26 macaques carry B virus without any overt signs of disease (Huff & Barry 2003). Macaques bite and
- 27 scratch humans, which can result in traumatic injury, and can lead to serious infections. They can also
- carry a number of other human and zoonotic diseases, and, "in addition to viruses that have been
- identified, there is the potential for previously unknown diseases to transfer from the monkeys to
- 30 humans posing a serious health risk to nearby communities and beyond." (Cawthon Lang K.A., 2006)
- 31 **Economic impacts**: In their native range, they are known as crop raiders, having impacts on agriculture,
- 32 including fruit crops, root crops such as cassava and sweet potato, and many others. These macaques
- also enter houses when people are not at home and raid food and damage clothing, etc. On the island
- of Angaur, where they are introduced, these macaques have made crop production virtually impossible,

- 1 except for small gardens next to people's homes, and even these are damaged when the residents are
- 2 away from home.
- 3 Ecological impacts: Known predator of bird nests; populations of several native birds on the island of
- 4 Angaur in Palau have been severely impacted either severely reduced in population or completely
- 5 absent. These macaques also prey on insects and small reptiles, as well as small crustaceans, but their
- 6 impact on these species is unknown. Since they are largely frugivorous, they contribute to the spread of
- 7 seeds of some tree species, and can perhaps alter forest composition and structure. "Where they forage
- 8 in mangroves, long-tailed macaques spend time consuming crabs and have also been seen eating frogs,
- 9 shrimp and octopus." (Cawthon Lang K.A., 2006)
- 10 A8.3.5 Microtus californicus
- 11 **Common names**: California vole, California meadow vole, Amargosa vole
- 12 Synonymous scientific names: none
- Adult description: 139 to 207 mm (5.5 to 8 in) total length; tawny olive to cinnamon brown with brown
 to black overhairs; gravish underparts; bicolored tail; pale feet
- 15 **Reproduction**: can breed every 3 weeks in good conditions; breeding season varies depending on
- 16 region; year-round breeders in coastal populations; nests are located under logs, boards, or a few
- 17 centimeters under the earth's surface; nests are made with dried grasses and forbs; produce 1 to 11
- 18 offspring; gestation lasts approximately 22 days; young are altricial at birth; young weaned in
- approximately 2 weeks; young generally independent at 2 weeks; sexual maturity at approximately 3
- 20 weeks for females and 5 weeks for males.
- Habitat: broad-leafed chaparral, oak woodlands, grasslands, marshy ground, wet meadows, coastal
 wetlands, agricultural areas, and dry, grassy hillsides.
- 23 **Human health impacts**: vectors of plague, tularemia, hantavirus, and Lyme disease
- 24 **Economic impacts**: girdle seedlings and mature trees; damage or destroy crops such as alfalfa, clover,
- 25 grain, potatoes, and sugar beets; damage irrigation systems; damage lawns, golf courses, and ground
- 26 covers
- 27 **Ecological impacts**: girdle seedlings and mature trees; may compete with other rodents
- 28 Pathways: nursery trade
- 29 **Control measures**: exclusion, habitat modification, repellents, zinc phosphide, anticoagulants, trapping
- 30 **References**: Greenwald 1956; Jameson Jr. 1958; Stark 1963; Kartman and Hudson 1971; Hudson et al.
- 31 1972; Heske et al. 1984; O'Brien 1994; Song et al. 1995; Bennett et al. 1999; Peronne 2002; Long 2003;
- 32 Vredevoe et al. 2004; Álvarez-Castañeda et al. 2008

1 A8.3.6 Mus musculus

- 2 **Common names**: common mouse, house mouse
- 3 **Synonymous scientific names**: *Mus domesticus*
- 4 Adult description: head and body 70 to 102 mm (2.8 to 4 in) in length; tail 65 to 95 mm (2.6 to 3.7 in) in
- 5 length; weight 8.5 to 41.5 g (0.3 to 1.5 oz); body brownish grey with a paler venter; coloration ranges
- 6 from light brown to dark grey; ears and muzzle pointed; large eyes; the semi-naked tail is as long as the
- 7 head and body
- 8 **Reproduction**: r-selected with high reproductive capacity; often continuous breeding; generally 6 to 8
- 9 litters per year, but can be as high as 11; gestation 13 to 31 days; 4 to 12 young per litter; altricial;
- 10 weaned at 21 days; sexually mature in 3 to 8 weeks
- 11 Habitat: habitat generalist; found in every habitat type and on every continent, including Antarctica;
- 12 found especially in human-inhabited places; can maintain populations in extreme conditions; island
- 13 populations often thrive even more than those on the mainland
- 14 Human health impacts: reservoir for various disease organisms and parasites that can affect humans
- 15 such as plague, salmonella, leptospirosis, toxoplasmosis, and rickettsial pox
- 16 **Economic impacts**: agricultural damage, especially to grains and legumes; consumption and
- 17 contamination of stored foods and livestock feed; nuisance noise, odors, and droppings; economic costs
- 18 due to damage to insulation, wiring, and farm machinery
- 19 **Ecological impacts**: predation on native plants and wildlife, including seabird chicks and eggs,
- 20 invertebrates, and reptiles; extinction of native island vertebrates
- 21 Pathways: aircraft, boat, cargo, escape, natural spread, vehicle
- 22 Control measures: anticoagulants, fumigants, traps, repellents, exclusion
- 23 **References**: Timm 1994a: Long 2003: Witmer and Jojola 2006: Meerburg et al. 2009: ISSG 2010
- 24 A8.3.7 Myotis lucifugis
- 25 Common names: little brown bat, little brown myotis
- 26 Synonymous scientific names: Myotis lucifugus
- 27 Adult description: 60 to 102 mm (2.4 to 4 in) in length; 222 to 269 mm (8.7 to 10.6 in) wingspan; weight
- 28 5 to 14 g (0.2 to 0.5 oz); pale tan through reddish brown to dark brown depending on geographic
- 29 location; ventral side is lighter in color; fur is glossy and sleek

- 1 Reproduction: produce 1 to 2 offspring; gestation lasts 50 to 60 days; young are weaned at 3 to 4
- 2 weeks; young are independent at 4 weeks; sexual maturity at approximately 7 months
- Habitat: habitat generalist; buildings, trees, under rocks, in piles of wood, abandoned mines or caves,
 forested lands near water
- 5 Human health impacts: reservoirs for coronavirus, polyomavirus, rabies; guano is associated with
- 6 histoplasmosis, associated with bat-aircraft strikes
- 7 **Economic impacts**: may roost in dwellings associated with humans leaving rub marks, guano, and urine;
- 8 noise may be bothersome to some people; associated with bat-aircraft strikes
- 9 Ecological impacts: none found in the literature, but undocumented impacts may exist
- 10 **Pathways**: cargo, ships, aircraft, natural dispersal
- 11 Control measures: exclusion, repellents, trapping
- 12 **References**: Fenton and Barclay 1980; Burnett 1989; Greenhall and Frantz 1994; Constantine 2003;
- 13 Havens and Myers 2006; Arroyo-Cabrales and Castaneda 2008; Misra et al. 2009; Peurach et al. 2009
- 14 A8.3.8 Pipistrellus javanicus
- 15 Common names: Javan pipistrelle
- 16 **Synonymous scientific names**: *Pipistrellus babu Thomas, 1915; Pipistrellus camortae Miller, 1902;*
- 17 Pipistrellus peguensis Sinha, 1969; Scotophilus javanicus Gray, 1838
- Adult description: 75 to 90 mm (3 to 3.5 in) total length; weighs 4 to 7 g (0.1 to 0.2 oz); dark brown fur
- 19 that is darker at the base; fur is lighter ventrally; flat head with a broad muzzle that appears swollen;
- 20 short ears
- 21 **Reproduction**: have 3 breeding seasons; produce 2 offspring/breeding season
- 22 Habitat: habitat generalist; common in urban and agricultural areas; primary and secondary lowland
- 23 montane forest, caves
- 24 Human health impacts: associated with bat-aircraft strikes
- 25 **Economic impacts**: associated with bat-aircraft strikes
- 26 **Ecological impacts**: none found in the literature, but undocumented impacts may exist
- 27 Pathways: cargo, ships
- 28 **Control measures**: no information found in the literature

- References: Daniel and Yoshiyuki 1982; Constantine 2003; Bates et al. 2005; Francis et al. 2008; Peurach
 et al. 2009
- 3 A8.3.9 Rattus exulans
- 4 Common names: kiore, little rat, Maori rat, Pacific rat, Polynesian rat
- 5 Synonymous scientific names: Mus exulans, Mus maorium
- 6 Adult description: head and body 80 to 140 mm (3.2 to 4.1 in) in length; tail 108 to 147 mm (4.3 to 5 in)
- 7 in length; weight 30 to 180 g (1 to 6 oz); dorsum brown or grey brown, venter whitish; pointed muzzle
- 8 and large ears; tail dark with fine scales; smaller than the black and Norway rats
- 9 **Reproduction**: breeds year-round, peaks in spring to late summer; 1 to 6 or more litters per year;
- 10 gestation 19 to 30 days; altricial; weaned at 4 weeks; mature in 8 to 12 months
- 11 Habitat: habitat generalist; bush, scrub, grassland, forest; under logs and rocks; houses, clearings,
- 12 gardens, paddy fields
- 13 Human health impacts: carries zoonotic diseases including leptospirosis, plague, lungworm, and others;
- 14 create breeding sites for mosquitoes by knocking coconuts to the ground
- 15 **Economic impacts**: damages rice, maize, sugarcane, coconut, cacao, pineapple, mangoes, passion fruit,
- 16 paw paw, cassava, kumarans, and root crops
- 17 Ecological impacts: preys on native birds, lizards, and turtle eggs; consumption of native flora
- 18 Pathways: boat, cargo, food
- Control measures: habitat alteration, snap traps, zinc phosphide, anticoagulants, compound 1080 not
 effective
- 21 **References**: Kepler 1967; Tobin 1994; Vickery 1994; Spennemann 1997; Robinet et al. 1998; Campbell
- and Atkinson 1999; SPREP 2000; Atkinson and Towns 2001; Worthy and Holdaway 2002; Long 2003;
- 23 Meerburg et al. 2009; ISSG 2010
- 24 A8.3.10 Rattus norvegicus
- 25 Common names: brown rat, common rat, Norway rat
- 26 Synonymous scientific names: none
- Adult description: head and body 165 to 280 mm (6.5 to 11 in) in length; tail 122 to 230 mm (4.8 to 9 in)
- in length; weight 120 to 580 g (4.2 to 20.4 oz), up to 909 g (32 oz); robust body; coloration grey to
- 29 grayish brown on dorsum, with a white venter; ears, feet and tail flesh-colored; blunt muzzle and small
- 30 ears and eyes

- 1 **Reproduction**: breeds year-round; 6 litters per year; gestation 20 to 26 days; 5 to 10, and up to 22,
- 2 young per litter; altricial; weaned at 28 days; mature in 3 to 4 months
- 3 Habitat: habitat generalist; found everywhere except deserts and polar regions
- 4 **Human health impacts**: consumption and contamination of stored foods; chew through power cables;
- 5 fleas are vectors of plague; vector of hantavirus
- 6 **Economic impacts**: damage to sugarcane;
- 7 Ecological impacts: reduced Canada goose populations in the Aleutian Islands; decimation and
- 8 extinction of native plant, mammal, reptile, bird and invertebrate populations
- 9 Pathways: boat, natural spread, seafreight (container/bulk)
- 10 Control measures: exclusion, habitat modification, toxicants, fumigants, traps
- 11 **References**: Timm 1994b; Long 2003; Meerburg et al. 2009; ISSG 2010
- 12 A8.3.11 Rattus rattus
- 13 **Common names**: black rat, house rat, roof rat, ship rat
- 14 Synonymous scientific names: none
- Adult description: head and body of males 165 to 254 mm (6.5 to 10 in) in length; tail 140 to 252 mm
- 16 (5.5 to 10 in) in length; weight 85 to 350 g (3 to 8.8 oz); sleek body; coloration blue-black, black or brown
- 17 on dorsum and grey, buff, or whitish on venter; pointed muzzle with black snout; large eyes and ears;
- 18 black or brown tail, mostly naked with fine scales; feet with five toes; similar to the Asian house rat
- 19 (Rattus tanezumi)
- 20 **Reproduction**: breeds year-round; 5 to 6 litters per year; gestation 21 to 30 days; 1, 5 to 8, or 12 young
- 21 per litter; weaned at 21 to 28 days; sexually mature in 3 to 4 months; polygamous; makes a spherical
- 22 nest of loose vegetation and other material
- 23 Habitat: habitat generalist; not found in deserts; prefers rivers, streamsides, and human-inhabited
- 24 areas, such as orchards and gardens
- 25 Human health impacts: reservoir of zoonotic diseases, including leptospirosis and trichinosis; rat fleas
- 26 are vectors for pasteurella, murine typhus, and plague
- 27 **Economic impacts**: agricultural damage to poultry operations and crops such as rice, sugarcane, coconut
- and macadamia orchards; consumption and contamination of stored foods; economic costs from
- 29 damage to structures and materials
- 30 **Ecological impacts**: predation on and extinction of native rats, bats, turtles, tortoises, and endemic birds

- 1 Pathways: cargo, natural dispersal, seafreight (container/bulk), road vehicles
- 2 Control measures: Exclusion, habitat modification, toxicants, fumigants, traps
- 3 References: Marsh 1994; Vanderwerf 2001; Long 2003; Meerburg et al. 2009; ISSG 2010
- 4 A8.3.12 Rattus tanezumi
- 5 **Common names**: Asian house rat, Oriental house rat, tanezumi rat
- 6 **Synonymous scientific names**: *Rattus rattus mindanensis*
- 7 Adult description: males about 191 mm (7.5 in) in length; females about 182 mm (7 in) in length; weight
- 8 150 to 280g (5.3 to 10 oz); males larger; reddish to grayish brown or darker dorsum; lighter venter;
- 9 morphologically similar to the black rat; *R. tanezumi* females have 5 pairs of teats in a different

10 configuration than the 6 pairs found on *R. rattus* females; the two species are separated based on

- 11 genetic analysis
- 12 **Reproduction**: breeds during growth of rice crops; gestation 21 to 29 days; 4 to 10, with an average of 7
- 13 young per litter; polyestrous, possibly up to 6 litters per year; females sexually mature at 2 to 4 months
- 14 Habitat: habitat generalist; disturbed lowlands, grasslands, shrublands, various forests; especially found
- 15 in human-inhabited areas, including agricultural lands, villages, gardens, and urban areas
- 16 Human health impacts: reservoir for hanta virus, Bartonella, scrub typhus, leptospirosis, and
- 17 Cryptosporidium
- 18 **Economic impacts**: damage to rice, sugarcane, and coconut crops; consumption and contamination of
- 19 stored foods; consumption of livestock feed
- 20 **Ecological impacts**: likely preys on birds and bird eggs
- 21 Pathways: unknown
- 22 Control measures: removal; zinc phosphide, racumin; clearing vegetation; scrub burning; fencing;
- 23 research being conducted: timing of application (just prior to the breeding season), cost-benefit analysis
- 24 (Control measures beneficial when crop losses exceed 5%), trap-barrier systems
- 25 **References**: Coleman et al. 2003; Long 2003; Singleton et al. 2003; Tobin and Fall 2004; Wilson and
- Reeder 2005; Li et al. 2007; Miller 2007; Stuart et al. 2007; Heaney and Molur 2008; Jittapalapong et al.
- 27 2009; Lv et al. 2009; Meerburg et al. 2009; Plyusnina et al. 2009; Johansson et al. 2010
- 28 A8.3.13 Suncus murinus: Established on Guam and in the CNMI
- 29 **Common names**: Asian musk shrew, brown musk shrew, house shrew, Indian musk shrew, large musk
- 30 shrew, money shrew, musk shrew

- 1 Synonymous scientific names: Crocidura murina, Sorex murinus, Suncus caeruleus
- 2 Adult description: head and body 50 to 150 mm (2 to 6 in) in length; tail 46 to 100 mm (1.8 to 4 in) in
- length; weight of males 30 to 147 g (1 to 5 oz), females 20 to 82 g (0.7 to 2.9 oz); females smaller;
- 4 coloration pale grey to brown or black with lighter venter; long, pointed nose; prominent, round,
- 5 human-like ears; mostly naked tail with thick base and thin tip; musky odor from sweat glands on throat
- 6 and behind ears
- 7 Reproduction: breeding varies from seasonal to year-round, depending on location; gestation 29.6 to
- 8 30.3 days; 1 to 6 or 8 young per litter; altricial; sexually mature at 36 days
- 9 Habitat: habitat generalist; open grassy areas, swamps, pond margins, grassland, deserts, and human-
- 10 inhabited areas, such as houses, warehouses, drains, croplands, and gardens
- Human health impacts: reservoir for plague, hantavirus, Q fever, and probably salmonella; nuisance
 odors
- Economic impacts: consumption of stored foods; possible predation on poultry; damage to seeds, young
 plants, and grass
- 15 Ecological impacts: competition and predation on invertebrates and vertebrates (particularly lizards);
- 16 damage to seeds, young plants, and grass
- 17 Pathways: biocontrol, boat, cargo, seafreight (container/bulk), vehicle
- 18 **Control measures**: exclusion, habitat alteration, traps, anticoagulants
- 19 **References**: Cavanaugh et al. 1969; Yadav et al. 1979; Rodda and Fritts 1992; Fritts and Rodda 1998;
- 20 SPREP 2000; Varnham et al. 2002; Long 2003 Duplantier et al. 2005; Seymour et al. 2005; Henttonen et
- 21 al. 2008; Meerburg et al. 2009; ISSG 2010
- 22 A8.4 Reptiles: Some species missing from the follow list of possible reptile invaders include
- 23 Iguana iguana (a known invader in Puerto Rica, Florida, Fiji and other locations with at least one
- individual having been found on Guam) and Varanus indicus (which is known from some islands
- of Micronesia but not all suggesting that it might be able to travel and establish on current
- 26 monitor free islands if permitted). There are probably other species which should also be
- added to this list.
- 28 **A8.4.1 Agama agama**
- 29 Common names: African red-headed Agama, Agama lizard, common agama, rainbow lizard
- 30 Synonymous scientific names: Agama boensis, Agama colonorum, Agama picticauda, Agama smithii,
- 31 Lacerta agama, Oreodeira gracilipes, Tropidolepis africanus

- 1 Adult description: whitish underside; buff brown back limbs and tail with a slightly lighter stripe down
- 2 the middle and six to seven dark patches to the side of this stripe. There is some sexual dimorphism. The
- 3 subordinate males, females, and adolescents possess an olive green head. A blue body and yellow tail
- 4 and head characterize the dominant male. Has a large head separated from the body, a long tail, well-
- 5 developed external ear openings and eyelids. The maximum size for male lizards is 25 cm (9.8 in); female
- 6 lizards are 20 cm (7.9 in) in length.
- 7 **Reproduction**: Females reach sexual maturity at age fourteen to eighteen months, males at two years;
- 8 reproduce during wet season although are capable of reproducing nearly year round in areas of
- 9 consistent rainfall; female lays her eggs in a hole she digs with her snout and claws; hole is five
- 10 centimeters deep and is found in sandy, wet, damp soil that is exposed to sunlight nearly all day and
- 11 covered by herbage or grasses; eggs are usually laid in clutches ranging from five to seven ellipsoidal
- 12 eggs; thermoregulated embryo species resulting in all males at 29° C and all females at 26 to 27° C eggs
- hatch within 8 to 10 weeks. Hatchlings will be between 3.7 and 3.8 cm (1.5 in) snout-vent plus their 7.5
- 14 cm (3 in) tail. They will almost immediately start eating rocks, sand, plants, and insects.
- Habitat: habitat generalist; any area with enough vegetation for reproduction (including human
 inhabited areas)
- 16 inhabited areas).
- 17 Human health impacts: none found in the literature, but undocumented impacts may exist
- 18 **Economic impacts**: none found in the literature, but undocumented impacts may exist
- 19 Ecological impacts: none found in the literature, but undocumented impacts may exist
- 20 Pathways: cargo, pet trade
- 21 **Control measures**: no information found in the literature
- 22 **References**: Hilgris 2000; Lever 2003; Kraus 2009; Uetz 2010
- 23 **A8.4.2** Anolis carolinensis: already established in parts of the region
- 24 **Common names**: Green anole
- Synonymous scientific names: Anolis bullaris, Anolis porcatus, Anolis principalis, Dactyloa (Ctenocercus)
 carolinensis, Lacerta principalis
- Adult description: between 127 to 203 mm (5 to 8 in) in length; females are smaller than males; ability
- to change color; color depends on mood, temperature, humidity and health; resting or content anoles
- are brown or bright green; they are darker in color when cold, and pasty gray when overly warm.
- 30 Females have a light vertebral line; displaying males can erect a low vertebral crest on the nape and
- 31 anterior trunk. They have adhesive lamellae on their foot pads; tails and bodies are long and slender,
- 32 and their heads have pointed snouts; keeled scales; rounded tail that is longer than snout-vent length
- 33 (75 mm).

- 1 **Reproduction**: One egg is laid at 14 to 17-day intervals throughout the warm months of the year; eggs
- 2 need moist soil and foliage; incubation varies between just over a month and 2 months. Breeds from
- 3 March to October.
- 4 Habitat: habitat generalist; arboreal; favors tall native grasses, shrubs, and trees. Requires greenery,
- 5 some shade and a moist environment; also can be found on walls and fences.
- 6 Human health impacts: none found in the literature, but undocumented impacts may exist
- 7 Economic impacts: none found in the literature, but undocumented impacts may exist
- 8 **Ecological impacts**: decline of native insects such as buprestid, cerambycid, cucurlionid, and melandryid
- 9 beetles; lycaenid and papilionid butterflies; bees; and odonates.
- 10 **Pathways**: nursery trade, pet trade, biocontrol
- 11 **Control measures**: no information found in the literature
- 12 **References**: Stevenson 1976; Jenssen et al. 1996; Bartlett and Bartlett 1999; Smith 1999; Abe et al.
- 13 2008; Kraus 2009; Uetz 2010
- 14 A8.4.3 Anolis cristatellus
- 15 **Common names**: crested anole, Puerto Rican crested anole, greater Antillian anole
- Synonymous scientific names: Anolis cozumelae, Anolis lindeni, Ctenonotus cristatellus, Ptychonotus
 (Istiocercus) cristatellus, Xiphosurus cristatellus
- 18 Adult description: medium-sized anole; trunk-ground ecomorph. Females can reach 50 mm (2 in) in
- 19 snout to vent length. Males may reach 74 mm (3 in) in length and have dark-bordered dewlaps that
- 20 range in color from olive-green to yellow or orange. Males typically have a wavy tail crest, and the
- 21 vertebral and nape crests can be erected by muscular contraction. The dorsal color ranges from olive-
- tan to almost black, with lighter colored anoles exhibiting dark bars or blotches on the trunk and tail.
- **Reproduction**: reproductive seasonality observed; seasons depend on elevation, photo thermal period
 and temperature; ample rainfall is not an indicator of successful clutch survival.
- 25 Habitat: habitat generalist; native to dry forests but can adapt to any habitat; montane habitats, shrubs,
- 26 fence posts, building walls, brush piles, and rock piles; open areas in higher elevations; Low density
- 27 suburban development, areas peripheral to core urban areas; small towns, agricultural habitat, and
- recently disturbed, early successional community; ability to shift and modify structural habitats in
- 29 response to competitive interactions thus displacing less adaptable anoles
- 30 Human health impacts: none found in the literature, but undocumented impacts may exist

- 1 Economic impacts: none found in the literature, but undocumented impacts may exist
- 2 **Ecological impacts**: possible displacement of native Anolis species
- 3 **Pathways**: cargo, intentional, pet trade escapees
- 4 **Control measures**: no information found in the literature
- 5 References: Gorman and Licht 1974; Light 1974; Genet 2002; Malhotra et al. 2007; Kraus 2009; FLFWCC
 6 2010b; Uetz 2010
- 7 A8.4.4 Anolis distichus
- 8 **Common names**: Bahaman Bark Anole, bark anole, Hispaniolan gracile anole
- 9 Synonymous scientific names: Anolis distichoides, Anolis dominicensis
- 10 Adult description: smaller scales than other lizards; granular, double row of unkeeled scales on the
- 11 back; blunter head; protruding eyes; dark crossbar between the eyes and four dark Vs on the back;
- 12 yellowish dewlap; snout-vent length about 40 mm (1.6 in); tail somewhat longer.
- 13 **Reproduction**: no information found in the literature
- 14 **Habitat**: shaded, covered areas; forests; trunk ecomorph (middle of tree trunks); uses steep, long
- 15 perches
- 16 Human health impacts: none found in the literature, but undocumented impacts may exist
- 17 Economic impacts: none found in the literature, but undocumented impacts may exist
- 18 **Ecological impacts**: competition with native anoles
- 19 **Pathways**: cargo, intentional, nursery
- 20 **Control measures**: no information found in the literature
- 21 **References**: Stevenson 1976; Williams and Case 1986; Lever 2003; Mattingly and Jayne 2004; Kraus
- 22 2009; Uetz 2010
- 23 A8.4.5 Anolis extremus
- 24 **Common names**: Barbados anole
- 25 **Synonymous scientific names**: Anolis roquet
- Adult description: males can reach 83 mm (3.3 in) snout-vent length and females can reach 60 mm (2.4
- 27 in) snout-vent length. females are smaller and less colorful than males. Olive-brown to olive-green in

- 1 color, and patterned with dark blotches and light spots; greenest on the sides and posterior dorsum. The
- 2 venter is a sunny yellow, and the head is gray to gray-brown.
- 3 **Reproduction**: no information found in the literature
- 4 Habitat: closed areas; edges; inhabits darker, more shaded places in patchy habitats. Trunk-ground
- 5 species; residential areas with plant cover (such as ornamental palms and citrus trees)
- 6 Human health impacts: none found in the literature, but undocumented impacts may exist
- 7 Economic impacts: none found in the literature, but undocumented impacts may exist
- 8 Ecological impacts: may displace native anoles
- 9 **Pathways**: cargo, pet trade, research
- 10 **Control measures**: no information found in the literature
- 11 **References**: Schoener 1970; Bartlett and Bartlett 1999; Kraus 2009; Uetz 2010
- 12 A8.4.6 Anolis porcatus
- 13 Common names: Cuban green anole
- 14 Synonymous scientific names: Anolis principalis
- 15 Adult description: not found
- 16 **Reproduction**: reproductive seasonality; reproduce during rainy season; oviductal eggs form in April;
- 17 ovulation occurs April to October; clutch size of one egg;
- 18 **Habitat**: uses the trunk and canopy of trees from 1 to 6 m (3.3 to 19.7 feet) above the ground; Low
- 19 density suburban development, areas peripheral to core urban areas, and small towns
- 20 Human health impacts: none found in the literature, but undocumented impacts may exist
- 21 Economic impacts: none found in the literature, but undocumented impacts may exist
- 22 **Ecological impacts**: possible competition with other anoles
- 23 Pathways: cargo
- 24 **Control measures**: no information found in the literature
- 25 References: Ochotorena et al. 2005; Kraus 2009; FLFWCC 2010a; Uetz 2010
- 26 A8.4.7 Anolis sagrei: established in Hawai'i
- 27 **Common names**: brown anole, Cuban brown anole

1 **Synonymous scientific names**: Norops sagrei

- 2 Adult description: males can reach up to 64 mm (2.5 in) weighing 6 to 8g (0.2 to 0.3 oz); females only
- 3 reach up to 48 mm (1.9 in) weighing 3 to 4g (0.1 oz). Brown in color; males have bands of light yellow
- 4 spots and are dorsally dark. Males erect a nuchal, vertebral, and anterior caudal ridge. Females and
- 5 juveniles have a dark, scalloped-edged, light vertebral stripe; laterally compressed, keeled tail; orange
- 6 dewlap; snout-vent length 50 mm (2 in), but tail longer.
- 7 **Reproduction**: breed during the summer; becomes sexually active and establishes territories in March
- 8 or April, and defends territories through August or September. Females lay eggs singly on an
- 9 approximately weekly basis for the entire summer by alternating the use of their left and right ovaries.
- 10 Habitat: habitat generalist–likes disturbed habitats; forms territory among shrubs, vines, fences and
- 11 trees; terrestrial inhabiting open vegetation as well as moist forested areas; can also occupy the higher
- 12 niches in trees. Prefers semi-tropical environment
- 13 Human health impacts: none found in the literature, but undocumented impacts may exist
- 14 **Economic impacts**: none found in the literature, but undocumented impacts may exist
- 15 **Ecological impacts**: reduction of spider populations, competition with native anoles, predation of native
- 16 anoles and lizards
- 17 **Pathways**: cargo, intentional, nursery trade, pet trade, ship, vehicle
- 18 **Control measures**: no information found in the literature
- 19 References: Stevenson 1976; Spiller and Schoener 1988; Lee et al. 1989; Spiller and Schoener 1990,
- 20 1994; Bartlett and Bartlett 1999; Gerber and Echternacht 2000; Campbell 2001; Greene et al. 2002;
- 21 Wardle 2002; Lever 2003; Varnham 2006; Masterson 2007; Huang et al. 2008; Huang et al. 2009a; Kraus
- 22 2009; ISSG 2010
- 23 A8.4.8 Boa constrictor
- 24 **Common names**: boa, boa constrictor
- 25 **Synonymous scientific names**: *Boa constrictor constrictor, Boa diviniloqua, Boa diviniloquax, Boa*
- 26 orophias, Boa ortonii, Constrictor auspex, Constrictor diviniloquus, Constrictor formosissimus, Constrictor
- 27 occidentalis, Constrictor rex serpentum, Epicrates sabogae, Euncetes murinus
- 28 Adult description: no labial pits, a dark brown middorsal stripe running from the snout onto the neck,
- 29 head surface covered by small smooth scales, the dorsal scales small and smooth, and the subcaudals
- 30 single. Can reach 4.5 m (14.8 feet) in length with females being larger than males; head distinct from
- neck; body somewhat compressed, stout; tail short and prehensile; eye small, with vertically elliptical
- 32 pupil; 2 or 3 nasal scales; no distinct loreal; no enlarged chin shields, distinct mental groove bordered by
- 33 small scales; pelvic spurs visible. Ground color light brown to gray; head usually with a median elongate
- 34 dark mark, sometimes bifurcate posteriorly or forming cross between eyes; side of head usually with a

- 1 distinct downward-slanting dark postorbital stripe that is continuous through eye with a distinct broad
- 2 dark brown blotch that extends from lip nearly to nostril; usually a narrow vertical dark brown bar below
- 3 eye; dorsum with 22 to 35 dark brown or black dorsal blotches and similarly colored smaller lateral
- 4 blotches; dorsal blotches usually with an elongate cream or yellow spot laterally and frequently
- 5 vertebrally; lateral blotches usually with light centers; dorsal blotches frequently fusing to create a chain
- 6 of dark figures surrounding a series of oval light areas on middle of back at least anteriorly; tail usually
- 7 banded with black, yellowish, and red; venter gray with paired lateral dark spots; subcaudal area with a
- 8 series of median black spots; iris beige, transected by a narrow dark brown horizontal bar.
- 9 **Reproduction**: boas at higher latitudes tend to breed in the cool season and give birth in the warm
- 10 season, but seasonality in precipitation may be more important in low-latitude areas; reproductive
- 11 seasonality is incredibly variable; extended gestational durations mean that an entire reproductive cycle
- 12 may take at least a year for females, considering follicular growth, mating, ovulation, gestation, and
- 13 parturition. Copulation is rarely observed in the field, and it is difficult to tell whether groups of boas
- constitute mating aggregations; Reproduction occurs in winter and is synchronized, resulting in mid-
- 15 spring ovulation. Although based on a small number of neonates, parturition is inferred to be at the end
- 16 of the wet season (February to March) extends this period through April. Litter sizes vary from 20 to 64.
- 17 Habitat: habitat generalist; occurs in agricultural areas, desert, natural forests, planted forests,
- 18 range/grasslands, ruderal/disturbed, scrub/shrublands, urban areas
- 19 Human health impacts: may attack small children
- 20 **Economic impacts**: predation of pets and small animals; carriers of ticks that may impact livestock
- 21 Ecological impacts: predation of native fauna; competition with native reptiles; non-native boas may
- 22 transmit foreign pathogens to U.S. populations of squamate reptiles
- 23 Pathways: cargo, escape, intentional, pet trade
- 24 Control measures: Capture and euthanasia
- 25 References: Martínez-Morales and Cuarón 1999; Burridge et al. 2000; Savage 2002; Burridge and
- Simmons 2003; Cuarón et al. 2004; Quick et al. 2005; Reed 2005; Romero-Nájera et al. 2007; Kraus 2009;
- 27 Reed and Rodda 2009; ISSG 2010; Uetz 2010
- 28 A8.4.9 Boiga irregularis: established on Guam
- 29 **Common names**: brown catsnake, brown treesnake, catsnake, mangrove snake
- 30 Synonymous scientific names: Boiga flavescens, Coluber irregularis, Dendrophis (Ahetula) fusca,
- 31 Dipsadomorphus irregularis, Dipsas boydii, Dipsas irregularis, Dipsas ornate, Hurria pseudoboiga,
- 32 Pappophis flavigastra, Pappophis laticeps, Triglyphodon flavescens, Triglyphodon irregular
- 33 Adult description: nocturnal, opisthoglyphic, euryphagic; slender; vertical elliptical pupils; set in large
- eyes; short, blunt heads that are noticeably larger than their necks; arboreal; markings range from vague

- 1 to distinct dark blotches on a background of brown to yellow. Slender tail that average 21% of their total
- 2 length; slightly venomous
- 3 **Reproduction**: Oviparous; Reproduction occurs during the wetter, warmer months which could be any
- 4 time of year in Guam. Gravid females are less active or more secretive; courtship includes male
- 5 mounting female, rubbing her body with his chin, and progressing in a jerky motion toward her head
- 6 while attempting to lift her tail with his tail. Females have ability to store sperm over extended periods
- 7 of time. Females lay eggs in holes and crevices or underground; clutch sizes are 4 to 12 eggs
- 8 Habitat: habitat generalist; habitat includes: agricultural areas, coastland, natural forests, planted
- 9 forests, range/grasslands, riparian zones, ruderal/disturbed, scrub/shrublands, urban areas, and
- 10 wetlands.
- 11 Human health impacts: envenomation of humans; increased insect populations carrying diseases
- 12 Economic impacts: power outages; loss of tourism; preys on poultry
- 13 **Ecological impacts**: reduction in native biodiversity
- 14 Pathways: aircraft stowaway, cargo, military exercises, natural dispersal, pet trade, seafreight
- 15 (container/bulk), translocation of machinery, vehicles
- Control measures: fence barriers, electric barriers, fence line searches, traps, detector dogs, methyl
 bromide, acetaminophen, reduction of prey base
- 18 **References**: Savidge 1987; Fritts et al. 1990; Fritts and McCoid 1991; Rodda and Fritts 1992; Rodda et al.
- 19 1992; Fritts et al. 1994; Wiles et al. 1995; Engeman and Linnell 1998; Engeman et al. 1998a; Engeman et
- al. 1998b; Engeman et al. 1998c; Fritts and Rodda 1998; Rodda et al. 1998; Perry and Morton 1999;
- 21 Rodda et al. 1999a; Fritts and Leasman-Tanner 2001; Perry et al. 2001; Savarie et al. 2001; Aguon et al.
- 22 2002; Engeman et al. 2002; Fritts 2002; Rodda et al. 2002 Wiles et al. 2003; Avery et al. 2004; Haynes
- and Marler 2005 Savarie et al. 2005; Vice et al. 2005; Westbrook et al. 2005; Esselstyn et al. 2006; Gragg
- et al. 2007; Rodda and Savidge 2007; D'Evelyn et al. 2008; DoD 2008c; Mortensen et al. 2008; Kraus
- 25 2009; Tyrrell et al. 2009; ISSG 2010; Mauldin and Savarie 2010; Shwiff et al. 2010; Uetz 2010
- A8.4.10 Calotes versicolor: a single individual has been removed from the wild on Saipan in the CNMI
 (Stanford, personal communication) and it is established in multiple locations with SE Asia and on the
 island of Diego Garcia.
- Common names: bloodsucker lizard, changeable lizard, crested tree lizard, Eastern garden lizard, garden
 lizard, Indian tree lizard, Oriental garden lizard
- Synonymous scientific names: Agama tiedemanni, Agama versicolor, Agama vultuosa, Calotes cristatus,
 Calotes gigas, Calotes viridis
- Adult description: about 284 to 378 mm (11 to 15 in) in total length, snout-vent length 81 to 140 mm
- 34 (3.2 to 5.5 in), tail length 203 to 295 mm (8 to 11.6 in); large and shoulder, expandable dewlaps, and a

- 1 slender tail; body compressed laterally; males have a conspicuous dorsal crest; 35 to 52 scales over the
- 2 body; lateral scales point backwards and upwards; two spines above the tympanum; lacks an oblique
- 3 fold; lacks a pit anterior to the shoulder; coloration dull brown, gray, or olive with various brown spots
- 4 or bars; males have a pale yellow body with black throat patches and crimson areas on the anterior
- 5 during breeding
- 6 **Reproduction**: oviparous; lays eggs late May to October; 1 to 23 eggs per clutch, may have multiple
- 7 clutches per year; elliptical, white eggs; eggs average 10-13 x 4-10 mm (0.4-0.5 x 0.2-0.4 in) and increase
- 8 in size after being laid; hatch in 40 to 47 days; lacks an egg-tooth; precocial; hatchlings 22 to 27 mm (0.9
- to 1 in) in length; under unfavorable conditions, females are able to retain eggs over 6 months by
- 10 arresting embryo development
- 11 Habitat: common in human-inhabited areas, including parks, gardens, agricultural areas, waste lands,
- 12 open forests; near water sources; bask on vegetation and roost in shrubs or trees
- 13 Human health impacts: none found in the literature, but undocumented impacts may exist
- 14 **Economic impacts**: none found in the literature, but undocumented impacts may exist
- 15 **Ecological impacts**: displaces native lizard and skink species
- 16 **Pathways**: biocontrol, cargo, intentional, nursery trade, pet trade
- 17 **Control measures**: no information found in the literature
- 18 **References**: Pandha and Thapliyal 1967; Erdelen 1984; Lever 2003; Enge and Krysko 2004; Kraus 2009;
- 19 Uetz 2010
- 20 A8.4.11 Carlia ailanpalai: established on Guam, Rota, and several islands in the FSM
- 21 **Common names**: curious skink
- 22 Synonymous scientific names: Carlia fusca, Carlia fuscum
- Adult description: 32 to 66 mm (1.3 to 2.6 in) snout vent length; dorsum and sides mostly brown, but
- 24 occasionally have a few white, single-scaled spots or narrow brown lines; dorsolateral white stripe, if
- 25 present, is faded and confined largely to the neck and axilla; lateral brown band similarly uncommon,
- faded, and darkest on neck to axilla; midlateral stripe absent; venter cream to ivory
- 27 **Reproduction**: no information found on wild populations
- 28 Habitat: open, grassy ruderal habitats
- 29 Human health impacts: none found in the literature, but undocumented impacts may exist
- 30 Economic impacts: none found in the literature, but undocumented impacts may exist
- 31 **Ecological impacts**: serves as a prey source for BTS; competes with native lizards

- 1 **Pathways**: ecosystem disturbance
- 2 Control measures:
- 3 **References**: Case and Bolger 1991; Rodda et al. 1991; Rodda and Fritts 1992; Fritts and Rodda 1998;
- 4 Rodda et al. 1999a; Rodda et al. 1999b; Lever 2003; Zug 2004; Bomford et al. 2005; Pitt et al. 2005;
- 5 Buden 2009; Kraus 2009
- 6 A8.4.12 Chondrodactylus bibronii
- 7 Common names: Bibron's gecko, Bibron's thick-toed gecko, cape button-scaled gecko
- 8 Synonymous scientific names: Pachydactylus bibronii, Tarentola bibronii
- 9 Adult description: 140 to 200 mm (5.5 to 7.9 in) in total length, snout-vent length 75 to 100 mm (3 to 4
- in), tail roughly the same length as the body; large head and stout body; covered with tough tubercles;
- 11 segmented body with even, keeled scales; enlarged toe pads with 10 to 12 transverse lamellae under
- 12 the middle toes; ventral scales do not overlap; lacks loose skin flaps; coloration tan to brown to gray
- 13 with irregular dark bars and white spots; 8 to 10 white bands on the tail of juveniles; white venter
- 14 **Reproduction**: breeds in spring; lays pairs of eggs; two clutches per female per year; hatch in late
- 15 summer; hatchlings 63 mm in length
- 16 Habitat: arid climates, agricultural areas; terrestrial, among rocks, vertical surfaces
- 17 Human health impacts: none found in the literature, but undocumented impacts may exist
- 18 **Economic impacts**: urine and feces in structures
- 19 Ecological impacts: none found in the literature, but undocumented impacts may exist
- 20 **Pathways**: cargo, intentional, pet trade
- 21 **Control measures**: no information found in the literature
- 22 References: Griffin 2002; Cape Nature 2007; Kraus 2009; GeckoWeb 2010; Uetz 2010
- 23 A8.4.13 Cnemidophorus lemniscatus
- 24 Common names: rainbow lizard, rainbow whiptail, tropical racerunner
- 25 **Synonymous scientific names**: Cnemidophorus cryptus, Cnemidophorus gramivagus, Cnemidophorus
- 26 picturatus, Cnemidophorus pseudolemniscatus, Cnemidophorus sctitata, Lacerta lemniscata
- 27 Adult description: snout-vent length 35 to 90 mm (1.4 to 3.5 in), tail length 136 to 175 mm (5.4 to 6.9
- in), weight 4 to 10 g (0.1 to 0.4 oz); males larger; females with 9 dorsal stripes which may diffuse into
- 29 spots; males with 3 dorsal stripes, rows of dorsolateral white and yellow spots, sides with areas of
- 30 green, yellow, and gray, sides and bottom of head blue with white spots, and venter a combination of
- 31 ivory, blue, and green with spots

- 1 **Reproduction**: bisexual and parthenogenetic populations; breeds during the wet season, August-
- 2 September in Amazonia; possibly multiple clutches per female; lays 1 to 4 eggs per clutch; snout-vent
- 3 length 26 to 45 mm (1 to 1.7 in), and weight 0.9 g (0.03 oz) at hatching; white to pale yellowish dorsal
- 4 stripes on a dark background; light brown venter; stripe down the dorsal midline; dark hind legs with
- 5 spots
- 6 Habitat: coastal scrub, beach strand, savannah, grasslands, forest edges, and human-inhabited areas,
- 7 including suburban/urban areas; near water; on the ground or in perches
- 8 Human health impacts: none found in the literature, but undocumented impacts may exist
- 9 Economic impacts: none found in the literature, but undocumented impacts may exist
- 10 **Ecological impacts**: competition with native lizards
- 11 Pathways: cargo, pet trade, intentional
- 12 **Control measures**: no information found in the literature
- 13 References: Serena 1984; Vitt et al. 1997; Lever 2003 Mesquita and Colli 2003; van Buurt 2006;
- 14 Montgomery et al. 2007; Kraus 2009; Uetz 2010
- 15 A8.4.14 Cryptoblepharus carnabyi
- 16 **Common names**: Carnaby's wallskink, spiny-palmed snake-eyed skink
- 17 Synonymous scientific names: Cryptoblepharus plagiocephalus
- 18 Adult description: information not found
- 19 **Reproduction**: information not found
- 20 Habitat: open forests with or without a dense understory, rocky outcrops; utilizes tree hollows; avoids
- 21 grazed areas; will utilize restored habitats
- 22 Human health impacts: none found in the literature, but undocumented impacts may exist
- 23 Economic impacts: none found in the literature, but undocumented impacts may exist
- 24 **Ecological impacts**: none found in the literature, but undocumented impacts may exist
- 25 Pathways: cargo
- 26 **Control measures**: no information found in the literature
- 27 **References**: Asher and Bell 1998; Gibbons and Lindenmayer 2002; Cunningham et al. 2007; Kraus 2009;
- 28 Michael et al. 2010; UniProt 2010b

1 A8.4.15 Cryptoblepharus peocilopleurus

- 2 Common names: mottled snake-eyed skink, snake-eyed skink
- 3 Synonymous scientific names: Ablepharus boutonii poecilopleurus, Ablepharus heterurus, Ablepharus
- 4 *poecilopleurus, Cryptoblepharus boutoni*
- 5 Adult description: 46 to 48 mm (1.8 in) in length, weight 1.2 to 1.5 g (0.05 oz); stationary, transparent
- 6 scale over the eye and lower eyelid unable to close; small eye surrounded by small scales; front- and
- 7 interparietal shields usually fused into diamond shape; large, shiny scales; coloration olive; indistinct
- 8 white stripe along each side of the back bordered with brown splotches; all dorsal surfaces with small
- 9 brown and white spots; whitish venter
- 10 **Reproduction**: information not found
- 11 Habitat: open, disturbed, grassy woodlands, rocky areas; near coasts
- 12 Human health impacts: none found in the literature, but undocumented impacts may exist
- 13 **Economic impacts**: none found in the literature, but undocumented impacts may exist
- 14 **Ecological impacts**: significant prey source for BTS
- 15 **Pathways**: boat, cargo, possibly natural colonization
- 16 **Control measures**: no information found in the literature
- 17 **References**: Garman 1901; Crombie and Steadman 1986; Gill 1993; Fritts and Rodda 1998; Lever 2003;
- 18 USGS 2005c; McCoy 2006; Kraus 2009; Uetz 2010
- 19 A8.4.16 Cryptoblepharus plagiocephalus
- 20 **Common names**: Callose-palmed shinning-skink, Peron's snake-eyed skink
- 21 Synonymous scientific names: Ablepharus boutoni punctatus, Ablepharus boutonii plagiocephalus,
- 22 Ablepharus peronii, Cryptoblepharus burtonii, Cryptoblepharus carnabyi, Scincus plagiocephalus
- Adult description: snout-vent length 30 to 55 mm (1.1 to 2.2 in); shallow head and short legs;
- stationary, transparent scale over the eye; ear opening present; pale, acute plantar scales; coloration
- 25 grayish to dark brown with irregular stripes
- Reproduction: reproduces year-round with a peak September-January; eggs 13 x 5 mm (0.5 x 0.2 in); 2
 eggs per clutch
- 28 Habitat: open woodlands; arboreal, utilizes tree hollows; inhabit diverse environments
- 29 Human health impacts: none found in the literature, but undocumented impacts may exist
- 30 Economic impacts: none found in the literature, but undocumented impacts may exist

- 1 **Ecological impacts**: none found in the literature, but undocumented impacts may exist
- 2 Pathways: cargo
- 3 **Control measures**: no information found in the literature
- References: Davidge 1980; James and Shine 1985; Gibbons and Lindenmayer 2002; Sullivan 2005; Kraus
 2009 JCU 2010a Uetz 2010)
- 6 A8.4.17 Cryptoblepharus virgatus
- 7 Common names: cream-striped shinning-skink, fence skink, wall skink
- 8 **Synonymous scientific names**: Ablepharus boutoni pulcher, Ablepharus boutoni virgatus, Ablepharus
- 9 boutonii clarus, Ablepharus virgatus
- 10 **Adult description**: snout-vent length less than 40 mm (1.6 in), tail equally long; blunt snout; granules
- 11 partially surround the eye; small ear opening; rounded, pale plantar scales; smooth lamellae beneath
- 12 the digits; 22 rows of smooth or slightly keeled scales on the body; coloration gray to yellowish brown;
- 13 sides of head brown; brown marking down the dorsal midline; smooth, narrow brown longitudinal
- 14 stripes; small brown and white spots on flanks and toes; white venter
- 15 **Reproduction**: breeds August-January or year-round, depending on latitude
- 16 Habitat: woodland, saltmarshes, shrublands, habitat edges, and human inhabited areas, including
- 17 agricultural and urban areas; arboreal, utilizes tree hollows
- 18 Human health impacts: none found in the literature, but undocumented impacts may exist
- 19 **Economic impacts**: none found in the literature, but undocumented impacts may exist
- 20 Ecological impacts: none found in the literature, but undocumented impacts may exist
- 21 **Pathways**: cargo, railways
- 22 **Control measures**: no information found in the literature
- **References**: Garman 1901; Clerke and Alford 1993; Gill et al. 2001; Anderson and Burgin 2002; Gibbons
 and Lindenmayer 2002; Garden et al. 2007 JCU 2007; Kraus 2009; Spencer et al. 2009; Macdonald 2010;
- 25 Uetz 2010
- 26 A8.4.18 Cyrtopodion scabrum
- 27 **Common names**: roughtail gecko, rough-tailed gecko
- 28 Synonymous scientific names: Cyrtodactylus basoglui, Cyrtodactylus scaber, Cyrtopodion scaber,
- 29 Gymnodactylus scaber, Stenodactylus scaber, Tenuidactylus scaber

- 1 Adult description: rather prickly looking lizard. Rows of prominent pointed keeled scales covering the
- 2 tail, along with enlarged warty tubercles on the body. A medium-sized gecko, 7.5 to 11.7 cm (3 to 4.6 in)
- 3 with enlarged toe pads and immoveable eyelids, it is sand colored above with small dark brown spots.
- 4 The tail has dark rings. Nocturnal.
- 5 **Reproduction**: no information found in the literature
- 6 Habitat: in and around buildings, where it feeds on insects and other arthropods
- 7 Human health impacts: none found in the literature, but undocumented impacts may exist
- 8 Economic impacts: none found in the literature, but undocumented impacts may exist
- 9 Ecological impacts: displaces Mediterranean gecko (another invasive)
- 10 Pathways: cargo
- 11 **Control measures**: no information found in the literature
- 12 **References**: Kraus 2009; GeckoWeb 2010; Uetz 2010
- 13 A8.4.19 Diadophis punctatus
- 14 **Common names**: ring-necked snake, southern ring-necked snake

Synonymous scientific names: Ablabes punctatus, Calamaria punctata, Coluber punctatus, Homalosoma
 punctata, Natrix punctatus

- 17 Adult description: small; greenish-gray or blackish dorsal coloration, yellow to reddish ventrally, yellow
- 18 color extending dorsally to form a ring around the neck, sometimes interrupted middorsally; maximum
- 19 length about 38 cm (15 in). Some may have spots on venter; 13 to 17 anterior rows of body scales, 14 to
- 20 17 rows at mid-body and 13 to 15 rows anterior to anal vent; scales are smooth but with an apical pit;
- anal plate is divided. Each maxillary has 12 to 21 teeth; those anterior are slender and erect, the 2 most
- 22 posterior teeth are longer, thicker and directed backward, and separated from the anterior teeth by a
- 23 diastema. Males have ridges on the body scales near anal vent.
- **Reproduction**: females mature by 2nd spring; ovulation occurs in June; reproduce annually; oviparous; embryos are somewhat more advanced than other oviparous snakes; aggregations occur in the spring and fall and mating may occur during these times also; egg laying occurs in June or July; nesting sites are under rocks, leafpiles, or fallen bark, in rotting logs and stumps, sawdust piles, or in the walls of animal burrows. 2 to 10 eggs are laid in one clutch (average 3 to 4); larger females lay more eggs; eggs are white, rough, leathery and elongate; hatching occurs in late August or September after an incubation
- 30 period of 46 to 60 days; hatching process takes several hours.
- 31 Habitat: woodlands; shrublands; meadows; prairies; hides in rocks, logs, stumps, fallen bark or human
- 32 debris; moist habitats

- 1 Human health impacts: none found in the literature, but undocumented impacts may exist
- 2 Economic impacts: none found in the literature, but undocumented impacts may exist
- 3 **Ecological impacts**: none found in the literature, but undocumented impacts may exist
- 4 **Pathways**: cargo, nursery trade
- 5 Control measures: no information found in the literature
- 6 References: Stevenson 1976; Ernst and Barbour 1989; Kraus 2009; FMNH 2010b
- 7 A8.4.20 Dinodon rufozonatum
- 8 **Common names**: red banded snake
- 9 Synonymous scientific names: Coronella striata, Dinodon cancellatum, Dinodon rufozonatus,
- 10 Eumesodon striatus, Lycodon rufo, Lycodon rufozonatus
- 11 Adult description: 800 mm (31 in) in length; nocturnal
- 12 **Reproduction**: no information found in the literature
- 13 Habitat: widely distributed from the periphery of croplands to forest
- 14 Human health impacts: none found in the literature, but undocumented impacts may exist
- 15 Economic impacts: none found in the literature, but undocumented impacts may exist
- 16 **Ecological impacts**: none found in the literature, but undocumented impacts may exist
- 17 Pathways: unknown
- 18 **Control measures**: no information found in the literature
- 19 References: Atsuo 2004; Uetz 2010
- 20 A8.4.21 Elaphe carinata
- Common names: Chinese king ratsnake, keeled ratsnake, king ratsnake, Taiwan stink snake, stinking
 goddess
- 23 Synonymous scientific names: Coluber camillo, Coluber phyllophis, Elaphe osborni, Phyllophis carinata,
- 24 Spaniopholis kreyenbergi, Spaniopholis Souliei
- 25 Adult description: large, impressive, heavy-bodied constrictor; habit of eating other snakes; heavily
- 26 keeled scales that give the skin a rough texture; distinctive habit of releasing a strong, offensive odor
- 27 from post-anal glands when handled or otherwise threatened; undergoes a rather radical color
- 28 transformation from relatively non-descript tan-colored juveniles into dark brown or black adults with a
- striking pattern of bright yellow highlights; tear-drop shaped pupil; can reach 240 cm (94 in) in length.

- 1 **Reproduction**: Mating usually occurs in spring, with 6 to 12 eggs being laid in early to mid-summer; 40
- 2 to 60 days incubation before hatching
- 3 Habitat: terrestrial; known to inhabit open forests, fields, meadows and bamboo thickets, although it
- 4 has also been collected near houses
- 5 Human health impacts: none found in the literature, but undocumented impacts may exist
- 6 **Economic impacts**: none found in the literature, but undocumented impacts may exist
- 7 Ecological impacts: none found in the literature, but undocumented impacts may exist
- 8 Pathways: pet trade
- 9 **Control measures**: no information found in the literature
- 10 **References**: Arkive 2010; Uetz 2010
- 11 A8.4.22 Elaphe guttata
- 12 **Common names**: chicken snake, corn snake, red corn snake, red rat snake
- 13 Synonymous scientific names: Collopeltis guttatus, Coluber carolinianus, Coluber compressus, Coluber
- 14 floridanus, Coluber guttatus, Coluber guttatus guttatus, Coluber guttatus sellatus, Coluber laetus,
- 15 Coluber maculates, Coluber molossus, Coluber pantherinus, Coluber rosaceus, Coryphodon pantherinus,
- 16 Elaphe emoryi intermontana, Elaphe guttata guttata, Elaphe guttata rosacea, Elaphe laeta, Elaphe
- 17 rosacea, Elaphe rosaliae, Elaphis alleghanensis, Elaphis guttatus, Natrix guttatus, Natrix maculatus,
- 18 Natrix pantherinus, Pantherophis guttata, Pantherophis guttatus, Pituophis guttatus, Scotophis guttatus,
- 19 Scotophis laetus
- 20 Adult description: gray with black-bordered orange or red dorsal blotches and spots, black spots on the
- 21 lips, and large black squared-blotches on a white venter. A prominent black-bordered, spear-shaped
- 22 blotch extends forward from neck between eyes, and another black-bordered stripe extends back-ward
- from the eye past the corner of the mouth and onto the neck. Underside of tail is dark striped; pitted
- body scales are keeled and occur in 25 rows anteriorly, 27 at mid-body, and 19 at the anal vent; divided
- anal plate; no sexual dimorphism; 9 to 12 smooth, equal-sized teeth on each maxilla; nocturnal.
- 26 **Reproduction**: females reach sexual maturity at 16 to 18 months, males at 18 months; mating occurs
- 27 from March to May; ovulation occurs in late May; gestation period between copulation and oviposition
- is 35 to 68 days; eggs are laid in late May or June; nest sites are in mammal burrows, sawdust piles, and
- rotting stumps and logs; eggs are white and elongated and tough; clutch size ranges from 3 to 30 eggs
- 30 (average of 10 to 15 eggs). Incubation is 51 to 58 days; hatching occurs July to early September. Females
- 31 can lay one or two clutches per year.
- 32 Habitat: brush fields, pine barrens, open deciduous woodlands, canyons, rocky ledges, caves, around
- trash dumps and old buildings; often in trees or bushes; occasionally swimming across small streams;

- 1 swamps; agricultural fields; residential areas; pinelands; hardwood hammocks; man-made structures
- 2 such as erosion control rocks
- 3 Human health impacts: none found in the literature, but undocumented impacts may exist
- 4 **Economic impacts**: none found in the literature, but undocumented impacts may exist
- 5 **Ecological impacts**: none found in the literature, but undocumented impacts may exist
- 6 **Pathways**: cargo, nursery trade (such as in the root ball of plants), pet trade
- 7 Control measures: no information found in the literature
- 8 **References**: Ernst and Barbour 1989; Lever 2003; Henderson 2004; Sperry and Taylor 2008; Kraus 2009;
- 9 FMNH 2010a
- 10 A8.4.23 Elaphe taeniura friesi
- 11 **Common names**: beauty snake, Taiwan beauty snake
- 12 **Synonymous scientific names**: Coluber taeniurus, Coluber taeniurus var. friesei, Coluber schmackeri,
- 13 Elaphe schmackeri, Elaphe taeniura, Elaphe taeniura friesi, Elaphe taeniura grabowskyi, Elaphe taeniura
- 14 mocquardi, Elaphe taeniura ridleyi, Elaphe taeniura schmackeri, Elaphe taeniura yunnanensis, Elaphe
- 15 taeniura vaillanti, Elaphe taeniurus, Elaphis grabowskyi, Elaphis taeniurus, Elaphis yunnanensis,
- 16 Orthriophis taeniurus, Orthriophis taeniurus friesi, Orthriophis taeniurus ridleyi, Orthriophis taeniurus
- 17 yunnanensis
- 18 Adult description: variable in color, but usually has light and dark shades of brown and yellow; the
- 19 anterior part of the snake has a pattern of splotches and banding; the tail is just striped.
- 20 Reproduction: oviparous; Eggs: 4 to 5
- 21 Habitat: forests
- 22 Human health impacts: none found in the literature, but undocumented impacts may exist
- 23 Economic impacts: none found in the literature, but undocumented impacts may exist
- 24 **Ecological impacts**: none found in the literature, but undocumented impacts may exist
- 25 Pathways: cargo, pet trade
- 26 **Control measures**: no information found in the literature
- 27 **References**: Kraus 2009; Oakland Zoo 2010; Uetz 2010
- 28 A8.4.24 Elgaria multicarinata
- 29 **Common names**: southern alligator lizard

1 Synonymous scientific names: Gerrhonotus multicarinatus

- 2 Adult description: Adult length up to 53 cm (21 in); half of total length is its long, slim tail; small legs
- 3 when compared to body size; light or medium brown to yellow ochre in color with variable cross-bars on
- 4 the back and some black and white spots along the sides; have a fold of skin along the lower sides where
- 5 the scales of the belly meet the scales of the back; faint, thin black stripes on belly that run through the
- 6 middle of each scale row; scales on the back are large with very distinct keeling; skin texture appears
- 7 rough; have large, triangular-shaped heads (more pronounced in males).
- 8 **Reproduction**: oviparous; mate in May; up to 20 eggs laid in June or July.
- 9 **Habitat**: habitat generalist, dry, open woodlands of ponderosa pine and oak; often found among rocks,
- 10 and the leaf litter of oaks, wild grapes, other vines, and poison oak; frequently found in coastal plains as
- 11 well as in mountainous regions up to 2,286 m (7,500 feet) in elevation; adapted to living in urban
- 12 habitat; often seen in yards, gardens, in garages, and under piles of wood, rocks, and debris
- 13 Human health impacts: none found in the literature, but undocumented impacts may exist
- 14 **Economic impacts**: none found in the literature, but undocumented impacts may exist
- 15 **Ecological impacts**: none found in the literature, but undocumented impacts may exist
- 16 **Pathways**: cargo, possibly in aircraft
- 17 **Control measures**: no information found in the literature
- 18 References: Mahoney et al. 2003; BMNHC 2006; Kraus 2009
- 19 A8.4.25 Emoia cyanura
- 20 **Common names**: azure-tailed skink, bluetail emo skink, copper-tailed skink, white-bellied skink
- 21 Synonymous scientific names: Emoia pheonura, Eumeces lessonii, Eusoma lessonii, Lygosoma arundelii,
- 22 Lygosoma cyanurum, Lygosoma cyanurum schauinslandi, Lygosoma impar, Scincus cyanurus, Tiliqua
- 23 kienerii, Tiliqua lessonii
- Adult description: small, striped skink; has 65 to 70 scales on the underside of the fourth toe. When compared to *Emoia caeruleocauda*, the bluetail emo skink has a vertebral stripe that is wider on the head and the stripes are whiter. Also, there is a pineal eye spot that is visible in the middle of the head behind the eyes. The scales of the vertebral stripe are unfused which means that median scales are not
- 28 present. The belly and underside of the thighs are white. The tail will never be a bright blue color;
- 29 instead it is a pale blue-green. The belly will also never be bright green.
- 30 **Reproduction**: no information found
- Habitat: forest, grassy and rocky areas near seashore, and gardens. In areas where it exists with Emoia
- 32 caeruleocauda, the bluetail emo skink can usually be found living at the forest edge and not in the

- 1 interior. On the islands in American Samoa it occurs in most habitats, but is less abundant in dense
- 2 forest at higher elevations
- 3 Human health impacts: none found in the literature, but undocumented impacts may exist
- 4 **Economic impacts**: none found in the literature, but undocumented impacts may exist
- 5 **Ecological impacts**: may be contributing to the naturalization of species that prey on it
- 6 **Pathways**: cargo, personal effects
- 7 Control measures: no information found in the literature
- 8 **References**: Gill 1993; Schwaner and Ineich 1998; Lever 2003; USGS 2005c Kraus 2009; Uetz 2010;
- 9 UniProt 2010a
- 10 A8.4.26 Eulamprus tenuis
- 11 **Common names**: bar-sided forest skink, bar-sided skink, barred-sided skink
- 12 **Synonymous scientific names**: Lygosoma erucata, Lygosoma (Sphenomorphus) tenue, Lygosoma tenue,
- 13 Sphenomorphus tenuis, Tiliqua tenuis
- 14 Adult description: no information found
- 15 **Reproduction**: no information found
- 16 Habitat: open habitat, disturbed areas, areas with open canopies, and wet habitats like rainforests and
- 17 wet sclerophyll forests. They are arboreal.
- 18 Human health impacts: none found in the literature, but undocumented impacts may exist
- 19 **Economic impacts**: none found in the literature, but undocumented impacts may exist
- 20 Ecological impacts: none found in the literature, but undocumented impacts may exist
- 21 Pathways: cargo
- 22 **Control measures**: no information found in the literature
- 23 References: Kraus 2009; Uetz 2010
- 24 **A8.4.27 Gehyra mutilata:** established on numerous islands within Micronesia and the broader Pacific
- 25 region
- 26 **Common names**: common four-clawed gecko, mutilating gecko, stump-toed gecko
- 27 Synonymous scientific names: Dactyloperus insulensis, Gecko pardus, Gehyra beebei, Gehyra harrieti,
- 28 Gehyra insulanus, Gehyra insulensis, Gehyra mugtilata (sic), Gehyra mutilate, Gehyra packardii,
- 29 Hemidactylus mutilates, Hemidactylus navarii, Hemidactylus navarri, Hemidactylus Peronii, Hemidactylus

- 1 (Peropus) mutilates, Hemidactylus platurus, Hemidactylus pristiurus, Peripia mutilate, Peripia Peronii,
- 2 Peropus (Dactyloperus) Peronii, Peropus mutilates, Peropus multilatus (sic), Peropus packardii
- Adult description: Total adult length is between 8.5 to 11.5 cm (3.4 to 4.5 in); absence or near-absence
 of a claw on the inner digit of its fore and hind feet; stout body; row of enlarged scales running along the
- 5 underside of tail; during day they are gray to grayish brown in color, but fade to whitish when active at
- 6 night; head and body speckled with light and dark spots; very thin light lines ring the tail; dark-edged
- 7 light line runs through eyes; has a flattened tail that is constricted at the base so that it has a carrot-like
- 8 shape; skin is somewhat translucent.
- 9 **Reproduction**: females lay two round eggs that are adherent to each other and to the substrate.
- Habitat: habitat generalist; may occur in natural forests, disturbed garden areas, and urban areas. They
 are arboreal.
- 12 **Human health impacts**: none found in the literature, but undocumented impacts may exist
- 13 **Economic impacts**: none found in the literature, but undocumented impacts may exist
- 14 **Ecological impacts**: none found in the literature, but undocumented impacts may exist
- 15 **Pathways**: cargo, pet trade, zoo trade
- 16 **Control measures**: no information found in the literature
- 17 **References**: Fisher 1997; Kraus 2009; Rocha et al. 2009; GeckoWeb 2010; Uetz 2010
- 18 A8.4.28 Gekko gecko: established in Hawai'i
- 19 **Common names**: Tokay gecko
- 20 Synonymous scientific names: Gecko reevesii, Gecko verticillatus, Gekko aculeatus, Gekko annulatus,
- 21 Gekko guttatus, Gekko indicus, Gekko perlatus, Gekko tenuis, Gekko teres, Gekko verticillatus, Gekko
- 22 verus, Gymnodactylus tenuis, Lacerta gecko, Platydactylus guttatus
- Adult description: one of the largest gecko species in the world reaching nearly 305 mm (12 in) in
- 24 length. Orange and white markings against a gray or blue-gray ground color; upperparts ultramarine
- with numerous spots of rusty red or orange; the protuberant eyes may vary from yellow-green to
- orange. The pupils are complex and vertically elliptical; no eyelids; toe pads are large and easily visible.
- 27 Nocturnal; head relatively large and triangular; tail banded with dark pigment; total length up to 350
- 28 mm (13.8 in).
- 29 **Reproduction**: may lay several clutches annually; the young exceed 76 mm (3 in) at hatching; communal
- 30 nesting occurs; the hard-shelled, paired, adhesive-shelled eggs are deposited in secluded areas of
- buildings, tree hollows, or other like spots; females lay pairs of eggs communally; as many as 140 eggs
- 32 have been found in one nest

- 1 Habitat: urban
- 2 Human health impacts: none found in the literature, but undocumented impacts may exist
- 3 **Economic impacts**: none found in the literature, but undocumented impacts may exist
- 4 Ecological impacts: preys upon native lizard and frog species
- 5 **Pathways**: biocontrol, cargo, intentional, pet trade
- 6 **Control measures**: no information found in the literature
- 7 References: Stevenson 1976; Meshaka Jr. et al. 1997; Bartlett and Bartlett 1999 Kraus 2009; GeckoWeb
 2010; Uetz 2010
- 9 A8.4.29 Gekko hokouensis
- 10 Common names: Kwangsi gecko
- **Synonymous scientific names**: *Gekko japonicas, Gekko liboensis, Luperosaurus amissus*
- 12 Adult description: small; arboreal; insectivorous; nocturnal; possessing a single process in each side of
- 13 the base of tail, and limbs covered only with granular scales; has a single spur on each side of the base of
- 14 the tail; tubercles are absent on the four limbs, and relatively few around the middle of the body.
- 15 **Reproduction**: females have oviductal eggs in April and may have multiple clutches until the end of July,
- 16 when egg production ceases. This pattern of Reproduction differs from the continuous Reproduction
- 17 seen in tropical geckos, and is common to other subtropical and temperate geckos. Cessation of
- 18 ovulation during the late summer when temperature is still high may result from selection caused by the
- 19 low tolerance of developing embryos against lower temperature in autumn, as in a few other East Asian
- 20 geckos.
- 21 Habitat: montane environments
- 22 Human health impacts: none found in the literature, but undocumented impacts may exist
- 23 Economic impacts: none found in the literature, but undocumented impacts may exist
- 24 **Ecological impacts**: none found in the literature, but undocumented impacts may exist
- 25 Pathways: nursery trade, cargo
- 26 **Control measures**: no information found in the literature
- 27 References: Zhou et al. 1982; Okada et al. 2002; Bauer and Baker 2008; Kraus 2009; Uetz 2010
- 28 A8.4.30 Gonatodes albogularis
- 29 Common names: yellow-headed gecko

1 Synonymous scientific names: Gonatodes fuscus

- 2 Adult description: Has round pupils and lacks toe pads; very dimorphic, it is only the dark bodied males
- 3 (with a bluish sheen, especially at night) that have the yellow head and a dark shoulder spot sometimes
- 4 outlined with blue. The male's tail is yellow and if not regenerated, will have white tip. Coloration is
- 5 brightened during breeding season. Females are gray with a lighter collar; markings on body may have a
- 6 light crossbanded effect. Belly is usually light. Diurnal; snout-vent length is 38 mm (1.5 in) with tail about
- 7 the same length; head and body slightly depressed and limbs well developed; hind legs noticeably
- 8 stouter than the forelegs; very large eyes that lack lids.
- 9 **Reproduction**: lays a single egg at a time; each female can produce several eggs annually; incubation
- 10 lasts a little more than 2 months; eggs are large compared to the size of the animal; are white and
- brittle; hatchlings are about 15 mm (0.6 in) long from snout to vent; may reproduce year-round, but
- 12 Reproduction decreases during the dry season
- 13 **Habitat**: inhabiting large-diameter, rough-barked, horizontal limbs; rock and rubble piles and behind
- 14 exfoliating tree bark; found inside and outside dwellings or other buildings; prefers dry microhabitats
- 15 Human health impacts: none found in the literature, but undocumented impacts may exist
- 16 **Economic impacts**: none found in the literature, but undocumented impacts may exist
- 17 **Ecological impacts**: none found in the literature, but undocumented impacts may exist
- 18 **Pathways**: cargo, pet trade
- 19 **Control measures**: no information found in the literature
- 20 **References**: Smith 1946; Stevenson 1976; Bartlett and Bartlett 1999; Krysko 2005 Kraus 2009
- 21 A8.4.31 Hemidactylus frenatus: established on numerous islands in Micronesia as well as the broader
- 22 Pacific region
- 23 Common names: Common house gecko
- 24 Synonymous scientific names: Hemidactylus mabouia
- Adult description: average length is 76 to 102 mm (3 to 4 in) and can reach 114 mm (4.5 in). Ashy gray
- 26 dorsal color with an irregular pattern of obscure darker pigment; lighter color at night; ventral surface is
- 27 nearly white; a gray lateral line may be present; scales are mostly smooth, and six rows of pronounced
- 28 spinous scales on tail.
- 29 **Reproduction**: eggs are only weakly adhesive and are usually placed in crevices or beneath loose ground
- 30 debris. Females produce several clutches are produced annually; communal nesting; 48-day incubation
- 31 period; 51 mm (2 in) long hatchlings.
- 32 Habitat: habitat generalist

- 1 Human health impacts: none found in the literature, but undocumented impacts may exist
- 2 Economic impacts: none found in the literature, but undocumented impacts may exist
- 3 **Ecological impacts**: competition with native geckos; has displaced to some extent the gecko species
- 4 *Nactus coindemirensis*; predation on native geckos; host of the pentasome parasites *Raillietiella frenatus*
- 5 and Waddycephalus species; carries the red gecko mite Geckobia bataviensis
- 6 Pathways: boat, cargo, intentional, natural dispersal, nursery trade, pet trade, seafreight
- 7 (container/bulk)
- 8 Control Methods: exclusion, euthanasia
- 9 References: Case and Bolger 1991; Case et al. 1994; Hanley et al. 1995 Petren and Case 1996 Canyon
- and Hii 1997; Hanley et al. 1998; Bartlett and Bartlett 1999; Brown et al. 2002; Jones and Cole 2004;
- 11 Barquero and Hilje 2005; Cole et al. 2005; Cogger et al. 2006; Dame and Petren 2006; Varnham 2006;
- 12 Barton 2007; Couper et al. 2007; Newbery and Jones 2007; Conroy et al. 2009; Csurhes and Markula
- 13 2009; Kraus 2009; Hoskin 2010; ISSG 2010

14 A8.4.32 Hemidactylus garnotii

- 15 **Common names**: fox gecko, Garnot's house gecko, Indo-Pacific gecko
- 16 Synonymous scientific names: Doryura garnotii, Doryura gaudama, Doryura vulpecula, Hemidactylus
- 17 blanfordii, Hemidactylus (Doryura) mandellianus, Hemidactylus garnetii, Hemidactylus guadama,
- 18 Hemidactylus ludekingii, Hemidactylus mortoni, Hemidactylus peruvianus, Hoplopodion (Microdactylus)
- 19 peruvianum, Hoplopodion (Onychopus) garnotii, Lepidodactylus garnotii, Nycteridium gaudama
- 20 Adult description: small with a sharply denticulate lateral fringe on the strongly depressed tail and claws
- 21 on the inner fingers and toes; large divided digital pads and no retractile claws. All are females. 65 mm
- 22 (2.6 in); dorsum with small flat granular scales except along sides, where small tubercles present; two or
- three pairs of large chin shields. Dorsum uniform grayish tan or marbled with darker brown, usually with
- small whitish spots of various sizes and shapes; venter yellow, underside of tail pale red.
- 25 **Reproduction**: Parthenogenetic; motions of courtship are still indulged and may be necessary to
- 26 stimulate egg development. Several sets of two eggs are produced annually; breeds year-round in warm
- areas; eggs are placed in crevices; incubation lasts for 7 weeks; hatchlings are 51 mm (2 in) long.
- 28 **Habitat**: buildings, trees, fences and similar structures
- 29 Human health impacts: none found in the literature, but undocumented impacts may exist
- 30 Economic impacts: none found in the literature, but undocumented impacts may exist
- 31 **Ecological impacts**: none found in the literature, but undocumented impacts may exist
- 32 **Pathways**: cargo, intentional, nursery trade, zoo trade

- 1 **Control methods**: no information found in the literature
- References: Stevenson 1976; Lazell Jr. 1989; Bartlett and Bartlett 1999; Savage 2002; Kraus 2009 Uetz
 2010
- 4 A8.4.33 Hemidactylus platyurus
- 5 **Common names**: flat-tailed house gecko
- 6 Synonymous scientific names: Cosymbotus platyurus, Gecko marginatus, Hemidactylus marginatus,
- 7 Hemidactylus platyurus, Lomatodactylus platyurus, Platyurus marginatus, Stellio platyurus
- 8 Adult description: nocturnal; snout longer than the distance between the eye and the ear-opening, one
- 9 time and a half the diameter of the orbit; forehead concave; ear-opening small, oval, oblique. Rostral
- 10 four-sided, not twice as broad as high, with median cleft above; nostril bordered by the rostral, the first
- 11 labial and three nasals. Tail depressed, flat inferiorly, with sharp denticulated lateral edge, covered
- 12 above with uniform small granules, below with a median series of transversely dilated plates. Body
- depressed; limbs moderate, depressed; digits strongly dilated, about half-webbed, inner well developed;
- 14 3 to 6 lamellae under the inner, 7 to 9 under the median digits. Grey above, marbled with darker grey;
- 15 generally a dark streak from eye to shoulder; lower parts white; length of head and body 61 mm (2.4 in);
- tail 66 mm (2.6 in); lateral skin flaps on the body.
- 17 **Reproduction**: mating does not take place seasonally, and copulation occurs when the ovarian eggs are
- 18 small, indicating that viable spermatozoa may be retained by the females for considerable periods of
- 19 time. Reproduce at any time of the year without undergoing a definite seasonal cycle; lay pairs of eggs in
- 20 crevices above ground.
- 21 Habitat: bright commercial areas such as walls of warehouses
- 22 Human health impacts: none found in the literature, but undocumented impacts may exist
- 23 **Economic impacts**: none found in the literature, but undocumented impacts may exist
- 24 **Ecological impacts**: none found in the literature, but undocumented impacts may exist
- 25 Pathways: cargo, pet trade
- 26 **Control method**s: no information found in the literature
- 27 **References**: de Rooij 1915; Church 1962; Kraus 2009; Biolib 2010 GeckoWeb 2010
- 28 A8.4.34 Hemidactylus turcicus
- 29 **Common names**: Mediterranean gecko, Mediterranean house gecko
- 30 **Synonymous scientific names**: Gecko meridionalis, Gecko verrucosus, Gecko verruculatus, Gecus
- 31 cyanodactylus, Hemidactylus exsul, Hemidactylus granosus, Hemidactylus karachiensis, Hemidactylus
- 32 robustus, Hemidactylus verruculatus, Lacerta turcica

- 1 Adult description: large eyes, toe pads, and size (maximum snout-vent length is 60 mm, tail about the
- 2 same); transverse lamellae divided medially. This is the most warty species of the four species of house
- 3 geckos, its head, body, legs and tail covered with prominent tubercles. Adults may reach 13 cm (5 in).
- 4 Like all house geckos they are rather flattened, with large heads, bulging eyes with vertical pupils and
- 5 covered with an immoveable clear spectacle. It is usually darker brown or gray with darker spots by day
- 6 than at night, when it may appear a ghostly white. Irregular dark markings across the head and back
- 7 may disappear at night. The tail has dark bands, which are especially prominent in juveniles. The belly is
- 8 white and somewhat translucent.
- 9 **Reproduction**: Females lay pairs of oval white hard shelled eggs above ground, under loose bark, palm
- fronds or other protected location. They are a communal nesting species. A female's clutch of two eggs
 may amount to 25% or more of her body weight.
- 12 **Habitat**: often found lurking on walls or ceilings near lights, waiting to ambush moths and other insects
- 13 Human health impacts: none found in the literature, but undocumented impacts may exist
- 14 **Economic impacts**: none found in the literature, but undocumented impacts may exist
- 15 **Ecological impacts**: outcompetes native nocturnal climbing geckos
- 16 **Pathways**: biocontrol, cargo, intentional, pet trade, vehicle
- 17 Control methods: no information found in the literature
- 18 **References**: Stevenson 1976; Kraus 2009; GeckoWeb 2010; Uetz 2010
- 19 A8.4.35 Hemiphyllodactylus typus
- 20 Common names: common dwarf gecko, Indo-pacific tree gecko
- 21 Synonymous scientific names: Hemiphyllodactylus albostictus, Hemiphyllodactylus ceylonensis,
- 22 Hemiphyllodactylus crepuscularis, Hemiphyllodactylus insularis, Hemiphyllodactylus leucostictus,
- 23 Hemiphyllodactylus margarethae, Lepidodactylus auranticus, Lepidodactylus ceylonensis, Lepidodactylus
- 24 crepuscularis, Platydactylus crepuscularis, Ptyodactylus gracilis, Spathodactylus mutilates,
- 25 Spathoscalabotes mutilates
- 26 **Adult description**: tiny; secretive; nocturnal; slender, translucent body covered in tiny granular scales;
- 27 lacks the warty tubercles and spines found on many other geckos; relatively long thin body and
- proportionately short legs, but only reaches 6 to 9 cm (2.4 to 3.5 in); rudimentary, clawless inner toe on
- 29 the forefoot; color varies from almost white at night to light or dark gray or brown; tiny white flecks and
- 30 irregular black smudges are scattered along the back; there is a thin black line running from the snout
- 31 through the eye and across the neck and shoulder; underside of the tail is orange.
- 32 **Reproduction**: all are females; lay fertile eggs without copulating with a male. Each gecko lays pairs of
- adherent eggs under bark or other protected location.

- 1 Habitat: forested areas and valleys, not around urban areas
- 2 Human health impacts: none found in the literature, but undocumented impacts may exist
- 3 Economic impacts: none found in the literature, but undocumented impacts may exist
- 4 **Ecological impacts**: none found in the literature, but undocumented impacts may exist
- 5 **Pathways**: cargo, nursery trade, zoo trade
- 6 Control methods: no information found in the literature
- 7 References: Kraus 2009; GeckoWeb 2010 Uetz 2010

8 A8.4.36 Lampropholis delicata

9 **Common names**: dark-flecked garden sun skink, delicate skink, garden skink, penny skink, rainbow skink

10 Synonymous scientific names: Leiolopisma delicata

- 11 Adult description: snout-vent is 4 to 5 cm (1.6 to 2 in); tail is 6 cm (2.4 in); active during the day as well
- 12 as the night; upper portion of the body is darker than the underside, and there is often a white line
- 13 present on the flank; lower eyelid is movable; plain-looking with short limbs, a small head and a small
- 14 ear. Usually rich brown above, sometimes bordered on the edges of the back by a narrow, often broken,
- 15 narrow line of paler color; no vertebral stripe; narrow black stripe runs back from the tip of the snout,
- 16 through the eye, often breaking up above the ear before reforming into a dark band on the upper sides;
- 17 sides dark dorsally, becoming paler toward the belly. Uniform coloration on side of neck; head is
- 18 generally not distinct from the neck; cream colored below, without any trace of orange or pink.
- 19 **Reproduction**: share an egg-laying site; clutch sizes range from 3 to 6 eggs.
- 20 **Habitat**: generalist; widespread; often seen foraging in gardens for small insects in gardens where there
- 21 is moisture; occur most commonly in dry areas amongst open grassy woodland at low altitudes
- 22 Human health impacts: none found in the literature, but undocumented impacts may exist
- 23 **Economic impacts**: none found in the literature, but undocumented impacts may exist
- 24 Ecological impacts: possible competition with native reptiles
- 25 **Pathways**: cargo, nursery trade
- 26 **Control methods**: no information found in the literature
- 27 References: Baker 1979; Howard et al. 2003; Lever 2003; Peace 2004 NZHS 2008; TPWS 2008; Kraus
- 28 2009 JCU 2010b

1 A8.4.37 Lepidodactylus aureolineatus

- 2 **Common names**: golden scaly-toed gecko
- 3 Synonymous scientific names: no information found in the literature
- 4 **Adult description**: no information found in the literature
- 5 **Reproduction**: no information found in the literature
- 6 Habitat: coconut palms and aerial ferns
- 7 Human health impacts: none found in the literature, but undocumented impacts may exist
- 8 Economic impacts: none found in the literature, but undocumented impacts may exist
- 9 Ecological impacts: none found in the literature, but undocumented impacts may exist
- 10 Pathways: cargo; nursery trade
- 11 **Control methods**: no information found in the literature
- 12 References: Zug 2006; Kraus 2009
- A8.4.38 Lepidodactylus lugubris: Established on numerous islands of Micronesia as well as the broader
 Pacific
- 15 **Common names**: common smooth-scaled gecko, mourning gecko
- 16 **Synonymous scientific names**: *Amydosaurus lugubris, Dactyloperus Pomareae, Gecko harrieti, Gecko*
- 17 lugubris, Gehyra neglecta, Gehyra ogasawarasimae, Gehyra variegata ogasawarasimae, Gymnodactylus
- 18 candeloti (sic), Gymnodactylus caudeloti, Hemidactylus meijeri, Lepidodactylus candeloti, Lepidodactylus
- 19 ceylonensis, Lepidodactylus crepuscularis, Lepidodactylus divergens, Lepidodactylus lugubris,
- 20 Lepidodactylus mysorensis, Lepidodactylus roseus, Lepidodactylus woodfordi, Peripia cantoris, Peripia
- 21 lugubris, Peripia meyeri, Peripia mysorensis, Peripia ornate, Peropus neglectus, Peropus roseus, Peropus
- 22 variegatus ogasawarasimae, Platydactylus (Lepidodactylus) crepuscularis, Platydactylus lugubris
- 23 Adult description: nocturnal; large digital pads, non retractile claws on the outer digits, the first digit 24 clawless, and basally webbed digits. Males are 35 to 39 mm (1.5 in) in standard length and females are 25 31 to 45 mm (1.2 to 1.8 in) in length. Digits webbed basally; dorsal scales homogeneous, granular; chin 26 shields small, several in contact with infralabials; ventral scales flat, rounded, imbricate; tail flattened 27 beneath with some-what serrate margin, covered with small flat scales; subcaudal scales somewhat 28 enlarged. Skin on back is satiny and lacks tubercles. Dorsum pale light pinkish gray to light brown, 29 sometimes uniform but usually with prominent pair of brown spots just anterior to forelimbs; often with 30 scattered small dark spots and/or irregular lines or chevrons; a wide dark band from snout through eye
- to forelimb; tail usually with dark markings; venter creamy white.

- 1 **Reproduction**: an all-female species, the uni-sexual mourning geckos are communal nesters, laying pairs
- 2 of eggs in favored locations such as tree cavities, in leaf axils or under loose bark. Some females seem to
- 3 take on a dominant role, even showing courtship-like behavior. Eggs are saltwater tolerant.
- 4 Habitat: arboreal and found in and around residences
- 5 Human health impacts: none found in the literature, but undocumented impacts may exist
- 6 **Economic impacts**: none found in the literature, but undocumented impacts may exist
- 7 **Ecological impacts**: none found in the literature, but undocumented impacts may exist
- 8 Pathways: cargo, pet trade, zoo trade
- 9 **Control methods**: no information found in the literature
- 10 References: Savage 2002; Kraus 2009; GeckoWeb 2010; Uetz 2010
- 11 A8.4.39 Lipinia noctua: Native to parts of Micronesia
- 12 **Common names**: moth skink
- 13 **Synonymous scientific names**: *Euprepes novarae, Leilopisma noctua, Lygosoma (Leiolopisma) miotis,*
- 14 Lygosoma (Leiolopisma) noctua, Lygosoma (Leiolopisma) subnitens, Lygosoma (Lipinia) aurea, Lygosoma
- 15 miotis, Lygosoma noctua, Lygosoma vertebrale, Scincus noctua
- Adult description: small, 55 mm (2.2 in); has paired scales; yellow spot on the top of the head, which
 may be contiguous with a narrower yellow mid-dorsal stripe continuing onto the body but fading before
- 18 reaching the base of the tail. It also has an interparietal scale and lacks supranasal scales, small scales
- 19 between the scale containing the nostril and the internasals on the top of the snout. Overall, the
- 20 coloration is brown or tan flecked with lighter and darker marks. A thick black line runs from the snout
- to the eye and onto the lateral body, fragmenting before reaching the base of the hindlimb. The lips are
- 22 marked with alternating black and white bars. The belly is yellow to orange under the body and legs,
- fading to a pale bluish green under the tail and chin. This lizard will break its toes as well as its tail to
- 24 escape the grasp of a potential predator.
- 25 **Reproduction**: gives birth to live young; ovoviparous; both oviducts are functional
- Habitat: habitat generalist; found on the ground or low in trees; walls of buildings; has terrestrial and
 arboreal habits
- 28 Human health impacts: none found in the literature, but undocumented impacts may exist
- 29 **Economic impacts**: none found in the literature, but undocumented impacts may exist
- 30 **Ecological impacts**: none found in the literature, but undocumented impacts may exist
- 31 Pathways: cargo

- 1 **Control methods**: no information found in the literature
- 2 References: Zweifel 1979; USGS 2005c; Kraus 2009; Uetz 2010
- 3 **A8.4.40 Lycodon aulicus:** This species has been captured several times including a probable record from
- 4 Yap (Stanford, personal communication)
- 5 Common names: common wolf snake, Indian wolf snake, wolf snake
- 6 Synonymous scientific names: Lycodon aulicus capucinus
- 7 Adult description: nocturnal; large front teeth; enlarged, non-grooved rear maxillary teeth. The
- 8 common wolf snake is a relatively slender-bodied snake with a ventrolateral keel along the body
- 9 commonly associated with arboreal snakes. It also has a head that is distinctly wider than the neck, a
- 10 vertically elliptical pupil, 17 longitudinal rows of smooth dorsal scales at midbody, dorsal scales with
- apical scale pits, 181 to 211 ventral scales, 56 to 70 subcaudals, a divided anal scale, a weak
- 12 ventrolateral keel on lateral margins of ventrals, a preocular scale, a loreal scale in broad contact with
- 13 divided internasal scales, and a snout somewhat flattened and protruding beyond lower jaw. The dorsal
- 14 coloration is variable, usually brown with a reticulation of fine white lines, and occasionally with white
- 15 crossbars. The reported maximum size is variable and may be related to the abundance and diversity of
- 16 prey. Females may attain larger sizes than males with a maximum length of 50 to 84 cm (19.7 to 30 in)
- 17 (depending on the location).
- 18 **Reproduction**: oviparous with up to a dozen eggs laid at one time up to twice per year. Clutch size is
- 19 correlated to female body size. Females have been discovered curled around eggs and males are known
- 20 to stay in close association with females after mating.
- 21 Habitat: habitat generalist; in and around rock walls, stone piles, and trash piles; in drier areas where
- 22 lizards are abundant. Usually found around urban areas and human-made structures. They occupy
- 23 terrestrial and arboreal habitats as well as almost any kind of disturbed habitat
- 24 Human health impacts: none found in the literature, but undocumented impacts may exist
- 25 Economic impacts: none found in the literature, but undocumented impacts may exist
- 26 Ecological impacts: possible detrimental effect on gecko, mouse, skink, and frog populations
- 27 Pathways: cargo, natural dispersal
- 28 Control methods: no information found in the literature
- 29 References: Mehrtens 1987; Fritts 1993; Kraus 2009
- 30 A8.4.41 Mabuya multifasciata
- 31 **Common names**: common sun skink, East Indian brown mabuya, many-lined sun skink, rough mabuya

- 1 Synonymous scientific names: Euprepes sebae, Eutropis multifasciata, Eutropis multifasciatus, Mabuia
- 2 monticola, Mabuia multifasciata, Plestiodon sikkimensis, Scincus multifasciatus, Tropidolepisma
- 3 macrurus
- 4 Adult description: 30 to 34 mid-body scale rows; 43 to 45 paravertebral scale count; 3 dorsal keels;
- 5 reduced size of the first supraocular, not in contact with the frontal; upper secondary temporal overlaps
- 6 the parietal. Relatively large; slight sexual dimorphism occurs where males are generally larger than
- 7 females; males can reach 117 mm (4.6 in) and females can reach 116 mm (4.6) in length.
- **Reproduction**: viviparous; parturition begins in early May and females can produce up to 2 litters each
 breeding season; litter size ranges from 2 to 7;
- Habitat: terrestrial; open sunny space; prefers disturbed habitats such as forest edges and riverbeds;
 gardens; rice fields
- 12 Human health impacts: none found in the literature, but undocumented impacts may exist
- 13 **Economic impacts**: none found in the literature, but undocumented impacts may exist
- 14 **Ecological impacts**: none found in the literature, but undocumented impacts may exist
- 15 **Pathways**: cargo, pet trade
- 16 **Control methods**: no information found in the literature
- 17 **References**: Pauwels et al. 2003; Ji et al. 2006; Howard et al. 2007; Kraus 2009 Uetz 2010
- 18 **A8.4.42** Naja kaouthia
- 19 Common names: Bengal Cobra, Monocellate Cobra, Monocled cobra, Thailand Cobra
- 20 Synonymous scientific names: Naja naja sputatrix, Naja tripudians var. fasciata
- Adult description: have a single circular mark on dorsal hood; relatively placid; has spitter fangs but
- rarely spits. Throat pale, with scarcely any dark mottling, often followed by a single dark band. Ventro-
- 23 lateral throat spots distinct and remainder of venter is pale or increasingly cloudy with darker
- pigmentation towards rear. Hood markings are usually distinct and is usually a pale, oval, or circular
- 25 marking with a dark center and occasionally a narrow dark outer border. Medium to large in length,
- 26 heavy bodied snake with long cervical ribs capable of expansion to form a hood when threatened. Body
- is compressed dorsoventrally and sub-cylindrical posteriorly. Can grow to a maximum of about 2 m (6.6
- feet) but rarely exceeds 1.6 m (5.2 feet). Head is elliptical, depressed, slightly distinct from neck with a
- short, rounded snout and large nostrils. Eyes are medium in size with round pupils. Dorsal scales are
- 30 smooth and strongly oblique. Underside of tail is usually light, but often suffused with dark pigment.
- 31 Nocturnal.
- 32 **Reproduction**: the female will lay about 25 to 45 eggs and she usually stays with them until they hatch.
- 33 The offspring are independent as soon as they are born.

- 1 Habitat: adaptable to a wide range of terrain including grassland plains, jungle, open fields and even
- 2 heavy populated regions. Usually found at elevations below about 700 m (2,296 feet). Often found in
- 3 tree holes and areas where rodents are plentiful.
- 4 Human health impacts: venomous; bites are potentially fatal
- 5 Economic impacts: none found in the literature, but undocumented impacts may exist
- 6 **Ecological impacts**: none found in the literature, but undocumented impacts may exist
- 7 Pathways: cargo
- 8 **Control methods**: no information found in the literature
- 9 **References**: Looareesuwan et al. 1988; Greene 1997; Wüster 1998 Khandelwal et al. 2007; Amin et al.
- 10 2008; Kraus 2009; Kulkeaw et al. 2009; UAA 2010; Uetz 2010
- 11 A8.4.43 Pelodiscus sinensis
- 12 **Common names**: Chinese soft-shell turtle, Chinese softshell
- 13 **Synonymous scientific names**: *Trionyx spiniferus*
- 14 Adult description: carapace length averages 112 to 250 mm (4.4 to 10 in); carapace is oval with a
- 15 marginal ridge; carapace smooth except for a few enlarged blunt knobs on the anterior rim above the
- 16 neck; head and limbs olive to yellowish-white; head and neck may have fine black lines; throat is either
- 17 light with vermiculations or dark with yellow spots; often fine black lines radiating from the eye; tubular
- 18 snout with a lateral ridge projecting from each side of the nasal septum; fleshy lips; ventral surface pale
- 19 or white; cluster of wattles between neck and carapace lacking or underdeveloped
- 20 **Reproduction**: males produce mature sperm in October to November; female may retain viable sperm
- for up to one year; females ovulate 2 to 5 times a year; mating May to August depending on region; nest
- squarish hole with corners rounded out; clutch size 7 to 30 eggs; eggs are white and spherical to oval;
- eggs weighing 3.3-6.2 g (0.1 to 0.2 oz) and 17.6-22.2 mm (0.7 to 0.9 in) in diameter; incubation lasts 23
- to 89 days depending on soil temperature; sexually mature in 4 to 6 years
- 25 **Habitat**: habitat generalist; lowland aquatic habitats; rivers; lakes, ponds, canals, and creeks with slow
- 26 currents; marshes; drainage ditches
- 27 Human health impacts: potential reservoir for cholera
- 28 Economic impacts: none found in the literature, but undocumented impacts may exist
- 29 **Ecological impacts**: may negatively impact native freshwater fish; carriers of iridovirus
- 30 **Pathways**: pet trade, food, religious, ecosystem disturbance
- 31 **Control methods**: no information found in the literature

- 1 **References**: ATWG 2000; Tokita and Kuratani 2001; Wong et al. 2002; Ji et al. 2003; Lever 2003; Zhang
- 2 et al. 2008; Huang et al. 2009b; Kraus 2009; Chen and Lue 2010; Somma 2010a

3 A8.4.44 Python molurus bivittatus

- 4 **Common names**: Asian rock python, Burmese python, Indian python, Indian rock python, rock python
- 5 **Synonymous scientific names**: *Boa albicans, Boa castanea, Boa cinerea, Boa orbiculata, Boa ordinata,*
- 6 Coluber boaeformis, Coluber molurus, Python bivittatus, Python bivittatus bivittatus, Python bora,
- 7 Python jamesonii, Python molurus, Python tigris, Python trivittatus
- 8 **Adult description**: have light-colored skin with a characteristic pattern of many dark brown patches
- 9 bordered in black. A non-venomous constrictor having short prehensile tail; heavy body; large, angular
- 10 but supple skull with high counts of small, severely recurved teeth; vertical pupils; temperature-sensing
- 11 thermal pits in their lips; narrow belly scales; bodies circular in cross section; flanks with many rows of
- 12 tiny scales; males are 2.0 to 4.5 m (6.6 to 14.8 feet) in length and between 5 and 50 kg (11 to 110
- pounds); females are 2.6 to 8.2 m (8.5 to 27 feet) in length and between 10 and 182 kg (22 to 401
- 14 pounds); Females usually larger than males.
- 15 **Reproduction**: hatchlings are independent, grow rapidly, mature in a few years and reproduce. Females
- 16 brood their eggs, enclosing the eggs in their coils for incubation, raising their body temperature if
- 17 necessary by shivering thermogenesis. Courtship occurs as temperatures warm (March/April). Females
- 18 shed their skin, males rub on female, if receptive, female opens cloaca and intromission occurs. Females
- 19 have ability to fertilize own eggs. Female fasts prior to oviposition and brooding. Clutch size varies
- 20 between 8 and 107, however, average clutch size is towards the low end of that range; females produce
- 21 one clutch per year; 60 to 90 day gestation period.
- 22 Habitat: habitat generalist
- 23 Human health impacts: could attack humans
- 24 **Economic impacts**: predation on livestock; attacks on livestock; carrier of ticks that could harm livestock
- 25 **Ecological impacts**: predation and competition with native fauna; reduction in native biodiversity;
- 26 transmission of Inclusion Body Disease to native reptiles
- 27 Pathways: cargo, escape, natural dispersal, pet trade, intentional release by pet owners
- 28 **Control Methods**: radio telemetry, pheromones, traps, detector dogs, hand capture, acetaminophen
- 29 **References**: Burridge and Simmons 2003; Lovgren 2005; Reed 2005 Schumacher 2006; Pitt and Witmer
- 30 2007; Beck et al. 2008; Kraus 2009; Reed and Rodda 2009; ISSG 2010; Mauldin and Savarie 2010; Uetz
- 31 2010
- 32 A8.4.45 Ramphotyphlops braminus: widespread throughout the Pacific region including Micronesia
- 33 **Common names**: blind snake, Brahminy blindsnake, flower pot snake

- 1 **Synonymous scientific names**: Argyrophis bramicus, Argyrophis truncatus, Eryx braminus, Glauconia
- 2 braueri, Onychocephalus capensis, Ophthalmidium tenue, Tortrix russelii, Typhlina braminus, Typhlops
- 3 braminus, Typhlops limbrickii, Typhlops russeli, Typhlops (Typhlops) euproctus, Typhlops (Typhlops)
- 4 *inconspicuus, Typhlops pseudosaurus*
- 5 Adult description: 6.35 to 16.5 cm (2.5 to 6.5 in); small, thin, and shiny silver gray, charcoal gray, or
- 6 purple; head and tail-tip indistinct; neck not narrow; eyes are small dot-like remnants under the scales;
- 7 tail is tipped with a tiny pointed spur; head scales are small and similar to body scales; grayish to brown
- 8 belly; scales smooth and shiny; 14 dorsal scale rows along entire body.
- 9 **Reproduction**: lays eggs or may be live-bearing; individuals are all female and reproduce unisexually;
- 10 parthenogenic and up to eight genetically identical female offspring are produced; species is a complex
- 11 of unisexual and bisexual species
- 12 Habitat: habitat generalist; urban and agricultural areas. Lives in soil and leaf litter, and found under
- 13 rotting logs, leaves, and trash. Also found in gardens.
- 14 **Human health impacts**: none found in the literature, but undocumented impacts may exist
- 15 **Economic impacts**: none found in the literature, but undocumented impacts may exist
- 16 **Ecological impacts**: none found in the literature, but undocumented impacts may exist
- 17 Pathways: cargo, nursery trade
- 18 **Control measures**: no information found in the literature
- 19 References: Nussbaum 1980; Kamosawa and Ota 1996; Kraus 2009; FLMNH 2010
- 20 A8.4.46 Saproscincus mustelina
- 21 **Common names**: southern weasel skink, weasel shadeskink, weasel skink
- 22 **Synonymous scientific names**: Lampropholis mustelina, Lygosoma (Leiolopisma) mustelinum, Lygosoma
- 23 (Liolepisma) pseudotropis, Lygosoma (Mocoa) lacrymansm, Lygosoma (Mocoa) orichalceum, Lygosoma
- 24 (Mocoa) sonderi, Lygosoma paraeneum, Mocoa mustelina, Saproscincus mustelinus
- Adult description: snout to vent length from 45 to 160 mm (1.8 to 2.3 in); body is coppery brown with
- 26 darker flecks on the back; ventral surface is cream colored; has a prominent white spot below and
- immediately behind the eye; has a dark streak through the eye; the color of the tail is similar to the
- 28 back, but with a short, paler, dark edged streak starting immediately in front of the hind limb and
- 29 continuing onto the upper section of the tail.

Reproduction: females lay eggs in a communal nest that contains the eggs of many females; up to four
 eggs per clutch.

- Habitat: Prefers habitat with fallen timber or rotting vegetation; found among leaf litter in wet
 sclerophyll forests
- 3 Human health impacts: none found in the literature, but undocumented impacts may exist
- 4 **Economic impacts**: none found in the literature, but undocumented impacts may exist
- 5 **Ecological impacts**: none found in the literature, but undocumented impacts may exist
- 6 **Pathways**: cargo, nursery trade
- 7 **Control measures**: no information found in the literature
- 8 References: MNP 1999; Gill et al. 2001; Kraus 2009; Uetz 2010
- 9 A8.4.47 Sceloporous occidentalis
- 10 **Common names**: coast range fence lizard, Great Basin fence lizard, Island fence lizard, northwestern
- 11 fence lizard, Pacific blue-bellied lizard, San Joaquin fence lizard, Sierra fence lizard, western fence lizard
- 12 **Synonymous scientific names**: Sceloporus becki, Sceloporus biseriatus nigro-ventris, Sceloporus
- 13 biseriatus var. A, azureus, Sceloporus frontalis, Sceloporus longipes, Sceloporus occidentalis, Sceloporus
- 14 occidentalis becki, Sceloporus occidentalis biseriatus, Sceloporus occidentalis bocourtii, Sceloporus
- 15 occidentalis longipes, Sceloporus occidentalis occidentalis, Sceloporus occidentalis taylori, Sceloporus
- 16 occidentalis var. b, variegates, Sceloporus smaragdinus, Sceloporus undulatus biseriatus, Sceloporus
- 17 undulatus occidentalis
- Adult description: snout-vent length is 89 cm (3.5 in); 15 to 25 cm (6 to 10 in) in total length; scales are
- 19 keeled and somewhat spiny; color ranges from light gray to black with dark blotches on the back that
- 20 continue down the tail; males have bright blue, sometimes greenish, bellies and the underside of their
- 21 legs are yellow; females lack this decorative coloring.
- **Reproduction**: breed in May or June; up to 10 eggs per clutch that can be laid as early as July, producing
 hatchlings as early as mid-August.
- Habitat: habitat generalist; found from the coast to the highest mountain areas at over 1,829 m (6,000
- 25 feet); ranging from coastal sage scrub and chaparral on the coast and foothills, to the forests of higher
- 26 elevations; found near ground in rock and wood piles, tree trunks, and lower branches of shrubs; urban
- 27 areas; desert landscapes
- 28 Human health impacts: none found in the literature, but undocumented impacts may exist
- 29 Economic impacts: none found in the literature, but undocumented impacts may exist
- 30 **Ecological impacts**: none found in the literature, but undocumented impacts may exist
- 31 **Pathways**: cargo, research

- 1 Control measures: no information found in the literature
- 2 References: Kraus 2009; NVDoW 2010; Uetz 2010
- 3 A8.4.48 Sphaerodactylus argus
- 4 **Common names**: common ocellated gecko, ocellated gecko
- 5 Synonymous scientific names: Sphaerodactylus argus argus, Sphaerodactylus henriquesi
- 6 Adult description: 5 to 6 cm (2 to 2.5 in) in length; have small toe pads and eyelash-like scales projecting
- 7 above each eye; Adults and juveniles have similar coloration. They are brownish in color with light dorsal
- 8 and lateral spots from head to tail. The ocelli on head and neck tend to form a lineate pattern. Have a
- 9 coral red tail and has small, keeled and slightly overlapping dorsal scales. Occasionally individuals are
- 10 almost patternless.
- 11 **Reproduction**: females lay single eggs at intervals (in the Caribbean).
- 12 Habitat: is found around buildings, in vacant lots, and stands of Australian pine
- 13 Human health impacts: none found in the literature, but undocumented impacts may exist
- 14 **Economic impacts**: none found in the literature, but undocumented impacts may exist
- 15 **Ecological impacts**: none found in the literature, but undocumented impacts may exist
- 16 Pathways: cargo
- 17 **Control measures**: no information found in the literature
- 18 **References**: Krysko and King 2002; Kraus 2009; GeckoWeb 2010; Uetz 2010
- 19 A8.4.49 Sphaerodactylus elegans
- 20 Common names: ashy gecko, Cuban ashy gecko
- 21 **Synonymous scientific names**: Sphaerodactylus alopex, Sphaerodactylus cinereus, Sphaerodactylus
- 22 elegans elegans, Sphaerodactylus elegans punctatissimus, Sphaerodactylus punctatissimus,
- 23 Sphariodactylus [sic] elegans, Sphaeriodactylus [sic] punctatissimus
- Adult description: total length is 7 cm (2.75 in); are dark gray-brown in color with head, body, tail, and
- legs covered with a network of tiny salt and pepper spots; can be paler at night; smooth granular scales
- along the back, with a small spine-like scale over each eye. Are distinguished by having a vertical pupil,
- digits without widened subdigital lamellae, and dorsal scales relatively small, smooth, granular, and
- 28 juxtaposed. They also have numerous light dorsal and lateral ocelli each comprised of only one scale.
- 29 **Reproduction**: females lay single eggs under loose bark or other cover objects; eggs are sometimes laid 30 communally; have been found together with those of common and Amerafrican house geckos.

- 1 Habitat: trees, buildings, vacant lots, and stands of Australian pine
- 2 Human health impacts: none found in the literature, but undocumented impacts may exist
- 3 Economic impacts: none found in the literature, but undocumented impacts may exist
- 4 **Ecological impacts**: none found in the literature, but undocumented impacts may exist
- 5 Pathways: cargo
- 6 **Control measures**: no information found in the literature
- 7 References: Krysko and Daniels 2005; Kraus 2009; GeckoWeb 2010; Uetz 2010
- 8 A8.4.50 Tarentola mauritanica
- 9 **Common names**: common wall gecko, Moorish gecko
- 10 Synonymous scientific names: Gecko fascicularis, Gecko muricatus, Gecko stellio, Lacerta mauritanica,
- 11 Platydactylus facetanus, Platydactylus mauritanicus, Platydactylus muralis, Tarentola mauritanica
- 12 mauritanica, Tarentola mauritanica subvar. Atlantica, Tarentola mauritanica subvar. Lissoide, Tarentola
- 13 saharae, Tarentola (Tarentola) mauritanica, Tarentola tuberculata
- 14 Adult description: up to 15 cm (6 in) in total length; has golden, vertically slit eyes with red veins;
- 15 distinct rows of large tubercles shingle the back, pointed tubercles cover the neck and legs, and whorls
- of tubercles on the tail give it a spiny, armored appearance; is sandy gray in color; paler at night; belly is
- 17 white with overlapping ventral scales; males are larger and have broader heads; have enlarged,
- 18 undivided toe pads; large, bulging eyes with a fixed transparent covering.
- 19 **Reproduction**: Females lay pairs of eggs.
- 20 **Habitat**: habitat generalist; In the United States it is confined to the walls of buildings; It is found in
- 21 warm, dry coastal regions around the Mediterranean, in stone walls, boulders, and wood piles
- 22 Human health impacts: none found in the literature, but undocumented impacts may exist
- 23 Economic impacts: none found in the literature, but undocumented impacts may exist
- 24 **Ecological impacts**: none found in the literature, but undocumented impacts may exist
- 25 Pathways: cargo, intentional, nursery trade, pet trade
- 26 **Control measures**: no information found in the literature
- 27 References: Mahrdt 1998; Vogrin et al. 2008; Kraus 2009; GeckoWeb 2010; Uetz 2010

1 A8.4.51 Tiliqua scincoides

- 2 **Common names**: common bluetongue, eastern bluetongue, eastern blue-tongued lizard, northern
- 3 bluetongue
- 4 Synonymous scientific names: Cyclodus boddaertii, Lacerta scincoides, Scincus crotaphomelas, Scincus
 5 tuberculatus, Tiliqua scincoides chimaerea, Tiliqua scincoides intermedia, Tiliqua whitii
- 6 **Adult description**: Is a large, flattened, terrestrial lizard with small limbs; snout to vent length is
- 7 approximately 400 mm (15.7 in); weight up to 700 g (25 oz); blue colored tongue; color patterns can
- 8 vary between individuals where some have banded markings while others have blotchy markings;
- 9 typical color pattern is a white ventrolateral region, stopping at the dorsoventral scales, and a brown
- 10 dorsolateral surface; head pale brown to gray and this color decreases in intensity posteriorly; also has
- dorsal transverse pale markings and oblique dorsolateral black markings that interrupt this coloration;
- 12 body has wide yellow-orange large bands or blotches as well; limbs are tertiary gray.
- **Reproduction**: viviparous; 10 to 20 individuals per litter; a female will produce a litter every 1 to 2 years;
 individuals are born precocious; breeding occurs in the spring; males exhibit mate guarding.
- 15 **Habitat**: suburban gardens, urban areas, seasonally wet and dry savannah woodlands, coastal
- heathlands, montane wet sclerophyll woodlands, and fringes of rainforests. Common in highly disturbed
 areas
- 17 areas
- 18 Human health impacts: none found in the literature, but undocumented impacts may exist
- 19 Economic impacts: none found in the literature, but undocumented impacts may exist
- 20 **Ecological impacts**: none found in the literature, but undocumented impacts may exist
- 21 Pathways: cargo, intentional
- 22 **Control measures**: no information found in the literature
- 23 References: Carpenter and Murphy 1978; Lissone 1999; Koenig et al. 2001; Kraus 2009; Uetz 2010
- 24 A8.4.52 Trachemys scripta
- 25 Common names: red-eared slider, common slider, Cumberland slider turtle, slider, yellow-bellied slider
- 26 **Synonymous scientific names**: *Chrysemys scripta, Chrysemys scripta elegans, Chrysemys picta, Emys*
- 27 cumberlandensis, Emys elegans, Emys troostii, Pseudemys ornate, Pseudemys scripta, Testudo scripta,
- 28 Trachemys scripta elegans
- Adult description: carapace length is 125 to 289 mm (5 to 11 in); prominent yellow to red patches on
- 30 each side of the head; carapace and skin are olive to brown with yellow stripes or spots; males smaller
- 31 than females with a longer, thicker tail

- 1 Reproduction: mating may occur in both spring and fall; nesting April to July in temperate zones,
- 2 December to May in the tropics; females may store sperm up to 79 days; nests are flask-shaped with a
- 3 chamber 11 to 21 cm (4 to 8 in) deep; may have up to 6 clutches; 2 to 30 eggs per clutch depending on
- 4 size of female; incubation 59 to 112 days; timing of sexual maturity highly variable
- 5 Habitat: habitat generalist; lakes, riparian zones, water courses, wetlands; prefers large, quiet bodies of
- 6 water with soft bottoms; can tolerate brackish water
- Human health impacts: carrier of Salmonella enterica; host to Gnathostoma binucleatum, the causative
 agent of gnathostomosis
- 9 Economic impacts: none found in the literature, but undocumented impacts may exist
- 10 Ecological impacts: competes with and may displace native turtles
- 11 **Pathways**: pet trade, intentional release, religious, zoo trade, natural dispersal
- 12 **Control measures**: trapping; use of detector dogs to locate turtles and nests; egg removal
- 13 References: TFTSP 1996; Cadi and Joly 2003; Lever 2003; Cadi and Joly 2004; Nagano et al. 2006; Scalera
- 14 2006; Guerrero and Alba-Hurtado 2007; Gaertner et al. 2008; Polo-Cavia et al. 2008; Kraus 2009; ISSG
- 15 2010; Polo-Cavia et al. 2010
- 16 A8.4.53 Trimeresurus elegans
- 17 Common names: elegant pit viper, Sakishima habu
- Synonymous scientific names: Craspedocephalus elegans, Lachesis lutea, Lachesis luteus, Lachesis
 mucrosquamatus, Protobothrops elegans, Trimeresurus luteus
- 20 Adult description: resembles the Okinawan Habu (*Trimeresurus flavoviridis*) in color and pattern, but is
- 21 smaller in size (usually 91 cm [3 feet] long).
- Habitat: found on Irimote, Ishigaki, and Miyako Islands; found in several types of terrain and activemainly at night
- 24 Human health impacts: venomous (have a hemorrhagic toxin)
- 25 Economic impacts: none found in the literature, but undocumented impacts may exist
- 26 **Ecological impacts**: none found in the literature, but undocumented impacts may exist
- 27 **Pathways**: exhibit, as food, in medicinal drinks
- 28 **Control measures**: no information found in the literature
- 29 **References**: Keegan and Yoshino 1959; Mehrtens 1987; Nikai et al. 1991; Rodda et al. 1999b; Chijiwa et
- 30 al. 2006; Kraus 2009; Uetz 2010

1 A8.4.54 Trimeresurus flavoviridis

- 2 Common names: Habu, Okinawan habu
- **3** Synonymous scientific names: Lachesis flavoviridis, Protobothrops flavoviridis, Trimeresurus flavoviridis
- 4 flavoviridis, Trimeresurus riukiuanus
- 5 Adult description: average length is 122 to 152 cm (4 to 5 feet), but they have been known to exceed
- 6 213 cm (7 feet) in length. They are the largest of the Asian terrestrial pit vipers; usually pale or dark
- 7 brown, greenish-brown, or olive in color; has a pattern of irregular blotches that vary in shades of green
- 8 or brown and bordered with yellow or grayish-yellow (this pattern can represent a marbled effect);
- 9 large, triangular head attached to a slim neck.
- 10 **Reproduction**: mate in early spring and a female may lay up to 18 eggs in mid-summer. The eggs hatch
- after 5 to 6 weeks of incubation. The hatchlings are ten inches in length and are identical to the adults.
- 12 Habitat: sparsely wooded plains and fields adjacent to forests; brushy, rocky hillsides
- Human health impacts: venomous; bites cause permanent physical damage or impairment; bites may
 sometimes be fatal
- 15 **Economic impacts**: none found in the literature, but undocumented impacts may exist
- 16 **Ecological impacts**: none found in the literature, but undocumented impacts may exist
- 17 Pathways: cargo
- 18 **Control measures**: electric fencing, traps
- 19 **References**: Hayashi et al. 1980; Hayashi et al. 1983; Mehrtens 1987; Ford and Seigel 1989; Shiroma and
- Akamine 1992; Yokoyama and Yoshida 1994; Sawai et al. 1996; Rodda et al. 1999b; Yamamoto et al.
- 21 2001; Yamamoto et al. 2002; Kitano et al. 2003; Kraus 2009; Uetz 2010
- 22 A8.4.55 Trimeresurus mucrosquamatu
- 23 **Common names**: brown-spotted pit viper, pointed-scaled pit viper, Taiwan habu
- 24 Synonymous scientific names: Lachesis mucrosquamatus, Protobothrops mucrosqamatus,
- 25 Trigonocephalus mucrosquamatus, Trimeresurus mucrosquamatus
- Adult description: adult length: males 1122 mm (44 in) and females 1160 mm (46 in); tail length: males
- 27 195 mm (7.7 in) and females 205 mm (8 in); sharp, triangular head with a thick black-brown lateral band
- 28 behind eyes; mottled top of head, below is whitish; body is yellow-brown with large black patches on
- 29 back; patches on dorsal side of body usually form a wave-like pattern that serve as camouflage; belly is
- 30 white in color, but heavily powdered with light brown; tail is brownish in color with dark dorsal spots
- 31 (but the tail can possibly be pink during their life). The scales are in 25 longitudinal rows at midbody; the
- 32 scales on the upper surface of head are small and each scale is keeled posteriorly; internasals are 5 to 10
- times the size of adjacent scales and are separated by 3 to 4 scales; supraoculars are long, narrow, and

- 1 undivided and there are 14 to 16 small interocular scales in line between them; are two scales in line
- 2 between upper preocular and nasal; has 9 to 11 upper labials and the first upper labial is separated from
- 3 the nasal by a suture; are 2 to 3 small scales between upper labials and subocular; 2 to 3 smooth rows of
- 4 temporal scales above the upper labials, but above those the scales are keeled.
- 5 **Reproduction**: eggs: 3 to 15 per nest; laid in summer; females show egg protecting behavior.
- 6 Habitat: mountainous habitat, cultivated land, houses, farms, bushes, barns
- 7 Human health impacts: venomous; bites may cause death without the proper antivenom
- 8 Economic impacts: none found in the literature, but undocumented impacts may exist
- 9 Ecological impacts: none found in the literature, but undocumented impacts may exist
- 10 **Pathways**: unknown
- 11 **Control measures**: no information found in the literature
- 12 **References**: Smith 1943; Leviton et al. 2003; Hung 2004; Kraus 2009; Uetz 2010
- 13 A8.4.56 Uta stansburiana
- 14 **Common names**: northern ground uta, northern side-blotched lizard, side-blotched lizard, western
- 15 ground uta
- 16 Synonymous scientific names: Uta antique, Uta mannophorus, Uta stellata
- 17 Adult description: mostly brown, with five, light-colored, dorsal stripes running from the head at least to
- 18 the beginning of the tail (these stripes are sometimes indistinct); during the breeding season, males
- 19 often take on a distinctly bluish hue on the head, tail, top of the back, and sides.
- 20 **Reproduction**: breeding begins early in spring. Females typically lay 1 to 2 clutches from spring to
- 21 midsummer; 3 to 4 eggs per clutch; females in warmer climates may lay up to 7 clutches in one year;
- 22 most eggs hatch from June to August and the offspring mature quickly.
- Habitat: lives in flat desert habitat, rocky outcrops, hills, and mountainous regions. Prefer sites with
 some vegetation
- 25 Human health impacts: none found in the literature, but undocumented impacts may exist
- 26 **Economic impacts**: none found in the literature, but undocumented impacts may exist
- 27 Ecological impacts: none found in the literature, but undocumented impacts may exist
- 28 **Pathways**: cargo, possibly in aircraft, possibly in construction materials
- 29 **Control measures**: no information found in the literature

1 **References**: Nussbaum 1981; Ferguson et al. 1990; Hutchins et al. 2003b; Mahoney et al. 2003; Kraus

- 2 2009; Uetz 2010
- 3 A8.4.57 Xenochrophis piscator
- 4 **Common names**: Asiatic water snake, checkered keelback

5 **Synonymous scientific names**: *Amphiesma flavipunctatum, Col. Quincunciatus, Hydrus piscator, Natrix*

- 6 piscator, Nerodia (Tropidonotus) piscator, Tropidonotus piscator, Tropidonotus quincunciatus
- 7 Adult description: Total length: males up to 947 mm (37 in) and females up to 1,020 mm (40 in); chess-
- 8 like pattern on the body, sometimes with broad blotches and very conspicuous and sometimes with
- 9 smaller blotches; large, cloudy cream or pale gray dorsolateral blotches; nuchal marking often absent (if
- 10 not absent then present as an inverted V); subocular streaks are faint, reduced to a blotch or absent; a
- 11 venter uniform, with the ventrals darker only on the outermost edges; a high number of ventral and
- 12 subcaudal scales in males.
- 13 **Reproduction**: clutch size ranges from 9 to 74; clutch size increases with increasing body size
- Habitat: lowland habitat; mangroves; occurs close to water quite often, although they are not stronglyaquatic
- 16 Human health impacts: none found in the literature, but undocumented impacts may exist
- 17 Economic impacts: none found in the literature, but undocumented impacts may exist
- 18 **Ecological impacts**: none found in the literature, but undocumented impacts may exist
- 19 **Pathways**: unknown
- 20 **Control measures**: no information found in the literature
- 21 **References**: IUCN 2009, Vogel and David 2006; Brooks et al. 2009; Uetz 2010

A9 CRITERIA QUESTIONS USED TO EVALUATE RISK OF TRANSPORTING

23 VERTEBRATE INVASIVE SPECIES

- A risk level was assigned to each pathway based on 16 criteria questions pertaining to probability of
- 25 species transport, invasive potential of species, the pathway's conduciveness to transport species, and
- 26 control-interdiction-eradication methods. These 16 evaluated criteria questions are as follows:

27 3. Introducing invasive species on a frequent basis?

- 28 Extremely high frequency ranking is defined, in relative terms, as introducing numerous invasives (i.e.,
- 29 10 or more) that have had either human health pandemic implications resulting in deaths; moderate is 5
- 30 or more that have caused serious **Economic impacts** on (i.e., failure of) major industries; low is 2 or
- 31 more introduced invasives that negatively impacted 2 or more ecological niches).

1 4. Transmitting a large number of different viable species?

Extremely High (i.e., ranking of 10) infers a pathway capable of transferring 100 or more viable invasives
species in a single event.

4 5. Transmitting a large number of viable individuals per invasive species?

- 5 Extremely High infers the pathway transmits numerous (i.e., 100 plus) viable populations that can
- 6 readily be established. Extremely low infers that only 1 to 2 specimens capable of
- 7 establishment/**Reproduction** are transmitted. Zero is 'no risk'; infers no specimen survival.

8 6. Introducing invasive species into hospitable ecosystems or Habitats?

- 9 Level 10 infers exact ecosystem match with invasive species' natural **Habitat**; plentiful food sources, no
- 10 predators or ecosystem controls. Zero (0) risk is when environmental factors preclude invasive species
- 11 establishment.

12 7. Introducing invasive species at multiple entry points?

Level 10 equals 100% likelihood of invasive species survival due to hospitable pathway ecosystem. Level
1 equates to pathway that by nature (i.e., travel through arctic climes) will result in invasive mitigation.

- 15 8. For transmitting invasive species, based on standard treatment measures?
- Level 10 infers multiple entry points (4 or more) that expand across the continental United States; Level1 infers single, localized entry point.

18 9. To assist spread of invasive species to uncontaminated shipments during transport or storage?

19 Zero (0) level indicates all IS are dead upon arrival; 3 indicates most (60%) of the invasive species are still

- 20 reproductively viable; 5 indicates 100% of invasive species are alive, and have expanded populations,
- 21 colonies or enhanced invasiveness capabilities).

22 10. For transmitting invasive species based on current screening techniques?

- 23 High reflects a pathway that commingles multi-source vectoring agents with multiple dissemination
- points i.e., multi-source, commingled WPM in a cargo hold with multiple dissemination points. Low
- 25 equates to no cross-contamination or spread.

26 **11.** Transporting an invasive species that is difficult to detect once in the destination ecosystem?

- A rating of zero (0) indicates that virtually all invasives are detected prior to or during transit. A rating of
- 5 indicates that there are no detection methods for the invasives prior to or during transit.

29 12. Transmitting invasive species that are capable of surviving in multiple Habitats?

- 1 Zero (0) indicates that all invasives are detected immediately at the pathway endpoint. A rating of 5
- 2 indicates the species is/are so difficult to detect, there is a 100% likelihood they will be disseminated
- 3 without detection.

4 13. Transmitting invasive species into ecosystems conducive to natural spread?

- 5 An assessment of zero (0) indicates the pathway does not transmit any generalists. An assessment of 5
- 6 indicates the majority of invasives transmitted by this pathway are generalists with at least 3 or more
- 7 populations capable of surviving in any of the pathway endpoints.

8 14. Transmitting invasive species that are further spread by human activities?

- 9 A rating of zero (0) indicates the pathway transmits invasives with low reproductive rates or ones that
- are fragile in any ecosystem other than that of origination. A ranking of 5 indicates the pathway
- 11 transmits multiple (i.e., 10 or more) invasives that are highly mobile; spread by wind, water; have/high
- 12 reproductive rates in multiple ecosystems.

1315.Introducing invasive species that are known to be invasive in similar ecosystems but are not14yet in the endpoint ecosystem?

- 15 A rating of zero (0) indicates that humans or human activities do not spread the invasive species. A
- rating of 5 indicates humans or human activities are the primary agent for the rapid spread of pandemicinvasive species.

1816.Transmitting invasive species that are novel and have limited scientific data upon which to19develop control methods?

- 20 Zero (0) indicates the pathway transmits no compatible IS; 3 rating indicates the pathway transmits
- 21 invasives that are in some, not all, U.S. ecoregions, but are not yet present in the pathway endpoint
- 22 ecosystem. Level 5 infers the pathway transmits viable invasive species into pristine ecosystems.

Transmitting an invasive species for which existing control options are too expensive to implement?

Zero (0) indicates there are comprehensive control options to mitigate all invasives transmitted. Level 5indicates there are no existing control options.

18. To what degree does the pathway's own ecosystem enhance the viability of opportunity for transmission of invasive species?

- 29 Level 0 equates to a pathway that by nature results in mitigation (i.e., no movement of invasive species).
- Level 5 equals 50% likelihood in invasive species survival. In other words, some species may be able to
- 31 survive in the pathway ecosystem whereas others cannot. Level 10 equals 100% likelihood of invasive
- 32 species survival due to a hospitable pathway ecosystem.

1 A10 UMBRELLA CATEGORY PATHWAY OUTLINE

Major Pathways were organized under three umbrella categories: Transportation, Living Industry, and
 Miscellaneous, and further divided into sub- and nested Pathways identified as being pertinent to the
 military mission.

5				(T) TRANSPORTATION Pathways and Sub-pathways	
6	T. 1. Modes of Transportation				
7		T.1.1	Air Tran	sportation	
8		T.1	.1.1	Commercial Air Traffic	
9		T.1	.1.2	Military Air Traffic	
10		T.1.2	Water T	ransportation	
11		T.1	.2.1	Commercial Maritime Traffic	
12		T.1	.2.2	Military Maritime Traffic	
13	Т.2	Military	y Travel a	nd Transportation of Military Vehicles	
14		T.2.1	Military	Cargo and Vehicles Used in Training Exercises	
15	T.3. Items Used in the Shipping Process				
16		T.3.1	Cargo C	ontainers	
17		T.3.2	Wood P	ackaging Materials	
18	T.4. Travel/Tourism/Relocation				
19		T.4.1	Househ	old Goods and Personal Vehicles	
20	T.5. Transportation of Construction Materials, Equipment, and Vehicles				
21				(L) LIVING INDUSTRY Pathways and Sub-pathways	
22	L.1	Plant P a	athways		
23		L.1.1	Plant M	aterials and Plant and Nursery Trade	
24	L.2	Food Pa	athways		
25		L.2.1	Aquacul	lture	
26		L.2.2	Plants a	nd Plant Parts as Food	
27				(M) MISCELLANEOUS Pathways and Sub-pathways	
28	M.1	Ecosyst	em Distu	irbance	
29		M.1.1	Natural	Spread of Established Populations	
30		M.1.2	Man-ma	ade and Natural Disturbances	

1 M.2 Garbage

2 A11 REFERENCES

- Abdullah, N. M. M. 2008. Life history of the potato psyllid *Bactericera cockerelli* (Homoptera: Psyllidae)
 in controlled environment agriculture in Arizona. African Journal of Agricultural Research 3:60-67.
- Abe, T., S. Makino, and I. Okochi. 2008. Why have endemic pollinators declined on the Ogasawara
 Islands? Biodiversity and Conservation 17(6):1465-1473.
- Aberlenc, H. P. 2008. *Heterobostrychus hamatipennis* Lesne, 1895, a minor pest recently imported from
 China for the first time into France (Coleoptera, Bostrichidae). Bulletin de la Société Entomologique
- 9 de France 113(4):521-523.
- ACBPS. 2009a. Australian Customs and Border Protection Service practice statement. Australian
 Customs and Border Protection Service. PS2009/22. July 14. 8 pp.
- ACBPS. 2009b. Australian customs cargo advice: Sea cargo inspection and examination arrangements.
 Australian Customs and Border Protection Service. No. 09/04. November. 3 pp.
- Acheampong, A. K., R. Akromah, F. A. Ofori, J. F. Takrama, and M. Zeidan. 2008. Is there avocado
 sunblotch viroid in Ghana? African Journal of Biotechnology 7(20):3540-3545.
- Advertiser Staff. 2009. Jobs restored for 22 state plant inspectors. Honolulu Advertiser.com. September
 25, 2009.
- AFPMB. 2008. Retrograde washdowns: Cleaning and inspection procedures. Armed Forces Pest
 Management Board. Technical Guide No. 31. March.
- Agoramoorthy, G., and M. J. Hsu. 2005. Religious freeing of wildlife promotes alien species invasion.
 BioScience 55:5-6.
- Agoramoorthy, G., and M. J. Hsu. 2007. Ritual releasing of wild animals threatens island ecology. Human
 Ecology 35:251-254.
- Agrios, G. N. 2005. Plant pathology. Fifth edition. Elsevier Academic Press, Boston, Massachusetts. 922
 pp.
- Aguon, C. F., E. W. Campbell III, and J. M. Morton. 2002. Efficacy of electrical barriers used to protect
 Mariana crow nests. Wildlife Society Bulletin 30(3):703-708.
- Aires Ventura, J., H. Costa, and J. da Silva Tatagiba. 2004. Papaya diseases and integrated control. Pages
- 29 201-268 in S. A. M. H. Naqvi, editor. Diseases of Fruits and Vegetables. Vol. II. Diagnosis and
- 30 Management. Kluwer Academic Publishers. Dordrecht, Netherlands.

- AirNav. 2010a. Francisco C. Ada Saipan International Airport. Retrieved August 24, 2010 from
 http://www.airnav.com/airport/GSN
- 3 AirNav. 2010b. Guam International Airport. Retrieved August 24, 2010 from
- 4 http://www.airnav.com/airport/PGUM
- 5 AirNav. 2010c. Rota International Airport. Retrieved July 26, 2010 from
- 6 http://www.airnav.com/airport/PGRO
- AirNav. 2010d. Tinian International Airport. Retrieved July 26, 2010 from
 http://www.airnav.com/airport/TNI
- 9 Aketarawong, N., M. Bonizzoni, S. Thanaphum, L. M. Gomulski, G. Gasperi, A. R. Malacrida, and C. R.
- 10 Gugliemino. 2007. Inferences on the population structure and colonization process of the invasive
- 11 oriental fruit fly, *Bactrocera dorsalis* (Hendel). Molecular Ecology 16(17):3522-3532.
- 12 Alexander, D. J. 2009. Ecology and epidemiology of Newcastle disease. Pages 19-26 in E. Capua and D. J.
- 13 Alexander, editors. Avian influenza and Newcastle disease, a field and laboratory manual. Springer.
- 14 Alicata, J. E. 1948. Observations on parasites of domestic animals in Micronesia. Pacific Science 2.
- Alicata, J. E. 1991. The discovery of *Angiostrongylus catonensis* as a cause of human eosinophilic
 meningitis. Parasitology Today 7(6):151-153.
- Allen, C. R. 2007a. Predictors of introduction success in the south Florida avifauna. Biological Invasions
 8(2):491-500.
- Allen, E. 2001. American Phytopathological Society. Symposium on risks of exotic forest pests and their
 impact on trade: Solid wood packing material as a pathway for nonindigenous species. Retrieved
- 21 January 2010, from http://www.apsnet.org/online/proceedings/ExoticPest/Papers/allen.htm
- Allen, E. A. 2007b. Canadian Forest Service. Exotic insect interceptions from wooden dunnage and
 packing material. Retrieved January 2010, from http://cfs.nrcan.gc.ca/index/exotic-interceptions
- Allen, E. A., and L. M. Humble. 2002. Nonindigenous species introductions: A threat to Canada's forests
 and forest economy. Canadian Journal of Plant Pathology 24(2):103-110.
- Allen, E. R., and W. T. Neill. 1953. The treefrog, *Hyla septentrionalis*, in Florida. Copeia 1953(2):127-128.
- 27 Allen, S., and P. Bartram. 2008. Guam as a fishing community. National Oceanic and Atmospheric
- 28 Administration, National Marine Fisheries Service, Pacific Islands Fisheries Science Center.
- 29 Administrative report. No. H-08-01. February. 70 pp.

- 1 Allison, A., F. Bonaccorso, K. Helgen, and R. James. 2008. The World Conservation Union. *Pteropus*
- 2 *mariannus*. Retrieved July 16, 2010 from
- 3 http://www.iucnredlist.org/apps/redlist/details/18737/0/summary/print

4 Allwood, A. J., A. Chinajariyawong, R. A. I. Drew, E. L. Hamacek, D. L. Hancock, C. Hengsawad, J. C.

5 Jipanin, M. Jirasurat, C. K. Krong, S. Kritsaneepaiboon, C. T. S. Leong, and S. Vijaysegaran. 1999. Host

- plant records for fruit flies (Diptera: Tephritidae) in South East Asia. Raffles Bulletin of Zoology
 Supplement 7:1-92.
- 8 Aloalii, I., R. Masamdo, W. Theunis, and B. Thistleton. 1980. Prospects for biological control of taro
- 9 beetles, Papuana spp. (Coleoptera: Scarabeaidae), in the south Pacific. Research Extension Series,
- 10 Hawai'i Institute of Tropical Agriculture and Human Resources. 1:66-70.
- ALSC. 2009. Wood packaging material enforcement regulations. American Lumber Standard Committee
 Incorporated. November 13. 16 pp.
- 13 ALSC. 2010. American Lumber Standard Committee. Summary. Retrieved from
- 14 http://www.alsc.org/WPM_summary_mod.htm
- 15 Álvarez-Castañeda, S. T., I. Castro-Arellano, T. Lacher, and E. Vázquez. 2008. International Union for the
- 16 Conservation of Nature. *Microtus californicus*. Retrieved October 16, 2010 from
- 17 http://www.iucnredlist.org/apps/redlist/details/13427/0
- Ames, J. 2010. Personal communication by Captain J. Ames concerning CDC vessel sanitation program.
 May 19, 2010.
- 20 Amin, M. R., S. M. H. Mamun, N. H. Chowdhury, M. Rahman, A. Ghose, A. Al Hasan, and M. A. Faiz. 2008.
- Consecutive bites on two persons by the same cobra: A case report. Journal of Venomous Animals
 and Toxins Including Tropical Diseases 14(4):725-737.
- AmphibiaWeb. 2010. University of California, Berkeley. Information on amphibian biology and
 conservation. Retrieved May 2, 2010 from http://amphibiaweb.org/
- Anderson, L., and S. Burgin. 2002. Influence of woodland remnant edges on small skinks (Richmond,
 New South Wales). Austral Ecology 27(6):630-637.
- Anderson, L. J. 1985. The pet in the military family at transfer time: It is no small matter. Marriage and
 Family Review 8(3-4):205-222.
- 29 Anguilla National Trust. 2007. Anguilla invasive species workshop report. May 29.
- 30 ANSTF and NISC. 2007. Training and implementation guide for pathway definition, risk analysis and risk
- prioritization. The Aquatic Nuisance Species Task Force and The National Invasive Species Council.
- 32 January.

- Apgar, S. 2007. Red palm mite poses threat to \$3 billion nursery industry. South Florida Sun-Sentinel.
 December 28, 2007.
- APPMA. 2008. 2007-2008 APPMA national pet owners survey. American Pet Products Manufacturers
 Association, Greenwich, Connecticut.
- 5 AQIS. 2010. Rodents on vessels. Australian Quarantine and Inspection Service.
- Arano, B., G. Llorente, M. García-Paris, and P. Herrero. 1995. Species translocation menaces–Iberian
 waterfrogs. Conservation Biology 9:196-198.
- Argaman, Q. 1987. *Sinoxylon anale* a new destructive wood borer in Israel. Phytoparasitica 15(3):257258.
- 10 Arkive. 2010. Wildscreen. King ratsnake (*Elaphe carinata*). Retrieved June 22, 2010 from
- 11 http://www.arkive.org/king-ratsnake/elaphe-carinata/glossary-and-references.html
- 12 Arnaldo, S. F. 2010. United Airlines ready to hike Guam-Manila flights. BusinessMirror. 2010.
- Aronson, N. E., J. W. Sanders, and K. A. Moran. 2006. In harm's way: Infections in deployed American
 military forces. Clinical Infectious Diseases 43(8):1045-1051.
- 15 Arroyo-Cabrales, J., and S. T. A. Castaneda. 2008. International Union for the Conservation of Nature.
- 16 *Myotis lucifugus*. Retrieved October 16, 2010 from
- 17 http://www.iucnredlist.org/apps/redlist/details/14176/0
- Art, G. R., and D. L. Claussen. 1982. The rate of thermal acclimation in the lizard, *Anolis carolinensis*.
 Copeia 1982(1):189-192.
- Asaoka, Y., T. Yanai, H. Hirayama, Y. Une, E. Saito, H. Sakai, M. Goryo, H. Fukushi, and T. Masegi. 2004.
- Fatal necrotic enteritis associated with *Clostridium perfringens* in wild crows (*Corvus macrorhynchos*).
 Avian Pathology 33(1):19-24.
- Ascunce, M. S., H. N. Nigg, and A. Clark. 2009. Molecular identification of the economically important
 invasive citrus root weevil *Diaprepes abbreviatus* (Coleoptera: Curculionidae). Florida Entomologist
 92(1):167-172.
- Asher, C. J., and L. C. Bell. 1998. Proceedings of the workshop on indicators of ecosystem rehabilitation
- 27 success. C. J. Asher and L. C. Bell, editors. Indicators of ecosystem rehabilitation success workshop.
- 28 Australian Centre for Mining Environmental Research, Melbourne, Australia.
- Associated Press. 2006. MSNBC. Stowaway cat survives 17-day container voyage: Hungry, dehydrated
- 30 Ziggy shoots from cargo box after Israel-to-Britain trip. Retrieved July 26, 2010 from
- 31 http://www.msnbc.msn.com/id/15881268/

- Athens, J. S., H. D. Tuggle, J. V. Ward, and D. J. Welch. 2002. Avifaunal extinctions, vegetation change,
 and Polynesian impacts in prehistoric Hawai'i. Archaeology in Oceania 37:57-78.
- Atkinson, C. T. 2008. Avian malaria. Pages 35-53 in C. T. Atkinson, N. J. Thomas, and D. B. Hunter,
 editors. Parasitic diseases of wild birds. Wiley-Blackwell. Ames, Iowa.
- 5 Atkinson, C. T., and D. A. LaPointe. 2009. Ecology and pathogenicity of avian malaria and pox. Pages 234-
- 6 252 in T. K. Pratt, C. T. Atkinson, P. C. Banko, J. D. Jacobi, and B. L. Woodworth, editors. Conservation
- 7 biology of Hawai'ian forest birds: Implications for island avifauna. Yale University Press. New Haven,
- 8 Connecticut.
- 9 Atkinson, D. J. 1936. Some experiments on the control of the bamboo shot-hole borer *Dinoderus* spp. in
 10 bamboo dunnage (Bostrychidae-Coleoptera). Burman Forest Bulletin 32:1-14.
- 11 Atkinson, I. 1989. Introduced animals and extinctions. in D. Western and M. C. Pearl, editors.
- 12 Conservation for the twenty-first century. Oxford University Press. New York City, New York.
- 13 Atkinson, I. A. E. 1978. Evidence for effects of rodents on the vertebrate wildlife of New Zealand islands.

Pages 7-31 in P. R. Dingwall, I. A. E. Atkinson, and C. Hay, editors. The Ecology and Control of Rodents
 in New Zealand Nature Reserve. Department of Land and Survey. Wellington.

- Atkinson, I. A. E. 1985. The spread of commensal species of *Rattus* to oceanic islands and their effects on
 island avifaunas. International Council for Bird Preservation Technical Publication 3:35-81.
- Atkinson, I. A. E., and D. R. Towns. 2001. Advances in New Zealand mammology 1990-2000: Pacific rat.
 Journal of the Royal Society of New Zealand 31(1):99-109.
- Atkinson, T. H., and S. B. Peck. 1994. Annotated checklist of the bark and ambrosia beetles (Coleoptera:
 Platypodidae and Scolytidae) of tropical southern Florida. Florida Entomologist 77(3):313-329.
- Atsuo, K. 2004. Note on a pre-ecdysis *Dinodon rufozonatum* walli in the arboreal pool. Bulletin of the
 Herpetological Society of Japan 2004(1):1-2.
- ATWG. 2000. International Union for the Conservation of Nature, Asian Turtle Working Group.
- 25 Pelodiscus sinensis. Retrieved October 16, 2010 from
- 26 http://www.iucnredlist.org/apps/redlist/details/39620/0
- Aubry, K. B., and S. D. West. 1987. Occurrence of Townsend's vole (*Microtus townsendii*) on Ozette
 Island, Washington. The Murrelet 68(2):63-66.
- Auclair, A. N. D., G. Fowler, M. K. Hennessey, A. T. Hogue, M. Keena, D. R. Lance, R. M. McDowell, D. O.
- 30 Oryang, and A. J. Sawyer. 2005. Assessment of the risk of introduction of *Anoplophora glabripennis*
- 31 (Coleoptera: Cerambycidae) in municipal solid waste from the quarantine area of New York City to

- 1 landfills outside of the quarantine area: A pathway analysis of the risk of spread and establishment.
- 2 Journal of Economic Entomology 98(1):47-60.
- Auffenberg, K., and L. Stange. 1988. The Subulinidae of Florida. Florida Department of Agriculture and
 Consumer Services, Division of Plant Industry.
- Australia OLDP. 2007. Export control (plants and plant products) orders 2005. Australia Office of
 Legislative Drafting and Publishing. November 1.
- Australian Government. 2009. Import risk analysis handbook 2007 (update 2009). Department of
 Agriculture, Fisheries and Forestry, Biosecurity Australia.
- Avery, M., E. Tillman, and P. Savarie. 2004. Responses of captive fish crows (*Corvus ossifragus*) to
 acetaminophen baits and bait stations for brown treesnake (*Boiga irregularis*) control on Guam. Bird
 Behavior 16:1-6.
- Avery, M. L., K. L. Keacher, and E. A. Tillman. 2008. Nicarbazin bait reduces reproduction by pigeons
 (*Columba livia*). Wildlife Research 35(1):80-85.
- AVMA. 2007. American Veterinary Medical Association. Market research statistics: U.S. pet ownership.
 Retrieved July 6, 2010 from http://www.avma.org/reference/marketstats/ownership.asp
- Awan, M. A., M. J. Otte, and D. James. 1994. The epidemiology of Newcastle disease in rural poultry: A
 review. Avian Pathology 23(3):405-423.
- Baker, A. E. 1994. Stowaway transport rates of house mice (*Mus domesticus*) and deermice (*Peromyscus maniculatus*). Pages 106-112 in Sixteenth Vertebrate Pest Conference. University of California, Davis,
 University of Nebraska–Lincoln.
- Baker, E. W., D. M. Tuttle, and M. J. Abbatiello. 1975. The false spider mites of northwestern and north
 central Mexico (Acarina: Tenuipalpidae). Smithsonian Contributions to Zoology. 194.
- Baker, G. H. 1986a. The biology and control of white snails (Mollusca: Helicidae), introduced pests in
 Australia. Commonwealth Scientific and Industrial Research Organization, Division of Entomology.
 Technical Paper. No. 25. 31 pp.
- Baker, H. G. 1986b. Patterns of plant invasion in North America. Pages 44-57 in H. A. Mooney and J. A.
 Drake, editors. Ecology of Biological Invasions of North America and Hawai'i. Springer-Verlag. New
 York.
- Baker, J. K. 1979. The rainbow skink, *Lampropholis delicata*, in Hawai'i. Pacific Science 33(2):207-212.
- Baker, J. K., and C. A. Russell. 1979. Mongoose predation on a nesting nene. Journal of the Hawai'i
 Audubon Society 40(4):51-52.

- 1 Bakhvalova, V. N., A. K. Dobrotvorsky, V. V. Panov, V. A. Matveeva, S. E. Tkachev, and O. V. Morozova.
- 2 2006. Natural tick-borne encephalitis virus infection among wild small mammals in the southeastern
- 3 part of Western Siberia, Russia. Vector-Borne and Zoonotic Diseases 6(1):32-41.
- Balbach, H., L. Rew, and J. Fleming. 2008. Evaluating the potential for vehicle transport of propagules of
 invasive species. U.S. Army Corps of Engineers, Engineer Research and Development Center.
 ERDC/CERL TN-08-1. May.
- Baldwin, P. H., C. W. Schwartz, and E. R. Schwartz. 1952. Life history and economic status of the
 mongoose in Hawai'i. Journal of Mammalogy 33:335-356.
- Balsbaugh Jr., E. U. 1978. A second species of *Microtheca* Stål (Coleoptera: Chrysomelidae) found in
 North America. The Coleopterists Bulletin 32(3):219-222.
- Bancroft, K. 1910. A handbook of the fungus diseases of west Indian plants. Geo. Pulman and Sons, Ltd.,
 London, United Kingdom.
- 13 Banks, P. B., K. Norrdahl, M. Nordström, and E. Korpimäki. 2004. Dynamic impacts of feral mink
- 14 predation on vole metapopulations in the outer archipelago of the Baltic Sea. Oikos 105:79-88.
- Baqar, S., C. G. Hayes, J. R. Murphy, and D. M. Watts. 1993. Vertical transmission of West Nile virus by
 Culex and *Aedes* species mosquitoes. American Journal of Tropical Medicine and Hygiene 48(6):757 762.
- Barber, L. M., J. J. Schleier III, and R. K. D. Peterson. 2010. Economic cost analysis of West Nile virus
 outbreak, Sacramento County, California, USA, 2005. Emerging Infectious Diseases 16(3):480-486.
- Barker, G. M., editor. 2002. Molluscs as crop pests. CABI Publishing. Wallingford, United Kingdom. 468
 pp.
- Barlow, H. S. 1982. An introduction to the moths of South East Asia. The Malayan Nature Society, Kuala
 Lumpur, Malaysia. 378 pp.
- Barlow, J. C., and S. N. Leckie. 2000. Cornell Laboratory of Ornithology. Eurasian tree sparrow (*Passer montanus*). Retrieved August 17, 2010 from http://bna.birds.cornell.edu/bna/species/560
- Barquero, M., and B. Hilje. 2005. House wren preys on introduced gecko in Costa Rica. The Wilson
 Bulletin 117(2):204-205.
- Barr, R. B. 1963. Infectious diseases in the opossum: A review. Journal of Wildlife Management 27(1):53 71.

- Barr, S. C., V. A. Dennis, and T. R. Klei. 1991. Serologic and blood culture survey of *Trypanosoma cruzi* infection in four canine populations of southern Louisiana. American Journal of Veterinary Research
 52(4):570-573.
- Barry, J. E., and R. E. Knab. 2005. Nature and citizenship: Can an international community provide long term protection to Galapagos? ReVista.
- Bartlett, R. D., and P. B. Bartlett. 1999. A field guide to Florida reptiles and amphibians. Gulf Publishing
 Company, Houston, Texas.
- Barton, D. P. 2007. Pentastomid parasites of the introduced Asian house gecko, *Hemidactylus frenatus* (Gekkonidae), in Australia. Comparative Parasitology 74(2):254-259.
- Basse, B., J. A. McLennan, and G. C. Wake. 1999. Analysis of the impact of stoats, *Mustela erminea*, on
 northern brown kiwi, *Apteryx mantelli*, in New Zealand. Wildlife Research(26):227-237.
- Batabyal, A. A., and H. Beladi. 2006. International trade and biological invasions: A queuing theoretic
 analysis of the prevention problem. European Journal of Operational Research 170(3):758-770.
- Batabyal, A. A., and G. Herath. 2010. A dynamic and stochastic analysis of ship inspections and alien
 species management. Letters in Spatial and Resource Sciences 3(1):33-39.
- Batabyal, A. A., and D. M. Lee. 2006. The infinitesimal, the deterministic, and the probabilistic: Alternate
 container inspection policies in invasive species management. Biological Invasions 8(8):1663-1671.
- Bates, P. J. J., T. Nwe, S. S. H. Bu, K. M. Mie, K. M. Swe, N. Nyo, A. A. Khaing, N. N. Aye, Y. Y. Toke, N. N.
- Aung, M. M. Thi, and I. Mackie. 2005. A review of the genera Myotis, Ia, Pipistrellus, Hypsugo, and
- 20 *Arielulus* (Chiroptera: Vespertilionidae) from Myanmar (Burma), including three species new to the
- 21 country. Acta Chiropterologica 7(2):205-236.
- Bauer, A. M., and B. W. Baker. 2008. An East Asian gecko (*Gekko hokouensis*, Gekkonidae) intercepted in
 Champlain, New York, USA. Applied Herpetology 5(2):197-198.
- Bauernfeind, R. J. 2001. Distribution of *Cyclocephala* spp. (Coleoptera: Scarabaeidae) in Kansas.
 Environmental Entomology 30(5):899-902.
- Bautista, V. 1998. The Filipino Americans from 1763 to the present: Their history, culture, and traditions.
 1st edition. Bookhaus Publishers. 254 pp.
- 28 Beard, C. B., G. Pye, F. J. Steurer, R. Rodriguez, R. Campman, A. T. Peterson, J. Ramsey, R. A. Wirtz, and L.
- 29 E. Robinson. 2003a. Chagas disease in a domestic transmission cycle, Southern Texas, USA. Emerging
- 30 Infectious Diseases 9(1):103-105.

- Beard, K. H., A. K. Eschtruth, K. A. Vogt, D. J. Vogt, and F. N. Scatena. 2003b. The effects of the frog
 Eleutherodactylus coqui on invertebrates and ecosystem processes at two scales in the Luquillo
 Experimental Forest, Puerto Rico. Journal of Tropical Ecology 19(6):607-617.
- Beardsley Jr., J. W. 1979. The current status of the names of Hawai'ian aphids (Homoptera: Aphididae).
 Proceedings of the Hawai'ian Entomological Society 23(1):45-50.
- Beardsley, J. W., R. A. Heu, A. K. Ota, D. M. Tsuda, and E. Yoshioka. 1992. Notes and exhibitions: *Sipha flava* (Forbes) (Homoptera: Aphididae). Proceedings of the Hawai'ian Entomological Society 31:2-3.
- Beauprez, G. M., and M. K. Brock. 1999. Establishment of populations of endangered species in snake free areas. Guam Division of Aquatic and Wildlife Resources. Pages 164-169.
- 10 Beck, R. 2000. Progress report coordination project segment. Territory of Guam. W-1R-8.
- 11 Beck, S., A. Clarke, L. Perez, and D. Feiber. 2008. Florida invaders under siege by plant and animal
- invaders. Nature and our economy are at risk! The National Park Service, and Florida Fish and Wildlife
 Conservation Commission.
- Becklund, W. W. 1968. Ticks of veterinary significance found on imports in the United States. The
 Journal of Parasitology 54(3):622-628.
- 16 Beissinger, S. R. 2001. Trade of live wild birds: Potentials, principles and practices of sustainable use.
- Pages 182-202 in J. D. Reynolds, G. M. Mace, K. H. Redford, and J. G. Robinson, editors. Conservation
 of exploited species. Cambridge University Press. Cambridge, United Kingdom.
- 19 Bell, B. D. 2002. The eradication of alien mammals from five offshore islands, Mauritius, Indian Ocean.
- 20 Pages 40-45 in C. R. Veitch and M. N. Clout, editors. Turning the tide: The eradication of invasive
- species. IUCN SSC Invasive Species Specialist Group, Gland, Switzerland and Cambridge, UnitedKingdom.
- 23 Ben-Dov, Y., D. R. Miller, and G. A. P. Gibson. 2009. United States Department of Agriculture, Agricultural
- 24 Research Service Systematic Entomology Laboratory. ScaleNet. Retrieved from
- 25 http://198.77.169.79/scalenet/scalenet.htm
- Benker, U. 2008. Stowaways in wood packaging material–current situation in Bavaria. Forstschutz
 Aktuell 44:30-31.
- Benkirane, A. 2006. Ovine and caprine brucellosis: World distribution and control/eradication strategies
 in West Asia/North Africa region. Small Ruminant Research 62(1-2 Spec. Iss.):19-25.
- 30 Bennett, C. Undated. Ectoparasites and endoparasites. Parasitic zoonoses main site: Academic links.
- 31 Retrieved November 10, 2010 from
- 32 www.soton.ac.uk/~ceb/EctoEndodirectory/parasiticzoonoses.htm

1	Bennett, S. G., J. P. Webb Jr, M. B. Madon, J. E. Childs, T. G. Ksiazek, N. Torrez-Martinez, and B. Hjelle.
2	1999. Hantavirus (Bunyaviridae) infections in rodents from Orange and San Diego Counties,
3	California. American Journal of Tropical Medicine and Hygiene 60(1):75-84.

- Berdal, B. P., R. Mehl, N. K. Meidell, A. M. Lorentzen-Styr, and O. Scheel. 1996. Field investigations of
 tularemia in Norway. FEMS Immunology and Medical Microbiology 13(3):191-195.
- 6 Berger, G., J. Gourley, and G. Schroer. 2005. Comprehensive wildlife conservation strategy for the
- Commonwealth of the Northern Mariana Islands. Commonwealth of the Northern Mariana Islands,
 Department of Lands and Natural Resources, Division of Fish and Wildlife.
- 9 Bergman, C. 2009. Wildlife trafficking: A reporter follows the lucrative, illicit and heartrending trade in
 10 stolen wild animals deep into Ecuador's rain forest. Smithsonian Magazine.
- 11 Bergman, D. L., M. D. Chandler, and A. Locklear. 2002. The economic impact of invasive species to
- 12 Wildlife Services' cooperators. Pages 169-178 in L. Clark, editor. Human conflicts with wildlife:
- 13 Economic considerations. Proceedings of the Third NWRC Special Symposium. United States
- 14 Department of Agriculture, Animal and Plant Health Inspection Service, Wildlife Services, National
- 15 Wildlife Research Center, Fort Collins, Colorado.
- Berlioz-Arthaud, A., T. Kiedrzynski, N. Singh, J. F. Yvon, G. Roualen, C. Coudert, and V. Uluiviti. 2007.
 Multicentre survey of incidence and public health impact of leptospirosis in the Western Pacific.
 Transactions of the Royal Society of Tropical Medicine and Hygiene 101(7):714-721.
- 19 Berringer, D. 2009. Personal communication by Dallas Berringer, United States Department of
- Agriculture, Animal and Plant Health Inspection Service, Plant Protection and Quarantine, Port
 Director in Guam. November, 2009.
- Berringer, D. 2010a. Personal communication between Dallas Berringer, United States Department of
 Agriculture, Port Director in Guam, and Olivia Lenahan regarding potting soil importation. May 19,
 2010.
- Berringer, D. 2010b. Personal communication by Dallas Berringer, United States Department of
 Agriculture, Animal and Plant Health Inspection Service, Plant Protection and Quarantine, Port
- 27 Director in Guam, regarding x-ray machine availability on Guam. October 3, 2010.
- Berringer, D. 2010c. Personal communication by Dallas Berringer, United States Department of
 Agriculture, Port Director in Guam. January 20, 2010.
- 30 Berthoud, C. 2009. Personal communication by Cheryl Berthoud, United States Department of
- 31 Agriculture, Animal and Plant Health Inspection Service, Plant Protection and Quarantine, Veterinary
- 32 Regulatory Support, Senior Staff Veterinary Medical Officer, regarding the Guam Main Post Office.
- 33 December 9, 2009.

- Bhumibol Adulyadej. Date ?. B.E. 2542. Plant Quarantine Act, B.E. 2507, amended by Plant Quarantine
 Act (2nd Edition) B.E. 2542. Government Gazette 16(39a).
- Bigger, M. 2009. A geographical distribution list of insects and mites associated with coffee, derived
 from literature published before 2010. November. 399 pp.
- Biolib. 2010. Flat-tailed house gecko *Hemidactylus platyurus* (Schneider, 1792) Retrieved July 19, 2010
 from http://www.biolib.cz/en/taxon/id187508/
- Biosecurity Australia. 2006. Technical justification for Australia's requirement for wood packaging
 material to be bark free.
- 9 Biosecurity New Zealand. 2006. Technical requirements: Phytosanitary inspection. June 1.
- Biosecurity New Zealand. 2007. Import risk analysis: Vehicle and machinery. Ministry of Agriculture and
 Forestry. February 7.
- Biosecurity New Zealand. 2009a. Biosecurity surveillance strategy 2020. Ministry of Agriculture and
 Forestry. 51 pp.
- Biosecurity New Zealand. 2009b. Export certification standard IVA requirements. Ministry of Agricultureand Forestry.
- 16 Biosecurity New Zealand. 2010. Importation of nursery stock. Ministry of Agriculture and Forestry.

Birdlife International. 2009a. International Union for Conservation of Nature. *Francolinus francolinus*.
 Retrieved October 15, 2010 from http://www.iucnredlist.org/apps/redlist/details/141223/0

- Birdlife International. 2009b. International Union for Conservation of Nature. *Lonchura malacca*.
 Retrieved July 28, 2010 from http://www.iucnredlist.org/apps/redlist/details/149430/0
- 21 Blackburn, T. M., and P. Cassey. 2007. Patterns of nonrandomness in the exotic avifauna of Florida.
- 22 Diversity and Distributions 13:519-526.
- Blackburn, T. M., P. Cassey, R. P. Duncan, K. L. Evans, and K. J. Gaston. 2004. Avian extinction and
 mammalian introductions on oceanic islands. Science 305:1955-1958.
- Blackburn, T. M., P. Cassey, and J. L. Lockwood. 2009. The role of species traits in the establishment
 success of exotic birds. 15: 2852–2860. Global Change Biology 15:2858-2860.
- Blackburn, T. M., and R. P. Duncan. 2001. Establishment patterns of exotic birds are constrained by non random patterns in introduction. Journal of Biogeography 28:927-939.
- Blackman, R. L., and V. F. Eastop. 1994. Aphids on the world's trees: An identification and information
 guide. CAB International, Wallingford, United Kingdom.

- Blackman, R. L., and V. F. Eastop. 2000. Aphids on the world's crops: An identification and information
 guide. 2nd edition. John Wiley and Sons, Ltd., Chichester, United Kingdom.
- Blackman, R. L., V. F. Eastop, and P. A. Brown. 1990. The biology and taxonomy of the aphids
 transmitting barley yellow dwarf virus. Pages 197-214 in P. A. Burnett, editor. World perspectives on
 barley yellow dwarf. CIMMYT. Mexico.
- Blanton, J. D., A. Meadows, S. M. Murphy, J. Manangan, C. A. Hanlon, M. L. Faber, B. Dietzschold, and C.
 E. Rupprecht. 2006. Vaccination of small Asian mongoose (*Herpestes javanicus*) against rabies.
- 8 Journal of Wildlife Diseases 42(3):663-666.
- Blanvillain, C., J. M. Salducci, G. Tutururai, and M. Maceura. 2003. Impact of introduced birds on the
 recovery of the Tahiti flycatcher (*Pomarea nigra*), a critically endangered forest bird of Tahiti.
 Biological Conservation 109:197-205.
- 12 BMNHC. 2006. Burke Museum of Natural History and Culture. *Elgaria multicarinata*, southern alligator
- 13 lizard. Retrieved June 23, 2010 from
- 14 http://www.washington.edu/burkemuseum/collections/herpetology/elgariam.htm
- Boag, B. 1985. The localised spread of virus-vector nematodes adhering to farm machinery.
 Nematologica 31:234-235.
- Board on Environmental Studies and Toxicology. 2002. Chemical contaminants and their sources.
 Pesticides. The airliner cabin environment and the health of passengers and crew. The National
 Academy Press. 107 pp.
- 20 Bodry, C. 2008. Gadling. Eight mice found-dead and alive-on United Airlines flight. Retrieved July 26,
- 2010 from http://www.gadling.com/2008/01/09/eight-mice-found-dead-and-alive-on-united airlines-flight/
- Boland, C. R. J. 2004a. Breeding biology of rainbow bee-eaters (*Merops ornatus*): A migratory, colonial,
 cooperative bird. Auk 121:811-823.
- 25 Boland, C. R. J. 2004b. Introduced cane toads *Bufo marinus* are active nest predators and competitors of
- 26 rainbow bee-eaters *Merops ornatus*: Observational and experimental evidence. Biological
- 27 Conservation 120:53-62.
- Bolland, H. R., J. Gutierrez, and C. H. W. Flechtmann. 1998. World catalogue of the spider mite family
 (Acari: Tetranychidae). E. J. Brill, Leiden, Netherlands.
- 30 Bomford, M. 2003. Risk assessment for the import and keeping of exotic vertebrates in Australia.
- 31 Invasive Animals Cooperative Research Centre. 136 pp.

- Bomford, M. 2008. Risk assessment models for establishment of exotic vertebrates in Australia and New
 Zealand. Invasive Animals Cooperative Research Centre. 198 pp.
- Bomford, M., and F. Kraus. 2008. Exotic reptiles and amphibians. Pages 34-91 in M. Bomford, editor. Risk
 assessment models for establishment of exotic vertebrates in Australia and New Zealand. Invasive
 Animals Cooperative Research Centre. Canberra, Australia.
- Bomford, M., F. Kraus, S. Barry, and E. Lawrence. 2009. Determinants of establishment success in
 introduced reptiles and amphibians: A role for climate matching. Biological Invasions 11:713–724.
- Bomford, M., F. Kraus, M. Braysher, L. Walter, and L. Brown. 2005. Risk assessment model for the import
 and keeping of exotic reptiles and amphibians. The Department of Environmental and Heritage,
 Bureau of Rural Sciences.
- Bomford, M., F. Kraus, M. Braysher, L. Walter, and L. Brown. 2006. Risk assessment model for the import
 and keeping of exotic reptiles and amphibians. The Department of Environmental and Heritage,
 Bureau of Rural Sciences.
- Bomford, M., and P. O'Brien. 1995. Eradication or control for vertebrate pests? Wildlife Society Bulletin
 23(2):249-255.
- Bomford, M., and R. Sinclair. 2002. Australian research on bird pests: Impact, management and future
 directions. Emu 102:29-45.
- Bonaccorso, F., and A. Allison. 2008. The World Conservation Union. *Emballonura semicaudata*.
 Retrieved July 16, 2010 from http://www.iucnredlist.org/apps/redlist/details/7669/0/print
- Bonaccorso, F., K. Helgen, and A. Allison. 2008a. The World Conservation Union. *Pteropus pilosus*.
 Retrieved July 16, 2010 from http://www.iucnredlist.org/apps/redlist/details/18749/0/print
- Bonaccorso, F., K. Helgen, A. Allison, and G. J. Wiles. 2008b. The World Conservation Union. *Pteropus tokudae*. Retrieved July 16, 2010 from http://www.iucnredlist.org/apps/redlist/details/18763/0/print
- Bonesi, L., and S. Palazon. 2007. The American mink in Europe: Status, impacts, and control. Biological
 Conservation 134:470–483.
- Border Management Group. 2003. Sea container review. Ministry of Agriculture and Forestry. Discussion
 Paper. No. 35.
- 28 Boring, A. M. 1934. The amphibia of Hong Kong. The Hong Kong Naturalist:95-107.
- 29 Boulton, A. M., J. A. Horrocks, and J. Baulu. 1996. The Barbados vervet monkey (Cercopithecus aethiops
- 30 *sabaeus*): Changes in population size and crop damage 1980-1994. International Journal of
- 31 Primatology 17:831-844.

- Boyd, A. M., and B. H. Kay. 2002. Assessment of the potential of dogs and cats as urban reservoirs of
 Ross River and Barmah Forest viruses. Australian Veterinary Journal 80(1-2):83-86.
- Boylan, P. 2008. Some see conflict in wild fowl plan. Honolulu Advertiser. Monday, June 23, 2008.
- 4 Braasch, H., J. Gu, and M. Brandstetter. 2007. *Bursaphelenchus burgermeisteri* sp. n. (Nematoda:
- 5 Parasitaphelenchidae) in packaging wood from Japan–a second species of the 'africanus' group.
- 6 Journal of Nematode Morphological Systems 10(1):39-48.
- 7 Bradbury, J. F. 1986. Guide to plant pathogenic bacteria. CAB International, Slough, United Kingdom.
- Bradley, K. K., D. K. Bergman, J. P. Woods, J. M. Crutcher, and L. V. Kirchhoff. 2000. Prevalence of
 American trypanosomiasis (Chagas disease) among dogs in Oklahoma. Journal of the American
 Veterinary Medical Association 217(12):1853-1857.
- Bram, R. A., and J. E. George. 2000. Introduction of nonindigenous arthropod pests of animals. Journal of
 Medical Entomology 37(1):1-8.
- Brammer, A. S., and W. T. Crow. 2001. Red ring nematode, *Bursaphelenchus cocophilus* (Cobb) Baujard
 (Nematoda: Secernentea: Tylenchida: Aphelenchina: Aphelenchoidea: Bursaphelechina) formerly
 Rhadinaphelenchus cocophilus.
- Brandt, L., and F. Mazzotti. 1990. Marine toads (*Bufo marinus*). University of Florida, Institute of Food
 and Agricultural Sciences. WEC 11. 4 pp.
- Brasier, C. M. 2008. The biosecurity threat to the UK and global environment from international trade in
 plants. Plant Pathology 57(5):792-808.
- Breckon, G. J. 2000. Revision of the flora of Desecheo Island, Puerto Rico. Caribbean Journal of Science
 36:177–209.
- 22 Brennan, B. M. 1980. University of Hawai'i, Department of Agricultural Biochemistry. Rodents and
- 23 rodent control in Hawai'i. Retrieved July 26, 2010 from
- 24 http://pesticides.hawaii.edu/studypackets/rodents.html
- Bridge, J. 1988. Plant-parasitic nematode problems in the Pacific islands. Journal of Nematology
 20(2):173-183.
- 27 Bright, D. E., and R. E. Skidmore. 1997. A catalog of Scolytidae and Platypodidae (Coleoptera),
- 28 Supplement 2 (1995-1999). Vol. 2. National Research Council of Canada, Ottawa, Canada. 511 pp.
- 29 Bright, D. E., and J. A. Torres. 2006. Studies on West Indian Scolytidae (Coleoptera) 4. A review of the
- 30 Scolytidae of Puerto Rico, U.S.A. with descriptions of one new genus, fourteen new species and notes
- 31 on new synonymy (Coleoptera: Scolytidae). Koleopterologische Rundschau 76:389-428.

- 1 Brindley, C. 2010. Industrial Reporting Inc. Pallet stamp ID theft: Are your pallets really ISPM-15
- 2 compliant? Retrieved September 14, 2010 from
- 3 http://www.materialshandling.net/articledatabase/view.asp?articleID=3063
- Brink, B. W. 1968. Bird problems at military airports. Page 8 in Bird control seminars proceedings:
 Wildlife damage management. University of Nebraska, Lincoln, Nebraska.
- 6 Brock, V. E. 1947. The establishment of *Trionyx sinensis* in Hawai'i. Copei 1947:142.
- 7 Brockerhoff, E. G., M. Knížek, and J. Bain. 2003. Checklist of indigenous and adventive bark and ambrosia
- beetles (Curculionidae: Scolytinae and Platypodinae) of New Zealand and interceptions of exotic
 species (1952-2000). New Zealand Entomologist 26(1):29-44.
- Brooke, A. 2009. Personal communication between Anne Brooke, Manager Natural Resources Program,
 NAVFAC, Guam, and the USDA-APHIS Guam risk assessment team. 2009.
- Brooke, R. K., J. L. Lockwood, and M. P. Moulton. 1995. Patterns of success in Passeriform bird
 introductions on Saint Helena. Oecologia 103:337–342.
- Brooks, M. L., C. M. D'Antonio, D. M. Richardson, J. B. Grace, J. E. Keeley, J. M. DiTomaso, R. J. Hobbs, M.
 Pellant, and D. Pyke. 2004. Effects of invasive alien plants on fire regimes. Bioscience 54(7):677-688.
- Brooks, S. E., E. H. Allison, J. A. Gill, and J. D. Reynolds. 2009. Reproductive and trophic ecology of an
 assemblage of aquatic and semi-aquatic snakes in Tonle Sap, Cambodia. Copeia(1):7-20.
- Brown, J. 2010a. Personal communication with military and government officials on Guam. January
 2010, 2010.
- Brown, J. D., G. Goekjian, R. Poulson, S. Valeika, and D. E. Stallknecht. 2009. Avian influenza virus in
 water: Infectivity is dependent on pH, salinity and temperature. Veterinary Microbiology 136(1-2):20 26.
- Brown, J. W. 2010b. Personal communication by Dr. John Brown regarding contact requests from the
 Western Pacific Tropical Research Center. 2010.
- Brown, J. W. 2010c. Personal communication by Dr. John Brown, University of Guam, Western Pacific
 Tropical Research Center. January 21, 2010.
- Brown, K. S., B. M. Kard, and M. P. Doss. 2004. 2002 Oklahoma termite survey (Isoptera). Journal of the
 Kansas Entomological Society 77(1):1-9.
- Brown, R. M., D. H. Gist, and D. H. Taylor. 1995. Home range ecology of an introduced population of the
 European wall lizard *Podacris muralis* (Lacertilia; Lacertidae) in Cincinnati, Ohio. American Midland
- 31 Naturalist 133(2):344-359.

- Brown, R. P., and S. Griffin. 2005. Lower selected body temperatures after food deprivation in the lizard
 Anolis carolinensis. Journal of Thermal Biology 30(1):79-83.
- Brown, S. G., R. Lebrun, J. Yamasaki, and D. Ishii-Thoene. 2002. Indirect competition between a resident
 unisexual and an invading bisexual gecko. Behaviour 139(9):1161-1173.
- 5 Brown, W. C., and A. C. Alcala. 1957. Viability of lizard eggs exposed to sea water. Copeia 1957:39-41.
- Browne, R. A., C. R. Griffin, P. R. Chang, M. Hubley, and A. E. Martin. 1993. Genetic divergence among
 populations of the Hawai'ian duck, Laysan duck, and mallard. Auk 110:49-56.
- Brubacher, J. R., D. Lachmanen, P. R. Ravikumar, and R. S. Hoffman. 1999. Efficacy of digoxin specific Fab
 fragments (Digibind[®]) in the treatment of toad venom poisoning. Toxicon 37(6):931-942.
- Brunel, S. 2009. Pathway analysis: aquatic plants imported in 10 EPPO countries. EPPO Bulletin
 39(2):201-213.
- Bruner, P. L., and H. D. Pratt. 1979. Notes on the status and natural history of Micronesian bats. Elepaio
 40:1-4.
- Brunt, A. A. 1970. Association of Applied Biologists. Cacao swollen shoot virus. Retrieved March 3, 2010
 from http://www.dpvweb.net/dpv/showdpv.php?dpvno=10
- 16 Brunt, A. A., K. Crabtree, M. J. Dallwitz, A. J. Gibbs, L. Watson, and E. J. Z. (eds.). 1996. Plant viruses
- online: Descriptions and lists from the VIDE database, 20th version. Retrieved March 3, 2010 from
 http://www.agls.uidaho.edu/ebi/vdie/sppindex.htm
- BSP. 2009a. Guam statistical yearbook 2008. Bureau of Statistics and Plans, Office of the Governor of
 Guam.
- BSP. 2009b. Guam Bureau of Statistics and Plans. Reports. Retrieved September 28, 2009 from
 http://bsp.guam.gov/index.php?option=com search&searchword=stati
- BTS CEC. 1996. Brown treesnake control plan. Brown Treesnake Control and Eradication Committee and
 Aquatic Nuisance Species Task Force.
- Buchelos, C. T. 1991. *Dinoderus minutus* and *D. brevis* (Coleoptera: Bostrichidae): two exotic wood
 borers introduced to Greece. Entomologia Hellenica 9:13-15.
- Buden, D. W. 2009. *Carlia ailanpalai* (Reptilia: Scincidae): An invasive species of lizard in the Federated
 States of Micronesia. Pacific Science 63(2):243-251.
- Buden, D. W., D. B. Lynch, and G. R. Zug. 2001. Recent records of exotic reptiles on Pohnpei, Eastern
 Caroline Islands, Micronesia. Pacific Science 55(1):65-70.

- 1 Buden, D. W., G. J. Wiles, K. Helgen, S. Hamilton, and A. Allison. 2008. The World Conservation Union.
- 2 Pteropus molossinus. Retrieved July 16, 2010 from
- 3 http://www.iucnredlist.org/apps/redlist/details/18741/0/print

Buescher, E. L., W. F. Scherer, H. E. McClure, J. T. Moyer, M. Z. Rosenberg, M. Yoshii, and Y. Okada. 1959.
Ecologic studies of Japanese encephalitis virus in Japan. IV. Avian infection. American Journal of
Tropical Medicine and Hygiene 8(6):678-688.

- Bullock, S. H., and R. B. Primack. 1977. Comparative experimental study of seed dispersal on animals.
 Ecology 58:681-686.
- Burbano, E., M. Wright, D.E. Bright, and F.E. Vega. 2011. New record for the coffee berry borer,
 Hypothenemus hampei, in Hawai'i. J. Insect Science 11:117.
- 11 Burbridge, A. A., and K. D. Morris. 2002. Introduced mammal eradications for nature conservation on

12 Western Australian islands: A review. Pages 64-70 in C. R. Veitch and M. N. Clout, editors. Turning the

13 tide: The eradication of invasive species. IUCN SSC Invasive Species Specialist Group, Gland,

14 Switzerland and Cambridge, United Kingdom.

Burgess, T. I., P. A. Barber, S. Mohali, G. Pegg, W. De Beer, and M. J. Wingfield. 2006. Three new
 Lasiodiplodia spp. from the tropics, recognized based on DNA sequence comparisons and
 morphology. Mycologia 98(3):423-435.

Burgiel, S., G. Foote, M. Orellana, and A. Perrault. 2006. Invasive alien species and trade: Integrating
 prevention measures and international trade rules. Center for International Environmental Law and
 Defenders of Wildlife.

Burkman, K. D., G. E. Moore, and M. R. Peterson. 2001. Incidence of zoonotic diseases in military
 working dogs serving in Operations Desert Shield and Desert Storm. Military Medicine 166(2):108 111.

24 Burnett, C. D. 1989. Bat rabies in Illinois: 1965 to 1986. Journal of Wildlife Diseases 25(1):10-19.

25 Burridge, M. J., and L. A. Simmons. 2003. Exotic ticks introduced into the United States on imported

26 reptiles from 1962 to 2001 and their potential roles in international dissemination of diseases.

- 27 Veterinary Parasitology 113(3-4):289-320.
- Burridge, M. J., L. A. Simmons, and S. A. Allan. 2000. Introduction of potential heartwater vectors and
 other exotic ticks into Florida on imported reptiles. Journal of Parasitology 86(4):700-704.
- 30 Burridge, M. J., L. A. Simmons, B. H. Simbi, S. M. Mahan, P. E. Fournier, and D. Raoult. 2002. Introduction
- of the exotic tick *Amblyomma hebraeum* into Florida on a human host. Journal of Parasitology
 88(4):800-801.

1 2 3	Bush, R. J., V. S. Reddy, M. S. Bumgardner, J. L. Chamberlain, and P. A. Araman. 1997. Recycling in the U.S. pallet industry: 1995. Center for Forest Products Marketing and Management, Department of Wood Science and Forest Products Virginia Polytechnic Institute and State University.
4 5	Buttemer, W. A. 1990. Effect of temperature on evaporative water loss of the Australian tree frogs <i>Litoria caerulea</i> and <i>Litoria chloris</i> . Physiological Zoology 63(5):1043-1057.
6	Byrne, D. N., and T. S. Bellows Jr. 1991. Whitefly biology. Annual Review of Entomology 36:431-457.
7 8	CA DFA. 2001a. Nursery inspection: Guidelines and procedures. California Department of Food and Agriculture.
9 10	CA DFA. 2001b. Regulation for nursery and seed inspection. California Department of Food and Agriculture. September 7. 6 pp.
11 12	CAB. 1970. <i>Phyllocoptruta oleivora</i> (Ashm.). Commonwealth Agricultural Bureaux. London, United Kingdom. Distribution Maps of Pests, Series A (Agricultural). 78 (revised).
13 14	CAB. 1978. Xanthomonas campestris (Pammell) Dowson. Commonwealth Agricultural Bureaux. London, United Kingdom. Distribution Maps of Plant Diseases. 136, Edition 4.
15 16	CAB. 1980. <i>Aceria sheldoni</i> (Ewing). Commonwealth Agricultural Bureaux. London, United Kingdom. Distribution Maps of Pests, Series A (Agricultural). 127 (revised).
17 18	CAB. 1981. <i>Chaetanaphothrips signipennis</i> (Bagn.). Commonwealth Agricultural Bureaux. London, United Kingdom. Distribution Maps of Pests. 430.
19 20	CAB. 1985. <i>Stromatium barbatum</i> (Fabricius). CAB International. London, United Kingdom. Distribution Maps of Pests, Series A (Agricultural). 469. June.
21 22	CABI. 1987. <i>Aculops lycopersici</i> (Massee). CAB International. London, United Kingdom. Distribution Maps of Pests, Series A (Agricultural). 164.
23 24	CABI. 2007. CAB International. Crop Protection Compendium. Retrieved from http://www.cabicompendium.org/cpc/
25 26 27	CABI/EPPO. 1997a. Data sheets on quarantine pests: <i>Anoplophora malasiaca</i> and <i>Anoplophora chinensis</i> Pages 57-60 in I. M. Smith, D. G. McNamara, P. R. Scott, and M. Holderness, editors. Quarantine pests for Europe. CAB International. Wallingford, United Kingdom.
28 29 30	CABI/EPPO. 1997b. Data sheets on quarantine pests: <i>Bactrocera dorsalis</i> . Pages 96-103 in I. M. Smith, D. G. McNamara, P. R. Scott, and M. Holderness, editors. Quarantine Pests for Europe. CAB International. Wallingford, United Kingdom.

- 1 CABI/EPPO. 1997c. Data sheets on quarantine pests: coconut cadang-cadang viroid. Pages 1263-1266 in
- 2 I. M. Smith, D. G. McNamara, P. R. Scott, and M. Holderness, editors. Quarantine Pests for Europe.
- 3 CAB International. Wallingford, United Kingdom.
- CABI/EPPO. 1997d. Data sheets on quarantine pests: *Diabrotica barberi* and *Diabrotica virgifera*. Pages
 233-237 in I. M. Smith, D. G. McNamara, P. R. Scott, and M. Holderness, editors. Quarantine Pests for
 Europe. CAB International. Wallingford, United Kingdom.
- CABI/EPPO. 1997e. Data sheets on quarantine pests: *Frankliniella occidentalis*. Pages 267-272 in I. M.
 Smith, D. G. McNamara, P. R. Scott, and M. Holderness, editors. Quarantine Pests for Europe. CAB
 International. Wallingford, United Kingdom.
- CABI/EPPO. 1997f. Data sheets on quarantine pests: *Opogona sacchari*. Pages 414-417 in I. M. Smith, D.
 G. McNamara, P. R. Scott, and M. Holderness, editors. Quarantine Pests for Europe. CAB
 International. Wallingford, United Kingdom.
- 13 CABI/EPPO. 1997g. Data sheets on quarantine pests: palm lethal yellowing phytoplasma. Pages 1025-
- 14 1030 in I. M. Smith, D. G. McNamara, P. R. Scott, and M. Holderness, editors. Quarantine Pests for
- 15 Europe. CAB International. Wallingford, United Kingdom.
- CABI/EPPO. 1997h. Data sheets on quarantine pests: *Ralstonia solanacearum*. Pages 1071-1081 in I. M.
 Smith, D. G. McNamara, P. R. Scott, and M. Holderness, editors. Quarantine Pests for Europe. CAB
 International. Wallingford, United Kingdom.
- 19 CABI/EPPO. 1997i. Data sheets on quarantine pests: *Scirtothrips dorsalis*. Pages 505-508 in I. M. Smith,
- 20 D. G. McNamara, P. R. Scott, and M. Holderness, editors. Quarantine Pests for Europe. CAB
- 21 International. Wallingford, United Kingdom.
- CABI/EPPO. 1999a. *Frankliniella intonsa* (Trybom). CAB International. Wallingford, United Kingdom.
 Distribution Maps of Plant Pests. 597.
- CABI/EPPO. 1999b. *Frankliniella occidentalis* (Pergande). CAB International. Wallingford, United
 Kingdom. Distribution Maps of Plant Pests. 538.
- 26 CABI/EPPO. 2000. *Pratylenchus coffeae* (Zimmermann) Filipjev & Sch. Stekh. CAB International.
- 27 Wallingford, United Kingdom. Distribution Maps of Plant Diseases. 816 (Edition 1).
- CABI/EPPO. 2007. Acrolepiopsis assectella (Zell.). CAB International. Wallingford, United Kingdom.
 Distribution Maps of Plant Pests. 405, 1st revision.
- CABI/EPPO. 2009. *Tuta absoluta* (Meyrick). CAB International. Wallingford, United Kingdom. Distribution
 Maps of Plant Pests. 723.

- 1 Cabrera, I., and A. Segarra. 2008. A new gall-inducing species *Holopothrips* (Thysanoptera:
- 2 Phlaeothripinae) from *Tabebuia* trumpet trees in the Caribbean region. Florida Entomologist
- 3 91(2):232-236.
- Cadi, A., and P. Joly. 2003. Competition for basking places between the endangered European pond
 turtle (*Emys orbicularis galloitalica*) and the introduced red-eared slider (*Trachemys scripta elegans*).
 Canadian Journal of Zoology 81(8):1392-1398.
- Cadi, A., and P. Joly. 2004. Impact of the introduction of the red-eared slider (*Trachemys scripta elegans*)
 on survival rates of the European pond turtle (*Emys orbicularis*). Biodiversity and Conservation
 13(13):2511-2518.
- Cádiz, F. J., and C. S. Gallardo. 2007. *Arion intermedius* (Gastropoda: Stylommatophora); first record of
 this introduced slug in Chile, with notes on its anatomy and natural history. Revista Chilena de
 Historia Natural 80(1):99-108.
- Caley, P., W. M. Lonsdale, and P. C. Pheloung. 2006. Quantifying uncertainty in predictions of
 invasiveness. Biological Invasions 8:277–286.
- 15 Calindas, M. 2006. 21 new animals at Saipan Zoo. Saipan Tribune. 6 September, 2006.
- Calisher, C. H. 1994. Medically important arboviruses of the United States and Canada. Clinical
 Microbiology Reviews 7(1):89-116.
- Calisher, C. H., K. V. Holmes, S. R. Dominguez, T. Schountz, and P. Cryan. 2008. Bats prove to be rich
 reservoirs for emerging viruses. Microbe 3(11):521-528.
- Calisher, C. H., J. N. Mills, J. J. Root, and B. J. Beaty. 2003. Hantaviruses: Etiologic agents of rare, but
 potentially life-threatening zoonotic diseases. Journal of the American Veterinary Medical
 Association 222(2):163-166.
- Calsbeek, R., and T. B. Smith. 2003. Ocean currents mediate evolution in island lizards. Nature
 426(6966):552-555.
- Campbell, D. J., and I. A. E. Atkinson. 1999. Effects of kiore (*Rattus exulans* Peale) on recruitment of
 indigenous coastal trees on northern offshore islands of New Zealand. Journal of the Royal Society of
 New Zealand 29(4):265-290.
- Campbell, E. W., and F. Kraus. 2002. Neotropical frogs in Hawai'i: Status and management options for an
 unusual introduced pest. Pages 316-318 in R. M. Timm and R. H. Schmidt, editors. Proceedings of the
- 30 20th Vertebrate Pest Conference. University of California, Davis.

1	Campbell, E. W., F. Kraus, S. Joe, L. Oberhofer, R. Sugihara, D. Lease, and P. Krushelnycky. 2002.
2	Introduced neotropical tree frogs in the Hawai'ian Islands: Control technique development and
3	population status. Turning the Tide: The Eradication of Invasive Species. Gland, Switzerland.
4	Campbell, K. 2003. Species profile: Nile monitors (Varanus niloticus) in Florida. Iguana 10(4):119-120.
5	Campbell, K., and C. J. Donlan. 2005. Feral goat eradications on islands. Conservation Biology 19:1362–
6	1374.
7	Campbell, R. 2010a. Personal communication by Russell Campbell, Guam Entomologist, Chief Guam
8	Plant Inspection Facility. May 13, 2010.
9	Campbell, R. K. 2010b. Personal communication between Russell Campbell and Christi Yoder. 2010.
10	Campbell, R. K. 2010c. Personal communication by Russel Campbell, Guam entomologist, Guam Plant
11	Inspection Facility. January 20, 2010.
12	Campbell, R. K. 2010d. Personal communication by Russell Campbell, Guam Entomologist, Guam Plant
13	Inspection Facility regarding propagative material. May 5, 2010.
14 15	Campbell, T. 2001. Institute for Biological Invasions. The brown anole (<i>Anolis sagrei</i> Dumeril and Bibron 1837). Retrieved May 12, 2010 from http://invasions.bio.utk.edu/invaders/sagrei.html
16	Campbell, T. 2007. Osteopilus septentrionalis. Herpetological Review 38(4):440.
17	Campbell, T. A., R. W. DeYoung, E. M. Wehland, L. I. Grassman, D. B. Long, and J. Delgado-Acevedo.
18	2008. Feral swine exposure to selected viral and bacterial pathogens in southern Texas. Journal of
19	Swine Health and Production 16(6):312-315.
20 21 22	Campos, V. P., P. Sivapalan, and N. C. Gnanapragasam. 1990. Nematode parasites of coffee, cocoa and tea. Pages 387-430 in M. Luc, R. A. Sikora, and J. Bridge, editors. Plant Parasitic Nematodes in Subtropical and Tropical Agriculture. CAB International. Wallingford, U.K.
23 24	Canyon, D. V., and J. L. K. Hii. 1997. The gecko: An environmentally friendly biological agent for mosquito control. Medical and Veterinary Entomology 11:319-323.
25 26 27	Cape Nature. 2007. Western Cape Nature Conservation Board. Study of Cederberg amphibians and reptiles for conservation and ecotourism (SCARCE). Retrieved July 14, 2010 from http://academic.sun.ac.za/capeherp/cederberg/bibronsgecko.htm.
28	Capua, I., and D. J. Alexander. 2004. Avian influenza: Recent developments. Avian Pathology 33(4):393-
29	404.
30	Cardona, C. J., Z. Xing, C. E. Sandrock, and C. E. Davis. 2009. Avian influenza in birds and mammals.
31	Comparative Immunology, Microbiology and Infectious Diseases 32(4):255-273.

- Carme, B., C. Aznar, A. Motard, M. Demar, and B. de Thoisy. 2002. Serologic survey of *Toxoplasma gondii* in noncarnivorous free-ranging neotropical mammals in French Guiana. Vector Borne Zoonotic Dis
 2(1):11-17.
- Carmichael, P., and W. Williams. 1991. Florida's fabulous reptiles and amphibians. World Publications,
 California. 120 pp.
- 6 Carpenter, C. C., and J. B. Murphy. 1978. Tongue display by the common bluetongue (*Tiliqua scincoides*)
 7 (Reptilia, Lacertilia, Scincidae). Journal of Herpetology 12(3):428-429.
- Carrete, M., and J. Tella. 2008. Wild-bird trade and exotic invasions: a new link of conservation concern?
 Frontiers in Ecology and the Environment 6(4):207-211.
- Carter, J., and B. P. Leonard. 2002. A review of the literature on the worldwide distribution, spread of,
 and efforts to eradicate the coypu (*Myocastor coypus*). Wildlife Society Bulletin 30:162-175.
- Carter, M. E., and D. O. Cordes. 1980. Leptospirosis and other infections of *Rattus rattus* and *Rattus norvegicus*. New Zealand Veterinary Journal 28:45-50.
- Cartwright, D. K., H. W. Spurr Jr., and H. D. Shew. 1995. Commercial potting medium as the source of
 Pythium causing a disease on tobacco transplants. Plant Disease 79(5):538.
- Carver, S., V. Sakalidis, and P. Weinstein. 2008. House mouse abundance and Ross River virus
 notifications in Victoria, Australia. International Journal of Infectious Diseases 12(5):528-533.
- Casati, S., A. Gioria-Martinoni, and V. Gaia. 2009. Commercial potting soils as an alternative infection
 source of *Legionella pneumophila* and other *Legionella* species in Switzerland. Clinical Microbiology
 and Infection 15(6):571-575.
- Case, T. J., and D. T. Bolger. 1991. The role of introduced species in shaping the distribution and
 abundance of island reptiles. Evolutionary Ecology 5(3):272-290.
- Case, T. J., D. T. Bolger, and K. Petren. 1994. Invasions and competitive displacement among house
 geckos in the tropical Pacific. Ecology 75(2):464-477.
- Cassey, P. 2001. Determining variation in the success of New Zealand land birds. Global Ecology and
 Biogeography 10:161-172.
- Cassey, P. 2002. Life history and ecology influences establishment success of introduced land birds.
 Biological Journal of the Linnean Society 76:465–480.
- 29 Cassey, P., T. M. Blackburn, K. E. Jones, and J. L. Lockwood. 2004. Mistakes in the analysis of exotic
- 30 species establishment: source pool designation and correlates of introduction success among parrots
- 31 (Aves: *Psittaciformes*) of the world. Journal of Biogeography 31:277-284.

- Castro, T. 2010. Personal communication by T. Castro, Brown Treesnake Program, Commonwealth of the
 Northern Mariana Islands. January 28, 2010.
- Catling, P. C., A. Hertog, R. J. Burt, J. C. Wombey, and R. I. Forrester. 1999. The short-term effect of cane
 toads (*Bufo marinus*) on native fauna in the Gulf Country of the Northern Territory. Wildlife Research
 26(2):161-185.
- Caton, B. 2003. Quantitative analysis of insect pest risks from the international cargo aircraft pathway to
 Miami. United States Department of Agriculture, Animal and Plant Health Inspection Service, Plant
 Protection and Quarantine, Center for Plant Health Science and Technology, Plant Epidemiology and
 Risk Analysis Laboratory.
- Caton, B. P., T. T. Dobbs, and C. F. Brodel. 2006. Arrivals of hitchhiking insect pests on international
 cargo aircraft at Miami International Airport. Biological Invasions 8(4):765-785.
- Caut, S., E. Angulo, and F. Courchamp. 2008. Dietary shift of an invasive predator: Rats, seabirds and sea
 turtles. Journal of Applied Ecology 45:428-437.

Cavanaugh, D. C., P. F. Ryan, and J. D. Marshall Jr. 1969. The role of commensal rodents and their
 ectoparasites in the ecology and transmission of plague in Southeast Asia. Wildlife disease 5(3):187 192.

- CBP. 2008. Seattle CBP agriculture specialists intercept destructive pest. United States Customs and
 Border Protection. April 18. 3 pp.
- 19 CBP. 2009. Vessel inspection guide: Procedures, regulations, and documentation for the processing of
- 20 crew and passengers arriving in the United States. United States Customs and Border Protection.
- 21 December. 44 pp.
- CBP. 2010a. United States Customs and Border Protection. CBP agriculture specialists stop noxious weed
 seeds. Retrieved June 10, 2010 from
- 24 http://www.cbp.gov/xp/cgov/newsroom/news_releases/archives/feb_2010/02112010_5.xml
- CBP. 2010b. United States Customs and Border Protection. Import and export requirements for solid
 wood packaging material (WPM) into the U.S. Retrieved May 12, 2010 from
- https://help.cbp.gov/app/answers/detail/a_id/720/kw/How%20is%20wood%20packing%20material
 %20inspected%3F
- CBP. 2010c. United States Customs and Border Protection. Requirements for wood packaging material
 (WPM) imports. Retrieved May 12, 2010 from
- 31 https://help.cbp.gov/app/answers/detail/a_id/931/kw/How%20is%20wood%20packing%20material
- 32 %20inspected%3F

- CDC. Date ?. Hendra virus disease & Nipah virus encephalitis. Centers for Disease Control and
 Prevention. 2 pp.
- CDC. 2003. Control of communicable diseases; notice of embargo and prohibition on transportation or
 offering for transportation in interstate commerce, or sale, offering for sale, or offering for any other
 type of commercial or public distribution, including release into the environment, of certain rodents
 and Prairie dogs, effective June 11, 2003; RIN 0920–AA03. Federal Register 68(117):36566-36567.
- 7 CDC. 2007a. Centers for Disease Control and Prevention. Investigators determine Zika virus cause of
- 8 outbreak on Yap Island. Retrieved July 16, 2010 from
- 9 http://www.cdc.gov/news/2007/06/zika_yapislands.html
- CDC. 2007b. Centers for Disease Control and Prevention. Lyme disease. Retrieved 2010 from
 http://www.cdc.gov/ncidod/dvbid/lyme/ld_transmission.htm
- CDC. 2007c. Turtle-associated salmonellosis in humans–United States, 2006–2007. MMWR 56(26):649 652.
- CDC. 2008a. Centers for Disease Control and Prevention. Rabies in a dog imported from Iraq–New
 Jersey, June 2008. Morbidity and Mortality Weekly Report 57(39):1076-1078.
- CDC. 2008b. Centers for Disease Control and Prevention. Chikugunya fact sheet. Retrieved July 16, 2010
 from http://www.cdc.gov/ncidod/dvbid/Chikungunya/CH_FactSheet.html
- CDC. 2009. Centers for Disease Control and Prevention. International health regulation FAQs. Retrieved
 September 10, 2010 from http://www.cdc.gov/globalhealth/ihrMaterial/IHRFaq.htm
- 20 CDC. 2010a. Centers for Disease Control and Prevention. Arboviruses. Retrieved 2010 from
 21 http://www.cdc.gov/ncidod/dvbid/arbor/
- CDC. 2010b. Centers for Disease Control and Prevention. Avian influenza: Current H5N1 situation.
 Retrieved October 3, 2010 from http://www.cdc.gov/flu/avian/outbreaks/current.htm
- 24 CDC. 2010c. Centers for Disease Control and Prevention. Bringing an animal into the United States.
- 25 Retrieved July 6, 2010 from http://www.cdc.gov/animalimportation/BringingAnimalToUs.html
- CDC. 2010d. Centers for Disease Control and Prevention. Dengue. Retrieved July 16, 2010 from
 http://www.cdc.gov/dengue/
- CDC. 2010e. Centers for Disease Control and Prevention. Diseases directly transmitted by rodents.
 Retrieved July 26, 2010 from http://www.cdc.gov/rodents/diseases/direct.html
- 30 CDC. 2010f. Centers for Disease Control and Prevention. Plague. Retrieved 2010 from
- 31 http://www.cdc.gov/ncidod/dvbid/plague/index.htm

- 1 CDC. 2010g. Centers for Disease Control and Prevention. Rabies. Retrieved from
- 2 http://www.cdc.gov/rabies/
- CDC NCEH. 2005. Vessel sanitation program operations manual. Department of Health and Human
 Services, Centers for Disease Control and Prevention, National Center for Environmental Health. 246
 pp.
- 6 CDF. 2009. Annual report: Special edition (1959-2009)–50 years of science for Galapagos. Charles Darwin
 7 Foundation. 47 pp.
- 8 CDF and WWF. 2002. A biodiversity vision for the Galapagos Islands. Charles Darwin Foundation and the
 9 World Wildlife Fund. 147 pp.
- CDFA. 2009. California Department of Food and Agriculture. Striped fruit fly pest profile. Retrieved
 December 9, 2009 from
- 12 http://www.cdfa.ca.gov/phpps/PDEP/target_pest_disease_profiles/striped_ff_profile.html
- 13 Cendaña, S. M. and D. V. Fermin. 1940. Biology of Koloula picta (Dumeril et Bibron) with special
- reference to its development and breeding habits. The Philippine Agriculturist 28(8):626-643.
- Censky, E. J., K. Hodge, and J. Dudley. 1998. Over-water dispersal of lizards due to hurricanes [7]. Nature
 395(6702):556.
- Cerkauskas, R. 2004. Bacterial wilt: *Ralstonia solanacearum* (= *Pseudomonas solanacearum*). Asian
 Vegetable Research and Development Center. Shanhua, Taiwan. AVRDC Fact Sheet. 04-611.
- CFSPH. 2004a. Epsilon toxin of *Clostridium perfringens*. Iowa State University, Center for Food Security
 and Public Health and the World Organisation for Animal Health.
- CFSPH. 2004b. Psittacosis. Iowa State University, Center for Food Security and Public Health and the
 World Organisation for Animal Health. 3 pp.
- CFSPH. 2005a. Botulism. Iowa State University, Center for Food Security and Public Health and the
 World Organisation for Animal Health. 4 pp.
- CFSPH. 2005b. Salmonella abortusovis. Iowa State University, Center for Food Security and Public Health
 and the World Organisation for Animal Health. 3 pp.
- CFSPH. 2005c. Sarcocystosis. Iowa State University, Center for Food Security and Public Health and the
 World Organisation for Animal Health. 6 pp.
- CFSPH. 2005d. *Taenia* infections. Iowa State University, Center for Food Security and Public Health and
 the World Organisation for Animal Health. 9 pp.

- CFSPH. 2006a. African horse sickness. Iowa State University, Center for Food Security and Public Health
 and the World Organisation for Animal Health. 4 pp.
- CFSPH. 2006b. Aujeszky's disease. Iowa State University, Center for Food Security and Public Health and
 the World Organisation for Animal Health. 4 pp.
- 5 CFSPH. 2006c. Menangle. Iowa State University, Center for Food Security and Public Health and the
 6 World Organisation for Animal Health. 3 pp.
- CFSPH. 2007a. Anthrax. Iowa State University, Center for Food Security and Public Health and the World
 Organisation for Animal Health. 8 pp.
- 9 CFSPH. 2007b. Avian Mycoplasmosis (*Mycoplasma gallisepticum*). Iowa State University, Center for Food
 10 Security and Public Health and the World Organisation for Animal Health.
- CFSPH. 2007c. Bovine spongiform encephalopathy. Iowa State University, Center for Food Security and
 Public Health and the World Organisation for Animal Health. 9 pp.
- CFSPH. 2007d. Brucellosis. Iowa State University, Center for Food Security and Public Health and the
 World Organisation for Animal Health. 13 pp.
- CFSPH. 2007e. Foot and mouth disease. Iowa State University, Center for Food Security and Public
 Health and the World Organisation for Animal Health. 6 pp.
- CFSPH. 2007f. Glanders. Iowa State University, Center for Food Security and Public Health and the World
 Organisation for Animal Health. 7 pp.
- CFSPH. 2007g. Heartwater. Iowa State University, Center for Food Security and Public Health and the
 World Organisation for Animal Health. 5 pp.
- CFSPH. 2007h. Japanese encephalitis. Iowa State University, Center for Food Security and Public Health
 and the World Organisation for Animal Health. 5 pp.
- CFSPH. 2007i. Maedi-visna. Iowa State University, Center for Food Security and Public Health and the
 World Organisation for Animal Health. 4 pp.
- CFSPH. 2007j. Nipah virus infection. Iowa State University, Center for Food Security and Public Healthand the World Organisation for Animal Health.
- CFSPH. 2007k. Rift Valley fever. Iowa State University, Center for Food Security and Public Health and
 the World Organisation for Animal Health. 4 pp.
- CFSPH. 2007I. Screwworm mylasis. Iowa State University, Center for Food Security and Public Health and
 the World Organisation for Animal Health. 4 pp.

- CFSPH. 2007m. Swine vesicular disease. Iowa State University, Center for Food Security and Public
 Health and the World Organisation for Animal Health. 4 pp.
- CFSPH. 2008a. Eastern equine encephalomyelitis, western equine encephalomyelitis and Venezuelan
 equine encephalomyelitis. Iowa State University, Center for Food Security and Public Health and the
 World Organisation for Animal Health. 10 pp.
- 6 CFSPH. 2008b. Equine piroplasmosis. Iowa State University, Center for Food Security and Public Health
 7 and the World Organisation for Animal Health. 5 pp.
- CFSPH. 2008c. Lumpy skin disease. Iowa State University, Center for Food Security and Public Health and
 the World Organisation for Animal Health. 4 pp.
- CFSPH. 2008d. Newcastle disease. Iowa State University, Center for Food Security and Public Health and
 the World Organisation for Animal Health. 7 pp.
- CFSPH. 2008e. Rinderpest. Iowa State University, Center for Food Security and Public Health and the
 World Organisation for Animal Health. 5 pp.
- CFSPH. 2008f. Sheep and goat pox. Iowa State University, Center for Food Security and Public Health and
 the World Organisation for Animal Health. 4 pp.
- CFSPH. 2008g. Vesicular stomatitis. Iowa State University, Center for Food Security and Public Health
 and the World Organisation for Animal Health. 5 pp.
- CFSPH. 2009a. African animal trypanosomiasis. Iowa State University, Center for Food Security and
 Public Health and the World Organisation for Animal Health. 5 pp.
- CFSPH. 2009b. Bovine brucellosis: *Brucella abortus*. Iowa State University, Center for Food Security and
 Public Health and the World Organisation for Animal Health. 6 pp.
- CFSPH. 2009c. Bovine tuberculosis. Iowa State University, Center for Food Security and Public Health
 and the World Organisation for Animal Health. 6 pp.
- CFSPH. 2009d. Classical swine fever. Iowa State University, Center for Food Security and Public Health
 and the World Organisation for Animal Health. 5 pp.
- CFSPH. 2009e. Contagious agalactia. Iowa State University, Center for Food Security and Public Health
 and the World Organisation for Animal Health.
- CFSPH. 2009f. Contagious equine metritis. Iowa State University, Center for Food Security and Public
 Health and the World Organisation for Animal Health. 4 pp.
- 30 CFSPH. 2009g. Dourine. Iowa State University, Center for Food Security and Public Health and the World
 31 Organisation for Animal Health. 4 pp.

- CFSPH. 2009h. Echinococcosis. Iowa State University, Center for Food Security and Public Health and the
 World Organisation for Animal Health. 11 pp.
- CFSPH. 2009i. Equine infectious anemia. Iowa State University, Center for Food Security and Public
 Health and the World Organisation for Animal Health.
- CFSPH. 2009j. Fowl typhoid and Pullorum disease. Iowa State University, Center for Food Security and
 Public Health and the World Organisation for Animal Health. 5 pp.
- CFSPH. 2009k. Leishmaniasis. Iowa State University, Center for Food Security and Public Health and the
 World Organisation for Animal Health.
- 9 CFSPH. 2009l. Nairobi sheep disease. Iowa State University, Center for Food Security and Public Health
 10 and the World Organisation for Animal Health. 4 pp.

CFSPH. 2009m. Rabies. Iowa State University, Center for Food Security and Public Health and the World
 Organisation for Animal Health.

- CFSPH. 2009n. Surra. Iowa State University, Center for Food Security and Public Health and the World
 Organisation for Animal Health. 5 pp.
- CFSPH. 2009o. Iowa State University, The Center for Food Security and Public Health. Technical
 Factsheets. Retrieved from http://www.cfsph.iastate.edu/DiseaseInfo/factsheets.htm
- CFSPH. 2009p. Theileriosis. Iowa State University, Center for Food Security and Public Health and the
 World Organisation for Animal Health.
- CFSPH. 2009q. West Nile virus infection. Iowa State University, Center for Food Security and Public
 Health and the World Organisation for Animal Health. 12 pp.
- CFSPH. 2010a. African swine fever. Iowa State University, Center for Food Security and Public Health and
 the World Organisation for Animal Health. 4 pp.
- CFSPH. 2010b. High pathogenicity avian influenza. Iowa State University, Center for Food Security and
 Public Health and the World Organisation for Animal Health. 18 pp.
- CFSPH. 2010c. Lymphocytic choriomeningitis. Iowa State University, Center for Food Security and Public
 Health and the World Organisation for Animal Health.
- 27 CHAART. 1999. Center for Health Applications of Aerospace Related Technologies. Hantavirus
- 28 pulmonary syndrome characteristics. Retrieved November 10, 2010 from
- 29 http://geo.arc.nasa.gov/sge/health/sensor/diseases/hanta.html
- 30 Chaber, A. L., S. Allebone-Webb, Y. Lingereux, A. A. Cunningham, and J. M. Rowcliffe. 2010. The scale of
- 31 illegal meat importation from Africa to Europe via Paris. Conservation Letters 3(5):317-321.

- Chambers, A. G. and K. Englberger. 1998. Palau quarantine manual. Quarantine Services of the
 Governement of the Republic of Palau.
- Chan, K. P., P. E. Rollin, T. G. Ksiazek, Y. S. Leo, K. T. Goh, N. I. Paton, E. H. Sng, and A. E. Ling. 2002. A
 survey of Nipah virus infection among various risk groups in Singapore. Epidemiology and Infection
 128(1):93-98.
- Chang, H. S. and I. M. Shu. 1988. Oospore germination of homothallic *Phytophthora* species and the
 identity of *Phytophthora heveae* isolates from Taiwan. Botanical Bulletin of Academia Sinica 29(1):1521.
- 9 Chang, H. Y., C. C. Tzeng, W. H. Tsai, S. S. Kao, and Y. H. Tseng. 2003. Phylogenetic study of the Dacinae
 10 (Diptera: Tephritidae) using partial sequences of mitochondrial 16S ribosomal DNA. Plant Protection
 11 Bulletin 45(1):1-15.
- Cheke, A. and J. Hume. 2008. Lost land of the dodo: An ecological history of Mauritius, Réunion and
 Rodrigues. Yale University Press, New Haven, Connecticut.
- Chen, T. and K. Lue. 2010. Population status and distribution of freshwater turtles in Taiwan. Oryx
 44(2):261-266.
- Chen, Z. I., D. J. Yu, Y. Jiao, L. Kang, Z. N. Chen, and L. Xu. 2007. Identification on five sibling species of
 the *Bactrocera dorsalis* complex (Diptera: Tephritidae) from imported fruits of South East Asia.
 Entomotaxonomia 29(1):44-50.
- Chen, Z. X., S. Y. Chen, and D. W. Dickson, editors. 2004. Nematology–advances and perspectives. Vol.
 Two: Nematode management and utilization. CAB International. Wallingford, United Kingdom. 1177
 pp.
- Chijiwa, T., E. Tokunaga, R. Ikeda, K. Terada, T. Ogawa, N. Oda-Ueda, S. Hattori, M. Nozaki, and M. Ohno.
 2006. Discovery of novel [Arg49]phospholipase A2 isozymes from *Prbothrops elegans* venom and
 regional evolution of Crotalinae snake venom phospholipase A2 isozymes in the southwestern islands
 of Japan and Taiwan. Toxicon 48(6):672-682.
- Childers, C. C. and D. S. Achor. 1999. The eriophyoid mite complex on Florida citrus (Acari: Eriophyidae
 and Diptilomiopidae). Proceedings of the Florida State Horticultural Society 112:79-87.
- Childers, C. C., J. V. French, and J. C. V. Rodrigues. 2003. *Brevipalpus californicus, B. obovatus, B. phoenicis*, and *B. lewisi* (Acari: Tenuipalpidae): a review of their biology, feeding injury and economic importance. Experimental and Applied Acarology 30(1-3):5-28.
- 31 Childers, C. C., and S. Nakahara. 2006. Thysanoptera (thrips) within citrus orchards in Florida: species
- 32 distribution, relative and seasonal abundance within trees, and species on vines and ground cover
- 33 plants. Journal of Insect Science 6(45):Published online.

- Childers, C. C. and J. C. V. Rodrigues. 2005. Potential pest mite species collected on ornamental plants
 from Central America at port of entry to the United States. Florida Entomologist 88(4):408-414.
- Chimpan, C. and M. Şipoş. 2009. Anatomy of the vegetative organs of *Tradescantia pallida purpurea*.
 Biharean Biologist 3(1):1-4.
- 5 China, M. 2009. The People's Republic of China, Ministry of Agriculture. Law of the People's Republic of
- 6 China on the entry and exit animals and plants quarantine. Retrieved June 14, 2010 from
- 7 http://english.agri.gov.cn/ga/plar/200906/t20090623_1113_2.htm
- 8 Chinese Ministry of Public Health. 1989. China.org.cn. Rules for the implementation of frontier health
- 9 and quarantine law, Chapter 4: Seaport quarantine. Retrieved September 15, 2010 from
- 10 http://www.china.org.cn/travel/2008-01/03/content_1225541.htm#4
- Christian, K. and D. Parry. 1997. Reduced rates of water loss and chemical properties of skin secretions
 of the frogs *Litoria caerulea* and *Cyclorana australis*. Australian Journal of Zoology 45(1):13-20.
- 13 Christova, I., and T. Gladnishka. 2005. Prevalence of infection with Francisella tularensis, Borrelia
- 14 *burgdorferi* sensu lato and *Anaplasma phagocytophilum* in rodents from an endemic focus of
- 15 tularemia in Bulgaria. Annals of Agricultural and Environmental Medicine 12(1):149-152.
- Christy, M. T., C. S. Clark, D. E. Gee II, D. Vice, D. S. Vice, M. P. Warner, C. L. Tyrrell, G. H. Rodda, and J. A.
 Savidge. 2007a. Recent records of alien anurans on the Pacific island of Guam. Pacific Science
 61(4):469-483.
- 19 Christy, M. T., J. A. Savidge, R. Bischof, and G. H. Rodda. 2007b. Can temperature be used as a tool for
- 20 limiting brown treesnake invasion via transportation pathways? Pages 246-256 in G. W. Witmer, W.
- 21 C. Pitt, and K. A. Fagerstone, editors. Managing vertebrate invasive species: Proceedings of an
- 22 international symposium. United States Department of Agriculture, Animal and Plant Health
- 23 Inspection Service, Wildlife Services, National Wildlife Research Center, Fort Collins, Colorado.
- Christy, M. T., J. A. Savidge, and G. H. Rodda. 2007c. Multiple pathways for invasion of anurans on a
 Pacific island. Diversity and Distributions 13(5):598-607.
- 26 Chûjô, M. 1958. Coleoptera: Bostrychidae. Insects of Micronesia 16(2):85-104.
- Church, G. 1962. The reproductive cycles of the Javanese house geckos, *Cosymbotus platyurus*,
 Hemidactylus frenatus, and *Peropus mutilatus*. Copeia 1962(2):262-269.
- 29 CIA. 2010. Central Intelligence Agency. The world factbook. Retrieved August 12, 2010 from
- 30 https://www.cia.gov/library/publications/the-world-factbook/index.html

- 1 CIDRAP. 2010. Center for Infectious Disease Research and Policy, Regents of the University of
- 2 Minnesota. Agricultural biosecurity–animal diseases. Retrieved June 15, 2010 from
- 3 http://www.cidrap.umn.edu/cidrap/content/biosecurity/ag-biosec/index.html
- Ciosi, M., N. J. Miller, K. S. Kim, R. Giordano, A. Estoup, and T. Guillemaud. 2008. Invasion of Europe by
 the western corn rootworm, *Diabrotica virgifera virgifera*: multiple transatlantic introductions with
 various reductions of genetic diversity. Molecular Ecology 17(16):3614-3627.
- CIQS Primer Team. Philippine Customs, Immigration, Quarantine, and Security. Exportation. Retrieved
 September 22, 2010 from http://www.medco.gov.ph/ciqs/customs.htm
- 9 Claiborne, W. 1997. Unwanted serpents enter Hawai'i, snakeless island fights onslaught. The Tech
 10 Online Edition. August 23, 1997.
- 11 Cleaveland, S., M. K. Laurenson, and L. H. Taylor. 2001. Diseases of humans and their domestic
- 12 mammals: Pathogen characteristics, host range and the risk of emergence. Philosophical
- 13 Transactions of the Royal Society B: Biological Sciences 356(1411):991-999.
- Clerke, R. B., and R. A. Alford. 1993. Reproductive biology of 4 species of tropical Australian lizards and
 comments on the factors regulating lizard reproductive cycles. Journal of Herpetology 27(4):400-405.
- Clout, M. N., and J. C. Russell. 2006. The eradication of mammals from New Zealand islands. Pages 127 141 in F. Koike, M. N. Clout, M. Kawamichi, M. D. Poorter, and K. Iwatsuki, editors. Assessment and
 control of biological invasion risks. Shoukadoh Book Sellers, World Conservation Union. Kyoto, Japan,
- and Gland, Switzerland.
- 20 Cloyd, R. A., and E. R. Zaborski. 2004. Fungus gnats, *Bradysia* spp. (Diptera: Sciaridae), and other
- arthropods in commercial bagged soilless growing media and rooted plant plugs. Journal of Economic
 Entomology 97(2):503-510.
- CMI. 1983. Distribution maps of plant diseases: *Ceratocystis fimbriata*. Commonwealth Agricultural
 Bureaux. Map No. 91.
- CMTF. 2007. Civilian Military Task Force: Planning for military growth: November 2007 needs
 assessment. Civilian Military Task Force, Territory of Guam.
- Coblentz, B. E. 1978. The effects of feral goats (*Capra hircus*) on island ecosystems. Biological
 Conservation 13:279-285.
- Coblentz, B. E., and B. A. Coblentz. 1985. Control of the Indian mongoose *Herpestes auropunctatus* on St
 John, US Virgin Islands. Biological Conservation 33(3):281-288.

- Coffee, L. L., B. A. Hanson, M. P. Luttrell, D. E. Swayne, D. A. Senne, V. H. Goekjian, L. J. Niles, and D. E.
 Stallknecht. 2010. Avian paramyxoviruses in shorebirds and gulls. Journal of Wildlife Diseases
 46(2):481-487.
- Cofrancesco Jr., A. F., D. R. Reaves, and D. E. Averett. 2007. Transfer of invasive species associated with
 the movement of military equipment and personnel. U.S. Army Corps of Engineers, Engineer
 Research and Development Center, Legacy Resource Management Program. ERDC/EL TR-07-8. July
 2007.
- Cogger, H., G. Muir, and G. Shea. 2006. A survey of the native reptiles of islands in the Norfolk Island
 complex. Commonwealth of Australia, The Department of the Environment and Heritage. Report 4.
- Cognato, A. 2008. Michigan State University. *Xyleborus glabratus* Eichhoff, 1877. Retrieved March 2,
 2010 from http://xyleborini.tamu.edu/public/site/scolytinae/home/show_taxon/2936

Cohen, A. 2010. Seattle University. Sea-Tac Airport touts real-time, mobile bird tracking. Retrieved July
 26, 2010 from http://blog.seattlepi.com/aerospace/archives/191163.asp

Cole, F. R., L. L. Loope, A. C. Medieros, J. A. Raikes, C. S. Wood, and L. J. Anderson. 1995. Ecology of
 introduced gamebirds in high-elevation shrubland Haleakala National Park. University of Hawai'i at
 Manoa, Cooperative National Park Resources Studies Unit.

Cole, N. C., C. G. Jones, and S. Harris. 2005. The need for enemy-free space: The impact of an invasive
 gecko on island endemics. Biological Conservation 125(4):467-474.

19 Coleman, R. E., T. Monkanna, K. J. Linthicum, D. A. Strickman, S. P. Frances, P. Tanskul, T. M. Kollars Jr., I.

20 Inlao, P. Watcharapichat, N. Khlaimanee, D. Phulsuksombati, N. Sangjun, and K. Lerdthusnee. 2003.

21 Occurrence of *Orientia tsutsugamushi* in small mammals from Thailand. American Journal of Tropical

- 22 Medicine and Hygiene 69(5):519-524.
- Colvin, B. A., M. W. Fall, L. A. Fitzgerald, and L. L. Loope. 2005. Review of brown treesnake problems and
 control programs: Report of observations and recommendations. U.S. Department of the Interior,
 Office of Insular Affairs for the Brown Treesnake Control Committee. March.
- Commonwealth of the Northern Mariana Islands Department of Commerce. CNMI statistical yearbook
 2002.
- Conant, P., A. H. Hara, W. T. Nagamine, C. M. Kishimoto, and R. A. Heu. 2008. Nettle caterpillar: *Darna pallivitta* Moore (Lepidoptera: Limacodidae). Hawai'i Department of Agriculture New Pest Advisory.
 01-03.
- Conroy, C. J., T. Papenfuss, J. Parker, and N. E. Hahn. 2009. Use of tricaine methanesulfonate (MS222)
 for euthanasia of reptiles. Journal of the American Association for Laboratory Animal Science
- 33 48(1):28-32.

- Conry, P. J. 1988a. Ecology of the wild (feral) pig (*Sus scrofa*) on Guam. Division Aquatic and Wildlife
 Research, GDOA. 60 pp.
- Conry, P. J. 1988b. Management of feral and exotic game species on Guam. Transactions of the Western
 Section of the Wildlife Society 24:26-30.
- Constantine, D. G. 2003. Geographic translocation of bats: Known and potential problems. Emerging
 Infectious Diseases 9(1):17-21.
- Constantine, D. G. 2009. Bat rabies and other lyssavirus infections. U.S. Geological Survey Circular
 1329:68.
- 9 United Airlines. 2010. Home page. Retrieved August 2, 2010 from http://www.continental.com/web/en 10 US/default.aspx
- Cook, D. R., H. T. Hill, and J. D. Taylor. 1991. Oral transmission of transmissible gastoenteritis virus by
 muscle and lymph node from slaughtered pigs. Australian Veterinary Journal 68(2):68-70.
- Cooper, T. M. 2008. Seasonality and abundance of *Metamasius callizona* (Coleoptera: Dryophthoridae),
 an invasive insect herbivore, on two species of *Tillandsia* (Bromeliaceae) in Florida. Journal of Natural
 History 42(43/44):2721-2734.
- Córdoba-Sellés, M. d. C., A. García-Rández, A. Alfaro-Fernández, and C. Jordá-Gutiérrez. 2007. Seed
 transmission of pepino mosaic virus and efficacy of tomato seed disinfection treatments. Plant
- 18 Disease 91(10):1250-1254.
- 19 Cordova, S. P., D. W. Smith, A. K. Broom, M. D. Lindsay, G. K. Dowse, and M. Y. Beers. 2000. Murray
- Valley encephalitis in Western Australia in 2000, with evidence of southerly spread. Communicable
 Diseases Intelligence 24(12):368-372.
- 22 Corlett, R. T. 2010. Invasive aliens on tropical East Asian islands. Biodiversity Conservation 19:411–423.
- Corn, J. L., J. C. Cumbee, R. Barfoot, and G. A. Erickson. 2009. Pathogen exposure in feral swine
 populations geographically associated with high densities of transitional swine premises and
- commercial swine production. Journal of Wildlife Diseases 45(3):713-721.
- Costello, C., M. Springborn, C. McAusland, and A. Solow. 2007. Unintended biological invasions: does
 risk vary by trading partner? Journal of Environmental Economics and Management 54:262-276.
- Couper, P. J., L. D. Keim, and C. J. Hoskin. 2007. A new velvet gecko (Gekkonidai: *Oedura*) from south east Queensland, Australia. Zootaxa 1587:27-41.
- Courchamp, F., J. L. Chapuis, and M. Pascal. 2003. Mammal invaders on islands: Impact, control and
 control impact. Biological Reviews of the Cambridge Philosophical Society 78(3):347-383.

- Cowie, R. H. 1997. Catalog and bibliography of the nonindigenous nonmarine snails and slugs of the
 Hawai'ian Islands. Bishop Museum Occasional Papers 50:1-66.
- Cowie, R. H. 2000. Non-indigenous land and freshwater mollusks in the islands of the Pacific:
 Conservation impacts and threats. in G. Sherley, editor. Invasive species in the Pacific: A technical
 review and draft regional strategy. South Pacific Regional Environment Programme, Samoa.
- 6 Cowie, R. H. 2001. Invertebrate invasions on Pacific Islands and the replacement of unique native
- 7 faunas: A synthesis of the land and freshwater snails. Contribution no. 2001-001 of Bishop Museum's
- 8 Pacific Biological Survey. Biological Invasions 3(2):119-136.
- Cowie, R. H., R. T. Dillon Jr., D. G. Robinson, and J. W. Smith. 2009. Alien non-marine snails and slugs of
 priority quarantine importance in the United States: A preliminary risk assessment. American
 Malacological Bulletin 27(1-2):113-132.
- Cowie, R. H., K. A. Hayes, C. T. Tran, and W. M. Meyer III. 2008. The horticultural industry as a vector of
 alien snails and slugs: Widespread invasions in Hawai'i. International Journal of Pest Management
 54(4):267-276.
- Cox, P. A., and O. W. Sacks. 2002. Cycad neurotoxins, consumption of flying foxes, and ALS-PDC disease
 in Guam. Neurology 58(6):956-959.
- CPA. 2005. Commonwealth Ports Authority. Tinian International Airport. Retrieved April 23, 2010 from
 http://www.cpa.gov.mp/tinapt.asp
- CPA. 2007a. Commonwealth Ports Authority. Rota International Airport. Retrieved July 26, 2010 from
 http://www.cpa.gov.mp/rotarpt.asp
- CPA. 2007b. Commonwealth Ports Authority. Saipan International Airport. Retrieved April 23, 2010 from
 http://www.cpa.gov.mp/spnapt.asp
- Craves, J. A. 2008. Current status of European goldfinch (*Carduelis carduelis*) in the western Great Lakes
 region. North American Birds 62:498-501.
- Crombie, R. I., and G. K. Pregill. 1999. A checklist of the herpetofauna of the Palau Islands (Republic of
 Belau), Oceania. Herpetological Monographs 13:29-80.
- Crombie, R. I., and D. W. Steadman. 1986. The lizards of Rarotonga and Mangaia, Cook Island Group,
 Oceania. Pacific Science 40(1-4):44-57.
- Crook, I. G. 1973. The tuatara, *Sphenodon punctatus* (Gray), on islands with and without populations of
 the Polynesian rat, *Rattus exulans* (Peale). Proceedings of the New Zealand Ecological Society 20:115 120.

- Crosby, A. W. 1986. Ecological imperialism: The biological expansion of Europe, 900–1900. Cambridge
 University Press, Cambridge, Great Britain.
- 3 Cross, J. H. 1992. Intestinal capillariasis. Clinical Microbiology Reviews 5(2):120-129.
- 4 Crossland, M. R. 2000. Direct and indirect effects of the introduced toad *Bufo marinus* (Anura:
 5 Bufonidae) on populations of native anuran larvae in Australia. Ecography 23(3):283-290.
- 6 Crump, J. A., D. R. Murdoch, and M. G. Baker. 2001. Emerging infectious diseases in an island ecosystem:
 7 The New Zealand perspective. Emerging Infectious Diseases 7:767–772.
- Csurhes, S., and A. Markula. 2009. Pest animal risk assessment: Asian house gecko *Hemidactylus frenatus*. Biosecurity Queensland, Queensland Primary Industries and Fisheries. PR09-4510. June.
- CTSA. 2003. Overview of aquaculture environmental permitting issues in the Commonwealth of the
 Northern Mariana Islands, USA. Center for Tropical and Subtropical Aquaculture. No. 150. July. 29 pp.
- Cuarón, A. D., M. A. Martínez-Morales, K. W. McFadden, D. Valenzuela, and M. E. Gompper. 2004. The
 status of dwarf carnivores on Cozumel Island, Mexico. Biodiversity and Conservation 13(2):317-331.
- Cuddihy, L. W. 1984. Effects of cattle grazing on the mountain parkland ecosystem, Mauna Loa, Hawai'i.
 University of Hawai'i at Manoa, Cooperative National Park Resources Studies Unit. 1-135 pp.
- 16 Cummings, J. L., J. R. Mason, D. L. Otis, J. E. Davis, and T. J. Ohashi. 1994. Evaluation of methiocarb,
- ziram, and methyl anthranilate as bird repellents applied to Dendrobium orchids. Wildlife SocietyBulletin 22(4):633-638.
- Cunningham, R. B., D. B. Lindenmayer, M. Crane, D. Michael, and C. MacGregor. 2007. Reptile and
 arboreal marsupial response to replanted vegetation in agricultural landscapes. Ecological
 Applications 17(2):609-619.
- Cushman, J. H., and R. K. Meentemeyer. 2008. Multi-scale patterns of human activity and the incidence
 of an exotic forest pathogen. Journal of Ecology 96(4):766-776.
- D'Evelyn, S. T., N. Tarui, K. Burnett, and J. A. Roumasset. 2008. Learning-by-catching: Uncertain invasive species populations and the value of information. Journal of Environmental Management 89(4):284 292.
- 27 Da Graca, J. V. 1991. Citrus greening disease. Annual review of phytopathology 29:109-136.
- DAISIE. 2008. European Invasive Alien Species Gateway: *Ondatria zibethicus*. Retrieved August 16, 2010
 from http://www.europe-aliens.org
- 30 Dale, J. L., R. H. Symons, and R. N. Allen. 1982. Association of Applied Biologists. Avocado sun-blotch
- 31 viroid. Retrieved March 2, 2010 from http://www.dpvweb.net/dpv/showdpv.php?dpvno=254

- Dalsimer, A. 2002. Why DoD is interested in invasive species. Federal Facilities Environmental Journal
 13(3):41-54.
- Dame, E. A., and K. Petren. 2006. Behavioural mechanisms of invasion and displacement in Pacific island
 geckos (*Hemidactylus*). Animal Behaviour 71(5):1165-1173.
- Danell, K. 1996. Introductions of aquatic rodents: Lessons of the muskrat (*Ondatra zibethicus*) invasion.
 Wildlife Biology 2:213-220.
- Daniel, M. J., and M. Yoshiyuki. 1982. Accidental importation of a Japanese bat into New Zealand. New
 Zealand Journal of Zoology 9:461-462.
- 9 Dantas-Torres, F. 2007. The role of dogs as reservoirs of *Leishmania* parasites, with emphasis on
 10 *Leishmania* (*Leishmania*) *infantum* and *Leishmania* (*Viannia*) *braziliensis*. Veterinary Parasitology
 11 149(3-4):139-146.
- Darvas, J. M., J. L. Foguet, B. Stein, and J. L. González. 1996. New avocado diseases in Argentina. Revista
 Industrial y Agrícola de Tucumán 73(1/2):85-90.
- Daszak, P., A. A. Cunningham, and A. D. Hyatt. 2000. Emerging infectious diseases of wildlife–Threats to
 biodiversity and human health. Science 287(5452):443-449.
- Daszak, P., A. A. Cunningham, and A. D. Hyatt. 2001. Anthropogenic environmental change and the
 emergence of infectious diseases in wildlife. Acta Tropica 78:103-116.
- Davidge, C. 1980. Reproduction in the herpetofaunal community of a Banksia woodland near Perth, WA.
 Australian Journal of Zoology 28:435-443.
- Davidson, R. M. 2002. Control and eradication of animal diseases in New Zealand. New Zealand
 Veterinary Journal 50(3 Suppl.):6-12.
- De, A. B. 1994. *Daedaleopsis flavida*-a serious wood-rotting fungus in the tropical forests of India.
 Annals of Forestry 2(2):180-185.
- De Alwis, M. C. L. 1999. Haemorrhagic septicaemia. Australian Centre for International Agricultural
 Research. ACIAR Monograph. No. 57.
- De Barro, P. J., S. H. Hidayat, D. Frohlich, S. Subandiyah, and S. Ueda. 2008. A virus and its vector, pepper
 yellow leaf curl virus and *Bemisia tabaci*, two new invaders of Indonesia. Biological Invasions
 10(4):411-433.
- De La Torre, A. R., D. Téliz-Ortiz, V. Pallás, and J. A. Sánchez-Navarro. 2009. First report of avocado
 sunblotch viroid in avocado from Michoacán, México. Plant Disease 93(2):202.

- de Rooij, N. 1915. The reptiles of the Indo-Australian Archipelago. E. J. Brill, Leyden, Netherlands. 334
 pp.
- De Waal, D. T., and J. van Heerden. 2004. Equine piroplasmosis. in J. A. W. Coetzer and R. C. Tustin,
 editors. Vol. 1. Oxford University Press. Cape Town, South Africa.
- De Waele, D., and A. Elsen. 2008. Challenges in tropical plant nematology. Annual Review of
 Phytopathology 45:457-485.
- Dean, C. G. 1979. Red ring disease of *Cocos nucifera* L. caused by *Rhadinaphelenchus cocophilus* (Cobb,
 1919) Goodey, 1960. An annotated bibliography and review. Commonwealth Agricultural Bureaux,
 Farnham Royal, Bucks, England.
- 10 DeCA. 2009. DeCA List of Local Vendor Items for Guam for 2009. Defense Commissary Agency.
- DEFRA. 2002. Origin of the UK foot and mouth disease epidemic in 2001. United Kingdom, Department
 for Environment, Food and Rural Affairs. June. 36 pp.
- 13 DeGuzman, A. O. 2009. Marianas Variety News. Saipan airport's rescue and fire fighting facility to get
- more federal funds Retrieved July 27, 2010 from http://www.mvariety.com/2009092420395/local news/saipan-airports-rescue-and-fire-fighting-facility-to-get-more-federal-funds.php
- Dehnen-Schmutz, K., J. Touza, C. Perrings, and M. Williamson. 2007. A century of the ornamental plant
 trade and its impact on invasion success. Diversity and Distributions 13(5):527-534.
- Dela Cruz, I. 2009. Personal communication by Dr. Ignacio Dela Cruz, Manny Pangelinan, and Mary Ann
 Tergazo, Department of Lands and Natural Resources Secretary, Saipan, CNMI. November 12, 2009.
- 20 Delgado, N. 2009. Military questions Customs' authority. WorldNow/KUAM. November 17, 2009.
- Delivering Alien Invasive Species Inventories for Europe. 2009. Handbook of alien species in Europe.
 Springer.
- Demma, L. J., J. H. McQuiston, W. L. Nicholson, S. M. Murphy, P. Marumoto, J. M. Sengebau-Kingzio, S.
 Kuartei, A. M. Durand, and D. L. Swerdlow. 2006. Scrub typhus, Republic of Palau. Emerging
 Infectious Diseases 12(2):290-295.
- 26 Denmark, H. A., and L. S. Osborne. 1985. Chaetanaphothrips signipennis (Bagnall) in Florida
- (Thysanoptera: Thripidae). Florida Department of Agriculture & Consumer Services, Division of Plant
 Industry Entomology Circular. 274.
- Denny, E. A., and C. R. Dickman. 2010. Review of cat ecology and management strategies in Australia.
 Invasive Animals Cooperative Research Centre.

- Deposa, M. 2010. Saipan Tribune. Only eight airlines using CNMI airport runways. Retrieved July 27,
 2010 from http://www.saipantribune.com/newsstory.aspx?newsID=97672
- Derraik, J. G. 2004. Exotic mosquitoes in New Zealand: a review of species intercepted, their pathways
 and ports of entry. Australian and New Zealand Journal of Public Health 28(5):433-444.
- Derraik, J. G., and C. H. Calisher. 2004. Is New Zealand prepared to deal with arboviral diseases?
 Australian and New Zealand Journal of Public Health 28(1):27-31.
- Derraik, J. G. B., and S. Phillips. 2010. Online trade poses a threat to biosecurity in New Zealand.
 Biological Invasions 12(6):1477–1480.
- 9 Desjeux, P. 2004. Leishmaniasis: Current situation and new perspectives. Comparative Immunology,
 10 Microbiology and Infectious Diseases 27(5):305-318.

Despommier, D., and S. X. Chen. 2007. Columbia University and Thomson ISI. Trichinella. Retrieved July
 16, 2010 from http://www.trichinella.org/index.htm

- 13 DHS CBP and USDA-APHIS SITC. 2008. Packaged poultry operation. Department of Homeland Security,
- 14 Customs and Border Protection and United States Department of Agriculture, Animal and Plant
- 15 Health Inspection Service, Smuggling Interdiction and Trade Compliance. Packaged Poultry Operation
- 16 at the international mail facility in Secaucus, New Jersey, 2007 and 2008.
- Dickerson, M. 1969. The frog book: North American toads and frogs, with a study of the habits and life
 histories of those of the northeastern states. Dover Publications, New York City, New York. 253 pp.
- 19 Diesmos, A., A. Alcala, R. Brown, L. Afuang, C. Dolino, G. Gee, K. Hampson, M. L. Diesmos, A. Mallari, P.
- 20 Ong, L. Paguntalan, M. Pedregosa, D. Ubaldo, and B. Gutierrez. 2004a. International Union for
- 21 Conservation of Nature. *Kaloula picta*. Retrieved June 22, 2010 from
- 22 http://www.iucnredlist.org/apps/redlist/details/57854/0
- 23 Diesmos, A., A. Alcala, R. Brown, L. Afuang, G. Gee, J. Sukumaran, N. Yaakob, L. T. Ming, Y. Chuaynkern,
- 24 K. Thirakhupt, I. Das, D. Iskandar, Mumpuni, R. Inger, R. Stuebing, P. Yambun, and Makl. 2004b.
- 25 International Union for Conservation of Nature. *Polypedates leucomystax*. Retrieved June 23, 2010
- 26 from http://www.iucnredlist.org/apps/redlist/details/58953/0
- Diesmos, A. C., R. M. Brown, and A. C. Alcala. 2002. New species of narrow-mouthed frog (Amphibia:
 Anura: Microhylidae; genus *Kaloula*) from the mountains of southern Luzon and Polillo Islands,
 Philippines. Copeia 2002(4):1037-1051.
- 30 Ding, B. L. 1988. Epidemiological survey of the focus of human angiostrongyliasis as first case in
- 31 mainland China. Chinese Journal of Epidemiology 9(5):261-264.

- DiTomaso, J. M. 2000. Invasive weeds in rangelands: Species, impacts, and management. Weed Science
 48(2):255-265.
- Division of Plant Industry. 2008. Plant registration and certification. Florida Department of Agriculture
 and Consumer Services.
- 5 DNRL. 2003. Animal genetic resources report. Commonwealth of the Northern Mariana Islands, Saipan,
 6 Department of Natural Resources and Land, Division of Agriculture, Animal Health and Industry.
- Dobbs, T. T., and C. F. Brodel. 2004. Cargo aircraft as a pathway for the entry of nonindigenous pests
 into South Florida. Florida Entomologist 87(1):65-78.
- Dobson, A., and J. Foufopoulos. 2001. Emerging infectious pathogens of wildlife. Philosophical
 Transactions of the Royal Society B: Biological Sciences 356(1411):1001-1012.
- 11 DoD. Date ?. Personal property counseling checklist. Department of Defense.
- DoD. 1992. Quarantine regulations of the Armed Forces. Department of Defense. Departments of the
 Army, the Air Force, and the Navy. AR 40–12/SECNAVINST 6210.2A/AFR 161–4.
- DoD. 2001. Department of Defense customs and border clearance policies and procedures. in Defense
 transportation regulation. Department of Defense.
- DoD. 2002. Department of Defense Postal Manual. Deputy Under Secretary of Defense (Logistics and
 Material Readiness). DoD 4525.6-M. August 15.
- 18 DoD. 2008a. Cargo movement. Department of Defense. DTR 4500.9-R. June. 86 pp.
- DoD. 2008b. Household goods and unaccompanied baggage. Pages 402/401-402/424 in Defense
 transportation regulation. Department of Defense.
- DoD. 2008c. Report to the Congress: Control of the brown treesnake (BTS). United States Department of
 Defense, The Office of the Secretary of Defense. 12 pp.
- DoD. 2009a. Agricultural cleaning and inspection requirements. Department of Defense, Customs and
 Border Clearance Policies and Procedures, Defense Transportation Regulation. May. 4 pp.
- DoD. 2009b. Department of Defense. Defense Transportation Regulations (DTR). Retrieved December 8,
 2009 from http://www.transcom.mil/j5/pt/dtr_part_v.cfm
- DoD. 2009c. DoD pre-clearance program customs and agriculture inspections. Department of Defense,
 Customs and Border Clearance Policies and Procedures, Defense Transportation Regulation. May. 10
 pp.

- DoD. 2009d. Military customs inspectors excepted (MCI-E). Department of Defense, Customs and Border
 Clearance Policies and Procedures, Defense Transportation Regulation. May. 4 pp.
- BoD. 2009e. Shipping your POV. Department of Defense. Defense Transportation Regulation–Part IV
 Personal Property Attachment K3 IV-K3-1. September 18.
- DoD. 2009f. Transportation of POVs. Pages 408/401-408/418 in Defense transportation regulation.
 Department of Defense.
- 7 DoD. 2010a. General provisions. Pages 401/401-401/452 in Defense transportation regulation.
 8 Department of Defense.
- 9 DoD. 2010b. "It's your move." Part I Armed Forces Members Institution: Department of Defense.
- 10 Defense Transportation Regulation–Part IV Personal Property Attachment K1. IV-K1-1. February 23.

11 DoD. 2010c. "It's your move." Part II Department of Defense (DOD) Civilian Employees. Department of

12 Defense. Defense Transportation Regulation–Part IV Personal Property Attachment K2. IV-K2-1.

- 13 February 23.
- DoD. 2010d. Personal property consignment instruction guide. Department of Defense and Surface
 Deployment and Distribution Command. General instruction Guam (GQ). June 10. 6 pp.
- 16 DoD. 2010e. Tender of service personal property household goods (HHG) and unaccompanied baggage

17 (UB). Pages B/1-B/26 in Defense transportation regulation. Department of Defense.

- 18 DoD. 2010f. United States border clearance packout advisory. Department of Defense.
- 19 DoD CBCPP. 2009a. Department of Defense (DOD) Customs and Border Clearance Program. Pages
- 20 501/501-501/510 in Defense transportation regulation. Department of Defense, Customs and
- 21 Border Clearance Policies and Procedures.
- 22 DoD CBCPP. 2009b. General guidance for foreign customs and border clearance. Pages 509/501-509/504
- 23 in Defense transportation regulation. Department of Defense, Customs and Border Clearance
- 24 Policies and Procedures.
- 25 DoD CBCPP. 2009c. U.S. entry requirements. Pages 502/501-502/544 in Defense transportation
- 26 regulation. Department of Defense, Customs and Border Clearance Policies and Procedures.
- 27 DOI OIA. 2007. Department of the Interior, Office of Insular Affairs. Definitions of insular area political
- 28 organizations. Retrieved January, 2010 from
- 29 http://www.doi.gov/oia/Islandpages/political_types.htm
- 30 DOI OIA. 2009a. Department of the Interior, Office of Insular Affairs. Area summary for the Marshall
- 31 Islands. Retrieved January, 2010 from http://www.doi.gov/oia/Islandpages/rmipage.htm

- DOI OIA. 2009b. Department of the Interior, Office of Insular Affairs. Area summary for the Northern
 Mariana Islands. Retrieved January, 2010 from http://www.doi.gov/oia/Islandpages/cnmipage.htm
- DOI OIA. 2009c. Department of the Interior, Office of Insular Affairs. Insular area summary for Palau.
 Retrieved January, 2010 from http://www.doi.gov/oia/Islandpages/palaupage.htm
- 5 DOI OIA. 2009d. Department of the Interior, Office of Insular Affairs. Insular area summary for the
- 6 Federated States of Micronesia. Retrieved January, 2010 from
- 7 http://www.doi.gov/oia/Islandpages/fsmpage.htm
- Bonlan, C. J., B. R. Tershy, and D. A. Croll. 2002. Islands and introduced herbivores: Conservation action
 as ecosystem experimentation. Journal of Applied Ecology 39(2):235-246.
- 10 Donlan, C. J., and C. Wilcox. 2007. Complexities of costing eradications. Animal Conservation 10:154.
- 11 Doody, J. S., B. Green, R. Sims, and D. Rhind. 2006a. Initial impacts of invasive cane toads (*Bufo marinus*)
- 12 on predatory lizards and crocodiles. Pages 33–41 in K. L. Molloy and W. R. Henderson, editors.
- 13 Science of cane toad invasion and control, Proceedings of the Invasive Animals CRC/CSIRO/Qld
- NRM&W Cane Toad Workshop. Invasive Animals Cooperative Research Centre, Canberra, Brisbane,
 Australia.
- Doody, J. S., B. Green, R. Sims, D. Rhind, P. West, and D. Steer. 2006b. Indirect impacts of invasive cane
 toads (*Bufo marinus*) on nest predation in pig-nosed turtles (*Carettochelys insculpta*). Wildlife
 Research 33:349-354.
- 19 DOT. 2005. United States Department of Transportation. Aviation Consumer Protection and
- 20 Enforcement. Retrieved July 20, 2010 from http://airconsumer.dot.gov/publications/animals.htm
- Dowding, J. E., and E. C. Murphy. 2001. The impact of predation by introduced mammals on endemic
 shorebirds in New Zealand: A conservation perspective. Biological Conservation 99:47-64.
- 23 DPI. 2003. Invasive mollusk survey of Miami-Dade and Broward Counties, Florida June 2003. Division of
- Plant Industry, Florida Department of Agriculture and Consumer Services. Florida Cooperative
 Agricultural Pest Survey Program. June.
- Dragon, D. C., and R. P. Rennie. 1995. The ecology of anthrax spores: tough but not invincible. Canadian
 Veterinary Journal 36(5):295-301.
- Drew, R. A. I., and D. L. Hancock. 1994. The *Bactrocera dorsalis* complex of fruit flies (Diptera:
 Tephritidae: Dacinae) in Asia. Bulletin of Entomological Research Supplement 2:1-68.
- 30 Drew, R. A. I., M. C. Romig, and C. Dorji. 2007. Records of dacine fruit flies and new species of *Dacus*
- 31 (Diptera: Tephritidae) in Bhutan. Raffles Bulletin of Zoology 55(1):1-21.

- Drew, R. A. I., K. Tsuruta, and I. M. White. 2005. A new species of pest fruit fly (Diptera: Tephritidae:
 Dacinae) from Sri Lanka and Africa. African Entomology 13(1):149-154.
- 3 Dryden, G. L. 1965. The food and feeding habits of *Varanus indicus* on Guam. Micronesica:73-76.
- 4 DSCC. 2008. Defense Supply Center Columbus. Wood packing material notice. Attention suppliers:
- 5 Please read! Retrieved May 18, 2010 from
- 6 http://www.dscc.dla.mil/Offices/Packaging/palletization_WPMnotice.html
- 7 Duffy, M. R., T. H. Chen, W. T. Hancock, A. M. Powers, J. L. Kool, R. S. Lanciotti, M. Pretrick, M. Marfel, S.
- 8 Holzbauer, C. Dubray, L. Guillaumot, A. Griggs, M. Bel, A. J. Lambert, J. Laven, O. Kosoy, A. Panella, B.
- 9 J. Biggerstaff, M. Fischer, and E. B. Hayes. 2009. Zika virus outbreak on Yap Island, Federated States
- 10 of Micronesia. New England Journal of Medicine 360(24):2536-2543.
- Duguies, M., S. Nusbaum, and P. Saville. 2000. Animal health survey for Guam 1999. Agricultural
 Development in the American Pacific. December.
- 13 Duignan, P., M. Sabirovic, K. McCarthy, S. O'Reilly, E. Sherlock, M. Eireann, I. Aznar, S. Gaynor, B.
- McAteer, and D. Sammin. 2007. Risk analysis: Introduction of bluetongue virus-infected *Culicoides* sp.
 into Ireland from the UK in November 2007 (1 November 2007). 8 pp.
- Duncan, K., and R. Holdaway. 1989. Footprint pressures and locomotion of moas and ungulates and
 their effects on the New Zealand indigenous biota through trampling. New Zealand Journal of
 Ecology 12 (supplement):97-101.
- Duncan, R. P. 1997. The role of competition and introduction effort in the success of passiform birds
 introduced to New Zealand. American Naturalist 149:903–915.
- Duncan, R. P., M. Bomford, D. M. Forsyth, and L. Conibear. 2001. Correlates of introduction success and
 geographical range size in introduced Australian birds. Journal of Animal Ecology 70:621–632.
- Duplantier, J. M., J. B. Duchemin, S. Chanteau, and E. Carniel. 2005. From the recent lessons of the
 Malagasy foci towards a global understanding of the factors involved in plague reemergence.
 Veterinary Research 36(3):437-453.
- Duyck, P. F., P. David, S. Pavoine, and S. Quilici. 2008. Can host-range allow niche differentiation of
 invasive polyphagous fruit flies (Diptera: Tephritidae) in La Réunion? Ecological Entomology
 33(4):439-452.
- Earth.org. 2009. Creative Commons Attribution–Share Alike. Horse riding, Guam. Retrieved June 14,
 2010 from http://www.earth.org/travel-guide/Guam/horse-riding
- Easteal, S. 1981. The history of introduction of *Bufo marinus* (Amphibia: Anura); a natural experiment in
 evolution. Biological Journal of the Linnean Society 16:93-113.

- 1 Easterbrook, J. D., J. B. Kaplan, N. B. Vanasco, W. K. Reeves, R. H. Purcell, M. Y. Kosoy, G. E. Glass, J.
- 2 Watson, and S. L. Klein. 2007. A survey of zoonotic pathogens carried by Norway rats in Baltimore,
- 3 Maryland, USA. Epidemiology and Infection 135(7):1192-1199.
- Eastwood, R., S. L. Boyce, and B. D. Farrell. 2006. The provenance of Old World swallowtail butterflies,
 Papilio demoleus (Lepidoptera: Papilionidae), recently discovered in the New World. Annals of the
 Entomological Society of America 99(1):164-168.
- 7 eBay. 2009. eBay Inc. Rules and policies: Weeds and seeds. Retrieved December 8, 2009 from
 8 http://pages.ebay.com/help/policies/weedsandseeds.html
- 9 eBay. 2010. Phytosanitary certificate document for import plants.
- 10 Ebbert, S. E., and G. V. Byrd. 2002. Eradications of invasive species to restore natural biological diversity
- 11 on Alaska Maritime National Wildlife Refuge. Pages 102–109 in C. R. Veitch and M. N. Clout, editors.
- 12 Turning the tide: The eradication of invasive species. IUCN SSC Invasive Species Specialist Group,
- 13 Gland, Switzerland and Cambridge, United Kingdom.
- Ebenhard, T. 1988. Introduced birds and mammals and their ecological effects. Swedish Wildlife
 Research Viltrevy 13:1-107.
- Eckert, J., and P. Deplazes. 1999. *Alveolar echinococcosis* in humans: the current situation in Central
 Europe and the need for countermeasures. Parasitology Today 15(8):315-319.
- Eden-Green, S. J. 1994. Banana blood disease. International Network for the Improvement of Banana
 and Plantain. Montpellier, France. INIBAP *Musa* Disease Fact Sheet. 3.
- EFSA. 2010. Scientific opinion on African swine fever. European Food Safety Authority, Animal Health
 and Welfare. 149 pp.
- Eggert, C., and A. Fouquet. 2006. A preliminary biotelemetric study of a feral invasive *Xenopus laevis* population in France. Alytes 23:144–149.
- Eguchi, K., and H. E. Amano. 2004. Invasive birds in Japan. Global Environmental Research 8:29-39.
- Eiswerth, M. E., and W. S. Johnson. 2002. Managing nonindigenous invasive species: Insights from
 dynamic analysis. Environmental and Resource Economics 23(3):319-342.
- 27 El-Sherif, S. I., E. A. Elwan, and M. I. E. Abd-El-Razik. 1998. Insect pests of date palm trees in northern
- Sinai, Egypt. Pages 255-262 in Proceedings of the First International Conference on Date Palms.
 United Arab Emirates University Publishing.

1 2	Ellis, B. A., R. L. Regnery, L. Beati, F. Bacellar, M. Rood, G. G. Glass, E. Marston, T. G. Ksiazek, D. Jones, and J. E. Childs. 1999. Rats of the genus <i>Rattus</i> are reservoir hosts for pathogenic <i>Bartonella</i> species:
3	An old world origin for a new world disease? Journal of Infectious Diseases 180(1):220-224.
4 5 6	Elphinstone, J. G. 2005. The current bacterial wilt situation: a global overview. Pages 9-28 in C. Allen, P. Prior, and A. C. Hayward, editors. Bacterial Wilt Disease and the <i>Ralstonia solanacearum</i> Species
6	Complex. American Phytopathological Society. St. Paul, Minnesota.
7 8	Endo, S. 1998. Rearing manual for the Nokigiri stag beetle. Retrieved May 4, 2010 from http://www.asahi-net.or.jp/~MR8K-SGN/BAKA-9807/enoko.html
9 10	Enge, K. M., and K. L. Krysko. 2004. A new exotic species in Florida, the bloodsucker lizard, <i>Calotes versicolor</i> (Daudin 1802) (Sauria: Agamidae). Florida Scientist 67:226-230.
11 12	Enge, K. M., K. L. Krysko, K. R. Hankins, T. S. Campbell, and F. W. King. 2004. Status of the Nile monitor (<i>Varanus niloticus</i>) in Southwestern Florida. Southeastern Naturalist 3:571-582.
13 14 15	Engeman, R. M., J. E. Laborde, B. U. Constantin, S. A. Shwiff, P. Hall, A. Duffiney, and F. Luciano. 2010. The economic impacts to commercial farms from invasive monkeys in Puerto Rico. Crop Protection 29:401-405.
16 17	Engeman, R. M., and M. A. Linnell. 1998. Trapping strategies for deterring the spread of brown treesnakes from Guam. Pacific Conservation Biology 4:348-353.
18 19 20	Engeman, R. M., M. A. Linnell, P. A. Pochop, and J. Gamboa. 1998a. Substantial reductions of brown treesnake (<i>Boiga irregularis</i>) populations in blocks of land on Guam through operational trapping. International Biodeterioration and Biodegradation 42(2-3):167-171.
21 22 23	Engeman, R. M., D. V. Rodriquez, M. A. Linnell, and M. E. Pitzler. 1998b. A review of the case histories of the brown treesnakes (<i>Boiga irregularis</i>) located by detector dogs on Guam. International Biodeterioration & Biodegradation 42:161-165.
24 25	Engeman, R. M., S. Sayama, and M. A. Linnell. 1998c. Operational utility of perimeter trapping for removing brown treesnakes (<i>Boiga irregularis</i>) from a defined area. Snake 28:19-22.
26 27 28	Engeman, R. M., D. S. Vice, D. York, and K. S. Gruver. 2002. Sustained evaluation of the effectiveness of detector dogs for locating brown treesnakes in cargo outbound from Guam. International Biodeterioration and Biodegradation 49(2-3):101-106.
29 30	Engilis Jr., A., and T. K. Pratt. 1993. Status and population trends of Hawai'i's native waterbirds, 1977– 1987. Wilson Bulletin 105:142-158.
31 32	English, T. L. 2000. The quiet Americans: A history of military working dogs. Lackland Air Force Base. San Antonio, Texas.

- Enigk, K. 1943. Die Überträger der Pferdepiroplasmose, ihre Verbreitung und Biologie. Arch. Wiss. Prakt.
 Tierheilkd. 78:209-240.
- Enigk, K. 1944. Die Überträger der Pferdepiroplasmose in Europa. Zeitschrift für Veterinärkunde 56:6572.
- 5 Enst, C. H., R. G. M. Altenburg, and R. W. Barbour. World Biodiversity Database. *Pelodiscus sinensis*.
- 6 Retrieved October 18, 2010 from http://nlbif.eti.uva.nl/bis/turtles.php?menuentry=soorten&id=201
- Enst, C. H., R. G. M. Altenburg, and R. W. Barbour. World Biodiversity Database. *Trachemys scripto*.
 Retrieved October 18, 2010 from
- 9 http://nlbif.eti.uva.nl/bis/turtles.php?selected=beschrijving&menuentry=soorten&id=321
- 10 EPPO. 2005a. Data sheets on quarantine pests: *Rhynchophorus palmarum*. EPPO Bulletin 35:468–471.
- 11 EPPO. 2005b. Data sheets on quarantine pests: *Tuta absolut*a (Meyrick). EPPO Bulletin 35(3):434-435.
- 12 EPPO. 2006a. *Diabrotica virgifera*. European and Mediterranean Plant Protection Organization. Paris,
- 13 France. Distribution Maps of Quarantine Pests for Europe.
- EPPO. 2006b. Pepino mosaic potexvirus. European and Mediterranean Plant Protection Organization.
 Paris, France. Distribution Maps of Quarantine Pests for Europe.
- 16 EPPO. 2008. European and Mediterranean Plant Protection Organization. *Psacothea hilar*is (Coleptera:
- 17 Cerambycidae): Yellow spotted longhorn beetle. Retrieved June 15, 2010 from
- 18 http://www.eppo.org/QUARANTINE/Alert_List/insects/psacothea_hilaris.htm
- Epstein, J. H., H. E. Field, S. Luby, J. R. C. Pulliam, and P. Daszak. 2006. Nipah virus: Impact, origins, and
 causes of emergence. Current Infectious Disease Reports 8(1):59-65.
- Erdelen, W. 1984. The genus *Calotes* (Sauria, Afamidae) in Sri Lanka: Distribution patterns. Journal of
 Biogeography 11(6):515-525.
- 23 Ergönül, Ö. 2006. Crimean-Congo haemorrhagic fever. Lancet Infectious Diseases 6(4):203-214.
- 24 Ergönül, Ö., editor. 2007. Crimean-Congo hemorrhagic fever: A global perspective. Springer.
- Ericksen, E. A. 2010. Personal communication between Erling Ericksen, Guam postmaster, and Lisa Kohl
 regarding mail flow, parcel volumes, and postal inspection on Guam. March 25, 2010.
- Ernst, C. H., and R. W. Barbour. 1989. Snakes of eastern North America. George Mason University Press,
 Fairfax, Virginia.
- Esselstyn, J. A., A. Amar, and D. Janeke. 2006. Impact of post-typhoon hunting on Mariana fruit bats
 (*Pteropus mariannus*). Pacific Science 60(4):531-539.

- Esselstyn, J. A., G. J. Wiles, and A. Amar. 2004. Habitat use of the Pacific sheath-tailed bat (*Emballonura semicaudata*) on Aguiguan, Mariana Islands. Acta Chiropterologica 6(2):303-308.
- Estrada-Peña, A. 2008. Climate, niche, ticks, and models: What they are and how we should interpret
 them. Parasitology Research 103(Suppl. 1).
- 5 Estrada-Peña, A., A. A. Guglielmone, A. Bouttour, J. Camicas, I. Horak, A. Latif, R. Pegram, P. Preston, A.
- 6 R. Walker, D. Barros-Battesti, M. B. Labruna, J. M. Venzal, and A. Nijhof. 2004. Integrated Consortium
- 7 on Ticks and Tick-borne Disease. Virtual tick museum. Retrieved August 4, 2009 from
- 8 http://www.icttd.nl/index.php?id=11
- Evans, B. R., C. R. Joyce, and J. E. Porter. 1963. Mosquitoes and other arthropods found in baggage
 compartments of international aircraft. Mosquito News 23(1):9-13.
- Evans, M. A. 1989. Ecology and removal of introduced rhesus monkeys: Desecheo Island National
 Wildlife Refuge, Puerto Rico. Puerto Rico Health Sciences Journal 8:139-156.
- Evans, R. I., J. R. Herbold, B. S. Bradshaw, and G. E. Moore. 2007. Causes for discharge of military
 working dogs from service: 268 cases (2000-2004). Journal of the American Veterinary Medical
 Association 231(8):1215-1220.
- Everard, C. O., and J. D. Everard. 1988. Mongoose rabies. Reviews of Infectious Diseases 10(Supplement
 4):610-614.
- Eyres, N., N. Hammond, and A. Mackie. 2005. Moko disease: *Ralstonia solanacearum* (Race 2, Biovar 1).
 Western Australia Department of Agriculture and Food Factsheet. 175.
- Fakhro, A., U. Paschek, S. von Bargen, C. Büttner, and D. Schwarz. 2005. Distribution and spread of
 pepino mosaic virus (PepMV) in tomatoes cultivated in a re-circulating hydroponic system. Pages
 223-224 in D. V. Alford and G. F. Backhaus, editors. Plant Protection and Plant Health in Europe:
 Introduction and Spread of Invasive Species. Vol. No. 81. British Crop Production Council. Alton,
 United Kingdom.
- Falcon, M. D. 2004. Exotic Newcastle disease. Seminars in Avian and Exotic Pet Medicine 13(2):79-85.
- 26 FAN. 2006. Frogs Australia Network. Australian frogs. Retrieved June 23, 2010 from
- 27 http://www.frogsaustralia.net.au/frogs/
- FAO. 2001. Guidelines for phytosanitary certificates. United Nations, Food and Agriculture Organization,
 Secretariat of the International Plant Protection Convention. No. 12. May. 22 pp.
- 30 FAO. 2006a. Export certification system (1997). United Nations, Food and Agriculture Organization,
- 31 Secretariat of the International Plant Protection Convention. ISPM. No. 7. 8 pp.

- 1 FAO. 2006b. Food and Agriculture Organization of the United Nations Agriculture and Consumer
- 2 Protection Department. Global pest control. Retrieved February 10, 2010 from
- 3 http://www.fao.org/ag/magazine/0604sp1.htm
- FAO. 2006c. Guidelines for inspection (2005). United Nations, Food and Agriculture Organization,
 Secretariat of the International Plant Protection Convention. ISPM. No. 23.
- FAO. 2006d. Guidelines for the determination and recognition of equivalence of phytosanitary measures
 (2005). United Nations, Food and Agriculture Organization, Secretariat of the International Plant
- 8 Protection Convention. ISPM. No. 24. 11 pp.
- FAO. 2006e. International standards for phytosanitary measures. Guidelines for regulating wood
 packaging material in international trade (2002) with modifications to annex I. United Nations, Food
 and Agriculture Organization. ISPM No. 15.
- 12 FAO. 2006f. Phytosanitary principles for the protection of plants and the application of phytosanitary
- 13 measures in international trade (2006). United Nations, Food and Agriculture Organization,
- 14 Secretariat of the International Plant Protection Convention. ISPM. No. 1. 10 pp.
- FAO. 2006g. Plant protection profile: People's Republic of China. United Nations, Food and Agriculture
 Organization. December.
- FAO. 2006h. Plant protection profile: Philippines. United Nations, Food and Agriculture Organization.
 186-203 pp.
- FAO. 2006i. Plant protection profile: Republic of Korea. United Nations, Food and AgricultureOrganization. December.
- FAO. 2006j. Plant protection profile: Thailand. United Nations, Food and Agriculture Organization. 220 238 pp.
- FAO. 2007a. Country plant protection profile: Japan. United Nations, Food and Agriculture Organization.
 July 28. 21 pp.
- FAO. 2007b. Porcine reproductive and respiratory syndrome (PRRS). Food and Agriculture Organization
 of the United Nations, Emergency Prevention System. 5 pp.
- 27 FAO. 2008. Methodologies for sampling of consignments. United Nations, Food and Agriculture
- 28 Organization, Secretariat of the International Plant Protection Convention. ISPM. No. 31. 19 pp.
- FAO. 2009. Country plant protection profile: New Zealand. United Nations, Food and Agriculture
 Organization. February. 20 pp.
- 31 FAO. 2010a. FAO Plant protection profiles. United Nations, Food and Agriculture Organization.

- FAO. 2010b. Glossary of phytosanitary terms. United Nations, Food and Agriculture Organization,
 Secretariat of the International Plant Protection Convention. ISPM. No. 5. 27 pp.
- FAO, and P. King. 2010. National aquaculture legislation overview: United States of America. United
 Nations, Food and Agriculture Organization, Fisheries and Aquaculture Department.
- FAO, and A. Skonhoft. 2010a. National aquaculture legislation overview: Indonesia. United Nations,
 Food and Agriculture Organization, Fisheries and Aquaculture Department.
- FAO, and A. Skonhoft. 2010b. National aquaculture legislation overview: Malaysia. United Nations, Food
 and Agriculture Organization, Fisheries and Aquaculture Department.
- FAO, and M. Spreij. 2010a. National aquaculture legislation overview: China. United Nations, Food and
 Agriculture Organization, Fisheries and Aquaculture Department.
- FAO, and M. Spreij. 2010b. National aquaculture legislation overview: Philippines. United Nations, Food
 and Agriculture Organization, Fisheries and Aquaculture Department.
- Farr, D. F., and A. Y. Rossman. 2010. United States Department of Agriculture, Agricultural Research
 Service. Fungal databases, Systematic Mycology and Microbiology Laboratory. Retrieved March 15,
 2010 from http://nt.ars-grin.gov/fungaldatabases/
- Fassotte, C. 2005. First report of *Heterobostrychus hamatipennis* in Belgium. EPPO Reporting Service
 2005(7):4.
- 18 Fasulo, T. R. 2010. Yellowmargined leaf beetle, *Microtheca ochroloma* Stål (Insecta: Coleoptera:
- 19 Chrysomelidae). University of Florida, Institute of Food and Agricultural Sciences. EENY348. 5 pp.
- 20 FDA. 1999a. United States Department of Health and Human Services, Food and Drug Administration.
- 21 Title 42 part G section 264: Regulations to control communicable diseases. Retrieved September 9,
- 22 2010 from http://www.fda.gov/RegulatoryInformation/Legislation/ucm149429.htm
- 23 FDA. 1999b. United States Department of Health and Human Services, Food and Drug Administration.
- 24 Title 42 part G section 269: Bills of health. Retrieved September 9, 2010 from
- 25 http://www.fda.gov/RegulatoryInformation/Legislation/ucm149436.htm
- FDACS. Date ?. Inspection of nursery stock or articles. Florida Department of Agriculture and Consumer
 Services, Division of Plant Industry. 5B-1.005.
- 28 FDACS. 2004. Florida Department of Agriculture and Consumer Services. Plant inspection, licensing
- 29 permits registrations. Retrieved June 12, 2010 from
- 30 http://www.doacs.state.fl.us/onestop/plt/plantinsp.html

- 1 Feare, C. J. 2010. The use of Starlicide[®] in preliminary trials to control invasive common myna
- Acridotheres tristis populations on St. Helena and Ascension islands, Atlantic Ocean. Conservation
 Evidence 7:52-61.
- Federated States of Micronesia. 2010a. Legal Information System of the Federated States of Micronesia.
 Code of the Federated States of Micronesia. Title 22, Chapter 4:Quarantines. Retrieved September
- 6 24, 2010 from http://www.fsmlaw.org/fsm/code/title22/T22_Ch04.htm#410
- 7 Federated States of Micronesia. 2010b. Legal Information System of the Federated States of Micronesia.
- 8 Code of the Federated States of Micronesia. Title 54, Chapter 2: Duties and customs. Retrieved
- 9 September 22, 2010 from http://www.fsmlaw.org/fsm/code/title54/T54_Ch02.htm#235
- FedEx. 2010. FedEx Corporation. Get rates and transit times. Retrieved March 19, 2010 from
 http://www.fedex.com/ratefinder/home?cc=US&language=en&locId=express
- Fellers, G. M., E. D. Green, and J. E. Longcore. 2001. Oral chytridiomycosis in the mountain yellow-legged
 frog (*Rana muscosa*). Copeia(4):945-953.
- 14 Fenton, M. B., and R. M. R. Barclay. 1980. *Myotis lucifugus*. Mammalian Species 142:1-8.

Ferguson, G. W., H. L. Snell, and A. J. Landwer. 1990. Proximate control of variation of clutch, egg, and
body size in a West-Texas population of *Uta stansburiana stejnegeri* (Sauria: Iguanidae).
Herpetologica 46(2):227-238.

- 18 Fernando, L. C. P., N. S. Aratchige, and T. S. G. Peiris. 2003. Distribution patterns of coconut mite, Aceria
- 19 guerreronis, and its predator Neoseiulus aff. paspalivorus in coconut palms. Experimental and
- 20 Applied Acarology 31(1/2):71-78.
- Ferreira, S.A., E.E. Trujillo, and D.O. Ogata. 1997. Bananna Bunchy Top Virus. Cooperative Extension
 Service, College of Tropical Agriculture and Human Resources, University of Hawai'i at Manoa. PD-12.
 4 pp.
- Ferrell, R. 2010. Personal communication by Richard Ferrell, Tinian Department of Lands and Natural
 Resources, officer in charge. January 28, 2010.
- Ferrier, P. 2009. The economics of agricultural and wildlife smuggling. United States Department of
 Agriculture, Economic Research Service. ERR No. 81. 35 pp.
- Fèvre, E. M., B. M. D. C. Bronsvoort, K. A. Hamilton, and S. Cleaveland. 2006. Animal movements and the
 spread of infectious diseases. Trends in Microbiology 14(3):125-131.
- 30 Fiedler, L. 2010. Personal communication by Lisa Fiedler, Joint Guam Program Office, regarding
- 31 relocation of military personnel. June 10, 2010.

- Field, H. E., J. S. Mackenzie, and P. Daszak. 2007. Henipaviruses: emerging paramyxoviruses associated
 with fruit bats. Current Topics in Microbiology and Immunology 315:133-159.
- Figueroa, J. P. 2008. Falsa arañita roja de la vid (*Brevipalpus chilensis*): un problema verdadero.
 Redagrícola 12.
- Filho, O. P., E. P. Teixeira, M. L. M. Bezerra, A. Dorval, and E. Berti Filho. 2006. First record of *Sinoxylon conigerum* Gerstäcker (Coleoptera: Bostrichidae) in Brazil. Neotropical Entomology 35(5):712-713.
- Fischer, M., A. Griggs, and J. E. Staples. 2009. Centers for Disease Control and Prevention. Japanese
 encephalitis. Retrieved from http://wwwnc.cdc.gov/travel/yellowbook/2010/chapter-2/japanese encephalitis.aspx
- Fisher, M. C., and T. W. J. Garner. 2007. The relationship between the emergence of *Batrachochytrium dendrobatidis*, the international trade in amphibians and introduced amphibian species. Fungal
 Biology Reviews 21:2-9.
- Fisher, R. N. 1997. Dispersal and evolution of the Pacific Basin gekkonid lizards *Gehyra oceanica* and
 Gehyra mutilata. Evolution 51(3):906-921.
- Fitzpatrick, B. M., J. R. Johnson, D. K. Kump, J. J. Smith, S. R. Voss, and H. B. Shaffer. 2010. Rapid spread
 of invasive genes into a threatened native species. Proceedings of the National Academy of Sciences
 107(8):3606-3610.
- 18 Fitzwater, W. D. 1994. House sparrows. Cooperative Extension Division, Institute of Agriculture and
- 19 Natural Resources, University of Nebraska–Lincoln; United States Department of Agriculture, Animal
- 20 and Plant Health Inspection Service, Animal Damage Control; and Great Plains Agricultural Council,
- 21 Wildlife Committee.
- FLDEP. 2009. Water hyacinth management-a good example of maintenance control in Florida. Florida
 Department of Environmental Protection. 1-3 pp.
- 24 Flemming, J. 2008. Comparison of relocatable commercial vehicle washing systems. United States
- 25 Department of Agriculture, Forest Service, San Dimas Technology and Development Center.
- 26 Technical Report. September. 31 pp.
- FLFWCC. 2010a. Florida Fish and Wildlife Conservation Commission. Cuban green anole–*Anolis porcatus.* Retrieved June 24, 2010 from http://myfwc.com/wildlifehabitats/Nonnative_CubanGreenAnole.htm
- 29 FLFWCC. 2010b. Florida Fish and Wildlife Conservation Commission. Puerto Rican crested anole-Anolis
- 30 *cristatellus cristatellus*. Retrieved June 22, 2010 from
- 31 http://myfwc.com/wildlifehabitats/Nonnative_PuertoRicanCrestedAnole.htm

1 2 3 4	FlightStats. 2010. Conducive Technology Corporation. SPN airport arrivals. Retrieved August 24, 2010 from http://www.flightstats.com/go/FlightStatus/flightStatusByAirport.do?airportCode=SPN&airportQuer yType=1
5 6 7	FLMNH. 2010. University of Florida, Florida Museum of Natural History. Brahminy blindsnake, flower pot snake (non-native). Retrieved June 22, 2010 from http://www.flmnh.ufl.edu/herpetology/fl- guide/ramphotyphlopsbraminus.htm
8 9	Flores, R., J. A. Daròs, and C. Hernández. 2000. <i>Avsunviroidae</i> family: viroids containing hammerhead ribozymes. Advances in Virus Research 55:271-323.
10 11 12	Florida Legislature. 2009. Online Sunshine. Plant industry. Retrieved June 12, 2010 from http://www.leg.state.fl.us/Statutes/index.cfm?App_mode=Display_Statute&URL=Ch0581/ch0581.ht m
13 14 15	FMNH. 2010a. Universtiy of Florida, Florida Museum of Natural History. Red cornsnake, cornsnake, chicken snake, red ratsnake. Retrieved June 22, 2010 from http://www.flmnh.ufl.edu/herpetology/fl-guide/pantherophisguttatus.htm
16 17 18	FMNH. 2010b. Universtiy of Florida, Florida Museum of Natural History. Southern ring-necked snake. Retrieved June 22, 2010 from http://www.flmnh.ufl.edu/herpetology/fl- guide/Diadophisppunctatus.htm
19 20	Ford, N. B., and R. A. Seigel. 1989. Relationships among body size, clutch size, and egg size in three species of oviparous snakes. Herpetologica 45(1):75-83.
21 22 23	Forsyth, D. M., R. P. Duncan, M. Bomford, and G. Moore. 2004. Climatic suitability, life-history traits, introduction effort and the establishment and spread of introduced mammals in Australia. Conservation Biology 18:557-569.
24 25	Fosberg, F. R. 1960. The vegetation of Micronesia. Bulletin of the American Museum of Natural History 119(1):1-75.
26 27	Foster, R. E., and G. E. Brust. 1995. Effects of insecticides applied to control cucumber beetles (Coleoptera: Chrysomelidae) on watermelon yields. Crop Protection 14(8):619-624.
28 29 30	Fowler, A. C., J. M. Eadie, and A. Engilis Jr. 2009. Identification of endangered Hawai'ian ducks (<i>Anas wyvilliana</i>), introduced North American mallards (<i>Anas platyrhynchos</i>) and their hybrids using multilocus genotypes. Conservation Genetics 10:1747-1758.
31 32 33	Fowler, G., Y. Takeuchi, R. A. Sequeira, G. Lougee, W. Fussell, M. Simon, A. Sato, and X. Yan. 2008. Pathway-initiated pest risk assessment: Asian gypsy moth (Lepidoptera: Lymantriidae: <i>Lymantria dispar</i> (Linnaeus)) from Japan into the United States on maritime ships. United States Department of

- Agriculture, Animal and Plant Health Inspection Service, Plant Protection and Quarantine. May 6,
 2008. 94 pp.
- Foxcroft, L. C., D. M. Richardson, and J. R. U. Wilson. 2008. Ornamental plants as invasive aliens:
 problems and solutions in Kruger National Park, South Africa. Environmental Management 41(1):32 51.
- Fraedrich, S. W., T. C. Harrington, and R. J. Rabaglia. 2007. Laurel wilt: a new and devastating disease of
 redbay caused by a fungal symbiont of the exotic redbay ambrosia beetle. Newsletter of the
 Michigan Entomological Society 52(1/2):15-16.
- 9 Frampton, E. R. 2005. Pathways of entry and spread of exotic mosquitoes, with particular reference to
 10 southern saltmarsh mosquito, *Ochlerotatus camptorhynchus*. New Zealand Ministry of Health.
 11 Wellington, New Zealand. 29 pages.
- 12 Francis, C., G. Rosell-Ambal, B. Tabaranza, L. Heaney, S. Molur, and C. Srinivasulu. 2008. International
- Union for the Conservation of Nature. *Pipistrellus javanicus*. Retrieved October 16, 2010 from
 http://www.iucnredlist.org/apps/redlist/details/17344/0
- Frank, J. H., and D. Fish. 2008. Potential biodiversity loss in Florida bromeliad phytotelmata due to
 Metamasius callizona (Coleoptera: Dryophthoridae), an invasive species. Florida Entomologist
 91(1):1-8.
- Frank, J. H., and E. D. McCoy. 1995. Introduction to insect behavioral ecology: The good, the bad, and
 the beautiful: Non-indigenous species in Florida. Invasive adventive insects and other organisms in
 Florida. Florida Entomologist Online 78:1-15.
- Franke, J., and T. M. Telecky. 2001. Reptiles as pets: An examination of the trade in live reptiles in the
 United States. The Humane Society of the United States.
- Fraser, H. R., A. C. Miles, and L. Haysmith. 2009. Surveys for the Pacific sheath-tailed bat in American
 Samoa. University of Hawai'i, Pacific Cooperative Studies Unit April. 14 pp.
- Freeland, W. J. 1994. Parasites, pathogens and the impacts of introduced organisms on the balance of
 nature in Australia. Pages 171-180 in C. Moritz and J. Kikkawa, editors. Conservation biology in
- 27 Australia and Oceania. Surrey Beatty and Sons. Sydney, Australia.
- Friedhoff, K. T. 1988. Transmission of *Babesia*. Pages 23-52 in M. Ristic, editor. Babesiosis of domestic
 animals and man. CRC Press. Boca Raton, Florida.
- Friedman, A. L. L., O. Rittner, and V. I. Chikatunov. 2008. Five new invasive species of longhorn beetles
 (Coleoptera: Cerambycidae) in Israel. Phytoparasitica 36(3):242-246.

- Friend, M., and J. C. Franson. 1999. Field manual of wildlife diseases. United States Department of the
 Interior, United States Geological Survey, Washington, DC.
- Frison, E. A., and E. Feliu, editors. 1991. FAO/IBPGR Technical guidelines for the safe movement of
 cassava germplasm. Food and Agriculture Organization of the United Nations/International Board for
 Plant Genetic Resources. Rome, Italy.
- Fritts, T. H. 1993. The common wolf snake, *Lycodon aulicus capucinus*, a recent colonist of Christmas
 Island in the Indian Ocean. Wildlife Research 20(2):261-266.
- Fritts, T. H. 2002. Economic costs of electrical system instability and power outages caused by snakes on
 the island of Guam. International Biodeterioration and Biodegradation 49(2-3):93-100.
- 10 Fritts, T. H., and D. Leasman-Tanner. 2001. United States Department of the Interior, U.S. Geological
- 11 Survey. How the arrival of one invasive species damaged the ecology, commerce, electrical systems,
- 12 and human health on Guam: A comprehensive information source. Retrieved May 13, 2010 from
- 13 http://www.fort.usgs.gov/resources/education/bts/bts_home.asp
- Fritts, T. H., and M. J. McCoid. 1991. Predation by the brown treesnake (*Boiga irregularis*) on poultry and
 other domesticated animals on Guam. The Snake 23:75-80.
- Fritts, T. H., M. J. McCoid, and D. M. Gomez. 1999. Dispersal of snakes to extralimital islands: Incidents of
 the brown treesnake (*Boiga irregularis*) dispersing to islands in ships and aircraft. Page 209 in G. H.
- 18 Rodda, Y. Sawai, D. Chiszar, and H. Tanaka, editors. Problem snake management: The habu and the
- 19 brown treesnake. Cornell University Press. Ithaca, New York.
- 20 Fritts, T. H., M. J. McCoid, and R. L. Haddock. 1990. Risks to infants on Guam from bites of the brown
- 21 treesnake (*Boiga irregularis*). American Journal of Tropical Medicine and Hygiene 42(6):607-611.
- Fritts, T. H., M. J. McCoid, and H. R. L. 1994. Symptoms and circumstances associated with bites by the
 brown treesnake (Colubridae: *Boiga irregularis*) on Guam. Journal of Herpetology 28(1):27-33.
- Fritts, T. H., and G. H. Rodda. 1998. The role of introduced species in the degradation of island
 ecosystems: A case history of Guam. Annual Review of Ecology and Systematics 29(1):113-140.
- Fritzemeier, J., J. Teuffert, I. Greiser-Wilke, C. Staubach, H. Schlüter, and V. Moennig. 2000.
 Epidemiology of classical swine fever in Germany in the 1990s. Veterinary Microbiology 77(1-2):2941.
- Frohlich, D., and A. Lau. 2010. New plant records from O'ahu for 2008. Bishop Museum Occasional
 Papers(107):3-18.
- 31 Frost, D. R. 2010. American Museum of Natural History. Amphibian species of the world: An online
- 32 reference. Retrieved June 23, 2010 from http://research.amnh.org/vz/herpetology/amphibia/

- 1 FSM. 2002. National biodiversity strategy and action plan. The Federated States of Micronesia. 67 pp.
- FSM Division of Statistics. 2007. Key stats. Federated States of Micronesia Division of Statistics. January
 11.
- 4 FSM Division of Statistics. 2013. Population Estimates and Statistics. Retrieved from
- 5 http://www.spc.int/prism/country/fm/stats/Projections/proj-index.htmKey stats
- 6 FSM ORC. 2005. Immigration regulations. Federated States of Micronesia, Office of the Registrar of
- 7 Corporations, Department of Economic Affairs. 12 pp.
- 8 Fujita, M. 1988. Flying foxes and economics. BATS Magazine. 6(1):online.
- Fujita, M. S., and M. D. Tuttle. 1991. Flying foxes (Chiroptera: Pteropodidae): threatened animals of key
 ecological and economic importance. Conservation Biology 5(4):455-463.
- Fuller, P. 2003. Freshwater aquatic vertebrate introductions in the United States: patterns and
 pathways. Pages 123-151 in G. M. Ruiz and J. T. Carlton, editors. Invasive Species: Vectors and
- 13 Management Strategies. Island Press. Washington, DC.
- Funderburk, J., S. Reitz, P. Stansly, D. Schuster, G. Nuessly, and N. Leppla. 2009. Managing thrips in
 pepper and eggplant. University of Florida IFAS Extension Fact Sheet. ENY-658.
- 16 GAC. 2007. General Administration of Customs for the People's Republic of China, and China Customs.
- Customs law of the People's Republic of China. Chapter 1: General provisions. Retrieved September
 22, 2010 from
- 19 http://english.customs.gov.cn/publish/portal191/tab3972/module21538/info69439.htm
- Gadgil, P., Bulman, R. Crabtree, R. Watson, J. O'Neill, and K. Glassey. 1999. Significance to forestry
 quarantine of contaminants on the external surfaces of shipping containers. 28 pp.
- Gadgil, P. D., L. S. Bulman, R. Crabtree, R. N. Watson, J. C. O'Neil, and K. L. Glassey. 2000. Significance to
 New Zealand forestry of contaminants on the external surfaces of shipping containers. New Zealand
- 24 Journal of Forestry Science 30(3):341-358.
- Gadgil, P. D., L. S. Bulman, and K. L. Glassey. 2002. Quarantine risk associated with air cargo containers.
 New Zealand Journal of Forestry Science 32(1):28-47.
- Gaertner, J. P., D. Hahn, F. L. Rose, and M. R. J. Forstner. 2008. Detection of salmonellae in different
 turtle species within a headwater spring ecosystem. Journal of Wildlife Diseases 44(2):519-526.
- Gage, K. L., and M. Y. Kosoy. 2005. Natural history of plague: Perspectives from more than a century of
 research. Annual Review of Entomology 50:505-528.

- Gagnevin, L., and O. Pruvost. 2001. Epidemiology and control of mango bacterial black spot. Plant
 Disease 85(9):928-935.
- Galapagos Conservancy. 2010. Biosecurity issues for the Galapagos Islands. Retrieved April 1, 2010 from
 http://www.galapagos.org/2008/index.php?id=110
- Gale, P. 2004. Risks to farm animals from pathogens in composted catering waste containing meat.
 Veterinary Record 155(3):77-82.
- Gandhi, D. 2009. Bengaluru International Airport calls the attention of sparrows. The Hindu. Friday,
 January 23, 2009.
- GAO. 2002. Kwajalein Atoll is the key U.S. defense interest in two Micronesian nations. United States
 General Accounting Office. Report to Congressional requesters. GAO-02-119. January.
- Gardan, L., R. Christen, W. Achouak, and P. Prior. 2004. *Erwinia papayae* sp. nov., a pathogen of papaya
 (*Carica papaya*). International Journal of Systematic and Evolutionary Microbiology 54(1):107-113.
- Garden, J. G., C. A. McAlpine, H. P. Possingham, and D. N. Jones. 2007. Habitat structure is more
 important than vegetation composition for local-level management of native terrestrial reptile and
 small mammal species living in urban remnants: A case study from Brisbane, Australia. Austral
 Ecology 32(6):669-685.
- Garman, S. 1901. Some reptiles and batrachians from Australasia. Bulletin: Museum of ComparativeZoology 39:1-14.
- Garton, J. S., and R. A. Brandon. 1975. Reproductive ecology of the green treefrog, *Hyla cinerea*, in
 Southern Illinois (Anura: Hylidae). Herpetologica 31(2):150-161.
- 21 GCA. 2010a. Supreme Court of Guam. Guam Code Annotated 5 GCA 73 Customs and Quarantine
- 22 Agency. 5 Government Operations. Retrieved September 21, 2010 from
- 23 http://www.justice.gov.gu/compileroflaws/GCA/05gca/5gc073.pdf
- GCA. 2010b. Guam Code Annotated 10 GCA 34 Keeping animals. 10 Health and Safety. Supreme Court
 of Guam. Government of Guam.
- GCA. 2010c. Guam Code Annotated 10 GCA 35 Livestock and poultry. 10 Health and Safety. Supreme
 Court of Guam. Government of Guam.
- 28 GCA. 2010d. Supreme Court of Guam Compiler of Laws. Guam Code Annotated 10 GCA 37 Rodent
- 29 control. 10 Health and Safety. Retrieved September 15, 2010 from
- 30 http://www.justice.gov.gu/compileroflaws/GCA/10gca/10gc037.pdf

- GCQA. 2009. Cargo and USPO customs inspections referred to Plant Inspection Section for the month of
 12/20/08 to 11/10/2009. Customs and Quarantine Agency Guam–Maritime/Cargo Division.
- 3 GDIF. Global Diversity Information Facility. Retrieved August 3, 2010 from
- 4 http://www.gbif.net/terms.htm?forwardUrl=http%3A%2F%2Fwww.gbif.net%2Fspecies
- GeckoWeb. 2010. Finding Species. Finding species: Giving a face to biodiversity. Retrieved June 22, 2010
 from www.geckoweb.org/profiles
- GEDA. 2010. Guam Economic Development Authority. Commercial ports of Guam. Retrieved July 27,
 2010 from http://www.investguam.com/index.php?pg=transportation
- 9 Genet, K. S. 2002. Structural habitat and ecological overlap of the Puerto Rican lizards *Anolis cristatellus*
- and A. cooki, with comments on the long-term survival and conservation of A. cooki. Caribbean
- 11 Journal of Science 38(3-4):272-278.
- Genovesi, P. 2005. Eradications of invasive alien species in Europe: A review. Biological Invasions 7:127 133.
- George, J. E., R. B. Davey, and J. M. Pound. 2002. Introduced ticks and tick-borne diseases: the threat
 and approaches to eradication. Veterinary Clinics of North America–Food Animal Practice 18(3):401 416.
- GEPA. 1991. Guidelines for environmental protection in the importation of sand, gravel, rock, or other
 natural building materials or supplies from foreign sources. Guam Environmental Protection Agency.
- GEPA. 2009. Documents and information required for sand/aggregate importation to Guam. Guam
 Environmental Protection Agency. September 15.
- Gerber, G. P., and A. C. Echternacht. 2000. Evidence for asymmetrical intraguild predation between
 native and introduced *Anolis* lizards. Oecologia 124:599-607.
- Ghosh, D., and A. Basu. 2009. Japanese encephalitis–A pathological and clinical perspective. PLoS
 Neglected Tropical Diseases 3(9).
- GIAT Operations Division Records. 2009. A. B. Won Pat International Airport Authority, Guam,
 Operations Statistics. A.B. Won Pat International Airport Guam, Operations.
- Gibb, K.S., D.M. Persley, B. Schneider, and J.E. Thomas. 1996. Phytoplasmas associated with papaya
 diseases in Australia. Plant Diseases 80:174-178.
- Gibbons, J. R. H. 1981. The biogeography of *Brachylophus* (Iguanidae) including the description of a new
 species, *B. vitiensis*, from Fiji. Journal of Herpetology 15(3):255-273.

- Gibbons, P., and D. Lindenmayer. 2002. Tree hollows and wildlife conservation in Australia. CSIRO
 Publishing, Collingwood, Australia.
- Gibbs, S. E. J., A. B. Allison, M. J. Yabsley, D. G. Mead, B. R. Wilcox, and D. E. Stallknecht. 2006. West Nile
 virus antibodies in avian species of Georgia, USA: 2000-2004. Vector-Borne and Zoonotic Diseases
 6(1):57-72.
- Gill, B. J. 1993. The land reptiles of Western Samoa. Journal of the Royal Society of New Zealand
 23(2):79-89.
- Gill, B. J., D. Bejakovich, and A. H. Whitaker. 2001. Records of foreign reptiles and amphibians
 accidentally imported to New Zealand. New Zealand Journal of Zoology 28(3):351-359.
- Gillespie, G. D. 1985. Hybridization, introgression, and morphometric differentiation between mallard
 (*Anas platyrhynchos*) and grey duck (*Anas superciliosa*) in Otago, New Zealand. Auk 102:459-469.
- 12 Gillott, C. 1995. Entomology. 2nd edition. Plenum Press, New York, New York.
- Gilman, E. F., and D. G. Watson. 1994. *Tabebuia heterophylla*: pink trumpet tree. USDA Forest Service
 Fact Sheet. ST-616.
- 15 GISD. 2010. Global Invasive Species Database. Retrieved August 11, 2010 from
- 16 http://www.issg.org/database/species/search.asp?st=100ss
- GISIN. 2010. Global Invasive Species Information Network. GISIN home page. Retrieved from
 http://www.gisinetwork.org/
- Giusti, F., and G. Manganelli. 1997. How to distinguish *Oxychilus cellarius* (Muller, 1774) easily from
 Oxychilus draparnaudi (Beck 1837) (Gastropoda, Stylommatophora, Zonitidae). Basteria 64:43-56.
- Glen, D. M., and R. Moens. 2002. Agriolimacidae, Arionidae and Milacidae as pests in west European
 cereals. Pages 271-300 in G. M. Barker, editor. Molluscs as Crop Pests. CABI Publishing. Wallingford,
 United Kingdom.
- Glesler, L. J., S. A. Ghabrlal, T. E. Hunt, and J. H. Hill. 2002. Bean pod mottle virus: a threat to U.S.
 soybean production. Plant Disease 86(12):1280-1289.
- 26 Glosser, J. W., and E. P. Yarnell. 1970. Rabies control on Guam. Public Health Reports 85(12):1113-1120.
- 27 GMANews.TV. 2009. Guam expected to hire Filipino medical workers by 2012. Retrieved February 24,
- 28 2010 from http://www.gmanews.tv/story/166665/guam-expected-to-hire-filipino-medical-workers 29 by-2012#
- 30 Gochfeld, M. 2010. Personal communication by M. Gochfeld. 2010.

- 1 Godan, D. 1983. Pest slugs and snails: Biology and control. Springer-Verlag, Berlin, Germany.
- Godfrey, S. A. C., and J. W. Marshall. 2002. Soil on imported shipping containers provides a source of
 new Pseudomonad biodiversity into New Zealand. New Zealand Journal of Crop and Horticultural
 Science 30(1):19-27.
- Goh, K. T., S. K. Ng, and S. Kumarapathy. 1985. Disease-bearing insects brought in by international
 aircraft into Singapore. Southeast Asian Journal of Tropical Medicine and Public Health 16(1):49-53.
- Goldberg, N., and J. Heine. 2010. A comparison of arborescent vegetation pre- (1983) and post- (2008)
 outbreak of the invasive species the Asian ambrosia beetle *Xyleborus glabratus* in a Florida maritime
 hammock. Plant Ecology and Diversity 2(1):77-83.
- Gómez, N. N., R. C. Venette, J. R. Gould, and D. F. Winograd. 2009. A unified degree day model describes
 survivorship of *Copitarsia corruda* Pogue & Simmons (Lepidoptera: Noctuidae) at different constant
 temperatures. Bulletin of Entomological Research 99(1):65-72.
- 13 Gondim, L. S. Q., K. Abe-Sandes, R. S. Uzêda, M. S. A. Silva, S. L. Santos, R. A. Mota, S. M. O. Vilela, and L.
- F. P. Gondim. 2010. *Toxoplasma gondii* and *Neospora caninum* in sparrows (*Passer domesticus*) in the
 northeast of Brazil. Veterinary Parasitology 168(1-2):121-124.
- Gonzalez, D. 2010. Personal communication between Duke Gonzales, APR, Corporate Communications
 Specialist, United States Postal Service, Honolulu, Hawai'i, and Lisa Kohl regarding Hawai'i processing
 of mail destined to Guam and the rest of Micronesian Region. April 23, 2010.
- González, R. H. 1989. Insectos y Ácaros de Importancia Agrícola y Cuarentenaria en Chile. Universidad de
 Chile, Santiago, Chile.
- Gorman, G. C., and P. Licht. 1974. Seasonality in ovarian cycles among tropical *Anolis* lizards. Ecology
 55(2):360-369.
- Gorresen, P. M., F. J. Bonaccorso, and C. A. Pinzari. 2009. Habitat occupancy and detection of the Pacific
 sheath-tailed bat (*Emballonura semicaudata*) on Aguiguan, Commonwealth of the Northern Mariana
 Islands. Acta Chiropterologica 11(2):331-342.
- Gottwald, T., J. V. da Grapa, and R. B. Bassanezi. 2007. Citrus Huanglongbing: the pathogen and its
 impact. Plant Health Progress DOI:10.1094/PHP-2007-0906-01-RV.
- Gould, J. R., and M. Huamán Maldonado. 2006. *Copitarsia decolora* (Lepidoptera: Noctuidae) larvae
 escaping from discarded asparagus: Data in support of a pathway risk analysis. Journal of Economic
 Entomology 99(5):1605-1609.
- GovGuam. 1995. Guam commodity imports report for fiscal year 1995. Government of Guam. October
 19.

- GovGuam. 1999. Guam commodity imports report for fiscal year 1997. Government of Guam. June 4. 14
 pp.
- GovGuam. 2000. Guam commodity imports report for fiscal year 1998. Government of Guam. February
 7. 17 pp.
- 5 GovGuam. 2002. Guam commodity imports report for fiscal year 2002. Government of Guam. 15 pp.
- 6 GovGuam. 2010. Guam commodity export summary. Government of Guam. June 2008-March 2010.
- Graczyk, T. K., D. Sunderland, A. M. Rule, A. J. Da Silva, I. N. S. Moura, L. Tamang, A. S. Girouard, K. J.
 Schwab, and P. N. Breysse. 2007. Urban feral pigeons (*Columba livia*) as a source for air- and
 waterborne contamination with *Enterocytozoon bieneusi* spores. Applied and Environmental
 Microbiology 73(13):4357-4358.
- 11 Grafton-Cardwell, E. E., K. E. Godfrey, M. E. Rogers, C. C. Childers, and P. A. Stansly. 2006. Asian citrus
- 12 psyllid. University of California, Division of Agriculture and Natural Resources and Exotic/Invasive
- 13 Pest and Disease Program. 8205. 8 pp.
- Gragg, J. E., G. H. Rodda, J. A. Savidge, G. C. White, K. Dean-Bradley, and A. R. Ellingson. 2007. Response
 of brown treesnakes to reduction of their rodent prey. Journal of Wildlife Management 71(7):2311 2317.
- Graglia, D. 2003. nyc24. Pigeons, sparrows, and 298 more species. Retrieved July 27, 2010 from
 http://www.nyc24.org/2003/issue2/story4/page2.html
- Graiver, D. A., C. L. Topliff, C. L. Kelling, and S. L. Bartelt-Hunt. 2009. Survival of the avian influenza virus
 (H6N2) after land disposal. Environmental Science and Technology 43(11):4063-4067.
- Gratz, N. 1999a. Urbanization, arthropod and rodent pests and human health. Pages 51-58 in W. H.
 Robinson, F. Rettich, and G. W. Rambo, editors. Third international conference on urban pests.
- Gratz, N. G. 1999b. Emerging and resurging vector-borne diseases. Annual Review of Entomology 44:51 75.
- Gratz, N. G. 2004. Critical review of the vector status of *Aedes albopictus*. Medical and Veterinary
 Entomology 18(3):215-227.
- Gratz, N. G., R. Steffen, and W. Cocksedge. 2000. Why aircraft disinsection? Bulletin of the World Health
 Organization 78(8):995-1004.
- Gray, M. E., T. W. Sappington, N. J. Miller, J. Moeser, and M. O. Bohn. 2009. Adaptation and invasiveness
 of western corn rootworm: intensifying research on a worsening pest. Annual Review of Entomology
 54:303-321.

- 1 Green, W. 2004. Preliminary analysis of vector routes and selected invasive species for Pacific island
- 2 countries and territories. Prepared for the South Pacific Regional Environment Programme as part of
- 3 the following PDF-A Phase Project: South Pacific Invasive Alien Species Management: Restoration of
- 4 Small Island Ecosystems Harbouring Critically Endangered Endemic Species.
- Greenberg, C. H. 2001. Response of reptile and amphibian communities to canopy gaps created by wind
 disturbance in the southern Appalachians. Forest Ecology and Management 148(1-3):135-144.
- Greene, B. T., D. T. Yorks, J. S. Parmerlee, R. Powell, and R. W. Henderson. 2002. Discovery of *Anolis sagrei* in Grenada with comments on its potential impact on native Anoles. Caribbean Journal of
 Science 38:270-272.
- Greene, D. U., J. M. Potts, J. G. Duquesnel, and R. W. Snow. 2007. Geographic distribution: *Python molurus bivittatus*. Herpetological Review 38:355.
- Greene, H. W. 1997. Snakes: The evolution of mystery in nature. University of California Press, Los
 Angeles, California. 351 pp.
- Greenhall, A. M., and S. C. Frantz. 1994. Bats. Cooperative Extension Division, Institute of Agriculture
 and Natural Resources, University of Nebraska–Lincoln; United States Department of Agriculture,
 Animal and Plant Health Inspection Service, Animal Damage Control; and Great Plains Agricultural
 Council, Wildlife Committee.
- Greenlees, M. J., Brown, G. P., J. K. Webb, B. L. Phillips, and R. Shine. 2006. Effects of an invasive anuran
 [the cane toad (*Bufo marinus*)] on the invertebrate fauna of a tropical Australian floodplain. Animal
 Conservation 9:431-438.
- Greenlees, M. J., B. L. Phillips, and R. Shine. 2010. An invasive species imposes selection on life-history
 traits of a native frog. Biological Journal of the Linnean Society 100(2):329–336.
- Greenwald, G. S. 1956. The reproductive cycle of the field mouse, *Microtus californicus. Journal of* Mammology 37(2):213-222.
- Greenway, J. C. 1967. Extinct and vanishing birds of the world. Dover Publishing, New York City, New
 York.
- 27 Gressitt, J. L. 1951. Longicorn beetles of China. Longicornia 2:1-667.
- Gressitt, J. L., and C. J. Davis. 1972. Seasonal occurrence and host-lists of Hawai'ian Cerambycidae. Island
 Ecosystems International Biological Program Technical Report. 5.
- Griffin, M. 2002. Annotated checklist and provisional conservation status of Namibian reptiles. Namibia
 Ministry of Environment and Tourism. 169 pp.

- Griffith, R., R. M. Giblin-Davis, P. K. Koshy, and V. K. Sosamma. 2005. Nematode parasites of coconut and
 other palms. Pages 493-527 in M. Luc, R. A. Sikora, and J. Bridge, editors. Plant Parasitic Nematodes
 in Subtropical and Tropical Agriculture. CABI Publishing. Wallingford, United Kingdom.
- Griffiths, A. D., and J. L. McKay. 2007. Cane toads reduce the abundance and site occupancy of Merten's
 water monitor (*Varanus mertensi*). Wildlife Research 34:609-615.
- Grimm, B., and W. Paill. 2001. Spatial distribution and home-range of the pest slug Arion lusitanicus
 (Mollusca: Pulmonata). Acta Oecologica 22(4):219-227.
- 8 Gritsun, T. S., V. A. Lashkevich, and E. A. Gould. 2003. Tick-borne encephalitis. Antiviral Research 57(19 2):129-146.
- Groden, E., F. A. Drummond, J. Garnas, and A. Franceour. 2005. Distribution of an invasive ant, *Myrmica rubra* (Hymenoptera: Formicidae), in Maine. Journal of Economic Entomology 98(6):1774-1784.
- 12 Grosselet, O., Thirion, J. M., P. Grillet, and A. Fouquet. 2005. Etude sur les invasions biologiques: cas du
- Xénope commun ou Xénope du Cap, *Xenopus laevis* (Daudin, 1802). Niort et Agence de l'Eau Loire Bretagne (Poitiers). 58 pp.
- 15 GSWRIC. 2010. Guam Solid Waste Receivership Information Center. Guam solid waste receivership.
- 16 Retrieved September 13, 2010 from http://www.guamsolidwastereceiver.org/faqs.html
- GTIS. 2010. Global Trade Information Services, Inc. Global Trade Atlas™ Navigator. Retrieved from
 http://www.gtis.com
- Gu, J., H. Braasch, W. Burgermeister, and J. Zhang. 2006. Records of *Bursaphelenchus* spp. intercepted in
 imported packaging wood at Ningbo, China. Forest Pathology 36(5):323-333.
- 21 Gu, J., H. Braasch, W. Zhen, W. Burgermeister, and M. Lin. 2008a. *Bursaphelenchus obeche* sp. n.
- 22 (Nematoda: Parasitaphelenchidae) found in packaging wood exported from Indonesia to Ningbo,
- 23 China. Journal of Nematode Morphological Systems 10(2):165-175.
- 24 Gu, J., W. Zheng, H. Braasch, and W. Burgermeister. 2008b. Description of Bursaphelenchus
- 25 *macromucronatus* sp. n. (Nematoda: Parasitaphelenchidae) in packaging wood from Taiwan and
- 26 India–a new species of the 'xylophilus' group. Journal of Nematode Morphological Systems 11(1):31-
- 27 40.
- Guam. 2004. The organic act of Guam and related federal laws affecting the governmental structure of
 Guam. October 30.
- 30 Guam ABWPIA. 2010. Guam Antonio B. Won Pat International Airport. Airports guide to Guam.
- 31 Retrieved August 2, 2010 from http://www.guam-gum.airports-guides.com/

- Guam CQD. 1997. Customs and quarantine regulations. Government of Guam, Department of
 Commerce, Customs and Quarantine Division. 12 pp.
- 3 Guam DAWR. 2010. Guam Department of Agriculture, Division of Aquatic and Wildlife Resources. Black
- 4 drongo/Salin Taiwan *Dicrurus macrocercus*. Retrieved July 7, 2010 from
- 5 http://www.guamdawr.org/learningcenter/factsheets/birds/drongo_html
- 6 Guam Visitors Bureau. 2009. The Guam Visitors Bureau–The Official Site for Visitor Information.
- 7 Retrieved from http://www.visitguam.org/Pages/Default.aspx
- 8 Guanghao, G. Date ?. The phytosanitary certification management system in China. General
- 9 Administration of Quality Supervision, Inspection and Quarantine, People's Republic of China. 13 pp.
- 10 Guarner, J., B. J. Johnson, C. D. Paddock, W. J. Shieh, C. S. Goldsmith, M. G. Reynolds, I. K. Damon, R. L.
- 11 Regnery, S. R. Zaki, P. Greer, M. M. Packard, W. Lee, V. Olson, R. Kline, Y. Li, and L. Stempora. 2004.
- Monkeypox transmission and pathogenesis in prairie dogs. Emerging Infectious Diseases 10(3):426 431.
- Gubler, D. J. 1998. Resurgent vector-borne diseases as a global health problem. Emerging Infectious
 Diseases 4(3):442-450.
- Gubler, D. J. 2002. The global emergence/resurgence of arboviral diseases as public health problems.
 Archives of Medical Research 33(2002):330-342.
- 18 Gubler, D. J. 2003. *Aedes albopictus* in Africa. The Lancet Infectious Diseases 3(12):751-752.
- 19 Guerrero, C. A., and F. Alba-Hurtado. 2007. Estuarine fish and turtles as intermediate and paratenic
- 20 hosts of *Gnathostoma binucleatum* in Nayarit, Mexico. Parasitology Research 102(1):117-122.
- Guerrero Jr., V. C. D. 2010. Personal communication by Victorino Guerrero Jr., Commonwealth of the
 Northern Mariana Islands Forester. January 27, 2010.
- 23 Guerrero, K. A., D. Veloz, S. L. Boyce, and B. D. Farrell. 2004. First New World documentation of an Old
- World citrus pest, the lime swallowtail *Papilio demoleus* (Lepidoptera: Papilionidae), in the
 Dominican Republic (Hispaniola). American Entomologist 50(4):227-229.
- Guerrero, L. 2010. Personal communication by Leon Guerrero concerning Saipan quarantine supervisor.
 May 17, 2010.
- Guest, D. 2007. Black pod: diverse pathogens with a global impact on cocoa yield. Phytopathology
 97(12):1650-1653.
- Gul, H., and G. A. Bajwa. 1997. Screening and economics of some pyrethroid insecticides against powder
 post beetles. Pakistan Journal of Forestry 47(1/4):81-88.

- Gundi, V. A. K. B., B. Davoust, A. Khamis, M. Boni, D. Raoult, and B. La Scola. 2004. Isolation of *Bartonella rattimassiliensis* sp. nov. and *Bartonella phoceensis* sp. nov. from European *Rattus norvegicus*.
- 3 Journal of Clinical Microbiology 42(8):3816-3818.
- Gunzburger, M. S. 2006. Reproductive ecology of the green treefrog (*Hyla cinerea*) in Northwestern
 Florida. American Midland Naturalist 155(2):321-328.
- Haack, R. A. 2001. Intercepted Scolytidae (Coleoptera) at U.S. ports of entry: 1985-2000. Integrated Pest
 Management Reviews 6(3/4):253-282.
- Haack, R. A. 2006. Exotic bark- and wood-boring Coleoptera in the United States: recent establishments
 and interceptions. Canadian Journal of Forest Research 36(2):269-288.
- Haack, R. A., and T. R. Petrice. 2009. Bark- and wood-borer colonization of logs and lumber after heat
 treatment to ISPM 15 specifications: the role of residual bark. Journal of Economic Entomology
 102(3):1075-1084.
- Haag-Wackernagel, D., and A. J. Bircher. 2010. Ectoparasites from feral pigeons affecting humans.
 Dermatology 220(1):82-92.
- Haag-Wackernagel, D., and H. Moch. 2004. Health hazards posed by feral pigeons. Journal of Infection
 48(4):307-313.
- Haag-Wackernagel, D., and R. Śpiewak. 2004. Human infestation by pigeon fleas (*Ceratophyllus columbae*) from feral pigeons. Annals of Agricultural and Environmental Medicine 11(2):343-346.
- Hacisalihoglu, G., P. Ji, L. M. Longo, S. Olson, and T. M. Momol. 2007. Bacterial wilt induced changes in
 nutrient distribution and biomass and the effect of acibenzolar-S-methyl on bacterial wilt in tomato.
 Crop Protection 26(7):978-982.
- Haddock, R. L., J. W. Gilmore, and F. Pimentel. 2002. A leptospirosis outbreak on Guam associated with
 an athletic event. Pacific Health Dialog 9(2):186-189.
- Haddock, R. L., and F. A. Nocon. 1993. The source of *Salmonella* contamination of soil on Guam. Journal
 of Environmental Health 55(7):17.
- Haddock, R. L., F. A. Nocon, E. A. Santos, and T. G. Taylor. 1990. Reservoirs and vehicles of *Salmonella* infection on Guam. Environment International 16:11-16.
- Hadidi, A., R. K. Khetarpal, and H. Koganezawa, editors. 1998. Plant virus disease control. APS Press. St.
 Paul, Minnesota. 684 pp.
- 30 Hafner, K. 2006. Postal service finds a friend in the internet. The New York Times. August 2, 2006.

- Haines, H., C. Ciskowski, and V. Harms. 1973. Acclimation to chronic water restriction in the wild house
 mouse *Mus musculus*. Physiological Zoology 46(2):110-128.
- Halbert, S. E. 2004. The genus *Greenidea* (Rhynchota: Aphididae) in the United States. Florida
 Entomologist 87(2):159-163.
- 5 Halbert, S. E. 2007. Forest and shade trees: *Paulownia tomentosa* (princesstree). Tri-ology 46(3):6.
- 6 Hall, J. S., R. B. Minnis, T. A. Campbell, S. Barras, R. W. DeYoung, K. Pabilonia, M. L. Avery, H. Sullivan, L.
- Clark, and R. G. McLean. 2008. Influenza exposure in United States feral swine populations. Journal of
 Wildlife Diseases 44(2):362-368.
- Halperin, J., and K. U. Geis. 1999. Lyctidae (Coleoptera) of Israel, their damage and its prevention.
 Phytoparasitica 27(4):257-262.
- Halpin, K., P. L. Young, H. E. Field, and J. S. Mackenzie. 2000. Isolation of Hendra virus from pteropid
 bats: A natural reservoir of Hendra virus. Journal of General Virology 81(8):1927-1932.
- 13 Hamm, A. 1994. Guam bat imports. Retrieved December 12, 2009 from
- 14 http://www1.american.edu/TED/guambat.htm
- 15 Hammon, W. M., W. D. Tigertt, G. E. Sather, T. O. Berge, and G. Meiklejohn. 1958. Epidemiologic studies
- 16 of concurrent virgin epidemics of Japanese B encephalitis and of mumps on Guam, 1947-1948, with
- subsequent observations including dengue, through 1957. American Journal of Tropical Medicine and
 Hygiene 7(4):441-467.
- Hampton, J., P. B. S. Spencer, A. D. Elliot, and R. C. A. Thompson. 2006. Prevalence of zoonotic
- pathogens from feral pigs in major public drinking water catchments in Western Australia. EcoHealth
 3(2):103-108.
- Hanley, K. A., K. Petren, and T. J. Case. 1998. An experimental investigation of the competitive
 displacement of a native gecko by an invading gecko: No role for parasites. Oecologia 115(1-2):196-
- 24 205.
- Hanley, K. A., D. M. Vollmer, and T. J. Case. 1995. The distribution and prevalence of helminths, coccidia
 and blood parasites in two competing species of gecko: Implications for apparent competition.
 Oecologia 102(2):220-229.
- Hannan-Jones, M. A., A. J. Lowe, K. D. Scott, G. C. Graham, J. P. Playford, and M. P. Zalucki. 2005.
- 29 Isolation and characterization of microsatellite loci from mother-of-millions, *Bryophyllum delagoense*
- 30 (Crassulaceae), and its hybrid with *Bryophyllum daigremontianum*, 'Houghton's hybrid'. Molecular
- 31 Ecology Notes 5(4):770-773.

- Hara, A. H., R. F. L. Mau, R. Heu, C. Jacobsen, and R. Niino-DuPonte. 2002. Banana rust thrips damage to
 banana and ornamentals in Hawai'i. University of Hawai'i at Mānoa College of Tropical Agriculture
 and Human Resources Cooperative Extension Service Insect Pests. IP-10.
- Harcourt, B. H., A. Tamin, T. G. Ksiazek, P. E. Rollin, L. J. Anderson, W. J. Bellini, and P. A. Rota. 2000.
 Molecular characterization of Nipah virus, a newly emergent paramyxovirus. Virology 271(2):334349.
- Harp, E. M., and J. W. Petranka. 2006. Ranavirus in wood frogs (*Rana sylvatica*): Potential sources of
 transmission within and between ponds. Journal of Wildlife Diseases 42(2):307-318.
- Harrington, T. C., S. W. Fraedrich, and D. N. Aghayeva. 2008. *Raffaelea lauricola*, a new ambrosia beetle
 symbiont and pathogen on the Lauraceae. Mycotaxon 104:399-404.
- 11 Harris, N. B., J. Payeur, D. Bravo, R. Osorio, T. Stuber, D. Farrell, D. Paulson, S. Treviso, A. Mikolon, A.

12 Rodriguez-Lainz, S. Cernek-Hoskins, R. Rast, M. Ginsberg, and H. Kinde. 2007. Recovery of

- 13 *Mycobacterium bovis* from soft fresh cheese originating in Mexico. Applied and Environmental
- 14 Microbiology 73(3):1025-1028.
- Harrison, N. A., and M. L. Elliott. 2009. Lethal yellowing (LY) of palm. University of Florida IFAS Extension
 Fact Sheet. PP-222.
- Hart, B. L. 1990. Behavioral adaptations to pathogens and parasites: Five strategies. Neuroscience and
 Biobehavioral Reviews 14(3):273-294.
- Hartnett, E., A. Adkin, M. Seaman, J. Cooper, E. Watson, H. Coburn, T. England, C. Marooney, A. Cox, and
- 20 M. Wooldridge. 2007. A quantitative assessment of the risks from illegally imported meat
- 21 contaminated with foot and mouth disease virus to Great Britain. Risk Analysis 27(1):187-202.
- Harvey, D. A., and A. C. MacNeill. 1984. A survey of zoonotic diseases and arthropod vectors isolated
 from live-trapped Norway rats (*Rattus norvegicus*) in the municipality of Richmond, British Columbia.
 Canadian Journal of Public Health 75(5):374-378.
- Haseyama, M., S. lizuka, H. Omae, and Y. Tsuda. 2007. Results of mosquito collections from international
- aircrafts arriving at Narita International Airport, Japan and mosquito surveillance at the airport.
- 27 Medical Entomology and Zoology 58:191-197.
- Hattori, S. 1999. Capture and detection. Pages 496-498 in G. H. Rodda, Y. Sawai, D. Chiszar, and H.
 Tanaka, editors. Problem snake management. Cornell University Press. Ithaca, New York.
- 30 Haugen, D. A., and E. T. Iede. 2001. Wood borers. Exotic Forest Pests. American Phytopathological
- 31 Society. Available online at
- 32 http://www.scientificsocieties.org/aps/proceedings/exoticpest/Papers/haugen.htm, Online
- 33 Symposium.

- Havens, A., and P. Myers. 2006. University of Michigan Museum of Zoology. *Myotis lucifugus*. Retrieved
 October 16, 2010 from
- 3 http://animaldiversity.ummz.umich.edu/site/accounts/information/Myotis_lucifugus.html
- Hawai'i Department of Agriculture. 1981. Plant and non-domestic animal quarantine: Plant export rules.
 7 pp.
- 6 Hawley, N., R. Campbell, J. Miles, and F. Liyeg. 2006. Micronesia invasive species guide 2006. 29 pp.
- Hayama, H., M. Kaneda, and M. Tabata. 2006. Rapid range expansion of the feral raccoon (*Procyon lotor*)
 in Kanagawa Prefecture, Japan, and its impact on native organisms. Shoukadoh Book Sellers and the
- 9 International Union for Conservation of Nature, Kyoto, Japan, and Gland, Switzerland.
- Hayashi, Y., H. Kihara, and H. Tanaka. 1980. Control methods of Habu, *Trimeresurus flavoviridis* and their
 evaluation. The Snake 12(1):196-197.
- Hayashi, Y., H. Tanaka, Y. Wada, and S. Mishima. 1983. The electric fence for preventing invasion of
 Trimeresurus flavoviridis, Habu, the venomous snake. Japanese Journal of Experimental Medicine
 53(3):165-172.
- 15 Hayes, E. B. 2009. Zika virus outside Africa. Emerging Infectious Diseases 15(9):1347-1350.
- Hayes, E. B., N. Komar, R. S. Nasci, S. P. Montgomery, D. R. O'Leary, and G. L. Campbell. 2005.
- Epidemiology and transmission dynamics of West Nile virus disease. Emerging Infectious Diseases11(8):1167-1173.
- Hayes, K. A., C. T. Tran, and R. H. Cowie. 2007. New records of alien Mollusca in the Hawai'ian Islands:
 Nonmarine snails and slugs (Gastropoda) associated with the horticultural trade. Bishop Museum
 Occasional Papers 96:54-63.
- Hayes, K. R., and S. C. Barry. 2008. Are there any consistent predictors of invasion success? Biological
 Invasions 10:483-506.
- Haynes, J., and T. Marler. 2005. Exotic invasive pest insect critically threatening Guam's vulnerable flora,
 fauna and island ecosystem. 17 pp.
- Hays, W. S. T., and S. Conant. 2007. Biology and impacts of Pacific island invasive species. 1. A worldwide
 review of effects of the small Indian mongoose, *Herpestes javanicus* (Carnivora: Herpestidae). Pacific
 Science 61(1):3-16.
- Hayward, A. C., and J. M. Waterston. 1965. *Xanthomonas campestris*. CMI Descriptions of Pathogenic
 Fungi and Bacteria Set 5. 47.

- HDOA. 2007. Pest Interception Databases: Arthropod Intercept Database and Pathogen Intercept
 Database. Hawai'i Department of Agriculture, Honolulu, Hawai'i. Accessed December 7, 2006.
- He, J., B. L. Innis, M. P. Shrestha, E. T. Clayson, R. M. Scott, K. J. Linthicum, G. G. Musser, S. C. Gigliotti, L.
 N. Binn, R. A. Kuschner, and D. W. Vaughn. 2002. Evidence that rodents are a reservoir of hepatitis E
 virus for humans in Nepal. Journal of Clinical Microbiology 40(12):4493-4498.
- Heaney, L., and S. Molur. 2008. International Union for Conservation of Nature. *Rattus tanezumi*.
 Retrieved June 24, 2010 from http://www.iucnredlist.org/apps/redlist/details/19366/0
- Heaney, L. R., and P. D. Heideman. 1987. Philippine fruit bats: Endangered and extinct. Bats Magazine
 5(1):Online.
- HEAR. 2004. Hawai'ian Ecosystems at Risk Project. Coqui and greenhouse frogs: Alien Caribbean frogs in
 Hawai'i. Retrieved May 12, 2010 from www.hear.org/AlienSpeciesInHawai'i/species/frogs/

Heatwole, H., and R. Levins. 1972. Biogeography of the Puerto Rican bank: Flotsam transport of
 terrestrial animals. Ecology 53(1):112-117.

- Heatwole, H., and R. Levins. 1973. Biogeography of the Puerto Rican bank: Species turnover on a small
 cay, Cayo Ahogado. Ecology 54(5):1042-1055.
- Heatwole, H., D. S. Sade, and R. Hildreth. 1963. Herpetogeography of Puerto Rico. I. Herpetofauna of
 Cayo Santiago and Cayo Batata. Caribbean Journal of Science 3:1-5.
- 18 Hedges, B., L. Diaz, B. Ibéné, R. Joglar, R. Powell, F. Bolaños, and G. Chaves. 2008. International Union for
- 19 Conservation of Nature. *Osteopilus septentrionalis*. Retrieved May 12, 2010 from
- 20 www.iucnredlist.org
- Heger, T., and L. Trepl. 2003. Predicting biological invasions. Biological Invasions 5:313-321.
- 22 Henderson, I. S. 2010. British Ornithologists Union. North American ruddy ducks Oxyura jamaicensis in
- the United Kingdom–population development and control. Retrieved September 14, 2010 from
- 24 http://www.bou.org.uk/bouproc-net/non-natives/henderson20100531
- Henderson, R. W. 1970. Feeding behavior, digestion, and water requirements of *Diadophis punctatus* Kennicott. Herpetologica 26(4):520-526.
- Henderson, R. W. 1992. Consequences of predator introductions and habitat destruction on amphibians
 and reptiles in the post-Columbus West Indies. Caribbean Journal of Science 28:1-10.
- Henderson, R. W. 2004. Lesser Antillean snake faunas: Distribution, ecology, and conservation concerns.
 Oryx 38(3):311-320.

Henry, V. G. 1969. Predation on dummy nests of ground-nesting birds in the Southern Appalachains. The
 Journal of Wildlife Management 33(1):169-172.

Henttonen, H., Y. Suputtamongkol, S. Jittapalopong, V. Herbreteau, J. Laakkonen, Y. Chaval, M. Galan, G.
 Dobigny, N. Charbonnel, J. Michaux, J. Cosson, S. Morand, and J. Hugot. 2008. Recent discoveries of
 new hantaviruses widen their range and question their origins. Annals of the New York Acadamy of
 Sciences, Animal Biodiversity and Emerging Diseases 1149:84-89.

- 7 Hero, J.-M., B. Bell, F. Lemckert, P. Robertson, and P. Brown. 2004a. International Union for
- 8 Conservation of Nature. *Litoria ewingii*. Retrieved June 23, 2010 from
- 9 http://www.iucnredlist.org/apps/redlist/details/41090/0
- 10 Hero, J.-M., J. Clarke, F. Lemckert, P. Robertson, P. Brown, and E. Meyer. 2004b. International Union for
- 11 Conservation of Nature. *Limnodynastes tasmaniensis*. Retrieved June 23, 2010 from
- 12 http://www.iucnredlist.org/apps/redlist/details/41166/0
- Hero, J.-M., J. Clarke, and E. Meyer. 2004c. International Union for Conservation of Nature. *Litoria chloris*. Retrieved June 23, 2010 from http://www.iucnredlist.org/apps/redlist/details/41083/0
- 15 Hero, J.-M., G. Gillespie, H. Cogger, F. Lemckert, and P. Robertson. 2004d. International Union for
- 16 Conservation of Nature. *Litoria aurea*. Retrieved June 23, 2010 from
- 17 http://www.iucnredlist.org/apps/redlist/details/12143/0
- 18 Hero, J.-M., S. Richards, R. Retallick, P. Horner, J. Clarke, and E. Meyer. 2004e. International Union for
- 19 Conservation of Nature. *Litoria caerulea*. Retrieved June 23, 2010 from
- 20 http://www.iucnredlist.org/apps/redlist/details/41082/0
- Heske, E. J., R. S. Ostfeld, and W. Z. Lidicker Jr. 1984. Competitive interactions between *Microtus*
- *californicus* and *Reithrodontomys megalotis* during two peaks of *Microtus* abundance. Journal of
 Mammalogy 65(2):271-280.
- Heyer, W. R. 1973. Ecological interactions of frog larvae at a seasonal tropical location in Thailand.
 Journal of Herpetology 7(4):337-361.
- Heyniger, C. 2006. Adventure travel industry growth statistics. Xola Consulting. 11 pp.
- HI DoA. 2010. High-risk commodities shipped through air cargo. Hawai'i Department of Agriculture. 3
 pp.
- Hicks, G. 2010. Personal communication by Major Graham Hicks, Department of Defense, Air Mobility,
 regarding Guam Customs and Quarantine inspections at Andersen Air Force Base. March 18, 2010.
- Hidayat, S. H., D. Haryadi, and E. Nurhayati. 2009. Use of serological-based assay for the detection of pepper yellow leaf curl Indonesia virus. Plant Pathology Journal 25(4):328-332.

- Hilgris, R. 2000. University of Michigan Museum of Zoology. *Agama agama*. Retrieved June 22, 2010
 from http://animaldiversity.ummz.umich.edu/site/accounts/information/Agama_agama.html
- Hill, D. S. 1983. Agricultural insect pests of the tropics and their control. 2nd edition. Cambridge
 University Press, Cambridge, United Kingdom.
- Hilton, G. M., and R. J. Cuthbert. 2010. The catastrophic impact of invasive mammalian predators on
 birds of the UK overseas territories: A review and synthesis. Ibis 152:443-458.
- 7 Hinckley, A. 1963. Diet of the giant toad, *Bufo marinus* (L.) in Fiji. Herpetologists' League 18(4):253-259.
- 8 Hirst, M., C. R. Astell, M. Griffith, S. M. Coughlin, M. Moksa, T. Zeng, D. E. Smailus, R. A. Holt, S. Jones, M.
- 9 A. Marra, M. Petric, M. Krajden, D. Lawrence, A. Mak, R. Chow, D. M. Skowronski, S. A. Tweed, S.
- 10 Goh, R. C. Brunham, J. Robinson, V. Bowes, K. Sojonky, S. K. Byrne, Y. Li, D. Kobasa, T. Booth, and M.
- 11 Paetzel. 2004. Novel avian influenza H7N3 strain outbreak, British Columbia. Emerging Infectious
- 12 Diseases 10(12):2192-2195.
- Hirst, R. A., R. F. Pywell, R. H. Marrs, and P. D. Putwain. 2003. The resistance of a chalk grassland to
 disturbance. Journal of Applied Ecology 40(2):368-379.
- Hobbs, R. J., and L. F. Huenneke. 1992. Disturbance, diversity, and invasion: Implications for
 conservation. Conservation Biology 6(3):324-337.
- 17 Hockland, S., I. Moreno, L. J. M. F. d. Nijs, Z. Sibanda, R. C. V. Tenente, and N. Viaene. 2008. International
- 18 pathways for introduction and spread of invasive nematode species and options for risk
- 19 management. Page 72 in M. Hodda and A. Ciancio, editors. Proceedings of the 5th International
- 20 Congress of Nematology. CSIRO.
- Hofmann, M., and S. Bossy. 1998. Classical swine fever in 1993 in Switzerland: Molecular-epidemiologic
 characterization of the virus isolate. Schweiz Arch Tierheilk 140(9):365-370.
- Holbrook, A. A. 1969. Biology of equine piroplasmosis. Journal of the American Veterinary Medical
 Association 155(2):453-454.
- Holland, B. S., S. L. Montgomery, and V. Costello. 2009. A reptilian smoking gun: First record of invasive
 Jackson's chameleon (*Chamaeleo jacksonii*) predation on native Hawai'ian species. Biodiversity and
 Conservation 19:1437-1441.
- Hollingsworth, R. G., R. A. I. Drew, A. J. Allwood, M. Romig, M. Vagalo, and F. Tsatsia. 2003. Host plants
 and relative abundance of fruit fly (Diptera: Tephritidae) species in the Solomon Islands. Australian
 Journal of Entomology 42(2):95-108.
- Hollingsworth, R. G., R. Kaneta, J. J. Sullivan, H. S. Bishop, Y. Qvarnstrom, A. J. d. Silva, and D. G.
- 32 Robinson. 2007. Distribution of *Parmarion* cf. *martensi* (Pulmonata: Helicarionidae), a new semi-slug

- pest on Hawai'i Island, and its potential as a vector for human angiostrongyliasis. Pacific Science
 61(4):457-467.
- Holm, L. G., D. L. Plucknett, J. V. Pancho, and J. P. Herberger. 1977. The world's worst weeds:
 Distribution and biology. University Press of Hawai'i, Honolulu, Hawai'i.
- Holt, A. 1997. The Nature Conservancy of Hawai`i. Brown treesnake. Retrieved July 27, 2010 from
 http://www.hear.org/articles/btsworldcon1997/
- Holway, D. A., L. Lach, A. V. Suarez, N. D. Tsutsui, and T. J. Case. 2002. The causes and consequences of
 ant invasions. Annual Review of Ecology and Systematics 33:181-233.
- Holzapfel, C., N. Levin, O. Hatzofe, and S. Kark. 2006. Colonisation of the Middle East by the invasive
 common myna *Acridotheres tristis* L., with special reference to Israel. Sandgrouse 28(1):44-51.
- 11 Holzman, J. P., A. J. Bohonak, L. R. Kirkendall, D. Gottlieb, A. R. Harari, and S. T. Kelley. 2009. Inbreeding
- 12 variability and population structure in the invasive haplodiploid palm-seed borer (*Coccotrypes*
- 13 *dactyliperda*). Journal of Evolutionary Biology 22(5):1076-1087.
- Honegger, R. E. 1981. List of amphibians and reptiles either known or thought to have become extinct
 since 1600. Biological Conservation 19:141-158.
- 16 Hong Kong CED. 2010. Government of Hong Kong Special Administrative Region, Customs and Excise
- 17 Department. Cargo examination. Retrieved September 22, 2010 from
- 18 http://www.customs.gov.hk/en/cargo_clearance/clearance/examination/index.html
- 19 Hong, X. Y., D. S. Wang, and Z. Q. Zhang. 2006. Distribution and damage of recent invasive eriophyoid
- 20 mites (Acari: Eriophyoidea) in mainland China. International Journal of Acarology 32(3):227-240.
- Hopkins, D., B. Stall, T. Kucharek, D. Gay, R. Gitaitis, W. Cook, A. Keinath, and R. Latin. 2000. Bacterial
 fruit blotch of watermelon. Special Interstate Cooperative Publication. SICP-1.
- Horan, R. D., C. Perrings, F. Lupi, and E. H. Bulte. 2002. Biological pollution prevention strategies under
 ignorance: The case of invasive species. American Journal of Agricultural Economics 84(5):1303-1310.
- 25 Horizon Lines. 2008. Horizon Lines. Ocean services. Retrieved October 30, 2009 from
- 26 http://www.horizonlines.com/Ocean-Services.aspx
- 27 Horizon Lines. 2010a. Guam and Marianas. Retrieved April 1, 2010 from http://www.horizon-
- 28 lines.com/getdoc/e9ae0d01-cf91-4c86-84bb-a2f85abad6d5/Guam-Northern-Marianas.aspx
- 29 Horizon Lines. 2010b. Sailing schedule: Saipan/Guam to U.S. mainland. April.
- 30 Horizon Lines. 2010c. Sailing schedule: U.S. mainland to Guam/Northern Mariana Islands. April.

- 1 Horizon Lines. 2010d. West coast to Guam and Saipan. April.
- Hoskin, C. J. 2010. The invasion and potential impact of the Asian house gecko (*Hemidactylus frenatus*)
 in Australia. Austral Ecology.
- Hou, P. C. L., T. W. Shiau, M. C. Tu, C. C. Chen, T. Y. Chen, Y. F. Tsai, C. F. Lin, and S. H. Wu. 2006. Exotic
 amphibians in the pet shops of Taiwan. Taiwania 51(2):87-92.
- Houston, T. 2010. Personal communication between Taylor Houston, PSC Contractor Support to NAVFAC
 Pacific, and Heike Meissner regarding military environmental education and clothing cleaning
 protocols. April 26, 2010.
- Howald, G., C. J. Donlan, J. P. Galván, J. C. Russell, J. Parkes, A. Samaniego, Y. Wang, D. Veitch, P.
 Genovesi, M. Pascal, A. Saunders, and B. Tershy. 2007. Invasive rodent eradication on islands.
- 11 Conservation Biology 21(5):1258-1268.
- 12 Howard, F. W., R. Pemberton, A. Hamon, G. S. Hodges, B. Steinberg, C. M. Mannion, D. McLean, and J.
- 13 Wofford. 2004. Lobate lac scale, *Paratachardina lobata lobata* (Chamberlin) (Hemiptera:
- 14 Sternorrhyncha: Coccoidea: Kerriidae). University of Florida IFAS Extension Fact Sheet. EENY-276.
- Howard, R., I. Williamson, and P. Mather. 2003. Structural aspects of microhabitat selection by the skink
 Lampropholis delicata. Journal of Herpetology 37(3):613-617.
- Howard, S. D., G. R. Gillespie, A. Riyanto, and D. T. Iskandar. 2007. A new species of large *Eutropis* (Scincidae) from Sulawesi, Indonesia. Journal of Herpetology 41(4):604-610.
- Huang, S., G. Norval, and I. Tso. 2008. Predation by an exotic lizard, *Anolis sagrei*, alters the ant
 community structure in betelnut palm plantations in Southern Taiwan. Ecological Entomology
 33:569-576.
- Huang, S., G. Norval, C. Wei, and I. Tso. 2009a. Effects of the brown anole invasion and betelnut palm
 planting on arthropod diversity in Southern Taiwan. Zoological Science 25:1121-1129.
- Huang, Y., X. Huang, H. Liu, J. Gong, Z. Ouyang, H. Cui, J. Cao, Y. Zhao, X. Wang, Y. Jiang, and Q. Qin.
- 25 2009b. Complete sequence determination of a novel reptile iridovirus isolated from soft-shelled
 26 turtle and evolutionary analysis of *Iridoviridae*. BMC Genomics 10(224):Online.
- Hudson, B. W., M. I. Goldenberg, and T. J. Quan. 1972. Serologic and bacteriologic studies on the
 distribution of plague infection in a wild rodent plague pocket in the San Francisco Bay area of
 California. Journal of Wildlife Diseases 8(3):278-286.
- 30 Huemer, A. 2007. The Humane Society of the United States. Illegal cockfighting won't fly with airlines.
- 31 Retrieved December 15, 2009 from
- 32 http://www.hsus.org/acf/news/airlines_cease_cockfighting_shipments.html

1 Hughes, K. A., P. Convey, N. R. Maslen, and R. I. L. Smith. 2010. Accidental transfer of non-native soil 2 organisms into Antarctica on construction vehicles. Biological Invasions 12(4):875-891. 3 Hughey, K. F. D., and G. J. Hickling. 2006. Ecologically based policy evaluation: Application to ungulate 4 management in New Zealand. Environmental Science and Policy 9:639-651. 5 Hull, R. 2002. Mathew's plant virology. Fourth edition. Academic Press, London, United Kingdom. 1001 6 pp. 7 Hulme, P. E. 2009. Trade, transport and trouble: Managing invasive species pathways in an era of 8 globalization. Journal of Applied Ecology 46(1):10-18. 9 Hung, D. 2004. Taiwan's venomous snakebite: Epidemiological, evolution and geographic differences. 10 Transactions of the Royal Society of Tropical Medicine and Hygiene 98:96-101. 11 Hunt, T. L. 2007. Rethinking Easter Island's ecological catastrophe. Journal of Archaeological Science 12 34:485-502. 13 Hussain, Y. b., and S. Annamalai. 2006. Managing alien invasive species in Malaysia. International workshop on the development of database (APASD) for biological invasion, September 18-22, 2006. 14 15 Food & Fertilizer Technology Center, Taichung, Taiwan. Hutacharern, C., and N. Tubtim. 1995. Checklist of Forest Insects in Thailand. OEPP Biodiversity Series. 16 17 Office of Environmental Policy and Planning, Bangkok, Thailand. 18 Hutcheson, H. J., C. H. Gorham, C. Machain-Williams, M. A. Loroño-Pino, A. M. James, N. L. Marlenee, B. 19 Winn, B. J. Beaty, and C. D. Blair. 2005. Experimental transmission of West Nile virus (Flaviviridae: 20 Flavivirus) by Carios capensis ticks from North America. Vector-Borne and Zoonotic Diseases 21 5(3):293-295. 22 Hutchins, M., W. E. Duellman, and N. Schlager, editors. 2003a. Amphibians. Second edition. Grzimek's 23 animal life encyclopedia. Vol. 6. Gale Group. Farmington Hills, Michigan. 24 Hutchins, M., J. B. Murphy, and N. Schlager, editors. 2003b. Reptiles. Second edition. Grzimek's animal 25 life encyclopedia. Vol. 7. Gale Group. Farmington Hills, Michigan. 26 IATA. 2010. International Air Transport Association. Regulating air transport of live animals. Retrieved 27 July 20, 2010 from http://www.iata.org/whatwedo/cargo/live animals/Pages/index.aspx 28 ICTVdB Management. 2006. 00.015.0.05.003. Cacao swollen shoot virus. in C. Büchen-Osmond, editor. 29 ICTVdB–The Universal Virus Database, version 4. Columbia University. New York. 30 ID DoA. 2010. Rules pertaining to the Idaho Nurseries and Florists Law. Idaho Department of Agriculture. 31 4 pp.

- 1 IFAS. 2007. University of Florida Institute of Food and Agricultural Sciences, Center for Aquatic and
- 2 Invasive Plants. Recognition cards: Invasive and non-native plants you should know. Retrieved March
- 3 2, 2010 from http://plants.ifas.ufl.edu/parks/plant_recognition_cards.html
- Ikeda, T., M. Asano, Y. Matoba, and G. Abe. 2004. Present status of invasive alien raccoon and its impact
 in Japan. Global Environmental Research 8:125-131.
- 6 Ilemobade, A. 1976. Study on heartwater and the causative agent *Cowdria ruminantium* (Cowdry, 1925)
 7 in Nigeria. PhD Thesis. Ahmadu Bello University, Zaria, Nigeria.
- 8 Ineich, I. 2010. How habitat disturbance benefits geckos: Conservation implications. Comptes Rendus
 9 Biologies 333(1):76-82.
- Inserra, R. N., J. H. O'Bannon, and L. W. Duncan. 1990. Native hosts of *Pratylenchus coffeae* in Florida.
 Florida Department of Agriculture & Consumer Services, Division of Plant Industry Nematology
 Circular. 182.
- 13 Intervet. 2010. Schering–Plough Animal Health. Infectious bursal disease. Retrieved from
- 14 http://www.gumboro.com/
- IPPC. 2009. Regulation of wood packaging material in international trade. International Plant Protection
 Convention, Food and Agriculture Organization. ISPM No. 15. 16 pp.
- IPPC. 2010. International Plant Protection Convention. International Phytosanitary Portal. Retrieved
 from https://www.ippc.int/IPP/En/default.jsp
- Islam, K. 1997. Cornell Laboratory of Ornithology. Java sparrow (*Padda oryzivora*). Retrieved August 17,
 2010 from http://bna.birds.cornell.edu/bna/species/304
- Islam, K. 1999. The Birds of North America Online. Black francolin. Retrieved October 15, 2010 from
 http://bna.birds.cornell.edu/bna/species/395/articles/introduction
- 23 Islam, K., and R. N. Williams. 2000. Cornell Laboratory of Ornithology. Red-vented bulbul (Pycnonotus
- 24 *cafer*) and red-whiskered bulbul (*Pycnonotus jocosus*). The Birds of North America 520:1-23.
- 25 Retrieved August 17, 2010 from http://bna.birds.cornell.edu/bna/species/520a
- ISSG. 2009. Invasive Species Specialist Group. Pacific invasives initiatives. Retrieved October 15, 2009
 from http://www.issg.org/cii/PII/news.html
- 28 ISSG. 2010. Invasive Species Specialist Group, Species Survival Commission, IUCN-World Conservation
- 29 Union. Global Invasive Species Database. Retrieved January 15, 2010 from
- 30 http://www.issg.org/database

- IUCN. 2009. Information brief on mangroves in Sri Lanka. International Union for Conservation of
 Nature. 7 pp.
- Iwaizumi, R. 2004. Species and host record of the *Bactrocera dorsalis* complex (Diptera: Tephritidae)
 detected by the plant quarantine of Japan. Applied Entomology and Zoology 39(2):327-333.
- Jackson, G. V. H. 1978. Alomae and bobone diseases of taro. South Pacific Commission Advisory Leaflet.
 8.
- Jackson, G. V. H., M. N. Pearson, and F. W. Zettler. 1984. Sweet potato little leaf. South Pacific
 Commission Advisory Leaflet. 19.
- 9 Jackson, J. J. 1994. Opossums. Cooperative Extension Division, Institute of Agriculture and Natural
- 10 Resources, University of Nebraska–Lincoln; United States Department of Agriculture, Animal and
- Plant Health Inspection Service, Animal Damage Control; and Great Plains Agricultural Council,
 Wildlife Committee.
- 13 Jacobs Consultancy. 2007. Economic contribution study–A.B. Won Pat International Airport, Guam.
- 14 Jacobs Consultancy. Prepared for Won Pat International Airport Authority, Guam. July.
- Jacobson, K. H., S. Lee, D. McKenzie, C. H. Benson, and J. A. Pedersen. 2009. Transport of the pathogenic
 prion protein through landfill materials. Environmental Science and Technology 43(6):2022-2028.
- 17 James, A. M., and J. E. Freier. 2004. USDA tick survey. Equine Disease Quarterly 13(3):1-3.
- James, C., and R. Shine. 1985. The seasonal timing of reproduction: A tropical-temperate comparison in
 Australian lizards. Oecologia 67(4):464-474.
- Jameson Jr., E. W. 1958. Consumption of alfalfa and wild oats by *Microtus californicus*. Journal of
 Wildlife Management 22(4):433-435.
- Jameson, M. L., D. E. Oishi, B. C. Ratcliffe, and G. T. McQuate. 2009. Two additional invasive scarabaeoid
- 23 beetles (Coleoptera: Scarabaeidae: Dynastinae) in Hawai'i. Proceedings of the Hawai'ian
- 24 Entomological Society 41:25-30.
- Jang, E. B., M. S. Siderhurst, P. Conant, and L. A. Siderhurst. 2009. Phenology and population radiation of
 the nettle caterpillar, *Darna pallivitta* (Moore) (Lepidoptera: Limacodidae) in Hawai'i. Chemoecology
 19(1):7-12.
- 28 Jansson, K., M. Josefsson, and I. Weidema. 2008. NOBANIS: Online Database of the North European and
- 29 Baltic Network on Invasive Alien Species–Invasive Alien Species Fact Sheet–*Branta canadensis*.
- 30 Retrieved August 24, 2010 from www.nobanis.org

- Japan Customs and Tariff Bureau. Date ?. Ministry of Finance Japan. Export procedures. Retrieved June
 14, 2010 from http://www.customs.go.jp/english/summary/export.htm
- 3 Japan PPS. Date ?. Japan Ministry of Agriculture, Forestry and Fisheries, Plant Protection Station.
- 4 Frequently asked questions. Retrieved June 14, 2010 from
- 5 http://www.pps.go.jp/english/faq/faq/import.html
- 6 Japan PPS. Date ?. Japan Ministry of Agriculture, Forestry and Fisheries, Plant Protection Station.
- 7 Outgoing plants. Retrieved June 14, 2010 from http://www.pps.go.jp/english/faq/export/index.html
- Japan PPS. Date ?. Phytosanitary certificate and fumigation/disinfection certificate. Japan Ministry of
 Agriculture, Forestry and Fisheries, Plant Protection Station.
- 10 Jarrad, F., S. Barrett, J. Murray, J. Parkes, R. Stoklosa, K. Mengersen, and P. Whittle. 2010. Improved
- design method for biosecurity surveillance and early detection of nonindigenous rats. New Zealand
 Journal of Ecology 34(4):Published online.
- 13 Jarvi, S. I., M. E. M. Farias, H. Baker, H. B. Freifeld, P. E. Baker, E. Van Gelder, J. G. Massey, and C. T.
- Atkinson. 2003. Detection of avian malaria (*Plasmodium* spp.) in native land birds of American
 Samoa. Conservation Genetics 4(5):629-637.
- JCU. 2007. James Cook University. *Cryptoblepharous virgatus*. Retrieved June 24, 2010 from
 http://cms.jcu.edu.au/discovernature/herps/JCUDEV 009638
- JCU. 2010a. James Cook University. *Cryptoblepharus plagiocephalus*. Retrieved June 24, 2010 from
 http://www-public.jcu.edu.au/discovernature/herps/JCUDEV_009637
- 20 JCU. 2010b. James Cook University. *Lampropholis delicata*. Retrieved June 22, 2010 from
- 21 http://cms.jcu.edu.au/discovernature/herps/JCUDEV_009764
- Jelinek, T., G. Dobler, and H. D. Nothdurft. 1998. Evidence of dengue virus infection in a German couple
 returning from Hawai'i. Journal of Travel Medicine 5(1):44-45.
- Jenkins, D. J., A. Fraser, H. Bradshaw, and P. S. Craig. 2000. Detection of *Echinococcus granulosus* coproantigens in Australian canids with natural or experimental infection. Journal of Parasitology
 86(1):140-145.
- Jenkins, P. 2007. The failed regulatory system for animal imports into the United States, and how to fix
 it. Pages 85-89 in G. W. Witmer, W. C. Pitt, and K. A. Fagerstone, editors. Managing vertebrate
 invasive species. United States Department of Agriculture, National Wildlife Research Center, Fort
- 30 Collins, Colorado.
 - Jenkins, P. T., K. Genovese, and H. Ruffler. 2007. Broken screens: The regulation of live animal imports in
 the United States. Defenders of Wildlife. Washington, DC.

- Jenner, W. H., U. Kuhlmann, P. G. Mason, and N. Cappuccino. 2010. Comparative life tables of leek
 moth, *Acrolepiopsis assectella* (Zeller) (Lepidoptera: Acrolepiidae), in its native range. Bulletin of
 Entomological Research 100(1):87-97.
- Jensen, K., F. Alvarado-Ramy, J. González-Martínez, E. Kraiselburd, and J. Rullán. 2004. B-virus and free ranging macaques, Puerto Rico. Emerging Infectious Diseases 10:494-496.
- 6 Jenssen, T. A., J. D. Congdon, R. U. Fisher, R. Estes, D. Kling, S. Edmands, and H. Berna. 1996.
- 7 Behavioural, thermal, and metabolic characteristics of a wintering lizard (*Anolis carolinensis*) from
- 8 South Carolina. Functional Ecology 10(2):201-209.
- Jeppson, L. R. 1989. Biology of citrus insects, mites, and mollusks. Pages 1-87 in W. Reuther, E. C.
 Calavan, and G. E. Carman, editors. The Citrus Industry. Vol. V. University of Calfornia Division of
 Agriculture and Natural Resources. Oakland, California.
- Jeppson, L. R., H. H. Keifer, and E. W. Baker. 1975. Mites injurious to economic plants. University of
 California Press, Berkeley, California.
- Ji, X., F. Chen, W. G. Du, and H. L. Chen. 2003. Incubation temperature affects hatchling growth but not
 sexual phenotype in the Chinese soft-shelled turtle, *Pelodiscus sinensis* (Trionychidae). Journal of
 Zoology 261(4):409-416.
- Ji, X., L. H. Lin, C. X. Lin, Q. B. Qiu, and Y. Du. 2006. Sexual dimorphism and female reproduction in the
 many-lined sun skink (*Mabuya multifasciata*) from China. Journal of Herpetology 40(3):351-357.
- 19 Jimenez, D., C. Berthoud, G. Brickler, B. Corso, and K. Stone. 2009. Site visit notes from trip to Guam,
- 20 Saipan, Tinian, Palau, and Pohnpei. United States Department of Agriculture, Animal and Plant Health
- 21 Inspection Service, Veterinary Services. November 9-23, 2009.
- 22 Jittapalapong, S., V. Herbreteau, J. P. Hugot, P. Areesrisom, A. Karnchanabanthoeng, W.
- Rerkamnuaychoke, and S. Morand. 2009. Relationship of parasites and pathogens diversity to
 rodents in Thailand. Kasetsart Journal (Natural Science) 43(1):106-117.
- 25 Johansson, P., G. Yap, H. T. Low, C. C. Siew, R. Kek, L. C. Ng, and G. Bucht. 2010. Molecular
- characterization of two hantavirus strains from different *Rattus* species in Singapore. Virology Journal
 7(15):Online.
- 28 Johnson, K. 1999. Introduction. in H. W. Lee, C. H. Calisher, and C. S. Schmaljohn, editors. Manual of
- 29 hemorrhagic fever with renal syndrome and hantavirus pulmonary syndrome. World Health
- 30 Organization, Collaborating Center for Virus Reference and Research (Hantaviruses) and Asian
- 31 Institute for Life Sciences. Seoul, Korea.
- 32 Johnson, S. 2007. The Cuban treefrog (Osteopilus septentrionalis) in Florida. University of Florida,
- 33 Institute of Food and Agricultural Sciences. WEC218.

- Johnston, R. F. 1992. Cornell Laboratory of Ornithology. Rock pigeon (*Columba livia*). Retrieved August
 17, 2010 from http://bna.birds.cornell.edu/bna/species/013
- Jones, C., and N. Cole. 2004. International Union for Conservation of Nature. *Nactus coindemirensis*.
 Retrieved May 12, 2010 from www.iucnredlist.org
- Jones, K. E., N. G. Patel, M. A. Levy, A. Storeygard, D. Balk, J. L. Gittleman, and P. Daszak. 2008. Global
 trends in emerging infectious diseases. Nature 451(7181):990-993.
- 7 Jongejan, F., and G. Uilenberg. 2004. The global importance of ticks. Parasitology 129(Suppl.).
- Jorgensen, C. B., K. Shakuntala, and S. Vijayakumar. 1986. Body size, reproduction and growth in a
 tropical toad, *Bufo melanostictus*, with a comparison of ovarian cycles in tropical and temperate zone
 anurans. Oikos 46(3):379-389.
- 11 Joyce, C. R. 1961. Potentialities for accidental establishment of exotic mosquitoes in Hawai'i.
- 12 Proceedings of the Hawai'ian Entomological Society XVII(3):403.
- Jules, E. S., M. J. Kauffman, W. D. Ritts, and A. L. Carroll. 2002. Spread of an invasive pathogen over a
 variable landscape: A nonnative root rot on Port Orford cedar. Ecology 83(11):3167-3181.
- Kabuto, K. 1997. Ookuwagata (*Dorcus curvidens binodulosus*). Retrieved May 4, 2010 from
 http://www.kakaa.or.jp/~isobe/ookuwa/manual/english.htm
- Kahn, C. M., and S. Line. 2008. Merial Ltd. The Merck Veterinary Manual. Retrieved July 19, 2010 from
 http://www.merckvetmanual.com/mvm/index.jsp
- Kaiser, B., and K. Burnett. 2006. Economic impacts of *E. coqui* frogs in Hawai'i. Environmental Reviews
 8:1-11.
- Kamosawa, M., and H. Ota. 1996. Reproductive biology of the brahminy blind snake (Ramphotyphlops
 braminus) from the Ryukyu Archipelago, Japan. Journal of Herpetology 30(1):9-14.
- Kamura, T., and M. Nishimura. 1992. Two years survival of *Trimeresurus elegans* (Viperidae) without
 food consumption. The Snake 24:165-166.
- 25 Karesh, W. B., and R. A. Cook. 2005. The human-animal link. Foreign Affairs 84(4):38-50.
- Karesh, W. B., R. A. Cook, E. L. Bennett, and J. Newcomb. 2005. Wildlife trade and global disease
 emergence. Emerging Infectious Diseases 11(7):1000-1002.
- Karesh, W. B., R. A. Cook, M. Gilbert, and J. Newcomb. 2007. Implications of wildlife trade on the
 movement of avian influenza and other infectious diseases. Journal of Wildlife Diseases 43:3 Suppl.

- Karnkowski, W. 2006. Beetles from the family Bostrickidae in wood pachaging from China. Ochrona
 Roślin 51(11):39-40.
- Kartman, L., and B. W. Hudson. 1971. The effect of flea control on *Yersinia (Pasteurella) pestis* antibody
 rates in the California vole, *Microtus californicus*, and its epizootiological implications. Bulletin of the
 World Health Organization 45(3):295-301.
- Kasari, T. R., R. S. Miller, A. M. James, and J. E. Freier. 2010. Recognition of the threat of *Ehrlichia ruminantium* infection in domestic and wild ruminants in the continental United States. Journal of
- 8 the American Veterinary Medical Association 237(5):520-530.
- 9 Kattan, G. H., and H. B. Lillywhite. 1989. Humidity acclimation and skin permeability in the lizard *Anolis* 10 *carolinensis.* Physiological Zoology 62(2):593-606.
- Kaufman, S. R., and W. Kaufman. 2007. Invasive plants: A guide to identification, impacts, and control of
 common North American species. Stackpole Books, Mechanicsburg, Pennsylvania.
- Kavallieratos, N. G., Tomanović, G. P. Sarlis, B. J. Vayias, V. Žikić, and N. E. Emmanouel. 2007. Aphids
 (Hemiptera: Aphidoidea) on cultivated and self-sown plants in Greece. Biologia 62(3):335-344.
- Kavitha, P. S., T. N. Balamohan, M. Kavitha, and B. S. Selvi. 2008. Biochemical interactions of banana
 hybrids to root lesion nematodes (*Pratylenchus coffeae*). Plant Archives 8(1):105-110.
- Kawakami, K., and I. Okochi. 2010. Restoring the oceanic island ecosystem: Impact and management of
 invasive alien species in the Bonin Islands. Springer, Tokyo, Japan.
- Kay, S. H., and S. T. Hoyle. 2001. Mail order, the internet, and invasive aquatic weeds. Journal of Aquatic
 Plant Management 39(1):88-91.
- Kaygin, A. T., G. Gorur, and F. C. Sade. 2009. Aphid (Hemiptera: Aphididae) species determined on
 herbaceous and shrub plants in Bartin Province in Western Blacksea Region of Turkey. African Journal
 of Biotechnology 8(12):2893-2897.
- Keegan, H. L., and K. Yoshino. 1959. *Trimeresurus elegans* (Gray 1849), the Sakishima habu, a venomous
 pit viper from the Ryukyu Islands. American Journal of Tropical Medicine and Hygiene 8(2):124-133.
- Kehat, M. 1999. Threat to date palms in Israel, Jordan and the Palestinian Authority by the red palm
 weevil, *Phynchophorus ferrugineus*. Phytoparasitica 27(3):241-242.
- Keirans, J. E., and L. A. Durden. 2001. Invasion: Exotic ticks (Acari: Argasidae, Ixodidae) imported into the
 United States. A review and new records. Journal of Medical Entomology 38(6):850-861.
- 30 Keller, R. P., and D. M. Lodge. 2007. Species invasions from commerce in live aquatic organisms:
- 31 Problems and possible solutions. BioScience 57(5):428-436.

- Kennedy, T. A. 1998. Patterns of an invasion by Argentine ants (*Linepithema humile*) in a riparian
 corridor and its effects on ant diversity. American Midland Naturalist 140(2):343-350.
- Keomany, S., M. Mayxay, P. Souvannasing, C. Vilayhong, B. L. Stuart, L. Srour, and P. N. Newton. 2007.
 Toad poisoning in Laos. American Journal of Tropical Medicine and Hygiene 77(5):850-853.
- Kepler, C. B. 1967. Polynesian rat predation on nesting Laysan Albatrosses and other Pacific seabirds.
 Auk 84(3):426-430.
- Khan, A. H. 1961. Some new diseases of hardwoods and bamboo in Pakistan. Mycopathologia et
 Mycologia Applicata 14(4):241-262.
- 9 Khandelwal, G., K. D. Katz, D. E. Brooks, S. M. Gonzalez, and C. D. Ulishney. 2007. *Naja kaouthia*: Two
 10 cases of Asiatic cobra envenomations. Journal of Emergency Medicine 32(2):171-174.
- Kilpatrick, A. M., Y. Gluzberg, J. Burgett, and P. Daszak. 2004. A quantitative risk assessment of the
 pathways by which West Nile virus could reach Hawai'i. EcoHealth 1:205-209.
- Kim, S. Y., S. M. Yun, M. G. Han, I. Y. Lee, N. Y. Lee, Y. E. Jeong, B. C. Lee, and Y. R. Ju. 2008. Isolation of
 tick-borne encephalitis viruses from wild rodents, South Korea. Vector-Borne and Zoonotic Diseases
 8(1):7-13.
- 16 Kinde, H., A. Mikolon, A. Rodriguez-Lainz, C. Adams, R. L. Walker, S. Cernek-Hoskins, S. Treviso, M.
- 17 Ginsberg, R. Rast, B. Harris, J. B. Payeur, S. Waterman, and A. Ardans. 2007. Recovery of *Salmonella*,
- 18 Listeria monocytogenes, and Mycobacterium bovis from cheese entering the United States through a
- 19 noncommercial land port of entry. Journal of Food Protection 70(1):47-52.
- 20 Kingsford, R. T., J. E. M. Watson, C. J. Lundquist, O. Venter, L. Hughes, E. L. Johnston, J. Atherton, M.
- Gawel, D. A. Keith, B. G. MacKey, C. Morley, H. P. Possingham, B. Raynor, H. F. Recher, and K. A.
 Wilson. 2009. Major conservation policy issues for biodiversity in Oceania. Conservation Biology 23 (4):834-840.
- Kiritani, K., and K. Yamamura. 2003. Exotic insects and their pathways for invasion. Pages 44-67 in G. M.
 Ruiz and J. T. Carlton, editors. Invasive species: Vectors and management strategies. Island Press.
 Washington, DC.
- Kirkland, C. A. 2009. Biological control of *Marmara gulosa* Guillen and Davis in the San Joaquin Valley.
 California Polytechnic State University, San Luis Obispo, California.
- 29 Kitano, M., A. Yoshida, S. Hattori, and M. Ohno. 2003. Prevention of muscle necrosis induced in rats
- 30 after envenomation of *Trimeresurus flavoviridis* (Amami-Oshima Island) venom and its components,
- 31 phospholipase A2 isozymes. Annals of Kagoshima University Dental School 23:15-24.

- Knechtges, P. L. 1989. Mosquito surveillance and control: The development of a successful program on
 Guam. Journal of Environmental Health 51(5):263-268.
- Knowles, R. C., R. M. Mathis, J. E. Bryant, and K. H. Willers. 1966. Equine piroplasmosis. Journal of the
 American Veterinary Medical Association 148(4):407-410.
- 5 KNQS. 2008. Korean National Quarantine Service. Export plant quarantine. Retrieved July 13, 2010 from
 6 http://www.npqs.go.kr/homepage/english/export/export1.asp
- Kobayashi, D., W. J. Mautz, and K. A. Nagy. 1983. Evaporative water loss: Humidity acclimation in *Anolis carolinensis* lizards. Copeia 1983(3):701-704.
- Koenig, J., R. Shine, and G. Shea. 2001. The ecology of an Australian reptile icon: How do blue-tongued
 lizards (*Tiliqua scincoides*) survive in suburbia? Wildlife Research 28(3):215-227.

11 Koenning, S. R., C. Overstreet, J. W. Noling, P. A. Donald, J. O. Becker, and B. A. Fortnum. 1999. Survey of

crop losses in response to phytoparasitic nematodes in the United States for 1994. Journal of

13 Nematology 31(Suppl. 4):587-618.

- Kohl, L. M. 2007. North Carolina State University Department of Plant Pathology. *Heterobasidion annosum*. Retrieved January 26, 2010 from
- 16 http://www.cals.ncsu.edu/course/pp728/heterobasidion/heterobasidion_annosum.html
- Kohls, G. M. 1953. Notes on the ticks of Guam with the description of *Amblyomma squamosum* n. sp.
 (Acarina: Ixodidae). The Journal of Parasitology 39(3):264-267.
- 19 Kohls, G. M. 1957. Acarina: Ixodoidea. Insects of Micronesia 3(3):85-104.
- Kolar, C. S., and D. M. Lodge. 2001. Progress in invasion biology: Predicting invaders. Trends in Ecology &
 Evolution 16(4):199-204.
- Kolar, C. S., and D. M. Lodge. 2002. Ecological predictions and risk assessment for alien fishes in North
 America. Science 298:1233-1236.
- Kolonin, G. V. 2009. Fauna of Ixodid ticks of the world (Acari: Ixodidae). Vol. Published online. Kolonin, G.
 V., Moscow, Russia.
- Komar, N., N. A. Panella, S. A. Langevin, A. C. Brault, M. Amador, E. Edwards, and J. C. Owen. 2005. Avian
 hosts for West Nile virus in St. Tammany Parish, Louisiana 2002. American Journal of Tropical
 Medicine and Hygiene 73(6):1031-1037.
- Koopman, M. E., and W. C. Pitt. 2007. Crop diversification leads to diverse bird problems in Hawai'ian
 agriculture. Human Wildlife Conflicts 1(2):235–243.

- 1 Korch Jr., G. W. 1994. Geographic dissemination of tick-borne zoonoses. Pages 139-197 in D. E.
- 2 Sonenshine and T. N. Mather, editors. Ecological dynamics of tick-borne zoonoses. Oxford University
- 3 Press. New York City, New York.
- Kozłowski, J. 2005. Host plants and harmfulness of the *Arion lusitanicus* Mabille, 1868 slug. Journal of
 Plant Protection Research 45(3):221-233.
- Kozłowski, J. 2007. The distribution, biology, population dynamics and harmfulness of *Arion lusitanicus* Mabille, 1868 (Gastropoda: Pulmonata: Arionidae) in Poland. Journal of Plant Protection Research
 47(3):219-230.
- Kozlowski, J., M. Zielinska, A. Pawowska, and M. Kozowska. 2006. Susceptibility of some vegetable
 species to feeding of *Cepaea hortensis* (Muller) and *Arion rufus* (Linnaeus). Journal of Plant
 Protection Research 46:231-239.
- Kramer, L. D., and K. A. Bernard. 2001. West Nile virus infection in birds and mammals. Annals of the
 New York Academy of Sciences 951:84-93.
- Krassnig, R., W. Schuller, J. Heinrich, F. Werfring, P. Kalaus, and M. Fruhwirth. 1995. Isolation of the
 agent of European swine plague from imported frozen wild boar meat. Deutsche tierärztliche
 Wochenschrift 102(1):56.
- 17 Kraus, F. 2002. New records of alien reptiles in Hawai'i. Bishop Museum Occasional Papers 69:48-52.
- Kraus, F. 2003. Invasion pathways for terrestrial vertebrates. Pages 68-92 in G. M. Ruiz and J. T. Carlton,
 editors. Invasive species: Vectors and management strategies. Island Press. Washington, DC.
- Kraus, F. 2009. Alien reptiles and amphibians: A scientific compendium and analysis. Springer, New York
 City, New York. 564 pp.
- Kraus, F., E. Campbell, A. Allison, and T. Pratt. 1999. *Eleutherodactylus* frog introductions to Hawai'i.
 Herpetological Review 30(1):21-25.
- Kraus, F., and E. W. Campbell III. 2002. Human-mediated escalation of a formerly eradicable problem:
 The invasion of Caribbean frogs in the Hawai'ian Islands. Biological Invasions 4(3):327-332.
- 26 Kraus, F., and D. Cravalho. 2001. The risk to Hawai'i from snakes. Pacific Science 55:409-417.
- Krebs, J. W., S. M. Williams, J. S. Smith, C. E. Rupprecht, and J. E. Childs. 2003. Rabies among infrequently
 reported mammalian carnivores in the United States, 1960-2000. Journal of Wildlife Diseases
 39(2):253-261.

Krehan, H. 2007. Verpackungsholz-Kontrollen in Österreich notwendiger denn je. Forstschutz Aktuell
 41:2-4.

- Kroeger, T. 2007. Economic impacts of live wild animal imports in the United States. Defenders of
 Wildlife.
- 3 Krushelnycky, P. 2009. International Union for Conservation of Nature, Invasive Species Specialist Group.
- 4 *Linepithema humile*. Retrieved July 21, 2010 from
- 5 http://www.issg.org/database/species/ecology.asp?fr=1&si=127
- Krushelnycky, P. D., L. L. Loope, and N. J. Reimer. 2005. The ecology, policy, and management of ants in
 Hawai'i. Proceedings of the Hawai'ian Entomological Society 37:1-25.
- Krysko, K. L. 2005. Ecological status of the introduced yellow-headed gecko, *Gonatodes albogularis*(Sauria: Gekkonidai), in Florida. Florida Scientist 68(4):272-280.
- Krysko, K. L., and K. J. Daniels. 2005. A key to the Geckos (Sauria: Gekkonidae) of Florida. Caribbean
 Journal of Science 41(1):28-36.
- Krysko, K. L., and F. W. King. 2002. The ocellated gecko, *Sphaerodactylus argus argus*, in the Florida Keys:
 An apparent case of an extirpated non-native species. Caribbean Journal of Science 38(1-2):139-140.
- Kuangyang, L., C. Wenhao, G. Baorong, G. Huiqing, S. Haitao, P. P. v. Dijk, and N. Q. Truong. 2004a.
 International Union for Conservation of Nature. *Hylarana guentheri.* Retrieved June 23, 2010 from http://www.iucnredlist.org/apps/redlist/details/58612/0
- Kuangyang, L., Y. Zhigang, S. Haitao, G. Baorong, P. P. v. Dijk, D. Iskandar, R. Inger, S. Dutta, S. Sengupta,
 S. U. Sarker, and G. S. M. Asmat. 2004b. International Union for Conservation of Nature. *Kaloula*
- 19 *pulchra*. Retrieved June 22, 2010 from http://www.iucnredlist.org/apps/redlist/details/57855/0
- Kulkeaw, K., Y. Sakolvaree, P. Srimanote, P. Tongtawe, S. Maneewatch, N. Sookrung, A. Tungtrongchitr,
 P. Tapchaisri, H. Kurazono, and W. Chaicumpa. 2009. Human monoclonal ScFv neutralize lethal Thai
 cobra, *Naja kaouthia*, neurotoxin. Journal of Proteomics 72(2):270-282.
- Kumar, S., D. V. Malhotra, A. K. Sangwan, P. Goel, A. Kumar, and S. Kumar. 2007. Infectivity rate and
 transmission potential of *Hyalomma anatolicum anatolicum* ticks for *Babesia equi* infection.
- 25 Veterinary Parasitology 144:338-343.
- Kunz, S. E., and D. H. Kemp. 1994. Insecticides and acaricides: resistance and environmental impact. OIE
 Revue Scientifique et Technique 13(4):1249-1286.
- 28 Kunz, T. H., and D. P. Jones. 2000. *Pteropus vampyrus*. Mammalian Species 642:1-6.
- 29 Kuraishi, N., M. Matsui, and H. Ota. 2009. Estimation of the origin of *Polypedates leucomystax*
- 30 (Amphibia: Anura: Rhacophoridae) introduced to the Ryukyu archipelago, Japan. Pacific Science
- 31 63(3):317-325.

- Kurkela, S., O. Rätti, E. Huhtamo, N. Y. Uzcátegui, J. P. Nuorti, J. Laakkonen, T. Manni, P. Helle, A. Vaheri,
 and O. Vapalahti. 2008. Sindbis virus infection in resident birds, migratory birds, and humans,
- 3 Finland. Emerging Infectious Diseases 14(1):41-47.
- Kurle, C. M., D. A. Croll, and B. R. Tershy. 2008. Introduced rats indirectly change marine rocky intertidal
 communities from algae- to invertebrate-dominated. Proceedings of the National Academy of
 Sciences 105(10):3800-3804.
- Kuzmin, I. V., M. Niezgoda, R. Franka, B. Agwanda, W. Markotter, R. F. Breiman, W. J. Shieh, S. R. Zaki,
 and C. E. Rupprecht. 2010. Marburg virus in fruit bat, Kenya. Emerging Infectious Diseases 16(2):352354.
- Kuzmin, S., I. Maslova, B. Tuniyev, M. Matsui, L. Pipeng, and Y. Kaneko. 2004. International Union for
 Conservation of Nature. *Pelophylax nigromaculatus*. Retrieved October 15, 2010 from
- 12 http://www.iucnredlist.org/apps/redlist/details/58679/0
- Kyes, R. C. 1993. Survey of the long-tailed macaques introduced onto Tinjil Island, Indonesia. American
 Journal of Primatology 31:77-83.
- 15 Kyowa Shipping Company. 2010a. Saipan, Guam/Micronesia service. March 23.
- Kyowa Shipping Company. 2010b. Shipping schedule. Retrieved April 1, 2010 from http://www.kyowa line.co.jp/
- 18 LaBonte, J. R., A. D. Mudge, and K. J. R. Johnson. 2005. Nonindigenous woodboring Coleoptera
- 19 (Cerambycidae, Curculionidae: Scolytinae) new to Oregon and Washington, 1999-2002:
- 20 Consequences of the intracontinental movement of raw wood products and solid wood packing
- 21 materials. Proceedings of the Entomological Society of Washington 107(3):554-564.
- Lafferty, K. D., and C. J. Page. 1997. Predation on the endangered tidewater goby, *Eucyclogobias newberryi*, by the introduced African clawed frog, *Xenopus laevis*, with notes on the frog's parasites.
 Copeia 1997:589-592.
- Laird, M. 1947. Reactions of mosquitoes to the aircraft environment. Transactions of the Royal Society
 of New Zealand 77(1):93-114.
- 27 Lam, S. K. 2003. Nipah virus–A potential agent of bioterrorism? Antiviral Research 57(1-2):113-119.
- Lamb, E. M., S. Adkins, K. D. Shuler, and P. D. Roberts. 2001. Pepper mild mottle virus. University of
 Florida IFAS Extension Fact Sheet. HS-808.
- Lamberts, M., and J. H. Crane. 1990. Tropical fruits. Pages 337-355 in J. Janick and J. E. Simon, editors.
 Advances in new crops. Timber Press. Portland, OR.

- Lambrechts, L., T. W. Scott, and D. J. Gubler. 2010. Consequences of the expanding global distribution of
 Aedes albopictus for dengue virus transmission. PLoS Neglected Tropical Diseases 4(5):1-9.
- Lamche, G., P. I. Whelan, and H. Espinoza. 2004. Exotic mosquitoes detected in tyres at East Arm Wharf,
 Darwin NT, 1 December 2003. Northern Territory Disease Control Bulletin 11(1):4-6.
- Lampe, K. F. 1986. Dermatitis-producing plants of South Florida and Hawai'i. Clinics in Dermatology
 4(2):83-93.
- Lanciotti, R. S., O. L. Kosoy, J. J. Laven, J. O. Velez, A. J. Lambert, A. J. Johnson, S. M. Stanfield, and M. R.
 Duffy. 2008. Genetic and serologic properties of Zika virus associated with an epidemic, Yap State,
 Micronesia, 2007. Emerging Infectious Diseases 14(8):1232-1239.
- Landry, J. F. 2007. Taxonomic review of the leek moth genus *Acrolepiopsis* (Lepidoptera: Acrolepiidae) in
 North America. Canadian Entomologist 139(3):319-353.
- LaRosa, A. M. 2010. Forest health 2009 highlights. United States Department of Agriculture, Forest
 Service, Pacific Southwest Region and Institute of Pacific Islands Forestry.
- Larson, B., and J. H. Frank. 2009. Mexican bromeliad weevil (suggested common name), *Metamasius callizona* (Chevrolat) (Insecta: Coleoptera: Curculionidae: Dryophthorinae).
- 16 Lau, M. W. N., C. Wenhao, Y. Datong, and A. Ohler. 2004. International Union for Conservation of
- 17 Nature. *Polypedates megacephalus*. Retrieved June 23, 2010 from
- 18 http://www.iucnredlist.org/apps/redlist/details/58957/0
- 19 Law-Byerly, C. K. 2010a. Economic Profile. Retrieved January 28, 2010 from
- 20 http://gbguam.com/?pg=vol26_02_feature03
- Law-Byerly, L. 2010b. Marianas Business Journal. Palau domestic airline to service Guam. Retrieved July
 27, 2010 from http://pidp.eastwestcenter.org/pireport/2010/May/05-26-12.htm
- 23 Lawson-Balagbo, L. M., M. G. C. Gondim Jr., G. J. de Moraes, R. Hanna, and P. Schausberger. 2007.
- Refuge use by the coconut mite *Aceria guerreronis*: fine scale distribution and association with other
 mites under the perianth. Biological Control 43(1):102-110.
- Layne Jr., J. R., M. A. Romano, and S. I. Guttman. 1989. Responses to desiccation of the treefrogs *Hyla cinerea* and *H. gratiosa* and their natural hybrids. American Midland Naturalist 121(1):61-67.
- Lazell, J., J. Kolby, Y. Lin, D. Zhuang, and W. Lu. 1999. Reptiles and amphibians from Nan Ao Island, China.
 Yale University, Peabody Museum of Natural History. No. 217. 15 pp.
- 30 Lazell Jr., J. D. 1989. Wildlife of the Florida Keys: A natural history. Island Press, Washington, DC.

- Lee, J. C., D. Clayton, S. Eisenstein, and I. Perez. 1989. The reproductive cycle of *Anolis sagrei* in southern
 Florida. Copeia 1989(4):930-937.
- Lee, Y. F., Y. M. Kuo, Y. H. Lin, W. C. Chu, H. H. Wang, and S. H. Wu. 2006. Composition, diversity, and
 spatial relationships of Anurans following wetland restoration in a managed tropical forest.
 Zoological Science 23(10):883-891.
- Leighton, F. A., and R. A. Heckert. 2007. Newcastle disease and related avian paramyxoviruses. in N. J.
 Thomas, D. B. Hunter, and C. T. Atkinson, editors. Infectious diseases of wild birds. Blackwell
- 8 Publishing. Ames, Iowa.
- Leighton, P. A., J. A. Horrocks, and D. L. Kramer. 2009. How depth alters detection and capture of buried
 prey: Exploitation of sea turtle eggs by mongooses. Behavioral Ecology published online.
- Leis, S. A., D. M. Engle, D. M. Leslie Jr., and J. S. Fehmi. 2005. Effects of short- and long-term disturbance
 resulting from military maneuvers on vegetation and soils in a mixed prairie area. Environmental
 Management 36(6):849-861.
- Lemke, T. O. 1986. Distribution and status of the sheath-tailed bat (*Emballonura semicaudata*) in the
 Mariana Islands. Journal of Mammalogy 67(4):743-746.
- Lennon, A. M., M. M. Aiton, and B. D. Harrison. 1987. Purification and properties of cassava green
 mottle, a previously undescribed virus from the Solomon Islands. Annals of Applied Biology
 110(3):545-555.
- 19 Leroy, E. M., A. Epelboin, V. Mondonge, X. Pourrut, J. P. Gonzalez, J. J. Muyembe-Tamfum, and P.
- 20 Formenty. 2009. Human Ebola outbreak resulting from direct exposure to fruit bats in Luebo,
- 21 Democratic Republic of Congo, 2007. Vector-Borne and Zoonotic Diseases 9(6):723-728.
- Leroy, E. M., B. Kumulungui, X. Pourrut, P. Rouquet, A. Hassanin, P. Yaba, A. Délicat, J. T. Paweska, J. P.
 Gonzalez, and R. Swanepoel. 2005. Fruit bats as reservoirs of Ebola virus. Nature 438(7068):575-576.
- Lesne, P. 1904. Supplément au synopsis du Bostrychides paléarctiques. L'Abeille 30(12):153-168.
- Lester, P. J., K. L. Abbott, M. Sarty, and K. C. Burns. 2009. Competitive assembly of South Pacific invasive
 ant communities. BMC Ecology 9(3):Published online.
- Lever, C. 1985. Naturalized mammals of the world. Longman Scientific and Technical, Essex, GreatBritain.
- Lever, C. 1987. Naturalized birds of the world. Longman Scientific and Technical, Essex, England.
- Lever, C. 1994. Naturalized animals: the ecology of successfully introduced species. Poyser Natural
 History, London, Great Britian.

- Lever, C. 2001. The cane toad: The history and ecology of a successful colonist. Westbury Academic and
 Scientific Publishing, West Yorkshire, England. 289 pp.
- Lever, C. 2003. Naturalized reptiles and amphibians of the world. Oxford University Press, New York City,
 New York.
- Levine, J. M., and C. M. D'Antonio. 2003. Forecasting biological invasions with increasing international
 trade. Conservation Biology 17:322-326.
- Leviton, A. E., G. O. U. Wogan, M. S. Koo, G. R. Zug, R. S. Lucas, and J. V. Vindum. 2003. The dangerously
 venomous snakes of Myanmar illustrated checklist with keys. Proceedings of the California Academy
 of Sciences 54(24):407-462.
- Lewin, V., and G. Lewin. 1984. The Kalij pheasant, a newly established game bird on the island of
 Hawai'i. Wilson Bulletin 96:634-646.
- Lewin, V., and J. L. Mahrt. 1983. Parasites of Kalij Pheasants (*Lophura leucomelana*) on the island of
 Hawai'i. Pacific Science 37:81-83.
- Lewis, D. S. 2009. Lime swallowtail, chequered swallowtail, citrus swallowtail *Papilio demoleus Lin*naeus
 (Insecta: Lipidoptera [sic]: Papilionidae). University of Florida IFAS Extension Fact Sheet. ENY-444.
- Lewis, T. 1973. Thrips: Their biology, ecology and economic importance. Academic Press, London, United
 Kingdom.
- Lewis, T. 1997. Flight and dispersal. Pages 175-196 in T. Lewis, editor. Thrips as crop pests. CAB
 International. Wallingford, United Kingdom.
- Li, D. M., Q. Y. Liu, D. Z. Yu, J. Z. Zhang, Z. D. Gong, and X. P. Song. 2007. Phylogenetic analysis of
 Bartonella detected in rodent fleas in Yunnan, China. Journal of Wildlife Diseases 43(4):609-617.
- Li, H., P. Q. Trinh, L. Waeyenberge, and M. Moens. 2008. *Bursaphelenchus chengi* sp. n. (Nematoda:
 Parasitaphelenchidae) isolated at Nanjing, China, in packaging wood from Taiwan. Nematology
 10(3):335-346.
- Li, M. W., H. Y. Lin, W. T. Xie, M. J. Gao, Z. W. Huang, J. P. Wu, C. Li, R. Q. Lin, and X. Q. Zhu. 2009.
 Enzootic sparganosis in Guangdong, People's Republic of China. Emerging Infectious Diseases
 15(8):1317-1318.
- Liao, C. T., and W. J. Wang. 1999. The repellent and toxic effect of copper on slug, *Parmarion martensi* (Simroth) (Pulmonata: Helicarionidae). Plant Protection Bulletin 41(1):35-42.
- Liebhold, A. M., T. T. Work, D. G. McCullough, and J. F. Cavey. 2006. Airline baggage as a pathway for
 alien insect species invading the United States. American Entomologist 52(1):48-54.

- Light, L. E. 1991. Habitat selection of *Rana pipiens* and *Rana sylvatica* during exposure to warm and cold
 temperatures. American Midland Naturalist 125(2):259-268.
- 3 Light, P. 1974. Response of anolis lizards to food supplementation in nature. Copeia 1974(1):215-221.
- 4 Lindquist, L., and O. Vapalahti. 2008. Tick-borne encephalitis. Lancet 371:1861-1871.
- Ling, A. E. 1999. Lessons to be learnt from the Nipah virus outbreak in Singapore. Singapore medical
 journal 40(5):331-332.
- Linnebjerg, J. F., D. M. Hansen, N. Bunbery, and J. M. Olesen. 2010. Diet composition of the invasive red whiskered bubul *Pycnonotus jocosus* in Mauritius. Journal of Tropical Ecology 26:347-350.
- 9 Linnebjerg, J. F., D. M. Hansen, and J. M. Olesen. 2009. Gut passage effect of the introduced red-
- whiskered bulbul (*Pycnonotus jocosus*) on germination of invasive plant species in Mauritius. Austral
 Ecology 34:272-277.
- Lins, Z. C., and M. L. Lopes. 1984. Isolation of *Leptospira* from wild forest animals in Amazonian Brazil.
 Transactions of the Royal Society of Tropical Medicine and Hygiene 78:124-126.
- Linsley, E. G. 1963. The characteristics and history of the North American fauna: Longhorned beetles.
 Pages 28-33 in J. A. Moore, editor. Proceedings of the XVI International Congress of Zoology. Vol. 4.
 Specialized Symposia. Washington, DC.
- 17 Linzey, A. V., H. Henttonen, B. Sheftel, and N. Batzaikhan. 2008. International Union for the Conservation
- 18 of Nature. *Myodes rutilus*. Retrieved October 16, 2010 from
- 19 http://www.iucnredlist.org/apps/redlist/details/4975/0
- 20 Lissone, I. 1999. James Cook University. *Tiliqua scincoides*. Retrieved June 24, 2010 from
- 21 http://www.jcu.edu.au/school/tbiol/zoology/herp/Tiliquascincoides.pdf
- Liu, L.-Y., K. Schönitzer, and J.-T. Yang. 2008. A review of the literature on the life history of Bostrichidae
 (Coleoptera). Mitt. Münch. Ent. Ges. 98:91-97.
- Liu, Y., X. C. Li, and D. Yu. 2005. High osmotic endurance of tadpole of common giant toad. Sichuan
 Journal of Zoology 24(3):432-435.
- Livo, L. J., G. A. Hammerson, and H. M. Smith. 1998. Summary of amphibians and reptiles introduced
 into Colorado. Northwestern Naturalist 79(1):1-11.
- Lloyd, J. W. 1918. Productive vegetable growing. 3rd edition. J.B. Lippincott Company, Philadelphia,
 Pennsylvania.
- 30 Lobetti, R. 2009. Lowchens Australia. Canine distemper. Retrieved July 16, 2010 from
- 31 http://www.lowchensaustralia.com/health/distemper.htm

- Lobos, G., P. Cattan, and M. Lopez. 1999. Antecedentes de la ecología trófica del sapo africano *Xenopus laevis* en la zona central de Chile. Boletín del Museo Nacional de Historia Natural 48: 7-18.
- Lobos, G., and F. M. Jaksic. 2005. The ongoing invasion of African clawed frogs (*Xenopus laevis*) in Chile:
 Causes of concern. Biodiversity and Conservation 14:429-439.
- 5 Lobos, G., and G. J. Measey. 2002. Invasive populations of *Xenopus laevis* (Daudin) in Chile.
- 6 Herpetological Journal 12:163-168.
- Lockwood, J. L., P. Cassey, and T. Blackburn. 2005. The role of propagule pressure in explaining species
 invasions. Trends in Ecology and Evolution 20:223-228.
- 9 Long, J. L. 1981. Introduced birds of the world. Universe Books, New York City, New York. 528 pp.
- Long, J. L. 2003. Introduced mammals of the world: Their history, distribution and influence. CSIRO
 Publishing, Collingwood, Australia. 612 pp.
- Longcore, T., C. Rich, and L. M. Sullivan. 2009. Critical assessment of claims regarding management of
 feral cats by trap-neuter-return. Conservation Biology 23(4):887-894.
- Lonsdale, W. M. 1999. Global patterns of plant invasions and the concept of invasibility. Ecology
 80(5):1522-1536.
- 16 Looareesuwan, S., C. Viravan, and D. A. Warrell. 1988. Factors contibuting to fatal snake bite in the rural
- tropics: Analysis of 46 cases in Thailand. Transactions of the Royal Society of Tropical Medicine and
 Hygiene 82:930-934.
- 19 Loope, L. L. 1997. *Miconia calvescens*. Hawai'ian Ecosystems at Risk Project. March 29.
- Loope, L. L., F. G. Howarth, F. Kraus, and T. K. Pratt. 2001. Newly emergent and future threats of alien
 species to pacific birds and ecosystems. Studies in Avian Biology 22:291-304.
- Losos, J. B., T. W. Schoener, and D. A. Spiller. 2003. Effect of immersion in seawater on egg survival in
 the lizard *Anolis sagrei*. Oecologia 137(3):360-362.
- Lounibos, L. P. 2002. Invasions by insect vectors of human disease. Annual Review of Entomology
 47:233-266.
- 26 Lovgren, S. 2005. National Geographic News. Python-tracking puppy trains to patrol Everglades.
- 27 Retrieved May 12, 2010 from
- 28 http://news.nationalgeographic.com/news/2005/02/0203_050203_everglades.html
- Lowe, S., M. Browne, S. Boudjelas, and M. De Poorter. 2000. 100 of the world's worst invasive alien
- 30 species: A selection from the global invasive species database. International Union for Conservation
- 31 of Nature, Invasive Species Specialist Group, Auckland, New Zealand.

- 1 Lowther, P. E., and C. L. Cink. 2006. Cornell Laboratory of Ornithology. House sparrow (*Passer*
- 2 *domesticus*). Retrieved August 17, 2010 from http://bna.birds.cornell.edu/bna/species/012
- 3 Lozano, J. C. 1986. Cassava bacterial blight: a manageable disease. Plant Disease 70(12):1089-1093.
- Lozon, J. D., and H. J. MacIsaac. 1997. Biological invasions: Are they dependent on disturbance?
 Environmental Reviews 5(2):131-144.
- Lu, J. Z., E. S. Weng, X. W. Wu, E. Weber, B. Zhao, and B. Li. 2007. Potential distribution of *Solidago canadensis* in China. 45 5(670-674).
- Lu, Z., M. Bröker, and G. Liang. 2008. Tick-borne encephalitis in mainland China. Vector-Borne and
 Zoonotic Diseases 8(5):713-720.
- Lujan, D. T., and G. J. Wiles. 1997. Population size and distribution of wild pigs on Guam (1460). Division
 of Aquatic and Wildlife Research. Guam Department of Agriculture. Project no. W-1R-8, Sub-project
 no. W-1, Study no. 2, Job no. 1. 3 pp.
- Lv, C., L. Zhang, R. Wang, F. Jian, S. Zhang, C. Ning, H. Wang, C. Feng, X. Wang, X. Ren, M. Qi, and L. Xiao.
 2009. *Cryptosporidium* spp. in wild, laboratory, and pet rodents in China: Prevalence and molecular
 characterization. Applied and Environmental Microbiology 75(24):7692-7699.
- Lv, S., Y. Zhang, P. Steinmann, and X. N. Zhou. 2008. Emerging angiostrongyliasis in mainland China.
 Emerging Infectious Diseases 14(1):161-164.
- 18 Macdonald, S. 2010. Wall skink. Retrieved August 3, 2010 from
- 19 http://www.reptilesdownunder.com/arod/reptilia/Squamata/Scincidae/Cryptoblepharus/virgatus
- 20 Mack, R. 2003. Use of steam heat to control an invasive hitchhiking snail, *Cernuella cisalpina*, on
- imported military shipping containers. Annual international research conference on methyl bromide
 alternatives and emissions reductions. San Diego, California.
- Mack, R. N., and W. M. Lonsdale. 2001. Humans as global plant dispersers: Getting more than we
 bargained for. Bioscience 51(2):95-102.
- Mack, R. N., D. Simberloff, W. M. Lonsdale, H. Evans, M. Clout, and F. A. Bazzaz. 2000. Biotic invasions:
 Causes, epidemiology, global consequences, and control. Ecological Applications 10(3):689-710.
- Mackenzie, J. 2007. Japanese encephalitis virus: The geographic distribution, incidence, and spread of a
 virus with a propensity to emerge in new areas. Perspectives in Medical Virology 16:201-268.
- Mackenzie, J. S., K. B. Chua, P. W. Daniels, B. T. Eaton, H. E. Field, R. A. Hall, K. Halpin, C. A. Johansen, P.
 D. Kirkland, S. K. Lam, P. McMinn, D. J. Nisbet, R. Paru, A. T. Pyke, S. A. Ritchie, P. Siba, D. W. Smith,

- G. A. Smith, A. F. van den Hurk, L. F. Wang, and D. T. Williams. 2001. Emerging viral diseases of
 Southeast Asia and the Western Pacific. Emerging Infectious Diseases 7(3):497-504.
- Mackenzie, J. S., H. E. Field, and K. J. Guyatt. 2003. Managing emerging diseases borne by fruit bats
 (flying foxes), with particular reference to henipaviruses and Australian bat lyssavirus. Journal of
 Applied Microbiology Symposium Supplement 94(32):59S-69S.
- Mackenzie, J. S., D. J. Gubler, and L. R. Petersen. 2004. Emerging flaviviruses: The spread and resurgence
 of Japanese encephalitis, West Nile and dengue viruses. Nature Medicine 10(12 Suppl.).
- Mackie, A., N. Hammond, and S. Kumar. 2007. Banana blood disease–blood disease bacterium: Exotic
 threat to Western Australia. Western Australia Department of Agriculture and Food. Factsheet. 186.
- Madden, K. 2003. West Nile virus infection and its neurological manifestations. Clinical Medicine &
 Research 1(2):145-150.
- MAF. Check clean dispatch: Your guide for exporting sea containers to New Zealand. New Zealand
 Ministry of Agriculture and Forestry Biosecurity Authority. 6 pp.
- MAF. 2003. Tiakina Aotearoa–Protect New Zealand: The biosecurity strategy for New Zealand. Ministry
 of Agriculture and Forestry, Wellington, New Zealand. 63 pp.
- Magnaye, L. V., and R. V. Valmayor. 1995. BBTV, CMV and other viruses affecting banana in Asia and the
 Pacific. Food and Fertilizer Technology Center Extension Bulletin. 418.
- 18 Magnino, S., D. Haag-Wackernagel, I. Geigenfeind, S. Helmecke, A. Dovč, E. Prukner-Radovčić, E.
- 19 Residbegović, V. Ilieski, K. Laroucau, M. Donati, S. Martinov, and E. F. Kaleta. 2009. Chlamydial
- 20 infections in feral pigeons in Europe: Review of data and focus on public health implications.
- 21 Veterinary Microbiology 135(1-2):54-67.
- Mahoney, M. J., D. S. M. Parks, and G. M. Fellers. 2003. *Uta stansburiana* and *Elgaria multicarinata* on
 the California Channel Islands: Natural dispersal or artificial introduction? Journal of Herpetology
 37(3):586-591.
- 25 Mahrdt, C. R. 1998. Geographic distribution: *Tarentola mauritianica*. Herpetological Review 29(1):52.
- Main, A. R., and P. J. Bentley. 1964. Water relations of Australian burrowing frogs and tree frogs. Ecology
 45(2):379-382.
- Mair, N. S. 1973. Yersiniosis in wildlife and its public health implications. Journal of Wildlife Diseases
 9(1):64-71.
- Maktar, N. H., S. Kamis, F. Z. M. Yusof, and N. H. Hussain. 2008. *Erwinia papayae* causing papaya dieback
 in Malaysia. Plant Pathology 57(4):774.

- Malaysia CLR. 2006. Fisheries Act 1985 incorporating all amendments up to 1 January 2006. Malaysia,
 The Commissioner of Law Revision. 54 pp.
- Malhotra, A., R. S. Thorpe, E. Hypolite, and A. James. 2007. A report on the status of the herpetofauna of
 the Commonwealth of Dominica, West Indies. Applied Herpetology 4(2):177-194.
- Mandl, C. W. 2005. Steps of the tick-borne encephalitis virus replication cycle that affect
 neuropathogenesis. Virus Research 111(2 Spec. Iss.):161-174.
- Mandon-Dalger, I., P. Clergeau, J. Tassin, J. Rivière, and S. Gatti. 2004. Relationships between alien
 plants and an alien bird species on Reunion Island. Journal of Tropical Ecology 20:635-642.
- Mansfield, K. L., N. Johnson, L. P. Phipps, J. R. Stephenson, A. R. Fooks, and T. Solomon. 2009. Tick-borne
 encephalitis virus–A review of an emerging zoonosis. Journal of General Virology 90(8):1781-1794.
- 11 Mariana Express Lines. 2010a. East Micronesia long term sailing schedule. March 29.
- 12 Mariana Express Lines. 2010b. MXS islands service. March 3.
- 13 Marler, T., J. Haynes, and A. Lindstrom. 2006. International Union for Conservation of Nature and
- 14 Natural Resources. *Cycas micronesica*. Retrieved May 11, 2010 from
- 15 http://www.iucnredlist.org/apps/redlist/details/61316/0
- 16 Marsh, R. E. 1994. Roof rats. Cooperative Extension Division, Institute of Agriculture and Natural
- 17 Resources, University of Nebraska–Lincoln; United States Department of Agriculture, Animal and
- 18 Plant Health Inspection Service, Animal Damage Control; and Great Plains Agricultural Council,
- 19 Wildlife Committee.
- Marshall, A. G. 1985. Old world phytogphagous bats (Megachiroptera) and their food plants: A survey.
 Zoological Journal of the Linnean Society 83:351-369.
- Marshall Islands Journal. 2008. Bellu puts post office into auditable state. The Marshall Islands Journal.
 November 7, 2008.
- 24 Martin, C. 2007. Promoting awareness, knowledge and good intentions. Pages 57-62 in G. W. Witmer,
- 25 W. C. Pitt, and K. A. Fagerstone, editors. Managing vertebrate invasive species: Proceedings of an
- 26 international symposium. United States Department of Agriculture, Animal and Plant Health
- 27 Inspection Service, Wildlife Services, National Wildlife Research Center, Fort Collins, Colorado.
- 28 Martin, J. H. 2001. Description of an invasive new species of Neotropical aleurodicine whitefly
- 29 (Hemiptera: Aleyrodidae)-a case of complete or partial misidentification? Bulletin of Entomological
- 30 Research 91(2):101-107.

- Martin, J. H., D. Mifsud, and C. Rapisarda. 2000. The whiteflies (Hemiptera: Aleyrodidae) of Europe and
 the Mediterranean Basin. Bulletin of Entomological Research 90(5):407-448.
- Martin, R. A., and D. W. Pfennig. 2010. Field and experimental evidence that competition and ecological
 opportunity promote resource polymorphism. Biological Journal of the Linnean Society 100(1):73–88.
- Martínez-Morales, M. A., and A. D. Cuarón. 1999. *Boa constrictor*, an introduced predator threatening
 the endemic fauna on Cozumel Island, Mexico. Biodiversity and Conservation 8(7):957-963.
- Martinez, J. A. 2010. Personal communication between James Martinez, President of the Guam
 Contractors Association, and Lisa Kohl regarding migrant construction workers on Guam. March 1,
 2010.
- Martins, T. L. F., M. D. L. Brooke, G. M. Hilton, S. Farnsworth, J. Gould, and D. J. Pain. 2006. Costing
 eradication of alien mammals from islands. Animal Conservation 9:439-444.
- 12 Maryland DoA, and NASAC. Date ?. Guam regulations. Maryland Department of Agriculture and The
- 13 National Association of State Aquaculture Coordinators and The Joint Subcommittee on Aquaculture.13 pp.
- Maryland DoA, and NASAC. Date ?. Hawai'i regulations. Maryland Department of Agriculture and The
 National Association of State Aquaculture Coordinators and The Joint Subcommittee on Aquaculture.
- 17 Maryland DoA, and NASAC. 1995. State/territory permits and regulations impacting the aquaculture
- industry. Maryland Department of Agriculture and The National Association of State AquacultureCoordinators.
- Mas-Coma, M. S., J. G. Esteban, and M. D. Bargues. 1999. Epidemiology of human fascioliasis: A review
 and proposed new classification. Bulletin of the World Health Organization 77(4):340-346.
- Masterson, J. 2007. Smithsonian Marine Station. *Anolis sagrei*. Retrieved November 2, 2010 from
 http://www.sms.si.edu/irlspec/anolis_sagrei.htm
- Masumoto, M., and S. Okajima. 2004. A new record of *Frankliniella cephalica* (Thysanoptera, Thripidae)
 from Japan. Japanese Journal of Applied Entomology and Zoology 48(3):225-226.
- Mathew, G. 1987. Insect borers of commercially important stored timber in the state of Kerala, India.
 Journal of Stored Products Research 23(4):185-190.
- 28 Matson. 2006. Ocean services. Retrieved October 30, 2009 from
- 29 http://www.matson.com/matnav/index.html
- 30 Matson. 2010a. Guam intermodal service. March 29.
- 31 Matson. 2010b. Micronesian Islands schedule. March 29.

- Mattingly, W. B., and B. C. Jayne. 2004. Resource use in arboreal habitats: Structure affects locomotion
 of four ecomorphs of *Anolis* lizards. Ecology 85(4):1111-1124.
- Mauldin, J. K. 1984. A review of the most important termites and wood-destroying beetles in the United
 States. Biodeterioration 6:667-671.
- Mauldin, R. E., and P. J. Savarie. 2010. Acetaminophen as an oral toxicant for Nile monitor lizards
 (*Varanus nilotucus*) and Burmese pythons (*Python molurus bivittatus*). Wildlife Research 37:215-222.
- Mayfield, A. E. I., J. E. Peña, J. H. Crane, J. A. Smith, C. L. Branch, E. D. Ottoson, and M. Hughes. 2008.
 Ability of the redbay ambrosia beetle (Coleoptera: Curculionidae: Scolytinae) to bore into young
 avocado (Lauraceae) plants and transmit the laurel wilt pathogen (*Raffaelea* sp.). Florida
- 10 Entomologist 91(3):485-487.
- Mc Donnell, R. J., T. D. Paine, and M. J. Gormally. 2009. Slugs: A guide to the invasive and native fauna of
 California. University of California Division of Agriculture and Natural Resources Publication. 8336.
- McBride, W. J. H., J. P. Hanson, R. Miller, and D. Wenck. 2007. Severe spotted fever group rickettsiosis,
 Australia. Emerging Infectious Diseases 13(11):1742-1744.
- McCoid, M. J. 1996. Effect of typhoons on the lizard community of a shelf atoll. Atoll Research Bulletin
 439(435-442):4-5.
- McConnell, J. 2010. Collection, evaluation and culture of ornamental plants in Guam. University ofGuam.
- 19 McCoy, M. 2006. Reptiles of the Solomon Islands. Pensoft, Sofia, Bulgaria. 148 pp.
- McCue, M. D. 2008. Fatty acid analyses may provide insight into the progression of starvation among
 squamate reptiles. Comparative Biochemistry and Physiology 151:239-246.
- 22 McCullough, D. G., T. M. Poland, D. Cappaert, E. L. Clark, I. Fraser, V. Mastro, S. Smith, and C. Pell. 2007.
- 23 Effects of chipping, grinding, and heat on survival of emerald ash borer, *Agrilus planipennis*
- 24 (Coleoptera: Buprestidae), in chips. Journal of Economic Entomology 100(4):1304-1315.
- McCullough, D. G., T. T. Work, J. F. Cavey, A. M. Liebhold, and D. Marshall. 2006. Interceptions of
 nonindigenous plant pests at US ports of entry and border crossings over a 17-year period. Biological
 Invasions 8(4):611-630.
- McDowell, R. V., and C. J. Krass. 1992. On the California border, exotic pests pose growing problem for
 California. California Agriculture 46(1):6-12.
- McGinty, A., and R. Machen. 1993. Reducing livestock losses to toxic plants. Texas A&M University,
 Texas Agricultural Extension Service. Extension Bulletin. B-1499.

- McGlynn, T. P. 1999. The worldwide transfer of ants: Geographical distribution and ecological invasions.
 Journal of Biogeography 26(3):535-548.
- McKee, G. J., R. E. Goodhue, F. G. Zalom, C. A. Carter, and J. A. Chalfant. 2009. Population dynamics and
 the economics of invasive species management: the greenhouse whitefly in California-grown
 strawberries. Journal of Environmental Management 90(1):561-570.
- McKenzie, R. A., and T. R. Armstrong. 1986. Poisoning of cattle by *Bryophyllum* plants. Queensland
 Agricultural Journal 112(3):105-108.
- 8 McKeown, S., and R. G. Webb. 1982. Softshell turtles in Hawai'i. Journal of Herpetology 16:107-111.
- McLean, R. G., and S. R. Ubico. 2007. Arboviruses in birds. Pages 17-62 in N. J. Thomas, D. B. Hunter, and
 C. T. Atkinson, editors. Infectious diseases of wild birds. Blackwell Publishing. Ames, Iowa.
- 11 McLean, R. G., S. R. Ubico, D. Bourne, and N. Komar. 2002. West Nile virus in livestock and wildlife.
- 12 Current Topics in Microbiology and Immunology 267:271-308.

McLennan, J. A., M. A. Potter, H. A. Robertson, G. C. Wake, R. Colbourne, L. Dew, L. Joyce, A. J. McCann,
J. Miles, P. J. Miller, and J. Reid. 1996. Role of predation in the decline of kiwi, *Apteryx* spp., in New
Zealand. New Zealand Journal of Ecology 20:27-35.

- 16 McManus, J. J. 1974. *Didelphis virginiana*. Mammalian Species 40:1-6.
- McNeely, J. A., editor. 2001. The great reshuffling: Human dimensions of invasive alien species. IUCN–
 The World Conservation Union. Gland, Switzerland and Cambridge, United Kingdom. 242 pp.

Medeiros, A. C., L. L. Loope, P. Conant, and S. McElvaney. 1997. Status, ecology, and management of the
 invasive plant, *Miconia calvescens* DC (Melastomataceae) in the Hawai'ian Islands. Bishop Museum
 Occasional Papers 48:23-36.

- Meerburg, B. G., G. R. Singleton, and A. Kijlstra. 2009. Rodent-borne diseases and their risks for public
 health. Critical Reviews in Microbiology 35(3):221-270.
- Mehrtens, J. M. 1987. Living snakes of the world in color. Sterling Publishing Company, New York City,
 New York. 480 pp.
- Meier, A. J., R. E. Noble, and H. A. Raffaele. 1989. The birds of Desecheo Island, Puerto Rico, including a
 new record for Puerto Rican territory. Caribbean Journal of Science 25:24-29.
- 28 Meinke, L. J., T. W. Sappington, D. W. Onstad, T. Guillemaud, N. J. Miller, J. Komáromi, N. Levay, L.
- 29 Furlan, J. Kiss, and F. Toth. 2009. Western corn rootworm (*Diabrotica virgifera virgifera* LeConte)
- 30 population dynamics. Agricultural and Forest Entomology 11(1):29-46.

1 Meissner, H., A. Lemay, C. Bertone, K. Schwartzburg, L. Ferguson, and L. Newton. 2009. Evaluation of

- 2 pathways for exotic plant pest movement into and within the greater Caribbean region. Caribbean
- 3 Invasive Species Working Group and United States Department of Agriculture, Animal and Plant
- 4 Health Inspection Service, Plant Protection and Quarantine, Center for Plant Health Science and
- 5 Technology, Plant Epidemiology and Risk Analysis Laboratory. January 9, 2009. Revised June 4, 2009.
- 6 Meissner, H. E., R. G. Ahern, and J. Gauthier. 2010. Trip report from site visits to Guam, Palau, Pohnpei,
- 7 and Chuuk. United States Department of Agriculture, Animal and Plant Health Inspection Service,
- Plant Protection and Quarantine, Center for Plant Health Science and Technology. January 19-29,
 2010.
- 10 Melton, W. 2009. Personal communication between William Melton, DeCA Central Distribution
- Manager, Guam, and the USDA-APHIS Veterinary Services Guam risk assessment subteam. November9, 2009.
- Melzer, M. J., D. Y. Ogata, S. K. Fukuda, R. Shimabuku, W. B. Borth, D. M. Sether, and J. S. Hu. 2010. First
 report of tomato yellow leaf curl virus in Hawai'i. Plant Disease 94(5):641.
- Merfalen, D. 2010. Personal communication by Major Darlene Merfalen, Guam Customs and
 Quarantine. January 22, 2010.
- Mermin, J., L. Hutwagner, D. Vugia, S. Shallow, P. Daily, J. Bender, J. Koehler, R. Marcus, and F. J. Angulo.
 2004. Reptiles, amphibians, and human *Salmonella* infection: A population-based, case-control study.
 Clinical Infectious Diseases 38(s3):S253-S261.
- Mermin, J. H., B. Hoar, and F. J. Angulo. 1997. Iguanas and *Salmonella marina* infection in children: A
 reflection of the increasing incidence of reptile-associated salmonellosis in the United States.
 Pediatrics 99:399-402.
- Merton, D., G. Climo, V. Laboudallon, S. Robert, and C. Mander. 2002. Alien mammal eradication and
 quarantine on inhabited islands in the Seychelles. Pages 182-198 in C. R. Veitch and M. N. Clout,
 editors. Turning the tide: The eradication of invasive species. IUCN SSC Invasive Species Specialist
 Group, Gland, Switzerland and Cambridge, United Kingdom.
- Meshaka Jr., W., R. M. Clouse, and L. McMahon. 1997. Diet of the tokay gecko (*Gekko gecko*) in
 Southern Florida. Florida Field Naturalist 25(3):105-107.
- Mesquita, D. O., and G. R. Colli. 2003. Geographical variation in the ecology of populations of some
 Brazilian species of *Cnemidophorus* (Squamata, Teiidae). Copeia 2:285-298.
- Messing, R. H., M. N. Tremblay, E. B. Mondor, R. G. Foottit, and K. S. Pike. 2007. Invasive aphids attack
 native Hawai'ian plants. Biological Invasions 9(5):601-607.

- Messing, R. H., and M. G. Wright. 2006. Biological control of invasive species: solution or pollution?
 Frontiers in Ecology and the Environment 4(3):132-140.
- Meyer, J. Y. 1996. Status of *Miconia calvescens* (Melastomataceae), a dominant invasive tree in the
 Society Islands (French Polynesia). Pacific Science 50(1):66-76.
- Meyer, J. Y., and J. Florence. 1996. Tahiti's native flora endangered by the invasion of *Miconia calvescens* DC. (*Melastomataceae*). Journal of Biogeography 23:775-781.
- Meyerson, L. A., and H. A. Mooney. 2007. Invasive alien species in an era of globalization. Frontiers in
 Ecology and the Environment 5(4):199-208.
- 9 Michael, D. R., R. B. Cunningham, and D. B. Lindenmayer. 2010. Microhabitat relationships among five
 10 lizard species associated with granite outcrops in fragmented agricultural landscapes of South-
- 11 eastern Australia. Austral Ecology.
- 12 Michaels, D. 2005. The cute, the hairy, and the scaly: Pests that ground 747s–delays cost carriers
- 13 millions. Retrieved July 27, 2010 from http://744.hoppie.nl/forum.cgi/noframes/read/7970 and
- 14 http://online.wsj.com/article/SB113418072570819157.html
- Michel, B., J. Étienne, and T. Ovarbury. 2008. A new invasive thrips in the French Antilles: *Holopothrips tabebuia* (Thys., Phlaeothripidae). Bulletin de la Société Entomologique de France 113(4):419-420.
- Mickleburgh, S. P., A. M. Hutson, and P. A. Racey. 2002. A review of the global conservation status of
 bats. Oryx 36(1):18-34.
- Micronesia Challenge. 2009. Preserving biodiversity in Micronesia. Retrieved July 27, 2010 from
 http://micronesiachallenge.org/about-us/
- Mienis, H. K. 1999. How many species of the landsnail genus *Otala* managed to settle in North America?
 American Conchologist 27(2):13.
- Migeon, A., and F. Dorkeld. 2010. INRA/CBGP/IRD. Spider mites web: A comprehensive database for the
 Tetranychidae. Retrieved March 15, 2010 from
- 25 http://www1.montpellier.inra.fr/CBGP/spmweb/index.php
- 26 Miller, D. R., G. L. Miller, G. S. Hodges, and J. A. Davidson. 2005. Introduced scale insects (Hemiptera:
- Coccoidea) of the United States and their impact on U.S. agriculture. Proceedings of the
 Entomological Society of Washington 107(1):123-158.
- 29 Miller, D. R., G. L. Miller, and G. W. Watson. 2002. Invasive species of mealybugs (Hemiptera:
- 30 Pseudococcidae) and their threat to U.S. agriculture. Proceedings of the Entomological Society of
- 31 Washington 104(4):825-836.

1	Miller, G. L., and D. R. Miller. 2003. Invasive soft scales (Hemiptera: Coccidae) and their threat to U.S.
2	agriculture. Proceedings of the Entomological Society of Washington 105(4):832-846.

- Miller, R. W. 2007. *Rattus tanezumi* in the upland rice terraces of Banaue, Philippines: Demography,
 habitat use, crop damage and yield assessment. University of New South Wales.
- Miller, S., A. Holt, J. Bailey, and S. Machida. 1992. The alien pest species invasion in Hawai'i: background
 study and recommendations for interagency planning. Joint agency report. The Nature Conservancy
 af Hawai'i and the Natural Bacaurasa Defense. Council
- 7 of Hawai'i and the Natural Resources Defense Council.
- 8 Milmo, C., and J. Garman. 2006. The Independent. Bush-meat trade puts Britain at risk of Ebola.
- 9 Retrieved September 15, 2010 from http://www.independent.co.uk/life-style/health-and-
- 10 families/health-news/bushmeat-trade-puts-britain-at-risk-of-ebola-405122.html
- 11 Milner-Gulland, E. J., E. L. Bennett, K. Abernethy, M. Bakarr, E. Bennett, R. Bodmer, J. Brashares, G.
- 12 Cowlishaw, P. Elkan, H. Eves, J. Fa, C. Peres, C. Roberts, J. Robinson, M. Rowcliffe, and D. Wilkie.
- 13 2003. Wild meat: The bigger picture. Trends in Ecology and Evolution 18(7):351-357.
- Ming, J.-G. 1993. Autumn southward 'return' migration of the mosquito *Culex tritaeniorhynchus* in
 China. Medical & Veterinary Entomology 7(4):323-327.
- MIPC. Moreton Island Protection Committee. Reptiles of Moreton Island. Retrieved July 22, 2010 from
 http://www.moretonisland.org.au/Reptiles%20of%20Moreton%20Island.pdf

Misra, V., T. Dumonceaux, J. Dubois, C. Willis, S. Nadin-Davis, A. Severini, A. Wandeler, R. Lindsay, and H.
 Artsob. 2009. Detection of polyoma and corona viruses in bats of Canada. Journal of General Virology 90(8):2015-2022.

- Mitchell, C. J., H. M. Savage, G. C. Smith, S. P. Flood, L. T. Castro, and M. Roppul. 1993. Japanese
 encephalitis on Saipan: A survey of suspected mosquito vectors. American Journal of Tropical
 Medicine and Hygiene 48(4):585-590.
- 24 MNP. 1999. Morwell National Park Online. Item details. Retrieved June 23, 2010 from
- 25 http://morwellnp.pangaean.net/cgi-bin/show_species.cgi?find_this=Saproscincus%20mustelina
- 26 Moerkerk, M. 2006. Risk of weed movement through vehicles, plant and equipment: Results from a
- 27 Victorian study. Pages 458-461 in C. Preston, J. H. Watts, and N. D. Crossman, editors. Fifteenth
- 28 Australian Weeds Conference. Weed Management Society of South Australia, Adelaide, Australia.
- 29 Mohd-Azlan, J., A. Zubaid, and T. H. Kunz. 2001. Distribution, relative abundance, and conservation
- 30 status of the large flying fox, *Pteropus vampyrus*, in peninsular Malaysia: A preliminary assessment.
- Acta Chiropterologica 3(2):149-162.

- Mok, C., and T. J. Iverson. 2000. Expenditure-based segmentation: Taiwanese tourists to Guam. Tourism
 Management 21(3):299-305.
- Monson, C. S., S. A. Banack, and P. A. Cox. 2003. Conservation implications of Chamorro consumption of
 flying foxes as a possible cause of amyotrophic lateral sclerosis-Parkinsonism dementia complex in
 Guam. Conservation Biology 17(3):678-686.
- Montgomery, C. E., R. N. Reed, H. J. Shaw, S. M. Boback, and J. M. Walker. 2007. Distribution, habitat,
 size, and color pattern of *Cnemidophorus lemniscatus* (Sauria: Teiidae) on Cayo Cochino Pequeño,
- 8 Honduras. Southwestern Naturalist 52(1):38-45.
- 9 Moore, A. 2010. Invasive insects on Guam. Micronesia Biosecurity Plan Meeting, Guam. January 20.
- Moore, A., I. Iriarte, and R. Quitugua. 2005. Asian cycad scale *Aulacaspis yasumatsui* Takagi (Homoptera:
 Diaspididae). University of Guam, Cooperative Extension Service, Agriculture and Natural Resources
 Division. Pest Sheet. 2005-01. June 30. 2 pp.
- Moore, G. E., K. D. Burkman, M. N. Carter, and M. R. Peterson. 2001. Causes of death or reasons for
 euthanasia in military working dogs: 927 cases (1993-1996). Journal of the American Veterinary
 Medical Association 219(2):209-214.
- Moore, J. 1961. The frogs of eastern New South Wales. Bulletin of the American Museum of Natural
 History 121(3):149-386.

Moore, R. D., R. A. Griffiths, and A. Román. 2004. Distribution of the Mallorcan midwife toad (Alytes
 muletensis) in relation to landscape topography and introduced predators. Biological Conservation
 116:327-332.

- Mordue, J. E. M. 1971. *Colletotrichum lindemuthianum*. IMI Descriptions of Pathogenic Fungi and
 Bacteria Set 32. 316.
- Morgan, D., H. Kirkbride, K. Hewitt, B. Said, and A. L. Walsh. 2009. Assessing the risk from emerging
 infections. Epidemiology and Infection 137(11):1521-1530.
- Morgan, E. C., W. A. Overholt, and K. A. Langeland. 2004. Wildland weeds: arrowhead vine, *Syngonium podophyllum*. University of Florida IFAS Extension Fact Sheet. ENY-715.
- Morgan, G. S., and C. A. Woods. 1986. Extinction and the zoogeography of West Indian land mammals.
 Biological Journal of the Linnean Society 28:167-203.
- 29 Moriarty, R. 2010. The Sun. Hundreds of passengers were ordered off a plane moments before it was
- due to take off after a huge rat was discovered on board. Retrieved July 27, 2010 from
- 31 http://www.thesun.co.uk/sol/homepage/news/2870674/Rat-on-a-plane-Air-Canada-flight-
- 32 grounded-by-massive-rodent.html

- Moriones, E., and J. Navas-Castillo. 2000. Tomato yellow leaf curl virus, an emerging virus complex
 causing epidemics worldwide. Virus Research 71(1-2):123-134.
- Morley, C. G. 2004. Has the invasive mongoose *Herpestes javanicus* yet reached the island of Taveuni,
 Fiji? Oryx 38(4):457-460.
- 5 Moroń, D., M. Lenda, P. Skórka, H. Szentgyörgyi, J. Settele, and M. Woyciechowski. 2009. Wild pollinator
- 6 communities are negatively affected by invasion of alien goldenrods in grassland landscapes.
- 7 Biological Conservation 142(7):1322-1332.
- Morrison, C., J. M. Hero, and J. Browning. 2004a. Altitudinal variation in the age at maturity, longevity,
 and reproductive lifespan of Anurans in subtropical Queensland. Herpetologica 60(1):34-44.
- Morrison, L. W., S. D. Porter, E. Daniels, and M. D. Korzukhin. 2004b. Potential global range expansion of
 the invasive fire ant, *Solenopsis invicta*. Biological Invasions 6(2):183-191.
- Morrow, A., E. Koney, and I. Heron. 1996. Control of *Amblyomma variegatum* and dermatophilosis on
 local and exotic breeds of cattle in Ghana. Tropical Animal Health and Production 28(0):44S-49S.
- Mortensen, H. S., Y. L. Dupont, and J. M. Olesen. 2008. A snake in paradise: Disturbance of plant
 reproduction following extirpation of bird flower-visitors on Guam. Biological Conservation
 141(8):2146-2154.
- 17 Motooka, P., L. Castro, D. Nelson, G. Nagai, and L. Ching. 2003. Weeds of Hawai'i's pastures and natural
- areas: An identification and management guide. University of Hawai'i at Manoa, College of Tropical
 Agriculture and Human Resources.
- Mouchtouri, V. A., R. Anagnostopoulou, A. Samanidou-Voyadjoglou, K. Theodoridou, C. Hatzoglou, J.
 Kremastinou, and C. Hadjichristodoulou. 2008. Surveillance study of vector species on board
 passenger ships, risk factors related to infestations. BMC Public Health 8:100.
- Moulton, M. P., K. E. Miller, and E. A. Tillman. 2001. Patterns of success among introduced birds in the
 Hawai'ian Islands. Studies in Avian Biology 22:31-46.
- Moulton, M. P., and S. L. Pimm. 1986. Species introductions to Hawai'i. Pages 231-249 in H. A. Mooney
 and J. A. Drake, editors. Ecology of Biological Invasions of North America and Hawai'i. Springer Verlag. New York City, New York
- 28 Mound, L. A., and S. H. Halsey. 1978. Whitefly of the world: A systematic catalogue of the Aleyrodidae
- (Homoptera) with host plant and natural enemy data. British Museum of Natural History/John Wiley
 & Sons, Chichester, United Kingdom.

1	Mound, L. A., and D. A. J. Teulon. 1995. Thysanoptera as phytophagous opportunists. Pages 3-19 in B. L.
2	Parker, M. Skinner, and T. Lewis, editors. Thrips Biology and Management. Plenum Press. New York,
3	New York.

- Mount, A., and C. M. Pickering. 2009. Testing the capacity of clothing to act as a vector for non-native
 seed in protected areas. Journal of Environmental Management 91(1):168-179.
- 6 MPSA. 2010. Military Postal Service Agency. Homepage. Retrieved March 23, 2010 from
 7 http://hqdainet.army.mil/mpsa/
- MSF. 2009. Korea customs and tariff. Korean Ministry of Strategy and Finance, Customs and Tariff
 Bureau. 115 pp.
- Muir, T. J., J. P. Costanzo, and R. E. Lee Jr. 2007. Osmotic and metabolic responses to dehydration and
 urea-loading in a dormant, terrestrially hibernating frog. Journal of Comparative Physiology B:
 Biochemical, Systemic, and Environmental Physiology 177(8):917-926.
- 13 Mukhebi, A. W., T. Chamboko, C. J. O'Callaghan, T. F. Peter, R. L. Kruska, G. F. Medley, S. M. Mahan, and
- B. D. Perry. 1999. An assessment of the economic impact of heartwater (*Cowdria ruminantium*
- 15 infection) and its control in Zimbabwe. Preventive Veterinary Medicine 39(3):173-189.
- Mulugeta, D., and D. E. Stoltenberg. 1997. Increased weed emergence and seed bank depletion by soil
 disturbance in a no-tillage system. Weed Science 45(2):234-241.
- 18 Munger, G. T. 2005. U.S. Department of Agriculture, Forest Service, Rocky Mountain Research Station,
- 19 Fire Sciences Laboratory. *Lygodium* spp. Retrieved March 25, 2010 from
- 20 http://www.fs.fed.us/database/feis/plants/fern/lygspp/all.html
- 21 Murphy, D. D., and B. A. Wilcox. 1986. On island biogeography and conservation. Oikos 47(3):385-387.
- Murphy, R. T. 1983. A postal history cancellation study of the U.S. Pacific islands (including the trust
 territories). American Philatelic Society Inc., State College, Pennsylvania. 362 pp.
- 24 Murray, K., R. Rogers, L. Selvey, P. Selleck, A. Hyatt, A. Gould, L. Gleeson, P. Hooper, and H. Westbury.
- 1995. A novel morbillivirus pneumonia of horses and its transmission to humans. Emerging Infectious
 Diseases 1(1):31-33.
- 27 Museum Victoria. Weasel skink Saproscincus mustelina. Retrieved from
- 28 http://museumvictoria.com.au/discoverycentre/infosheets/lizards-found-in-victoria/weasel-skink/
- 29 Musisi, F. L., F. Jongejan, and R. G. Pegram. 1984. Isolation and transmission of *Theileria mutans*
- 30 (Chisamba) in Zambia. Research in Veterinary Science 36(1):129-131.

- 1 Mwatawala, M. W., M. D. Meyer, R. H. Makundi, and A. P. Maerere. 2006. Seasonality and host
- utilization of the invasive fruit fly, *Bactrocera invadens* (Dipt., Tephritidae) in central Tanzania.
 Journal of Applied Entomology 130(9/10):530-537.
- Nagamine, W. T., and M. E. Epstein. 2007. Chronicles of *Darna pallivitta* (Moore 1877) (Lepidoptera:
 Limacodidae): biology and larval morphology of a new pest in Hawai'i. Pan-Pacific Entomologist
 83(2):120-135.
- Nagano, N., S. Oana, Y. Nagano, and Y. Arakawa. 2006. A severe Salmonella enterica serotype paratyphi
 B infection in a child related to a pet turtle, *Trachemys scripta elegans*. Japanese Journal of Infectious
 Diseases 59(2):132-134.
- Nahar, K., M. G. U. Khan, M. S. Rahman, B. Begum, and M. A. Rashid. 2008. Antimicrobial and cytotoxic
 activities of *Bryophyllum daigremontianum*. Dhaka University Journal of Pharmaceutical Sciences
 7:99-101.
- Nakahara, S. 1997. Annotated list of the *Frankliniella* species of the world (Thysanoptera: Thripidae).
 Contributions on Entomology, International 2(4):355-389.
- Nakahara, S., and R. G. Foottit. 2007. *Frankliniella intonsa* (Trybom) (Thysanoptera: Thripidae), an
 invasive insect in North America. Proceedings of the Entomological Society of Washington
 109(3):733-734.
- Nakao, M., K. Miyamoto, and M. Fukunaga. 1994. Lyme disease spirochetes in Japan: Enzootic
 transmission cycles in birds, rodents, and *Ixodes persulcatus* ticks. Journal of Infectious Diseases
 170(4):878-882.
- Namaghi, H. S. 2010. Mites (Acari: Prostigmata & Mesostigmata) inhabiting green plantings in urban
 environment of north-eastern Iran, including six new records. Munis Entomology and Zoology
 5(1):123-130.
- 24 NAPPO. 2006. North American Plant Protection Organization. Pest of mango, *Rhytidodera bowringii*,
- 25 intercepted at Florida port. Retrieved January 2010, from
- 26 http://www.pestalert.org/viewNewsAlert.cfm?naid=13
- Nasci, R. S., and C. J. Mitchell. 1996. Arbovirus titer variation in field-collected mosquitoes. Journal of the
 American Mosquito Control Association 12(2 Pt 1):167-171.
- 29 National Museum of Natural Science. Digital Taiwan. Pointed-scaled pit viper (Trimeresurus
- 30 *mucrosquamatus*). Retrieved June 24, 2010 from
- 31 http://culture.teldap.tw/culture/index.php?option=com_content&view=article&id=701:pointed-
- 32 scaled-pit-viper-trimeresurus-mucrosquamatus-&catid=148:a-slice-of-wonder&Itemid=209

- 1 NationMaster. 2010. Massive central data source and way to graphically compare nations with data
- 2 from sources such as the CIA World Factbook, UN, and OECD. Retrieved August 12, 2010 from
- 3 http://www.nationmaster.com
- Naugle, D. E., C. L. Aldridge, B. L. Walker, T. E. Cornish, B. J. Moynahan, M. J. Holloran, K. Brown, G. D.
 Johnson, E. T. Schmidtmann, R. T. Mayer, C. Y. Kato, M. R. Matchett, T. J. Christiansen, W. E. Cook, T.
 Creekmore, R. D. Falise, E. T. Rinkes, and M. S. Boyce. 2004. West Nile virus: Pending crisis for greater
 sage-grouse. Ecology Letters 7(8):704-713.
- NAVFAC. 2010. Recommended plant list for landscaping on DoD lands on Guam (approved non-natives).
 Naval Facilities Engineering Command.
- Navia, D., and R. S. Mendonça. 2005. Phytophagous mites with potential to become invasive species in
 Brazil. Pages 265-266 in D. V. Alford and G. F. Backhaus, editors. Plant protection and plant health in
 Europe: Introduction and spread of invasive species. Vol. 81. British Crop Production Council. Alton,
 United Kingdom.
- Navia, D., G. J. d. Moraes, G. Roderick, and M. Navajas. 2005. The invasive coconut mite *Aceria guerreronis* (Acari: Eriophyidae): Origin and invasion sources inferred from mitochondrial (16S) and
 nuclear (ITS) sequences. Bulletin of Entomological Research 95(6):505-516.
- Navot, N., E. Pichersky, M. Zeidan, D. Zamir, and H. Czosnek. 1991. Tomato yellow leaf curl virus: A
 whitefly-transmitted geminivirus with a single genomic component. Virology 185(1):151-161.
- NAVSUP. 2004. Food service management general messes. United States Navy, Naval Supply Systems
 Command. No. 486. January. 602 pp.
- 21 Nawadra, S., J. Polglaze, I. Le Provost, T. Hayes, S. Lindsay, B. Paisisi, S. Hillman, and R. Hilliard. 2002.
- 22 Improving ships' waste management in Pacific islands ports. Pacific Ocean Pollution Prevention
- 23 Programme. South Pacific Regional Environment Programme and South Pacific Regional Environment
- 24 Programme, Apia, Samoa. 343 pp.
- Naylor, R. L. 2000. The economics of alien species invasion. Pages 241-259 in H. A. Mooney and R. J.
 Hobbs, editors. Invasive species in a changing world. Island Press. Washington, DC.
- Naylor, R. L., S. L. Williams, and D. R. Strong. 2001. Aquaculture–A gateway for exotic species. Science
 294(5547):1655-1656.
- NBII. 2010. National Biological Information Infrastructure. Highly Pathogenic Avian Influenza Early
 Detection Data System. Retrieved August 2, 2010 from http://wildlifedisease.nbii.gov/ai/index.jsp
- 31 NEEG. 2005. Epidemiology report on avian influenza in a quarantine premises in Essex. National
- 32 Emergency Epidemiological Group, Department for Environment, Food and Rural Affairs.
- 33 Unpublished report. November 15. 9 pp.

- Neitz, W. O. 1956. Classification, transmission, and biology of piroplasms of domestic animals. Annals of
 the New York Acadamy of Sciences 64(2):56-111.
- 3 Nellis, D. W. 1989. *Herpestes auropunctatus*. Mammalian Species 342:1-6.
- 4 Nellis, D. W., and V. Small. 1983. Mongoose predation on sea turtle eggs and nests. Biotropica
 5 15(2):159-160.
- 6 Nelson, M. G. 2010. Personal communication by Mitch Nelson, USDA-APHIS employee previously
 7 stationed on Guam, concerning movement of military equipment between Guam and Tinian. August
 8 4, 2010.
- 9 Neumann, P., and P. J. Elzen. 2004. The biology of the small hive beetle (*Aethina tumida*, Coleoptera:
 10 Nitidulidae): Gaps in our knowledge of an invasive species. Apidologie 35(3):229-247.
- 11 Newbery, B., and D. N. Jones. 2007. Presence of Asian house gecko *Hemidactylus frenatus* across an

12 urban gradient in Brisbane: Influence of habitat and potential for impact on native gecko species.

13 Pages 59-65 in D. Lunney, P. Eby, P. Hutchings, and S. Burgin, editors. Pest or Guest: The Zoology of

- 14 Overabundance. Royal Zoological Society of New South Wales, Mosman, Australia.
- Newsome, A. E., R. C. Stendell, and J. H. Myers. 1976. Free-watering a wild population of house mice–A
 test of an Australian hypothesis in California. Journal of Mammalogy 57(4):677-686.
- Nga, P. T., M. del Carmen Parquet, V. D. Cuong, S. P. Ma, F. Hasebe, S. Inoue, Y. Makino, M. Takagi, V. S.
 Nam, and K. Morita. 2004. Shift in Japanese encephalitis virus (JEV) genotype circulating in northern
 Vietnam: Implications for frequent introductions of JEV from Southeast Asia to East Asia. Journal of
 General Virology 85(6):1625-1631.
- Nguyen, H. T., and P. I. Whelan. 2007. Detection and elimination of *Aedes albopictus* on cable drums at
 Perkins Shipping. Northern Territory Disease Control Bulletin 14(3):39-41.
- Nichols, J. D., and B. K. Williams. 2006. Monitoring for conservation. Trends in Ecology and Evolution
 21(12):668-673.
- Nikai, T., Y. Komori, K. Imai, and H. Sugihara. 1991. Isolation and characterization of hemorrhagic toxin
 from the venom of *Trimeresurus elegans*. International Journal of Biochemistry 23(1):73-78.
- NISC. 2001. Meeting the invasive species challenge: Management plan. National Invasive SpeciesCouncil.
- 29 NISC. 2005. Five year review of EO 13112 on invasive species. National Invasive Species Council. 44 pp.
- Nishida, G. M., editor. 2002. Hawai'ian terrestrial arthropod checklist. Fourth edition. Bishop Museum
 Press. Honolulu, Hawai'i.

- 1 Nishimura, M. 2005. Estimations of the future amounts of the bite cases and the costs for
- 2 countermeasures caused by *Trimeresurus mucrosquamatus* (*Viperidae*) established in northern
- 3 Okinawa Island. Okinawa Prefectural Institute of Health and Environment 83-87 pp.
- 4 Nitatpattana, N., G. Chauvancy, K. Jumronsawat, T. Poblap, S. Yoksan, and J. P. Gonzalez. 2000.
- 5 Preliminary study on potential circulation of arenaviruses in the rodent population of Nakhon
- 6 Pathom Province, Thailand and their medical importance in an evoluting environment. Southeast
- 7 Asian Journal of Tropical Medicine and Public Health 31(1):62-65.
- NMA. 2007. Netherlands Ministry of Agriculture. Plant inspection tasks referred to agencies. Retrieved
 July 13, 2010 from
- http://www.minlnv.nl/portal/page?_pageid=116,1640363&_dad=portal&_schema=PORTAL&p_news
 _item_id=22259
- 12 NOAA. 2005. National Oceanic and Atmospheric Administration. Commonwealth of the Northern
- 13 Mariana Islands. Retrieved July 27, 2010 from
- 14 http://coris.noaa.gov/activities/coral_demographics/05_CNMI.pdf
- Nogales, M., A. Martín, B. R. Tershy, C. J. Donlan, D. Veitch, N. Puerta, B. Wood, and J. Alonso. 2004. A
 review of feral cat eradication on islands. Conservation Biology 18:310-319.
- Norcini, J. G., A. Bolques, and R. H. Stamps. 2010. Container nursery weed control: Sanitation practices
 to prevent weed seed contamination. University of Florida, Institute of Food and Agricultural
 Sciences.
- Nordsieck, R. 2009. The living world of molluscs. Heath snails. Retrieved January 14, 2010 from
 http://www.weichtiere.at/english/gastropoda/terrestrial/heath.html
- Norman, D. J., and J. O. Strandberg. 1997. Survival of *Colletotrichum acutatum* in soil and plant debris of
 leatherleaf fern. Plant Disease 81(10):1177-1180.
- Norton, D. A. 1991. *Trilepidea adamsii*: An obituary for a species. Conservation Biology 5:52-57.
- Novak, R. J. 1995. A North American model to contain the spread of *Aedes albopictus* through tire
 legislation. Parassitologia 37:129-139.
- Nowell, W. R. 1977. International quarantine for control of mosquito-borne diseases on Guam. Aviation,
 Space and Environmental Medicine 48(1):53-60.
- Nummi, P., V. M. Väänänen, and J. Malinen. 2006. Alien grazing: Indirect effects of muskrats on
 invertebrates. Biological Invasions 8:993-999.

- 1 Nusbaum, S. Date ?. United States Department of Agriculture, Animal and Plant Health Inspection
- 2 Service. State regulations for Guam. Retrieved July 6, 2010 from
- 3 http://www.aphis.usda.gov/import_export/animals/animal_import/downloads/gu.html#backtotop
- 4 Nussbaum, R. A. 1980. The brahminy blind snake (*Ramphotyphlops braminus*) in the Seychelles
 5 Archipelago: Distribution, variation, and further vidence for parthenogenesis. Herpetologica 36:2156 221.
- Nussbaum, R. A. 1981. Seasonal shifs in clutch size and egg size in the side-blotched lizard, *Uta stansburiana* Baird and Girard. Oecologia 49:8-13.
- 9 NVDoW. 2010. Nevada Department of Wildlife. Wildlife and habitat. Retrieved June 24, 2010 from
 10 http://www.ndow.org/wild/animals/facts/index.shtm
- NWPCA. 2009. Export wood packaging materials fumigation enforcement regulations. National Wooden
 Pallet and Container Association. June.
- 13 NZHS. 2008. New Zealand Herpetological Society. *Lampropholis delicata*. Retrieved July 15, 2010 from
- 14 http://www.reptiles.org.nz/index.php?page=lampropholis-delicata
- O'Brien, J. M. 1994. Voles. Cooperative Extension Division, Institute of Agriculture and Natural
 Resources, University of Nebraska–Lincoln; United States Department of Agriculture, Animal and
 Plant Health Inspection Service, Animal Damage Control; and Great Plains Agricultural Council,
 Wildlife Committee.
- 19 O'Leary, D. R., A. A. Marfin, S. P. Montgomery, A. M. Kipp, J. A. Lehman, B. J. Biggerstaff, V. L. Elko, P. D.
- 20 Collins, J. E. Jones, and G. L. Campbell. 2004. The epidemic of West Nile virus in the United States,
- 21 2002. Vector Borne Zoonotic Diseases 4(1):61-70.
- O'Dowd, D. J., P. T. Green, and P. S. Lake. 2003. Invasional 'meltdown' on an oceanic island. Ecology
 Letters 6(9):812-817.
- 24 Oakland Zoo. 2010. Taiwan beauty snake. Retrieved June 23, 2010 from
- 25 http://www.oaklandzoo.org/animals/reptiles/taiwan-beauty-snake/
- 26 Ochoa, R. 2005. United States Department of Agriculture, Agricultural Research Service, Systematic
- 27 Entomology Laboratory. Invasive plant-feeding mite species (Acari: Prostigmata). Acari: Mites and
- 28 ticks: A virtual introduction. Retrieved March 15, 2010, from
- 29 http://www.sel.barc.usda.gov/acari/content/invasivespecies.html
- 30 Ochotorena, A. S., M. C. Uribe Aranzábal, and L. J. Guillette Jr. 2005. Seasonal gametogenic cycles in a
- 31 Cuban tropical lizard, *Anolis porcatus*. Journal of Herpetology 39(3):443-454.

- Ohnishi, J., H. Katsuzaki, S. Tsuda, T. Sakurai, K. Akutsu, and T. Murai. 2006. *Frankliniella cephalica*, a
 new vector for tomato spotted wilt virus. Plant Disease 90(5):685.
- Ohno, S., D. Haraguchi, and T. Kohama. 2006. New host and distribution records of the fruit fly,
 Bactrocera scutellata (Hendel) (Diptera: Tephritidae), in southwestern Japan, and a case of
 infestation of the species on cucumber fruits at Okinawa Island. Japanese Journal of Entomology
 (N.S.) 9(1):7-9.
- Ohno, S., and Y. Tamura. 2008. First detection of the fruit fly *Bactrocera synnephes* (Diptera:
 Tephritidae) on Iriomote Island, south-western Japan. Entomological Science 11(1):105-110.
- 9 OIE. 2004. World Organisation for Animal Health. Handistatus II. Annual animal disease status. Retrieved
 10 from http://www.oie.int/hs2/report.asp
- OIE. 2008a. Avian infectious laryngotracheitis. Pages 456-464 in OIE terrestrial manual. World
 Organisation for Animal Health. Paris, France.
- OIE. 2008b. Bovine genital campylobacteriosis. Pages 661-670 in OIE terrestrial manual. World
 Organisation for Animal Health. Paris, France.
- OIE. 2008c. Contagious equine metritis. Pages 838-844 in OIE terrestrial manual. World Organisation for
 Animal Health. Paris, France.
- OIE. 2008d. Duck virus hepatitis. Pages 515-523 in OIE terrestrial manual. World Organisation for
 Animal Health. Paris, France.
- OIE. 2008e. Echinococcosis hydatidosis. Pages 175-189 in OIE terrestrial manual. World Organisation for
 Animal Health. Paris, France.
- OIE. 2008f. Enzootic abortion of ewes. Pages 1013-1020 in OIE terrestrial manual. World Organisation
 for Animal Health. Paris, France.
- OIE. 2008g. Equine encephalomyelitis (eastern and western). Pages 858-865 in OIE terrestrial manual.
 World Organisation for Animal Health. Paris, France.
- OIE. 2008h. Equine infectious anaemia. Pages 866-870 in OIE terrestrial manual. World Organisation for
 Animal Health. Paris, France.
- OIE. 2008i. Equine piroplasmosis. Pages 884-893 in OIE terrestrial manual. World Organisation for
 Animal Health. Paris, France.
- OIE. 2008j. Fowl cholera. Pages 524-530 in OIE terrestrial manual. World Organisation for Animal Health.
 Paris, France.

- OIE. 2008k. Fowl typhoid and pullorum disease. Pages 538-548 in OIE terrestrial manual. World
 Organisation for Animal Health. Paris, France.
- OIE. 2008l. Glanders. Pages 919-928 in OIE terrestrial manual. World Organisation for Animal Health.
 Paris, France.
- OIE. 2008m. Haemorrhagic septicaemia. Pages 739-751 in OIE terrestrial manual. World Organisation for
 Animal Health. Paris, France.
- OIE. 2008n. Leishmaniosis. Pages 240-250 in OIE terrestrial manual. World Organisation for Animal
 Health. Paris, France.
- 9 OIE. 2008o. Rabies. Pages 304-323 in OIE terrestrial manual. World Organisation for Animal Health.
 10 Paris, France.
- 11 OIE. 2008p. Technical disease cards: Dourine. World Organisation for Animal Health. 4 pp.

OIE. 2008q. *Trypanosoma evansi* infections (including surra). Pages 352-360 in OIE terrestrial manual.
 World Organisation for Animal Health. Paris, France.

- OIE. 2008r. Trypanosomosis (tsetse-transmitted). Pages 813-822 in OIE terrestrial manual. World
 Organisation for Animal Health. Paris, France.
- OIE. 2008s. West Nile fever. Pages 377-385 in OIE terrestrial manual. World Organisation for Animal
 Health. Paris, France.
- OIE. 2009a. Bovine brucellosis. Chapter 2.4.3. Pages 1-35 in OIE terrestrial manual. World Organisation
 for Animal Health. Paris, France.
- OIE. 2009b. Bovine tuberculosis. Chapter 2.4.7. Pages 1-16 in OIE terrestrial manual. World Organisation
 for Animal Health. Paris, France.
- OIE. 2009c. Follow-up report no. 4, equine piroplasmosis, Texas, United States; OIE ref. no. 8682. World
 Organisation for Animal Health. November 23. 3 pp.
- OIE. 2009d. Import risk analysis. Chapter 2.1. Pages 1-6 in Terrestrial animal health code. World
 Organisation for Animal Health. Paris, France.
- OIE. 2009e. Scrapie. Chapter 2.7.13. Pages 1-10 in OIE terrestrial manual. World Organisation for Animal
 Health. Paris, France.
- 28 OIE. 2009f. Technical disease cards: African horse sickness. World Organisation for Animal Health. 9 pp.
- 29 OIE. 2009g. Technical disease cards: African swine fever. World Organisation for Animal Health. 5 pp.

- OIE. 2009h. Technical disease cards: Classical swine fever (hog cholera). World Organisation for Animal
 Health. 5 pp.
- 3 OIE. 2009i. Technical disease cards: Dourine. World Organisation for Animal Health.
- OIE. 2009j. Technical disease cards: Foot and mouth disease. World Organisation for Animal Health. 5
 pp.
- 6 OIE. 2009k. Technical disease cards: Haemorrhagic septicaemia. World Organisation for Animal Health. 5
 7 pp.
- 8 OIE. 2009l. Technical disease cards: Heartwater cowdriosis. World Organisation for Animal Health. 8 pp.
- 9 OIE. 2009m. Technical disease cards: Highly pathogenic avian influenza. World Organisation for Animal
 10 Health. 6 pp.
- 11 OIE. 2009n. Technical disease cards: Japanese encephalitis. World Organisation for Animal Health. 6 pp.
- 12 OIE. 2009o. Technical disease cards: Lumpy skin disease. World Organisation for Animal Health. 5 pp.
- 13 OIE. 2009p. Technical disease cards: Rift Valley fever. World Organisation for Animal Health. 5 pp.
- OIE. 2009q. Technical disease cards: Screwworm (Old World and New World). World Organisation forAnimal Health. 7 pp.
- 16 OIE. 2009r. Technical disease cards: Swine vesicular disease. World Organisation for Animal Health. 4 pp.
- 17 OIE. 2009s. Technical disease cards: Theileriosis. World Organisation for Animal Health. 6 pp.
- OIE. 2009t. Technical disease cards: *Trypanosoma evansi* infections (including surra). World Organisation
 for Animal Health. 4 pp.
- OIE. 2009u. Technical disease cards: Venezuelan equine encephalitis. World Organisation for Animal
 Health. 6 pp.
- 22 OIE. 2009v. Technical disease cards: Vesicular stomatitis. World Organisation for Animal Health. 5 pp.
- OIE. 2009w. Turkey rhinotracheitis (avian metapneumovirus infections). Chapter 2.3.15. Pages 1-13 in
 OIE terrestrial manual. World Organisation for Animal Health. Paris, France.
- OIE. 2010a. Criteria for listing diseases. Chapter 1.2. Pages 1-5 in Terrestrial animal health code. Vol. 1.
 World Organisation for Animal Health. Paris, France.
- OIE. 2010b. Glossary. in Terrestrial animal health code. World Organisation for Animal Health. Paris,
 France.

1 OIE. 2010c. Import risk analysis. Chapter 2.1. Pages 1-6 in Terrestrial animal health code. Vol. 1. World 2 Organization for Animal Health. Paris, France. 3 OIE. 2010d. Japanese encephalitis. Chapter 2.1.7. Pages 1-11 in OIE terrestrial manual. World 4 Organisation for Animal Health. Paris, France. 5 OIE. 2010e. World Organisation for Animal Health. OIE listed diseases. Retrieved July 7, 2010 from 6 http://www.oie.int/eng/maladies/en_classification2010.htm?e1d7 7 OIE. 2010f. World Organisation for Animal Health. Technical disease cards: Animal diseases data. 8 Retrieved June 1, 2010 from http://www.oie.int/eng/maladies/en_technical_diseasecards.htm 9 OIE. 2010g. Terrestrial animal health code. Nineteenth edition. World Organisation for Animal Health, 10 Paris, France. 11 OIE. 2010h. World Organisation for Animal Health. World Animal Health Information Database 12 (WAHID)-Version 1.4. Retrieved June 10, 2010 from 13 http://www.oie.int/wahis/public.php?page=disease&WAHIDPHPSESSID=cef25f30c470fce8fbde4680 14 9934fa67 15 Okada, S., M. Izawa, and H. Ota. 2002. Growth and reproduction of *Gekko hokouensis* (Reptilia: 16 Squamata) on Okinawajima Island of the Ryukyu Archipelago, Japan. Journal of Herpetology 17 36(3):473-479. 18 Onni, M. 2010. Personal communication by M. Onni regarding the brown treesnake program on the 19 Commonwealth of the Northern Mariana Islands. January 27, 2010. 20 Onwueme, I. 1999. Taro cultivation in Asia and the Pacific. Food and Agriculture Organization of the 21 United Nations Regional Office for Asia and the Pacific. Bangkok, Thailand. FAO RAP Publication. 22 1999/16. 23 Opande, G. O., J. C. Onyango, and S. O. Wagai. 2004. Lake Victoria: The water hyacinth (Eichhornia 24 crassipes [Mart.] Solms), its socio-economic effects, control measures and resurgence in the Winam 25 Gulf. Limnologica 34(1-2):105-109. 26 Oregon Department of Agriculture. 2010. Plant Division. Christmas tree shipping regulations. Retrieved 27 November 2, 2010 from http://www.oregon.gov/ODA/PLANT/NURSERY/xmas tree reg.shtml 28 Oregon State Legislature. 2009. Oregon Revised Statutes. Chapter 571–Nursery stock; licensed crop and 29 Christmas tree growers, handlers and dealers. Retrieved November 2, 2010 from 30 http://www.leg.state.or.us/ors/571.html 31 Ormsby, M. 2003. Pest risk analysis: Ants on sawn timber imported from the South Pacific region. 32 Ministry of Agriculture and Forestry, Wellington, New Zealand. April 16, 2003.

- 1 Osborn, L. 2010. Species are spreading like never before. Retrieved July 27, 2010 from
- 2 http://www.currentresults.com/Invasive-Species/species-712311.php
- OTA. 1993. Harmful non-indigenous species in the United States. U.S. Congress, Office of Technology
 Assessment. September. 4 pp.
- 5 Ota, H. 1999. Introduced amphibians and reptiles of the Ryukyu Archipelago, Japan. Pages 439-452 in G.
- H. Rodda, Y. Sawai, D. Chiszar, and H. Tanaka, editors. Problem snake management: Habu and brown
 treesnake examples. Cornell University Press. Ithaca, New York.
- Ota, H. 2000. The current geographic faunal pattern of reptiles and amphibians of the Ryukyu
 Archipelago and adjacent regions. Tropics 10(1):51-62.
- Ouellet, M., I. Mikaelian, B. D. Pauli, J. Rodrigue, and D. M. Green. 2005. Historical evidence of
 widespread chytrid infection in North American amphibian populations. Conservation Biology
 19(5):1431-1440.
- Owen, J. L. 2005. The Cuban tree frog (*Osteopilus septentrionalis*): Distribution, diet, and reproduction of
 an invasive species in the British Virgin Islands. Texas Tech University.
- PacLII. 2003. Pacific Island Legal Information Institute, and University of the South Pacific. Ports of Entry
 Act. Retrieved August 27, 2010 from http://www.paclii.org/mh/legis/consol_act_new/poea200/
- 17 PacLII. 2004a. Pacific Island Legal Information Institute, and University of the South Pacific. Animal and
- 18 Plant Inspection Act. Retrieved August 27, 2010 from
- 19 http://www.paclii.org/mh/legis/consol_act_new/aapia253/
- 20 PacLII. 2004b. Pacific Island Legal Information Institute, and University of the South Pacific. Marshall
- 21 Islands Revised Code Title 48, Chapter 2, Section 216: Boarding of vessels and aircraft, inspections.
- 22 Retrieved September 22, 2010 from http://www.paclii.org/mh/legis/consol_act_new/ida1989178/
- 23 PacLII. 2004c. Pacific Island Legal Information Institute, and University of the South Pacific. RMI Ports
- 24 Authority Act 2003. Retrieved August 27, 2010 from
- 25 http://www.paclii.org/mh/legis/consol_act_new/rpaa2003269/
- 26 Padula, P., R. Figueroa, M. Navarrete, E. Pizarro, R. Cadiz, C. Bellomo, C. Jofre, L. Zaror, E. Rodriguez, and
- 27 R. Murúa. 2004. Transmission study of Andes hantavirus infection in wild Sigmodontine rodents.
- 28 Journal of Virology 78(21):11972-11979.
- 29 PAG. 2010a. Port Authority of Guam. Cruise ships. Retrieved March 31, 2010 from
- 30 http://www.portguam.com/cruise-ships

- 1 PAG. 2010b. Final port of Guam modernization project-review of the November 2009 Joint Guam
- Program Office (JGPO) Draft Environmental Impact Statement (DEIS). Port Authority of Guam.
 February 15.
- Pagano, A., A. Dubois, D. Lesbarrères, and T. Lodé. 2003. Frog alien species: A way for genetic invasion?
 Comptes Rendus Biologies 326:S85-S92.
- Pagano, A., and D. Schmeller. 1999. Is recombination less negligible than previously described in
 hybridogenetic water frogs? Pages 351-356 in C. Miaud and R. Guyetant, editors. Societas Europaea
- 8 Herpetologica. Le Bourget du Lac, France.
- 9 Page, A., W. Kirkpatrick, and M. Massam. 2008. Asian painted frog (*Koloula pulchra*) (Gray, 1831).
 10 Western Australia, Department of Agriculture and Food. 13 pp.
- Palau BAMR. 1999. Plant and animal quarantines and regulations. Republic of Palau, Bureau of
 Agriculture and Mineral Resources. June 4. 48 pp.
- 13 Palau BAMR. 2002. Amendment to Republic of Palau plant and animal quarantine regulations. Republic
- 14 of Palau, Bureau of Agriculture and Mineral Resources. December 23. 12 pp.
- Palau BAMR. 2006. Amendment to plant and animal quarantine regulations. Republic of Palau, Bureau
 of Agriculture and Mineral Resources. 8 pp.
- 17 Palau OPS. 2006. 2005 census tables. Palau Office of Planning and Statistics.
- Palau OPS. 2008. Palau Office of Planning and Statistics. Physical features. Retrieved June 29, 2010 from
 http://www.palaugov.net/stats/PalauStats/PhysicalFeatures/phyfeat.htm
- Palau OPS. 2009a. Palau Office of Planning and Statistics. Immigration/tourism statistics. Retrieved
 January 11, 2010 from http://www.palaugov.net/stats/PalauStats/Tourism/tourism.htm
- 22 Palau OPS. 2009b. Palau Office of Planning and Statistics. Visitor arrivals by country of residence; 2001-
- 23 2008. Retrieved January 11, 2010 from
- 24 http://www.palaugov.net/stats/PalauStats/Tourism/tourism_resid.htm
- Palm, M. E., and A. Y. Rossman. 2003. Invasion pathways of terrestrial plant-inhabiting fungi. in G. M.
- 26 Ruiz and J. T. Carlton, editors. Invasive species: Vectors and management strategies. Washington, DC.
- Palmer, J. M., L. A. Mound, and G. J. du Heaume. 1989. Thysanoptera. CIE Guides to Insects of
 Importance to Man. Vol. 2. CAB International, Wallingford, United Kingdom.
- 29 Palmisano, A. M., L. Ambrogioni, C. Tomiczek, and M. Brandstetter. 2004. Bursaphelenchus sinensis sp.
- 30 n. and *B. thailandae* Braasch et Braasch-Bidasak in packaging wood from China. Nematologia
- 31 Mediterranea 32:57-65.

- Pandha, S. K., and J. P. Thapliyal. 1967. Egg laying and development in the garden lizard, *Caloted versicolor*. Copeia 1967(1):121-125.
- Pangolinean, M. 2010. Personal communication by M. Pangolinean regarding Saipan quarantine. January
 27, 2010.
- Pardigon, N. 2009. The biology of chikungunya: A brief review of what we still do not know. Pathologie
 Biologie 57(2):127-132.
- Parkes, J., and E. Murphy. 2003. Management of introduced mammals in New Zealand. New Zealand
 Journal of Zoology 30:335-359.
- Pascual, J. A., A. D. M. Hart, P. J. Saunders, H. V. McKay, J. Kilpatrick, and P. Prosser. 1999. Agricultural
 methods to reduce the risk to birds from cereal seed treatments on fenland in Eastern England. I.
 Sowing depth manipulation. Agriculture, Ecosystems and Environment 72:59-73.
- 12 Pasek, J. E. 2000. Pest risk assessment for importation of solid wood packing materials into the United
- 13 States. United States Department of Agriculture, Animal and Plant Health Inspection Service, and
- 14 United States Department of Agriculture, Forest Service.
- Paul, W. S., P. S. Moore, N. Karabatsos, S. P. Flood, S. Yamada, T. Jackson, and T. F. Tsai. 1993. Outbreak
 of Japanese encephalitis on the Island of Saipan, 1990. Journal of Infectious Diseases 167(5):1053 1058.
- Paulin, D., M. Ducamp, and P. Lachenaud. 2008. New sources of resistance to *Phytophthora megakarya* identified in wild cocoa tree populations of French Guiana. Crop Protection 27(7):1143-1147.
- Pauwels, O. S. G., P. David, C. Chimsunchart, and K. Thirakhupt. 2003. Reptiles of Phetchaburi Province,
 western Thailand: A list of species, with natural history notes, and a discussion on the biogeography
 at the Isthmus of Kra. The Natural History Journal of Chulalongkorn University 3(1):23-53.
- 23 Pauza, M., and M. Driessen. 2008. Distribution and potential spread of amphibian chytrid fungus
- 24 *Batrachochytrium dendrobatidis* in the Tasmanian Wilderness World Heritage Area. Tasmania,
- 25 Department of Primary Industries and Water, Biodiversity Conservation Branch. February. 20 pp.
- Pavlin, B. I., L. M. Schloegel, and P. Daszak. 2009. Risk of importing zoonotic diseases through wildlife
 trade, United States. Emerging Infectious Diseases 15(11):1721-1726.
- PB International. 2008. Jose D. Leon Guerrero commercial port of Guam master plan update 2007
 report. Prepared for the Port Authority of Guam. April 2008.
- 30 Peace, J. E. 2004. Distribution, habitat use, breeding and behavioural ecology of rainbow skinks
- 31 (*Lampropholis delicata*) in New Zealand. University of Auckland. 164 pp.

- Peacock, D. 2010. Rodents to offshore islands-warning to Australian list members. Biosecurity Unit
 Department of Water Land and Biodiversity Conservation. 1 pp.
- Pearson, A. C., V. Sevacherian, G. R. Ballmer, P. V. Vail, and T. J. Henneberry. 1988. Spring annual hosts
 of five Noctuid pests in the Imperial Valley of California (Lepidoptera: Noctuidae). Journal of the
 Kansas Entomological Society 61(4):464-470.
- Peck, S. B. 2009. The beetles of St. Lucia, Lesser Antilles (Insecta: Coleoptera): Diversity and
 distributions. Insecta Mundi(106):1-34.
- Pegg, K. G., L. M. Coates, L. Korsten, and R. M. Harding. 2002. Foliar, fruit and soilborne diseases. Pages
 299-338 in A. W. Whiley, B. Schaffer, and B. N. Wolstenholme, editors. The avocado: Botany,
 production and uses. CABI Publishing. Wallingford, United Kingdom.
- Pell, A. S., and C. R. Tidemann. 1997. The impact of two exotic hollow-nesting birds on two native
 parrots in savannah and woodland in Eastern Australia. Biological Conservation 79:145-153.
- Peña, J. E., and F. D. Bennett. 1995. Arthropods associated with *Annona* spp. in the Neotropics. Florida
 Entomologist 78(2):329-349.
- Peña, J. E., C. M. Mannion, F. W. Howard, and M. A. Hoy. 2006. *Raoiella indica* (Prostigmata:
 Tenuipalpidae): the red palm mite: a potential invasive pest of palms and bananas and other tropical
 crops of Florida. University of Florida IFAS Extension Fact Sheet. ENY-837.
- 18 Peña, J. E., and V. Waddill. 1982. Pests of cassava in South Florida. Florida Entomologist 65(1):143-149.
- People's Republic of China. 1991. Law of the People's Republic of China on the entry and exit animal andplant quarantine. October 30.
- Pepin, M., M. Bouloy, B. H. Bird, A. Kemp, and J. Paweska. 2010. Rift Valley fever virus (Bunyaviridae:
 Phlebovirus): an update on pathogenesis, molecular epidemiology, vectors, diagnostics and
 prevention. Veterinary Research 41(61):1-40.
- Pepka, R. 2010. Personal communication by Ron Pepka, Supervisor, Vehicle Processing Center, Naval
 Base Guam. January 25, 2010.
- Pérez Hidalgo, N., W. V. Muller, and M. P. M. Durante. 2009. *Greenidea psidii* (Hemiptera: Aphididae:
 Greenideinae) new invasive aphid in Costa Rica. Florida Entomologist 92(2):396-398.
- Pernetta, J. C., and D. Watling. 1979. The introduced and native terrestrial vertebrates of Fiji. Pacific
 Science 32(3):223-244.

1 Peronne, L. 2002. University of Michigan Museum of Zoology. *Microtus californicus*. Retrieved October 2 16, 2010 from 3 http://animaldiversity.ummz.umich.edu/site/accounts/information/Microtus_californicus.html 4 Perring, T. M. 1996. Vegetables. Pages 593-610 in E. E. Lindquist, M. W. Sabelis, and J. Bruin, editors. 5 Eriophyoid mites: Their biology, natural enemies and control. Vol. 6. Elsevier Science B.V. 6 Amsterdam, The Netherlands. 7 Perry, G. 2009. First record of Osteopilus septentrionalis on Guana Island, British Virgin Islands. Applied 8 Herpetology 6(2):191-192. 9 Perry, G., and J. M. Morton. 1999. Regeneration rates of the woody vegetation of Guam's northwest 10 field following major disturbance: Land use patterns, feral ungulates, and cascading effects of the 11 brown treesnake. Micronesica 32(1):125-142. 12 Perry, G., R. Powell, and H. Watson. 2006. Keeping invasive species off Guana Island, British Virgin 13 Islands. Iguana 13(4):273-277. 14 Perry, G., G. H. Rodda, T. H. Fritts, and F. J. Qualls. 2001. Snake control using barrier technology: A 15 summary of work conducted 1995-2001. Brown Treesnake 2001 Conference. 16 Perry, R. N., and M. Moens, editors. 2006. Plant nematology. CAB International. Wallingford, United 17 Kingdom. 447 pp. 18 Peter, T. F., M. J. Burridge, and S. M. Mahan. 2002. Ehrlichia ruminantium infection (heartwater) in wild 19 animals. Trends in Parasitology 18(5):214-218. 20 Peters, W. L., M. Hockenberry, M. H. Meyer, and N. O. Anderson. 2006. Minnesota horticultural industry 21 survey on invasive plants. Euphytica 148(1-2):75-86. 22 Peterson Jr., G. D. 1956. Suncus murinus a recent introduction to Guam. Journal of Mammology 23 37(2):278-279. 24 Pether, J., and J. A. Mateo. 2007. La Culebra Real (Lampropeltis getulus) en Gran Canaria, otro caso 25 preocupante de reptil introducido en el Achipiélago Canario. Boletín de la Asociación Herpetológica 26 Española 18:20-23. 27 Petney, T. N., I. G. Horak, and Y. Rechav. 1987. The ecology of the African vectors of heartwater, with 28 particular reference to Amblyomma hebraeum and Amblyomma variegatum. Onderstepoort Journal 29 of Veterinary Research 54 (3):381-395. 30 Petren, K., and T. J. Case. 1996. An experimental demonstration of exploitation competition in an 31 ongoing invasion. Ecology 77(1):118-132.

- Peurach, S. C., C. J. Dove, and L. Stepko. 2009. A decade of U.S. Air Force bat strikes. Human Wildlife
 conflicts 3(2):199-207.
- Pharo, H. J. 2001. Determination of the acceptable risk of introduction of FMD virus in passenger
 luggage following the UK outbreak in 2001. Biosecurity Authority, Ministry of Agriculture and
 Forestry. Wellington, New Zealand.
- 6 Philippine Department of Agriculture. Date ?. Philippine Primer on Customs, Immigration, Quarantine,
- 7 Security. Importation of plants, plant materials and species of small animals. Retrieved June 15, 2010
- 8 from http://www.medco.gov.ph/ciqs/quarantine-p.htm
- 9 Philippine Department of Agriculture. 2001. Code of practice for aquaculture. No. 214.
- 10 Philippine Department of Agriculture. 2009. Requirements for the export of live aquatic animals:
- 11 Crustaceans, fish and invertebrates. September 8. 2 pp.
- 12 Philippine PQS. Date ?. Philippine Bureau of Plant Industry, Plant Quarantine Service. Plant quarantine
- 13 law, regulations and protocols. Retrieved June 15, 2010 from
- 14 http://www.bpi.da.gov.ph/AUs/PQS.htm
- Phillips, B. L., G. P. Brown, and R. Shine. 2003. Assessing the potential impact of cane toads on Australian
 snakes. Conservation Biology 17:1738-1747.
- Phukan, E., J. N. Khound, K. N. Bhagabati, and S. K. Dutta. 1995. Predators of citrus borer complex in
 Assam. Plant Health 1:83-85.
- 19 PIAG. 2004. Pacific ant prevention plan. Pacific Invasive Ant Group on behalf of the IUCN/SSC Invasive
- Species Specialist Group (ISSG). A proposal prepared for the Pacific Plant Protection Organisation and
 Regional Technical Meeting for Plant Protection. March.
- 22 PIER. 2010. United States Department of Agriculture, Forest Service, Pacific Island Ecosystems at Risk
- 23 Project. Plant threats to Pacific ecosystems. Retrieved March 15, 2010 from
- 24 http://www.hear.org/pier/scientificnames/scinameb.htm
- Piesman, J., and J. S. Gray. 1994. Lyme disease/Lyme borreliosis. Pages 327-350 in D. E. Sonenshine and
 T. N. Mather, editors. Ecological dynamics of tick-borne zoonoses. Oxford University Press. New York
 City, New York.
- Pietzsch, M., R. Quest, P. D. Hillyard, J. M. Medlock, and S. Leach. 2006. Importation of exotic ticks into
 the United Kingdom via the international trade in reptiles. Experimental and Applied Acarology
 38(1):59-65.
- Pimentel, D. 2002. Biological invasions: Economic and environmental costs of alien plant, animal, and
 microbe species. CRC Press, Boca Raton, Florida.

- Pimentel, D., L. Lach, R. Zuniga, and D. Morrison. 2000. Environmental and economic costs of
 nonindigenous species in the United States. Bioscience 50(1):53-65.
- Pimentel, D., S. McNair, J. Janecka, J. Wightman, C. Simmonds, C. O'Connell, E. Wong, L. Russel, J. Zern,
 T. Aquino, and T. Tsomondo. 2001. Economic and environmental threats of alien plant, animal, and
 microbe invasions. Agriculture, Ecosystems and Environment 84(1):1-20.
- Pimentel, D., R. Zuniga, and D. Morrison. 2005. Update on the environmental and economic costs
 associated with alien-invasive species in the United States. Ecological Economics 52(3):273-288.
- 8 Pineda, M. 2001. Leptospirosis in Palau. Inform'ACTION (PPHSN bulletin) 8:9-11.
- 9 Pinto, A. A. 2004. Foot and mouth disease in tropical wildlife. Annals of New York Academy of Sciences
 1026:65-72.
- 11 Pitt, W., and G. W. Witmer. 2007. 12 invasive predators: A synthesis of the past, present, and future.
- Pages 265-293 in A. Elewa, editor. Predation in organisms: A distinct phenomenon. Springer. New
 York City, New York.
- Pitt, W. C., D. Vice, and M. E. Pitzler. 2005. Challenges of invasive reptiles and amphibians. Page 8 in D. L.
 Nolte and K. A. Fagerstone, editors. Proceedings of the 11th wildlife damage management
 conference.
- Platenberg, R., and R. Boulon Jr. 2006. Conservation status of reptiles and amphibians in the U.S. Virgin
 Islands. Applied Herpetology 3:215-235.
- Ploetz, R. C., G. A. Zentmyer, W. T. Nishijima, K. G. Rohrbach, and H. D. Ohr, editors. 1994. Compendium
 of tropical fruit diseases. APS Press. St. Paul, Minnesota.
- Plyusnina, A., I. N. Ibrahim, and A. Plyusnin. 2009. A newly recognized hantavirus in the Asian house rat
 (*Rattus tanezumi*) in Indonesia. Journal of General Virology 90(1):205-209.
- Plyusnina, A., I. N. Ibrahim, I. Winoto, K. R. Porter, I. B. I. Gotama, Å. Lundkvist, A. Vaheri, and A.
- Plyusnin. 2004. Identification of Seoul Hantavirus in *Rattus norvegicus* in Indonesia. Scandinavian
 Journal of Infectious Diseases 36(5):356-359.
- PMACI. 2006. Guideline: Documenting a system to meet: Biosecurity New Zealand's export certification
 system standard. Plants Market Access Council Incorporated and Biosecurity New Zealand.
- 28 Information Paper. No. 06/02.
- 29 PNC. 2010. Pacific News Center. Continental Micronesia suspends Cape air flights to Rota effective
- 30 October 5. Retrieved July 27, 2010 from
- 31 http://www.pacificnewscenter.com/index.php?option=com_content&view=article&id=5718:contine
- 32 ntal-mic-suspends-cape-air-flights-to-rota-effective-october-5&catid=45:guam-news&Itemid=156

- Pogue, M. G., and R. B. Simmons. 2008. A new pest species of *Copitarsia* (Lepidoptera: Noctuidae) from
 the Neotropical Region feeding on asparagus and cut flowers. Annals of the Entomological Society of
 America 101(4):743-762.
- 4 POI. 2010. POI Aviation Services. Retrieved July 27, 2010 from http://www.poiaviation.com/
- Polo-Cavia, N., P. López, and J. Martín. 2008. Interspecific differences in responses to predation risk may
 confer competitive advantages to invasive freshwater turtle species. Ethology 114(2):115-123.
- Polo-Cavia, N., P. López, and J. Martín. 2010. Competitive interactions during basking between native
 and invasive freshwater turtle species. Biological Invasions 12(7):2141-2152.
- 9 Pomeroy, D. 1967. The influence of environment on two species of land snails in South Australia.
 10 Transactions Royal Society of South Australia 91:181-186.
- 11 Poole, T. 2009. Personal communication between Tom Poole, Territorial Veterinarian, Guam
- Department of Agriculture, and the USDA-APHIS Veterinary Services Guam risk assessment subteam.2009.
- Porcelli, F., and P. Parenzan. 1988. *Zonitoides nitidus* O.F. Müller (Gastropoda-Stylommatophora Zonitidae) dannoso ad orchidee in serra. Informatore Fitopatologico 38(5):47-50.
- 16 Port of Miike. Guide to shipping routes. Retrieved September 27, 2010 from
- 17 http://www.miikeport.jp/english/guidance.html
- Potgieter, F. T., D. T. de Waal, and E. S. Posnett. 1992. Transmission and diagnosis of equine babesiosis
 in South Africa. Memórias do Instituto Oswaldo Cruz 87 Suppl 3:139-142.
- Prado, C. E. 1991. Artropodos y sus enemigos naturales asociados a plantas cultivadas en Chile. INIA
 Serie Boletin Tecnico. 169.
- 22 Pregill, G. 1998. Squamate reptiles from prehistoric sites in the Mariana Islands. Copeia 1998(1):64-75.
- Pyke, G. H., and A. W. White. 1996. Habitat requirements for the Green and Golden Bell Frog *Litoria aurea* (Anura: Hylidae). Australian Zoologist 30(2):224-232.
- Pyke, G. H., and A. W. White. 2001. A review of the biology of the Green and Golden Bell Frog *Litoria aurea*. Australian Zoologist 31(4):563-598.
- 27 Pyšek, P., V. Jarošík, P. E. Hulme, I. Kühn, J. Wild, M. Arianoutsou, S. Bacher, F. Chiron, V. Didžiulis, F.
- 28 Essl, P. Genovesi, F. Gherardi, M. Hejda, S. Kark, P. W. Lambdon, M.-L. Desprez-Loustau, W. Nentwig,
- J. Pergl, K. Poboljšaj, W. Rabitsch, A. Roques, D. B. Roy, S. Shirley, W. Solarz, M. Vilà, and M. Winter.
- 30 2010. Disentangling the role of environmental and human pressures on biological invasions across
- 31 Europe. Proceedings of the National Academy of Sciences published online.

- Qi, L., S. Shong, Z. Yan, and X. Yu. 2005. Study on the effect of heat treatment for pinewood nematode,
 Bursaphelenchus xylophilus within wood packing materials. Plant Quarantine 19:325-329.
- Quick, J. S., H. K. Reinert, E. R. De Cuba, and R. A. Odum. 2005. Recent occurrence and dietary habits of
 Boa constrictor on Aruba, Dutch West Indies. Journal of Herpetology 39(2):304-307.
- Quinteiro, J., J. Rodríguez-Castro, J. Castillejo, J. Iglesias-Piñeiro, and M. Rey-Méndez. 2005. Phylogeny of
 slug species of the genus *Arion*: evidence of monophyly of Iberian endemics and of the existence of
 relict species in Pyrenean refuges. Journal of Zoological Systematics and Evolutionary Research
 43(2):139-148.
- Rabaglia, R. J., S. A. Dole, and A. I. Cognato. 2006. Review of American Xyleborina (Coleoptera:
 Curculionidae: Scolytinae) occurring north of Mexico, with an illustrated key. Annals of the
 Entomological Society of America 99(6):1034-1056.
- Ragland, I. M., L. C. Wit, and J. C. Sellers. 1981. Temperature acclimation in the lizards *Cnemidophorus sexlineatus* and *Anolis carolinensis*. Comparative Biochemistry and Physiology–Part A: Physiology
 70(1):33-36.
- Rainwater, H. I. 1963. Agricultural insect pest hitchhikers on aircraft. Proceedings of the Hawai'ian
 Entomological Society 18:303-309.
- Rajendran, S., and V. L. Kumar. 2008. Sulfuryl fluoride and phosphine as methyl bromide alternatives for
 fumigation of solid wood packaging materials. International Pest Control 50(6):317-320.
- Rajput, Z. I., S. H. Hu, W. J. Chen, A. G. Arijo, and C. W. Xiao. 2006. Importance of ticks and their chemical
 and immunological control in livestock. Journal of Zhejiang University. Science. B. 7(11):912-921.
- Ramsden, M., J. McDonald, and F. R. Wylie. 2002. Forest pests in the South Pacific region: A review of
 the major causal agents of tree disorders. Development of Forest Health Surveillance Systems for
 South Pacific Countries and Australia, Department of Primary Industries, Agency for Food and Fibre
 Sciences, Forestry Research.
- Randig, O., F. Deau, M. F. A. dos Santos, M. S. Tigano, R. M. D. G. Carneiro, and P. Castagnone-Sereno.
 2009. A novel species-specific satellite DNA family in the invasive root-knot nematode *Meloidogyne mayaguensis* and its potential use for diagnostics. European Journal of Plant Pathology 125(3):485 495.
- Randles, J. W. 2003. Economic impact of viroid diseases. Pages 3-11 in A. Hadidi, R. Flores, J. W. Randles,
 and J. S. Semancik, editors. Viroids. CSIRO Publishing. Collingwood, Victoria, Australia.
- Randolph, S. E. 2004. Tick ecology: Processes and patterns behind the epidemiological risk posed by
 ixodid ticks as vectors. Parasitology 129(Suppl.).

1 Randolph, S. E. 2008. Dynamics of tick-borne disease systems: Minor role of recent climate change. OIE 2 Revue Scientifique et Technique 27(2):367-381. 3 Rappole, J. H., S. R. Derrickson, and Z. Hubálek. 2000. Migratory birds and spread of West Nile virus in 4 the Western Hemisphere. Emerging Infectious Diseases 6(4):319-328. 5 Rappole, J. H., and Z. Hubálek. 2006. Birds and influenza H5N1 birus movement to and within North 6 America. Emerging Infectious Diseases 12(10):1486-1492. 7 Ratcliffe, B. 2009. University of Nebraska–Lincoln State Museum, Division of Entomology. Checklist of 8 the Dynastinae of Mexico, Guatemala, and Belize. Retrieved March 3, 2010, from 9 http://www.unl.edu/museum/research/entomology/Mexico-Survey/checklist.html 10 Rathore, M. P. S. 1995. Insect pests in agroforestry. International Centre for Research in Agroforestry. 73 11 pp. 12 Raut, S. K., and K. C. Ghose. 1984. Pestiferous land snails of India. Zoological Survey of India 11:1-151. 13 Reagan, D. P. 1991. The response of Anolis lizards to hurricane-induced habitat changes in a Puerto 14 Rican rain forest. Biotropica 23(4 A):468-474. 15 Reed, K. D., J. K. Meece, J. S. Henkel, and S. K. Shukla. 2003. Birds, migration and emerging zoonoses: 16 West Nile virus, lyme disease, influenza A and enteropathogens. Clinical Medicine & Research 1(1):5-17 12. 18 Reed, R. N. 2005. An ecological risk assessment of nonnative boas and pythons as potentially invasive 19 species in the United States. Risk Analysis 25(3):753-766. 20 Reed, R. N., and G. H. Rodda. 2009. Giant constrictors: Biological and management profiles and an 21 establishment risk assessment for nine large species of pythons, anacondas, and the Boa constrictor. 22 United States Department of the Interior, United States Geological Survey. 2009-1202. 323 pp. 23 Reeves, W. C., and A. Rudnick. 1951. A survey of the mosquitoes of Guam in two periods in 1948 and 24 1949 and its epidemiological implications. American Journal of Tropical Medicine and Hygiene 25 31(5):633-658. 26 Reichard, S. H., and P. White. 2001. Horticulture as a pathway of invasive plant introductions in the 27 United States. Bioscience 51(2):103-113. 28 Reidinger, R. F., and J. L. Libay. 1979. Perches coated with glue reduce bird damage in ricefield plots. 29 Pages 201-206 in Wildlife damage management, internet Center for Bird Control. University of 30 Nebraska.

- Reisen, W., H. Lothrop, R. Chiles, M. Madon, C. Cossen, L. Woods, S. Husted, V. Kramer, and J. Edman.
 2004. West Nile virus in California. Emerging Infectious Diseases 10(8):1369-1378.
- 3 Republic of Indonesia. 2004. Fishery law. October 6. 28 pp.
- 4 Republic of the Philippines. 1998. The Philippine fisheries code of 1998. No. 8550. February 25. 31 pp.
- 5 Rethwisch, M. D. 1989. Notes and exhibitions: the blue alfalfa aphid, *Acyrthosiphon kondoi* Shinji.
- 6 Proceedings of the Hawai'ian Entomological Society 29:5.
- 7 Reyes, D. 2010. Personal communication by David Reyes concerning aircraft inspection. August 29, 2010.
- 8 Reynes, J. M., D. Counor, S. Ong, C. Faure, V. Seng, S. Molia, J. Walston, M. C. Georges-Courbot, V.
- 9 Deubel, and J. L. Sarthou. 2005. Nipah virus in Lyle's flying foxes, Cambodia. Emerging Infectious
- 10 Diseases 11(7):1042-1047.
- Reynes, J. M., J. L. Soares, T. Hüe, M. Bouloy, S. Sun, S. L. Kruy, F. F. Sainte Marie, and H. Zeller. 2003.
 Evidence of the presence of Seoul virus in Cambodia. Microbes and Infection 5(9):769-773.
- Rhymer, J. M., and D. Simberloff. 1996. Extinction by hybridization and introgression. Annual Review of
 Ecology and Systematics 27:83-109.
- Rhymer, J. M., M. J. Williams, and M. J. Braun. 1994. Mitochondrial analysis of gene flow between New
 Zealand mallards (*Anas platyrhynchos*) and grey ducks (*Anas superciliosa*) The Auk 111:970-978.
- 17 Ricciardi, A. 2007. Are modern biological invasions an unprecedented form of global change?
 18 Conservation Biology 21(2):329-336.
- 19 Richardson, D. M., P. Binggeli, and G. Schroth. 2004. Invasive agroforestry trees: Problems and solutions.
- 20 Pages 371-396 in G. Schroth, G. da Fonseca, C. Harvey, and C. Gascon, editors. Agroforestry and
- 21 Biodiversity Conservation in Tropical Landscapes. Vol. 1. Island Press. Washington D.C., United States.
- Riley, J. 2002. Mammals on the Sangihe and Talaud Islands, Indonesia, and the impact of hunting and
 habitat loss. Oryx 36(3):288-296.
- Ritchie, S. A., and W. Rochester. 2001. Wind-blown mosquitoes and introduction of Japanese
 encephalitis into Australia. Emerging Infectious Diseases 7(5):900-903.
- 26 RMI EPPSO. 2005a. Marshall Islands and its people. RMI Economic Policy, Planning and Statistics Office,
- Office of the President. Republic of the Marshall Islands statistical yearbook 2004, chapter 1.
 September.
- - RMI EPPSO. 2005b. Tourism. RMI Economic Policy, Planning and Statistics Office, Office of the President.
 Republic of the Marshall Islands statistical yearbook 2004, chapter 13. September.

- RMI EPPSO. 2008. Fiscal year 2007 economic statistics tables. Republic of the Marshall Islands Economic
 Policy, Planning and Statistics Office.
- Robinet, O., J. L. Craig, and L. Chardonnet. 1998. Impact of rat species in Ouvea and Lifou (Loyalty
 Islands) and their consequences for conserving the endangered Ouvea Parakeet. Biological
 Conservation 86(2):223-232.
- Robinson, G. S., P. R. Ackery, I. J. Kitching, G. W. Beccaloni, and L. M. Hernández. 2001. Hostplants of the
 moth and butterfly caterpillars of the Oriental Region. The Natural History Museum, London, United
 Kingdom.
- 9 Roby, T. O., and D. W. Anthony. 1963. Transmission of equine piroplasmosis by *Dermacentor nitens* 10 Neumann. Journal of the American Veterinary Medical Association 142:768-769.
- Rocha, S., I. Ineich, and J. Harris. 2009. Cryptic variation and recent bipolar range expansion within the
 stumped-toed Gecko *Gehyra mutilata* across Indian and Pacific Ocean Islands. Contributions to
 Zoology 78(1):1-8.
- Rodda, G. H., and T. H. Fritts. 1992. The impact of the introduction of the colubrid snake *Boiga irregularis* on Guam's lizards. Journal of Herpetology 26(2):166-174.
- Rodda, G. H., T. H. Fritts, E. W. Campbell III, K. Dean-Bradley, G. Perry, and C. P. Qualls. 2002. Practical
 concerns in the eradication of island snakes. Pages 260-265 in C. R. Veitch and M. N. Clout, editors.
 Turning the Tide: The Eradication of Invasive Species. The World Conservation Union, Gland,
 Switzerland.
- Rodda, G. H., T. H. Fritts, and D. Chiszar. 1997. The disappearance of Guam's wildlife: New insights for
 herpetology, evolution ecology, and conservation. BioScience 47(9):565-574.
- Rodda, G. H., T. H. Fritts, and P. J. Conry. 1992. Origin and population growth of the brown treesnake,
 Boiga irregularis, on Guam. Pacific Science 46(1):46-57.
- Rodda, G. H., T. H. Fritts, M. J. McCoid, and E. W. Campbell III. 1999a. An overview of the biology of the
 brown treesnake (*Boiga irregularis*), a costly introduced pest on Pacific Islands. Pages 44-80 in G. H.
 Rodda, Y. Sawai, D. Chiszar, and H. Tanaka, editors. Problem snake management: The habu and the
 brown treesnake. Cornell University Press. Ithaca, New York.
- Rodda, G. H., T. H. Fritts, G. Perry, and E. W. Campbell III. 1998. Managing island biotas: Can indigenous
 species be protected from introduced predators such as the brown treesnake? Pages 95-108 in North
 American Wildlife and Natural Resources Conference.
- Rodda, G. H., T. H. Fritts, and J. D. Reichel. 1991. The distributional patterns of reptiles and amphibians
 in the Mariana Islands. Micronesica 24:195-210.

- Rodda, G. H., and J. A. Savidge. 2007. Biology and impacts of Pacific island invasive species. 2. *Boiga irregularis*, the brown treesnake (Reptilia: Colubridae). Pacific Science 61(3):307-324.
- Rodda, G. H., Y. Sawai, D. Chiszar, and H. Tanaka, editors. 1999b. Problem snake management: The habu
 and the brown treesnake. Cornell University Press. Ithaca, New York. 534 pp.
- Rödder, D., and S. Lötters. 2010. Potential distribution of the alien invasive brown treesnake *Boiga irregularis* (Reptilia: Colubridae). Pacific Science 64(1):11-22.
- Rodoni, B. C., Y. S. Ahlawat, A. Varma, J. L. Dale, and R. M. Harding. 1997. Identification and
 characterization of banana bract mosaic virus in India. Plant Disease 81(6):669-672.
- 9 Roiz, D., R. Eritja, R. Escosa, J. Lucientes, E. Marques, R. Melero-Alcibar, S. Ruiz, and R. Molina. 2007. A
 10 survey of mosquitoes breeding in used tires in Spain for the detection of imported potential vector
 11 species. Journal of Vector Ecology 32(1):10-15.
- Roll, U., T. Dayan, D. Simberloff, and H. K. Mienis. 2009. Non-indigenous land and freshwater gastropods
 in Israel. Biological Invasions 11(8):1963-1972.
- Romero-Nájera, I., A. D. Cuarón, and C. González-Baca. 2007. Distribution, abundance, and habitat use
 of introduced *Boa constrictor* threatening the native biota of Cozumel Island, Mexico. Biodiversity
 and Conservation 16(4):1183-1195.
- Romi, R., G. Sabatinelli, L. G. Savelli, M. Raris, M. Zago, and R. Malatesta. 1997. Identification of a North
 American mosquito species, *Aedes atropalpus* (Diptera: Culicidae), in Italy. Journal of the American
 Mosquito Control Association 13:245-246.
- Rorabaugh, J. C., J. M. Howland, and R. D. Babb. 2004. Distribution and habitat use of the Pacific treefrog
 (*Pseudacris regilla*) on the lower Colorado River and in Arizona. Southwestern Naturalist 49(1):94-99.
- Rosario, I., G. Soro, S. Déniz, O. Ferrer, F. Acosta, D. Padilla, and B. Acosta. 2010. Presence of *C. albidus*,
 C. laurentii and *C. uniguttulatus* in crop and droppings of pigeon lofts (*Columba livia*).
- 24 Mycopathologia 169(4):315-319.
- Rose, A. B., C. J. Pekelharing, and K. L. Platt. 1992. Magnitude of canopy dieback and implications for
 conservation of Southern Rata-Kamahi (*Metrosideros umbellata–Weinmannia racemosa*) forests,
 Central Westland, New Zealand. New Zealand Journal of Ecology 16:23-32.
- Rosen, G. E., and K. F. Smith. 2010. Summarizing the evidence on the international trade in illegal
 wildlife. EcoHealth:1-9.
- 30 Rosen, L., J.-C. Lien, D. A. Shroyer, R. H. Baker, and L.-C. Lu. 1989. Experimental vertical transmission of
- 31 Japanese encephalitis virus by *Culex tritaeniorhynchus* and other mosquitoes. American Journal of
- 32 Tropical Medicine and Hygiene 40(5):548-556.

Rosenthal, E. 2006. The New York Times Company. Bird flu virus may be spread by smuggling. Retrieved
 October 3, 2010 from

http://query.nytimes.com/gst/fullpage.html?res=9E00E3D8163FF936A25757C0A9609C8B63&pagew
 anted=allYear

Rothschild, C. M., and D. P. Knowles. 2007. Equine piroplasmosis. Pages 465-473 in D. C. Sellon and M. T.
 Long, editors. Equine infectious diseases. Saunders Elsevier. St. Louis, Missouri.

7 Roy, S. S., C. G. Jones, and S. Harris. 2002. An ecological basis for control of the mongoose *Herpestes*

- 8 *javanicus* in Mauritius: Is eradication possible? Pages 266-273 in C. R. Veitch and M. N. Clout, editors.
- 9 Turning the tide: The eradication of invasive species. IUCN SSC Invasive Species Specialist Group.

10 Gland, Switzerland.

- Rozeboom, L. E., and J. R. Bridges. 1972. Relative population densities of *Aedes albopictus* and *A. guamensis* on Guam. Bulletin of the World Health Organization 46(4):477-483.
- 13 Rudinsky, J. A. 1962. Ecology of Scolytidae. Annual Review of Entomology 7:327-348.

Rüegg, S. R., P. Torgerson, P. Deplazes, and A. Mathis. 2007. Age-dependent dynamics of *Theileria equi* and *Babesia caballi* infections in Southwest Mongolia based on IFAT and/or PCR prevalence data
 from domestic horses and ticks. Parasitology 134(7):939-947.

Ruiz, G. M., T. K. Rawlings, F. C. Dobbs, L. A. Drake, T. Mullady, A. Huq, and R. R. Colwell. 2000. Global
 spread of microorganisms by ships. Nature 408:49-50.

19 Rung, A., G. L. Venable, D. R. Miller, R. J. Gill, and D. J. Williams. 2007. United States Department of

20 Agriculture, Agricultural Research Service and Animal and Plant Health Inspection Service. Scale

21 insects: Identification tools for species of quarantine significance. Retrieved September 22, 2010

22 from http://www.sel.barc.usda.gov/scalekeys/ScaleInsectsHome/ScaleInsectsHome.html

- Russell, J. C., M. N. Clout, and D. R. Towns. 2007. Early detection and eradication of invading rats. Pages
 268-272 in G. W. Witmer, W. C. Pitt, and K. A. Fagerstone, editors. Managing vertebrate invasive
 species: Proceedings of an international symposium. United States Department of Agriculture,
 Animal and Plant Health Inspection Service, Wildlife Services, National Wildlife Research Center, Fort
- 27 Collins, Colorado.
- Russell, R., N. Rajapaksa, P. Whelan, and W. Langsford. 1984. Mosquito and other insect introductions to
 Australia aboard international aircraft and the monitoring of disinfection procedures. Pages 109–141
 in L. M, editor. Commerce and the Spread of Pests and Disease Vectors. Praeger. New York.

31	Russell, R. C. 1987. Survival of insects in the wheel bays of a Boeing 747B aircraft on flights between
32	tropical and temperate airports. Bulletin of the World Health Organization 65(5):659-662.

- Rwomushana, I., S. Ekesi, I. Gordon, and C. K. P. O. Ogol. 2008. Host plants and host plant preference
 studies for *Bactrocera invadens* (Diptera: Tephritidae) in Kenya, a new invasive fruit fly species in
- 3 Africa. Annals of the Entomological Society of America 101(2):331-340.
- Sabian, J. P. 2010. Personal communication by John Paul Sabian, Saipan customs officer. January 27,
 2010.
- Saddler, G. S. 1994. Acidovorax avenae subsp. citrulli. IMI Descriptions of Fungi and Bacteria Set 122.
 1213.
- Saidapur, S. K., and S. Girish. 2001. Growth and metamorphosis of *Bufo melanostictus* tadpoles: Effects
 of kinship and density. Journal of Herpetology 35(2):249-254.
- Saipan Tribune. 2010. Tinian airport improvement projects underway. Retrieved July 27, 2010 from
 http://www.saipantribune.com/newsstory.aspx?cat=1&newsID=99255
- 12 SAL. CESAC's ISPM 15 enforcement questions. Steamship Association of Louisiana. 4 pp.
- Salant, H., D. Y. Landau, and G. Baneth. 2009. A cross-sectional survey of *Toxoplasma gondii* antibodies
 in Israeli pigeons. Veterinary Parasitology 165(1-2):145-149.
- Samaratunga, H., J. W. Searle, and N. Hudson. 1998. Non-rabies Lyssavirus human encephalitis from fruit
 bats: Australian bat Lyssavirus (pteropid Lyssavirus) infection. Neuropathology and Applied
 Neurobiology 24(4):331-335.
- Samuelson, G. A., and J. L. Gressitt. 1965. The Cerambycidae (Coleopt.) of the Ryukyu Archipelago I.
 Pacific Insects 7(1):47-81.
- Sanchez, S., C. L. Hofacre, M. D. Lee, J. J. Maurer, and M. P. Doyle. 2002. Animal sources of salmonellosis
 in humans. Journal of the American Veterinary Medical Association 221(4):492-497.
- Sankaran, K. V. 2007. Coconut leaf beetle: *Brontispa longissima*. Asia-Pacific Forest Invasive Species
 Network Invasive Pest Fact Sheet. 01.
- Santa-Cecília, L. V. C., P. R. Reis, and J. C. Souza. 2002. About the nomenclature of coffee mealybug
 species in minas gerais and espírito Santo States, Brazil. Neotropical Entomology 31(2):333-334.
- 26 Santos-Barrera, G., G. Hammerson, B. Hedges, R. Joglar, S. Inchaustegui, L. Kuangyang, C. Wenhao, G.
- 27 Huiqing, S. Haitao, A. Diesmos, D. Iskandar, P. P. van Dijk, M. Matsui, B. Schmidt, C. Miaud, and I.
- 28 Martínez-Solano. 2009. International Union for Conservation of Nature. *Lithobates catesbeianus*.
- 29 Retrieved July 14, 2010 from http://www.iucnredlist.org/apps/redlist/details/58565/0

- 1 Saqib, M., K. L. Bayliss, and M. G. K. Jones. 2006. Identification of sweet potato little leaf phytoplasma
- associated with *Vigna unguiculata* var. *sesquipedalis* and *Lycopersicon esculentum*. Australasian Plant
 Pathology 35(3):293-296.
- Saunders, A., S. Blaffart, C. Morley, J. Kuruyawa, V. Masibalavu, and E. Seniloli. 2007. A "community"
 approach to invasive species management: some Pacific case studies. Pages 29-33 in G. W. Witmer,
 W. C. Pitt, and K. A. Fagerstone, editors. Managing vertebrate invasive species: Proceedings of an
- 7 international symposium. United States Department of Agriculture, Animal and Plant Health
- 8 Inspection Service, Wildlife Services, National Wildlife Research Center, Fort Collins, Colorado.
- Savage, A. M., J. A. Rudgers, and K. D. Whitney. 2009. Elevated dominance of extrafloral nectary-bearing
 plants is associated with increased abundances of an invasive ant and reduced native ant richness.
 Diversity and Distributions 15(5):751-761.
- Savage, J. 2002. The amphibians and reptiles of Costa Rica. The University of Chicago Press, Chicago,
 Illinois. 954 pp.
- Savarie, P., J. Shivik, G. White, J. Hurley, and L. Clark. 2001. Use of acetaminophen for large-scale control
 of brown treesnakes. Journal of Wildlife Management 65(2):358-365.
- Savarie, P. J., W. Scott Wood, G. H. Rodda, R. L. Bruggers, and R. M. Engeman. 2005. Effectiveness of
 methyl bromide as a cargo fumigant for brown treesnakes. International Biodeterioration and
 Biodegradation 56(1):40-44.
- 19 Savidge, J. A. 1984. Guam: Paradise lost for wildlife. Biological Conservation 30(4):305-317.
- Savidge, J. A. 1987. Extinction of an island forest avifauna by an introduced snake. Ecology 68(3):660 668.
- Savidge, J. A., L. Sileo, and L. M. Siegfried. 1992. Was disease involved in the decimation of Guam's
 avifauna? Journal of Wildlife Diseases 28(2):206-214.
- 24 Saville, P. 1999. The animal health status of Palau. Secretariat of the Pacific Community.
- Sawai, Y., A. Sakai, and Y. Kawamura. 1996. Pathogenesis of severe bites by certain pit vipers in Asia, and
 antivenom therapy. Toxicon 2(34):153.
- Sax, D. F., and J. H. Brown. 2000. The paradox of invasion. Global Ecology and Biogeography 9(5):363371.
- Scalera, R. 2006. *Trachemys scripta*. Delivering Alien Invasive Species Inventories for Europe. October 31.
 4 pp.

- Schaad, N. W., R. D. Frederick, J. Shaw, W. L. Schneider, R. Hickson, M. D. Petrillo, and D. G. Luster. 2003.
 Advances in molecular-based diagnostics in meeting crop biosecurity and phytosanitary issues.
- 3 Annual Review of Phytopathology 41:305-324.
- Schabel, H. G. 2006. Forest entomology in East Africa: Forest insects of Tanzania. Springer, Dordrecht,
 Netherlands.
- Schaffner, F. 2004. Mosquitoes in used tires in Europe: Species list and larval keys. European Mosquito
 Bulletin 16:7-12.
- Schallig, H. D. F. H., E. S. Da Silva, W. F. Van Der Meide, G. J. Schoone, and C. M. F. Gontijo. 2007. *Didelphis marsupialis* (Common Opossum): A potential reservoir host for zoonotic leishmaniasis in
 the metropolitan region of Belo Horizonte (Minas Gerais, Brazil). Vector-Borne and Zoonotic Diseases
 7(3):387-393.
- Schoener, A., and T. W. Schoener. 1984. Experiments on dispersal: Short-term floatation of insular
 anoles, with a review of similar abilities in other terrestrial animals. Oecologia 63(3):289-294.
- Schoener, T. W. 1970. Nonsynchronous spatial overlap of lizards in patchy habitats. Ecology 51(3):408 418.
- Schoener, T. W., D. A. Spiller, and J. B. Losos. 2001. Natural restoration of the species-area relation for a
 lizard after a hurricane. Science 294(5546):1525-1528.
- Schriever, T. A., J. Ramspott, B. I. Crother, and C. L. Fontenot Jr. 2009. Effects of hurricanes Ivan, Katrina,
 and Rita on a Southeastern Louisiana herpetofauna. Wetlands 29(1):112-122.
- Schultes, F. W. 2009. Species summary for *Manacha cantiana*. Retrieved Janurary 14, 2010 from
 http://www.animalbase.unigoettingen.de/zooweb/servlet/AnimalBase/home/species?id=2386
- Schultz, R., and B. Seifert. 2005. *Lasius neglectus* (Hymenoptera: Formicidae)–a widely distributed tramp
 species in Central Asia. Myrmecologische Nachrichten 7:47-50.
- Schumacher, J. 2006. Selected infectious diseases of wild reptiles and amphibians. Journal of Exotic Pet
 Medicine 15(1):18-24.
- Schwaner, T. D., and I. Ineich. 1998. *Emoia cyanura* and *E. impar* (Lacertilia, Scincidae) are partially
 syntopic in American Samoa. Copeia 1998(1):247-249.
- Schwarze, F. W. M. R., and D. Ferner. 2003. Ganoderma on trees–Differentiation of species and studies
 of invasiveness. Arboricultural Journal 27(1):59-77.
- 30 Schwenkmeyer, D. San Diego Natural History Museum. *Elgaria multicarinata*: Southern alligator lizard.
- 31 Retrieved June 23, 2010 from http://www.sdnhm.org/fieldguide/herps/elga-mul.html

- Schwenkmeyer, D. San Diego Natural History Museum. *Sceloporus occidentalis*: Western fence lizard.
 Retrieved June 22, 2010 from http://www.sdnhm.org/fieldguide/herps/scel-occ.html
- SCNPC. 2004. Fisheries law of the People's Republic of China. People's Republic of China, Standing
 Committee of the National People's Congress. 11 pp.
- Scott, D. R. 1977. An annotated listing of host plants of *Lygus hesperus* Knight. Entomological Society of
 America Bulletin 23(1):19-22.
- Seifert, B. 2000. Rapid range expansion in *Lasius neglectus* (Hymenoptera, Formicidae)–an Asian invader
 swamps Europe. Mitteilungen aus dem Museum für Naturkunde in Berlin/Deutsche Entomologische
 Zeitschrift 47(2):173-179.
- Sejvar, J. J., L. B. Schonberger, and E. D. Belay. 2008. Transmissible spongiform encephalopathies.
 Journal of the American Veterinary Medical Association 233(11):1705-1712.
- 12 Selander, J. 1986. Seasonal life history and economic importance of the major timber beetles of the

13 Zambian teak forest. Pages 287-301 in G. D. Piearce, editor. First international conference on the

14 teak forests of Southern Africa. Forest Department, Ndola, Zambia.

- Sellers, R. F. 1971. Quantitative aspects of the spread of foot-and-mouth disease. Veterinary Bulletin
 41:431-439.
- Sengebau, F., N. Waqa, and E. T. Vueti. 2005. Fruit flies in Palau. Secretariat of the Pacific Community
 Pest Advisory Leaflet. 44.
- Senne, D. A., J. C. Pedersen, D. L. Hutto, W. D. Taylor, B. J. Schmitt, and B. Panigrahy. 2000. Pathogenicity
 of West Nile virus in chickens. Avian Diseases 44(3):642-649.
- Serena, M. 1984. Distribution and habitats of parthenogenetic and sexual *Cnemidophorus lemniscatus* (Sauria: Teiidae) in Surinam. Copeia 1984(3):713-719.
- Severinghaus, L. L., and L. Chi. 1999. Prayer animal release in Taiwan. Biological Conservation 89:301 304.
- 25 Seymour, A., K. Varnham, S. Roy, S. Harris, L. Bhageerutty, S. Church, A. Harris, N. V. Jennings, C. Jones,
- A. Khadun, J. Mauremootoo, T. Newman, V. Tatayah, C. Webbon, and G. Wilson. 2005. Mechanisms
- 27 underlying the failure of an attempt to eradicate the invasive Asian musk shrew *Suncus murinus* from
- an island nature reserve. Biological Conservation 125(1):23-35.
- 29 Sgambelluri, R., V. Perez, P. Taijeron, D. Reyes, and P. Toves. 2009. Personal communication with
- 30 members and personnel from Guam Customs and Quarantine Agency, and the USDA-APHIS
- 31 Veterinary Services Guam risk assessment subteam. 2009.

- Shaw, C. E. 1946. The stump-toed gecko, *Peropus mutilatus* introduced into the San Diego California
 area. Herpetologica 3:125-126.
- Sheeline, L. 1991. Cultural significance of Pacific fruit bats (Pteropus) on the Chamorro people of Guam.
 World Wildlife Fund. July. 114 pp.
- Sherley, G., and S. Lowe. 2000. Towards a regional invasive species strategy for the South Pacific: Issues
 and options. in G. Sherley, editor. Invasive species in the Pacific: A technical review and draft regional
- 7 strategy. South Pacific Regional Environment Programme, Samoa.
- Sherwood, P. 2001. Buddhist contribution to social welfare in Australia. Journal of Buddhist Ethics 8:6174.
- Shih, T. H., C. C. Chou, and R. S. Morley. 2005. Monte Carlo simulation of animal-product violations
 incurred by air passengers at an international airport in Taiwan. Preventive Veterinary Medicine
 68(2-4):115-122.
- 13 Shimizu, A. 2010a. Personal communication between Lt. Annette Shimizu, Guam Customs and
- 14 Quarantine, and Lisa Kohl regarding mail inspections. May 7, 2010a.
- Shimizu, A. 2010b. Personal communication by Lt. Annette Shimizu Guam Customs and Quarantine.
 January 22, 2010b.
- Shimizu, Y., T. Kohama, T. Uesato, T. Matsuyama, and M. Yamagishi. 2007. Invasion of solanum fruit fly
 Bactrocera latifrons (Diptera: Tephritidae) to Yonaguni Island, Okinawa Prefecture, Japan. Applied
 Entomology and Zoology 42(2):269-275.
- Shine, C., J. K. Reaser, and A. T. Gutierrez. 2003. Invasive alien species in the Austral-Pacific region:
 National reports and directory of resources. The Global Invasive Species Programme. Cape Town,
 South Africa.
- Shiroma, H., and H. Akamine. 1992. A field experiment with removing all habus, *Trimeresurus flavoviridis*, from the residential area with traps. The Snake 24(1):101.
- Shiu, H., and L. Stokes. 2008. Buddhist animal release practices: Historic, environmental, public health
 and economic concerns Contemporary Buddhism 9:181-196.
- Shivaprasad, H. L. 2003. Pullorum disease and fowl typhoid. Page 568 in Y. M. Saif, H. J. Barnes, J. R.
 Glisson, A. M. Fadly, L. R. McDougald, and D. E. Swayne, editors. Diseases of poultry. Blackwell
 Publishing. Ames, Iowa.
- Shively, G. E. 1997. Poverty, technology, and wildlife hunting in Palawan. Environmental Conservation
 24(1):57-63.

- Shoaib, M., and L. Cagan. 2004. Natural enemies of slugs and snails recorded in Slovakia. Acta Fytotech
 Zootech 7:275-278.
- Shwiff, S. A., K. Gebhardt, K. N. Kirkpatrick, and S. S. Shwiff. 2010. Potential economic damage from
 introduction of brown treesnakes, *Boiga irregularis* (Reptilia: Colubridae), to the Islands of Hawai'i.
 Pacific Science 64(1):1-10.
- Silagyi, A. J., and W. N. Dixon. 2006. Assessment of chili thrips, *Scirtothrips dorsalis* Hood, in Florida.
 Florida Cooperative Agricultural Pest Survey Program Report. 2006-08-SDS-01.
- Silva, V. L., J. R. Nicoli, T. C. Nascimento, and C. G. Diniz. 2009. Diarrheagenic *Escherichia coli* strains
 recovered from urban pigeons (*Columba livia*) in Brazil and their antimicrobial susceptibility patterns.
 Current Microbiology 59(3):302-308.
- Simberloff, D. 1989. Which insect introductions succeed and which fail? SCOPE 37:61-75.
- Simberloff, D. 2005. The politics of assessing risk for biological invasions: The USA as a case study.
 Trends in Ecology and Evolution 20:216-222.
- Simmons, N. B. 2005. Order Chiroptera. in D. E. Wilson and D. M. Reeder, editors. Mammal species of
 the world. Vol. One. The Johns Hopkins University Press. Baltimore, Maryland.
- Simms, J. R. 2000. Swine disease survey in the Federated States of Micronesia 1995-1997. Results and
 recommendations (Chuuk, Kosrae, Yap, Pohnpei).
- Sinclair, W. A., and H. H. Lyon. 2005. Diseases of trees and shrubs. Second edition. Comstock Publishing
 Associates, Cornell University Press, Ithaca, New York. 660 pp.
- 20 Singapore Customs. 2007a. Containerized cargoes. Retrieved September 22, 2010 from
- 21 http://www.customs.gov.sg/leftNav/trad/cle/Containerised+Cargoes.htm
- 22 Singapore Customs. 2007b. Conventional cargoes. Retrieved September 22, 2010 from
- 23 http://www.customs.gov.sg/leftNav/trad/cle/Conventional+Cargoes.htm
- Singapore SRS. Date ?. Assurance certification scheme (ACS) for phytosanitary certificate. Singapore,
 Sembawang Research Station, Agri-Food and Veterinary Authority, Plant Health Import and Export
 Division, Plant Regulatory Branch. 15 pp.
- 27 Singapore SRS. 2003. Accreditation scheme for pest control agency to conduct phytosanitary treatment
- of imported risked goods and exported certified plant related materials. Singapore, Sembawang
- 29 Research Station, Agri-Food and Veterinary Authority, Plant Health Import and Export Division, Plant
- 30 Regulatory Branch. November. 26 pp.

1	Singapore SRS. 2005. Import, export and transshipment of plants. Singapore, Sembawang Research
2	Station, Agri-Food and Veterinary Authority, Quarantine and Inspection Department.

- Singh, P., and R. S. Bhandari. 1987. Insect pests of *Acacia tortilis* in India. Indian Forester 113(11):734 743.
- 5 Singleton, G. R., L. A. Hinds, C. J. Krebs, and D. M. Spratt, editors. 2003. Rats, mice, and people.
- 6 Australian Center for International Agricultural Research. Canberra, Australia. 564 pp.
- 7 Smith, B. J. 1989. Travelling snails. Journal of Medical and Applied Malacology 1:195-204.
- Smith, C. F., and M. M. Cermeli. 1979. An annotated list of Aphididae (Homoptera) of the Caribbean
 islands and South and Central America. North Carolina Agricultural Research Service. Technical
 Bulletin. 259. June.
- Smith, D. G., J. T. Polhemus, and E. A. VanderWerf. 2000. Efficacy of fish-flavored diphacinone bait
- blocks for controlling small Indian mongoose (*Herpestes auropunctatus*) populations in Hawai'i.
 'Elepaio 60(6):47-51.
- 14 Smith, H. M. 1946. Handbook of lizards. Cornell University Press, Ithaca, New York. 557 pp.
- Smith, J. C., and B. L. Phillips. 2006. Toxic tucker: The potential impact of cane toads on Australian
 reptiles. Pacific Conservation Biology 12:40-49.
- Smith, K. G. 2005. An exploratory assessment of Cuban treefrog (*Osteopilus septentrionalis*) tadpoles as
 predators of native and nonindigenous tadpoles in Florida. Amphibia Reptilia 26(4):571-575.
- Smith, M. A. 1943. The fauna of British India, Ceylon, and Burma, including the whole of the Indo Chinese sub-region. Reptilia and Amphibia. Taylor and Francis, London, England. 583 pp.
- Smith, R. 1999. University of Michigan Museum of Zoology, Animal Diversity Web. *Anolis carolinensis*.
 Retrieved June 25, 2010 from
- 23 http://animaldiversity.ummz.umich.edu/site/accounts/information/Anolis_carolinensis.html
- Smith, S., and A. Moore. 2008. Early detection pest risk assessment coconut rhinoceros beetle. United
 States Department of Agriculture, Forest Service. R5-FHP-2008-01. March.
- 26 Snow, R. W., K. L. Krysko, K. M. Enge, L. Oberhofer, A. Warren-Bradley, and L. Wilkins. 2007. Introduced
- 27 populations of *Boa constrictor* (Boidae) and *Python molurus bivittatus* (*Pythonidae*) in Southern
- 28 Florida. Pages 416-438 in R. W. Henderson and R. Powell, editors. Biology of the boas and pythons.
- 29 Eagle Mountain Publishing. Eagle Mountain, Utah.

- 1 Snyder, S. A. 1992. U.S. Department of Agriculture, Forest Service, Rocky Mountain Research Station,
- 2 Fire Sciences Laboratory. *Elymus repens*. Retrieved March 15, 2010 from
- 3 http://www.fs.fed.us/database/feis/plants/graminoid/elyrep/all.html
- Sol, D., and L. Lefebvre. 2000. Behavioural flexibility predicts invasion success in birds introduced to New
 Zealand. Oikos 90:599-605.
- 6 Somma, L. A. 2010a. United States Geological Survey, Nonindigenous Aquatic Species Database.
- 7 *Pelodiscus sinensis*. Retrieved October 18, 2010 from
- 8 http://nas.er.usgs.gov/queries/factsheet.aspx?SpeciesID=1278
- 9 Somma, L. A. 2010b. United States Geological Survey, Nonindigenous Aquatic Species Database.
- 10 *Pseudacris regilla*. Retrieved June 23, 2010 from
- 11 http://nas.er.usgs.gov/queries/factsheet.aspx?SpeciesID=59
- 12 Sommer, J. H., H. Kreft, G. Kier, W. Jetz, J. Mutke, and W. Barthlott. 2010. Projected impacts of climate
- change on regional capacities for global plant species richness. Published online. Proceedings of the
 Royal Society B: Biological Sciences.
- Somsen, H. W., and W. H. Sill Jr. 1970. The wheat curl mite, *Aceria tulipae* Keifer, in relation to
 epidemiology and control of wheat streak mosaic. Kansas Agricultural Experiment Station Research
 Publication. 162.
- SON. 2003a. Society of Nematologists. *Meloidogyne mayaguensis* Rammah & Hirschmann, 1988.
 Retrieved April 2, 2010 from http://nematode.unl.edu/pest51.htm
- 20 SON. 2003b. Society of Nematologists. Zygotylenchus guevarai (Tobar Jiménez, 1963) Braun & Loof,
- 21 1966. Retrieved April 2, 2010 from http://nematode.unl.edu/pest47.htm
- Sonenshine, D. E., and T. N. Mather. 1994. Ecological dynamics of tick-borne zoonoses. Oxford University
 Press, New York City, New York.
- Song, M., B. Wang, J. Liu, and N. Gratz. 2003. Insect vectors and rodents arriving in China aboard
 international transport. Journal of Travel Medicine 10(4):241-244.
- Song, W., N. Torrez-Martinez, W. Irwin, F. J. Harrison, R. Davis, M. Ascher, M. Jay, and B. Hjelle. 1995.
 Isla Vista virus: A genetically novel hantavirus of the California vole *Microtus californicus*. Journal of
- 28 General Virology 76(12):3195-3199.
- South Australia. 2010. Plant quarantine standard. Government of South Australia, Primary Industries and
 Resources. March. 92 pp.
- Space, J. C., and M. Falanruw. 1999. Observations on invasive plant species in Micronesia. United States
 Department of Agriculture, Forest Service, Pacific Southwest Research Station, Institute of Pacific

Islands Forestry. Report to the Pacific Islands Committee, Council of Western State Foresters.
 February 22-26, 1999.

Space, J. C., D. H. Lorence, and A. M. LaRosa. 2009. Report to the Republic of Palau: 2008 update on
 invasive plant species. United States Department of Agriculture, Forest Service, Pacific Southwest
 Research Station, Institute of Pacific Islands Forestry. March 2.

- 6 Space, J. C., B. Waterhouse, J. S. Denslow, and D. Nelson. 2000. Invasive plant species on Rota,
- 7 Commonwealth of the Northern Mariana Islands. United States Department of Agriculture, Forest
- 8 Service, Pacific Southwest Research Station, Institute of Pacific Islands Forestry. October 25.
- Space, J. C., B. Waterhouse, J. Miles, J. Tiobech, and K. Rengulbai. 2003. Report to the Republic of Palau
 on invasive plant species of environmental concern. United States Department of Agriculture, Forest
 Service, Pacific Southwest Research Station, Institute of Pacific Islands Forestry. May 5.
- 12 Spaulding, P. 1961. Foreign diseases of forest trees of the world. United States Department of
- 13 Agriculture, Forest Service, Northeastern Forest Experiment Station. Agriculture Handbook No. 197.
- 14 SPC. 1987. Papuana beetles. South Pacific Commission. Suva, Fiji. Advisory Leaflet 21.
- SPC. 1999. Giant African Snail. Secretariat of the Pacific Community Plant Protection Service. Suva, Fiji.
 Pest Advisory leaflet 6.
- 17 SPC 2001. False Kava. Secretariat of the Pacific Community Plant Protection Service. Pest Alert 19.
- 18 SPC. 2002. Secretariat of the Pacific Community Plant Protection Service. Species profiles: oriental fruit
- 19 fly (*Bactrocera dorsalis* [Hendel]). Retrieved March 15, 2010 from
- 20 http://www.spc.int/Pacifly/Species_profiles/B_dorsalis.htm
- SPC. 2005. Whitefly threat in FSM. Secretariat of the Pacific Community Plant Protection Service. Suva,
 Fiji. Pacific Pest Info. 60.
- 23 SPC. 2008. Pocket statistical summary. Secretariat of the Pacific Community.
- SPC. 2010. Secretariat of the Pacific Community, Land Resources Division. Strenghening animal disease
 diagnostic capacity in the Pacific. Retrieved October 15, 2010 from
- 26 http://www.spc.int/lrd/index.php?option=com_content&view=article&id=595
- 27 Specht, W. 2003. Residents protest Navy's killing of Guam carabao. Stars and Stripes. August 16, 2003.
- Speedy, E. D., and R. L. Mumme. 1994. Effects of reduced food intake and loss of body mass on sprint
 speed in *Anolis carolinensis*. Journal of Herpetology 28(3):395-400.

- 1 Spencer, J., V. Monomay, and M. Breitfuss. 2009. Saltmarsh as habitat for birds and other vertebrates.
- Pages 149-162 in N. Saintilan, P. Adam, R. Connelly, and P. Dale, editors. Australian saltmarsh
 ecology. CSIRO Publishing. Collingwood, Australia.
- Spennemann, D. H. R. 1997. Distribution of rat species (*Rattus* spp.) on the atolls of the Marshall Islands:
 past and present dispersal. Atoll Research Bulletin 443.
- Sperry, J. H., and C. A. Taylor. 2008. Habitat use and seasonal activity patterns of the Great Plains
 ratsnake (*Elaphe guttata emoryi*) in central Texas. Southwestern Naturalist 53(4):444-449.
- Spiller, D. A., J. B. Losos, and T. W. Schoener. 1998. Impact of a catastrophic hurricane on island
 populations. Science 281(5377):695-697.
- Spiller, D. A., and T. W. Schoener. 1988. An experimental study of the effects of lizards on web-spider
 communities. Ecological Monographs 58(2):57-77.

Spiller, D. A., and T. W. Schoener. 1990. Lizards reduce food consumption by spiders: Mechanisms and
 consequences. Oecologia 83:150-161.

- Spiller, D. A., and T. W. Schoener. 1994. Effects of top and intermediate predators in a terrestrial food
 web. Ecology 75(1):182-196.
- Spilman, T. J. 1982. False powderpost beetles of the genus *Dinoderus* in North America (Coleoptera,
 Bostrichidae). Coleopterists Bulletin 36(2):193-196.
- SPREP. 2000. Invasive species in the Pacific: A technical review and draft regional strategy. South Pacific
 Regional Environment Programme. June 2000.
- Spurr, E. B., and G. R. Sandlant. 2004. Risk assessment for the establishment of West Nile virus in New
 Zealand. Landcare Research New Zealand. Landcare Research science series.
- Srivastava, P. D. 1992. Problem of land snail pests in agriculture (a study of the giant African snail).
 Concept Publishing Company, New Delhi, India. 234 pp.
- Staikou, A., M. Lazaridou-Dimitriadou, and E. Pana. 1990. The life cycle, population dynamics, growth
 and secondary production of the snail *Bradybaena fruticum* (Müller, 1774) (Gastropoda Pulmonata)
 in northern Greece. Journal of Molluscan Studies 56(2):137-146.
- 27 Stallknecht, D. E., E. Nagy, D. B. Hunter, and R. D. Slemons. 2007. Avian influenza. Pages 108-130 in N. J.
- Thomas, D. B. Hunter, and C. T. Atkinson, editors. Infectious diseases of wild birds. Blackwell
 Publishing. Ames, Iowa.
- Stallknecht, D. E., S. M. Shane, M. T. Kearney, and P. J. Zwank. 1990. Persistence of avian influenza
 viruses in water. Avian Diseases 34(2):406-411.

- 1 Stamps, D. J. 1978. *Phytophthora heveae*. CMI Descriptions of Pathogenic Fungi and Bacteria Set 60. 594.
- Stamps, D. J. 1984. *Phytophthora megakarya*. CMI Descriptions of Pathogenic Fungi and Bacteria Set 84.
 832.
- 4 Stanford, J. 2010. Personal communication by James Stanford, United States Geological Survey. 2010.
- 5 Stanford, J. and G. Rodda. 2007. The Brown Treesnake Rapid Response Team. In G.W. Witmer, W.C. Pitt,
- 6 and K.A. Fagerstone (eds). Managing Vertebrate Invasive Species- Proceedings of a Symposium, Fort
- 7 Collins, Colorado: National Wildlife Research Center, p.175-217.
- 8 Stanford University. 2001. Fascioliasis. Retrieved July 16, 2010 from
- 9 http://www.stanford.edu/class/humbio103/ParaSites2001/fascioliasis/Fasciola.htm
- Starck, J. M., and K. Beese. 2001. Structural flexibility of the intestine of Burmese python in response to
 feeding. Journal of Experimental Biology 204(2):325-335.
- Starck, J. M., and K. Beese. 2002. Structural flexibility of the small intestine and liver of garter snakes in
 response to feeding and fasting. Journal of Experimental Biology 205(10):1377-1388.
- Stark, H. E. 1963. Nesting habits of the California vole, *Microtus californicus*, and microclimatic factors
 affectin its nests. Ecology 44(4):663-669.
- 16 Starr, F., K. Starr, and L. Loope. 2003. *Thunbergia grandiflora*. USGS-BRD report:
- 17 <u>http://www.hear.org/starr/hiplants/reports/pdf/thunbergia_grandiflora.pdf</u>
- 18 State of Michigan. 2007. Emerging disease issues. About bovine tuberculosis. Retrieved November 10,
- 19 2010 from http://www.michigan.gov/emergingdiseases/0,1607,7-186-25804---,00.html
- Steadman, D. W. 1999. The prehistory of vertebrates, especially birds, on Tinian, Aguiguan, and Rota,
 Northern Mariana Islands. Micronesica 31(2):319-345.
- Steadman, D. W., E. C. Greiner, and C. S. Wood. 1990. Absence of blood parasites in indigenous and
 introduced birds from the Cook Islands, South Pacific. Cons. Biol. 4(4):398-404.
- Stebbing, E. P. 1914. Indian forest insects of economic importance: Coleoptera. Eyre and Spottiswoode,
 Ltd., London, United Kingdom.
- Steele, T. W., C. V. Moore, and N. Sangster. 1990. Distribution of *Legionella longbeachae* serogroup 1
 and other Legionellae in potting soils in Australia. Applied and Environmental Microbiology
 56(10):2984-2988.
- Stein, A., and D. Raoult. 1999. Pigeon pneumonia in provence: A bird-borne Q fever outbreak. Clinical
 Infectious Diseases 29(3):617-620.

- Stenseth, N. C., H. Leirs, A. Skonhoft, S. A. Davis, R. P. Pech, H. P. Andreassen, G. R. Singleton, M. Lima, R.
 S. Machang'u, R. H. Makundi, Z. Zhang, P. R. Brown, D. Shi, and X. Wan. 2003. Mice, rats, and people:
 The bio-economics of agricultural rodent pests. Frontiers in Ecology and the Environment 1(7):367-
- 4 375.
- Stevenson, H. M. 1976. Vertebrates of Florida: Identification and distribution. University Presses fo
 Florida, Gainesville, Florida.
- 7 Stinner, R., K. Suiter, W. Bailey, and J. Pickering. 2010. National Biological Information
- 8 Infrastructure/U.S. Geological Survey. Kinds of North American invasives. Retrieved April 20, 2010
- 9 from http://www.discoverlife.org/mp/20q?act=x_checklist&list=North_American_Invasives
- Stohlgren, T. J., and J. L. Schnase. 2006. Risk analysis for biological hazards: What we need to know
 about invasive species. Risk Analysis 26:163-173.
- 12 Stone, B. C. 1970. The flora of Guam. Micronesica 6:1-659.
- 13 Stone, C. P. 1985. Alien animals in Hawai'i's native ecosystems: Toward controlling the adverse effects of
- introduced vertebrates. Pages 251-297 in C. P. Stone and J. M. Scott, editors. Hawai'i's terrestrial
 ecosystems: Preservation and management. Cooperative National Park Resources Studies Unit.
 Honolulu.
- 16 Honolulu.
- 17 Stone, K. R. 2010. U.S. Department of Agriculture, Forest Service, Rocky Mountain Research Station, Fire
- 18 Sciences Laboratory. *Polygonum perfoliatum*. Retrieved March 16, 2010 from
- 19 http://www.fs.fed.us/database/feis/plants/vine/polpef/all.html
- 20 Strickland, R. K., and R. R. Gerrish. 1964. Distribution of the tropical horse tick in the United States, with
- notes on associated cases of equine piroplasmosis. Journal of the American Veterinary Medical
 Association 144(8):875-878.
- Struebig, M. J., M. E. Harrison, S. M. Cheyne, and S. H. Limin. 2007. Intensive hunting of large flying foxes
 Pteropus vampyrus natunae in Central Kalimantan, Indonesian Borneo. Oryx 41(3):390-393.
- 25 Stuart, A. M., C. V. Prescott, G. R. Singleton, R. C. Joshi, and L. S. Sebastian. 2007. The rodent species of
- the Ifugao Rice Terraces, Philippines–Target or non-target species for management? International
 Journal of Pest Management 53(2):139-146.
- Suarez, A. V., D. A. Holway, and T. J. Case. 2001. Patterns of spread in biological invasions dominated by
 long-distance jump dispersal: Insights from Argentine ants. Proceedings of the National Academy of
 Sciences 98(3):1095-1100.
- Suckling, D. M., and E. G. Brockerhoff. 2010. Invasion biology, ecology, and management of the light
 brown apple moth (Tortricidae). Annual Review of Entomology 55:285-306.

1 2	Sugiura, S., Y. Yamaura, and H. Makihara. 2008. Biological invasion into the nested assemblage of tree– beetle associations on the oceanic Ogasawara Islands. Biological Invasions 10(7):1061-1071.
3	Sulkin, S. E., and R. Allen. 1974. Virus infections in bats. Monographs in virology 8(0):1-103.
4 5	Sullivan, J. 2005. Species: <i>Cryptoblepharus plagiocephalus</i> , Péron's snake-eyed skink. Retrieved August 3, 2010 from http://www.wildherps.com/species/C.plagiocephalus.html#11/11/2005
6	Sullivan, W. N. 1958. Insect survival in jet aircraft. Journal of Economic Entomology 51(2):239-241.
7 8	Suominen, O., L. Edenius, G. Ericsson, and V. R. De Dios. 2003. Gastropod diversity in aspen stands in coastal northern Sweden. Forest Ecology and Management 175(1-3):403-412.
9 10 11	Supriadi. 2003. A simple method for distinguishing isolates of blood disease bacterium (BDB) from <i>Ralstonia solanacearum</i> through detection of bacteriophage production. Australasian Plant Pathology 32(3):429-431.
12 13 14	Surkov, I. V., A. G. J. M. Oude Lansink, and W. Van Der Werf. 2009. The optimal amount and allocation of sampling effort for plant health inspection. European Review of Agricultural Economics 36(3):295-320.
15 16	Süss, J. 2003. Epidemiology and ecology of TBE relevant to the production of effective vaccines. Vaccine 21(Supplement 1):19-35.
17 18 19 20	Suzuki, S., M. Shinagawa, T. Tamura, Y. Okuno, S. Hotta, and H. W. Lee. 1988. Seroepidemiological studies of Hantaan related virus in wild rodents captured at harbor area and in vessels of Port Shimizu, Japan, 1981-1986. Pages 238-242 in P. Thongcharoen and E. Kurstak, editors. Virus diseases in Asia. Mahidol University. Bangkok, Thailand.
21	Swayne, D. E. 2008. Avian influenza. Blackwell Publishing, Ames, Iowa.
22 23	Swayne, D. E., and D. J. King. 2003. Avian influenza and Newcastle disease. Journal of the American Veterinary Medical Association 222(11):1534-1540.
24 25 26	Syversen, E., F. J. Pineda, and J. Watson. 2008. Temperature variations recorded during interinstitutional air shipments of laboratory mice. Journal of the American Association for Laboratory Animal Science 47(1):31-36.
27 28 29	Tack, A. 2010. JHSV fast catamaran transport program moves forward. Retrieved September 28, 2010 from http://www.militaryphotos.net/forums/showthread.php?139300-JHSV-Fast-Catamaran- Transport-Program-Moves-Forward
30	Tagawa, K., and J. Q. Torres. 2007. Guam ports of entry. CMTF Ports and Customs Subcommittee. August

31 23-27. 42 pp.

- Taijeron, P. 2009. Personal communication by Major Philip Taijeron, Guam Customs and Quarantine
 Agency. 2009.
- Taijeron, P. 2010a. Personal communication by Major Philop Taijeron concerning Guam Customs and
 Quarantine Agency. January 20, 2010a.
- Taijeron, P. 2010b. Personal communication by Philop Taijeron, Assistant Chief, Special Enforcement
 Division Guam Customs and Quarantine Agency, concerning aircraft inspection. August 29, 2010b.
- Taijeron, P. 2010c. Personal communication by Philop Taijeron, Assistant Chief, Special Enforcement
 Division Guam Customs and Quarantine Agency, concerning aircraft inspection; more information.
 August 29, 2010c.
- Takahashi, K. 1984. Survey on accidental introductions of insects entering Japan via aircraft. Pages 65-79
 in Laird M, editor. Commerce and the Spread of Pests and Disease Vectors. Praeger. New York.

12 Tanaka, H., T. Kondok, A. Kato, T. Uchiyama, and M. Shibao. 2001. A screening method of repellent

- 13 materials for the tree slug, *Limax marginatus* Muller. Bulletin of the Osaka Agricultural Research
- 14 Center 37:23-26.
- Tanaka, K. 1927. Insects and fungi detected on imported plants at the Nagoya Plant Quarantine Station
 during 1926. Insect World 31(3):102-104.
- Tanner, E. V. J., V. Kapos, and J. R. Healey. 1991. Hurricane effects on forest ecosystems in the
 Caribbean. Biotropica 23(4 A):513-521.
- Tantivanich, S., P. I. Ayuthaya, W. Usawattanakul, and P. Imphand. 1992. Hantaanvirus among urban rats
 from a slum area in Bangkok. The Southeast Asian journal of tropical medicine and public health
 23(3):504-509.
- Tatem, A. J., S. I. Hay, and D. J. Rogers. 2006a. Global traffic and disease vector dispersal. Proceedings of
 the National Academy of Sciences of the United States of America 103(16):6242-6247.
- Tatem, A. J., D. J. Rogers, and S. I. Hay. 2006b. Global transport networks and infectious disease spread.
 Advances in Parasitology 62:293-343.
- Taylor, L. H., S. M. Latham, and M. E. J. Woolhouse. 2001. Risk factors for human disease emergence.
 Philosophical Transactions of the Royal Society B: Biological Sciences 356(1411):983-989.
- Taylor, M. A., R. L. Coop, and R. L. Wall. 2007. Veterinary parasitology. Third edition. Blackwell
 Publishing, Ames, Iowa.
- Tee, K. K., Y. Takebe, and A. Kamarulzaman. 2009. Emerging and re-emerging viruses in Malaysia, 1997 2007. International Journal of Infectious Diseases 13(3):307-318.

Teixeira, É. P., J. P. S. Novo, and E. Berti Filho. 2002. First record of *Sinoxylon anale* Lesne and *Sinoxylon senegalensis* (Karsch) (Coleoptera: Bostrichidae) in Brazil. Neotropical Entomology 31(4):651-652.

Telfer, S., A. Holt, R. Donaldson, and X. Lambin. 2001. Metapopulation processes and persistence in
 remnant water vole populations. Oikos 95:31-42.

5 Tershy, B. R., C. J. Donlan, B. S. Keitt, D. A. Croll, J. A. Sanchez, B. Wood, M. A. Hermosillo, G. R. Howald,

6 and N. Biavaschi. 2002. Island conservation in Northwest Mexico: A conservation model integrating

7 research, education and exotic mammal eradication. Pages 293-300 in C. R. Veitch and M. N. Clout,

8 editors. Turning the tide: The eradication of invasive species. IUCN SSC Invasive Species Specialist

9 Group, Gland, Switzerland and Cambridge, United Kingdom.

- 10 Texas Department of State Health Services. 2010. Infectious Disease Control Unit. Information on
- 11 murine typhus (fleaborne typhus). Retrieved November 10, 2010 from
- 12 http://www.dshs.state.tx.us/idcu/disease/murine_typhus/information/
- 13 TFTSP. 1996. International Union for the Conservation of Nature, Tortoise and Freshwater Turtle
- 14 Specialist Group. *Trachemys scripta*. Retrieved October 16, 2010 from
- 15 http://www.iucnredlist.org/apps/redlist/details/22028/0
- 16 Thakur, M. L. 1999. Insect pest status of poplars in India. Indian Forester 125(9):866-872.
- The Associated Press. 2004. Raycom Media Station, WorldNow. West Nile virus cost LA \$20 million.
 Retrieved July 7, 2010 from http://www.kplctv.com/Global/story.asp?S=2358859
- 19 The White House. 1999. Executive order 13112: Invasive species. Federal Register 64(25):6183-6186.
- Thibault, J. C., J. L. Martin, A. Penloup, and J. Y. Meyer. 2002. Understanding the decline and extinction
 of monarchs (Aves) in Polynesian Islands. Biological Conservation 108(2):161-174.
- Thomas, C., D. J. King, and D. E. Swayne. 2008. Thermal inactivation of avian influenza and Newcastle
 disease viruses in chicken meat. Journal of Food Protection 71(6):1214-1222.
- Thomas, J. E., M. L. Iskra-Caruana, and D. R. Jones. 1994. Banana bunchy top disease. International
 Network for the Improvement of Banana and Plantain. No. 4. 2 pp.
- Thomas, J. E., and L. V. Magnaye. 1996. Banana bract mosaic disease. International Network for the
 Improvement of Banana and Plantain. Montpellier, France. INIBAP *Musa* Disease Fact Sheet. 7.
- Thomas, N. J., D. B. Hunter, and C. T. Atkinson, editors. 2007. Infectious diseases of wild birds. Blackwell
 Publishing. Ames, Iowa. 484 pp.
- Thomson, G. M. 1922. The naturalisation of animals and plants in New Zealand. Cambridge University
 Press, London, England.

- Thomson, G. R., W. Vosloo, and A. D. S. Bastos. 2003. Foot and mouth disease in wildlife. Virus Research
 91(1):145-161.
- Timm, R. M. 1994a. House mice. Cooperative Extension Division, Institute of Agriculture and Natural
 Resources, University of Nebraska–Lincoln; United States Department of Agriculture, Animal and
 Plant Health Inspection Service, Animal Damage Control; and Great Plains Agricultural Council,
 Wildlife Committee.
- Timm, R. M. 1994b. Norway rats. Cooperative Extension Division, Institute of Agriculture and Natural
 Resources, University of Nebraska–Lincoln; United States Department of Agriculture, Animal and
 Plant Health Inspection Service, Animal Damage Control; and Great Plains Agricultural Council,
- 10 Wildlife Committee.
- Tinsley, R. C., and M. J. McCoid. 1996. Feral populations of *Xenopus* outside Africa. Pages 81-94 in R. C.
 Tinsley and H. R. Kobel, editors. The biology of *Xenopus*. Oxford University Press. New York City, New
 York.
- TMG. 2009. Telegraph Media Group. Snakes on a plane force Qantas to ground flight. Retrieved July 27,
 2010 from http://www.telegraph.co.uk/news/newstopics/howaboutthat/5161843/Snakes-on-a plane-force-Qantas-to-ground-flight.html
- TNC and NRDC. 1992. The alien pest species invasion in Hawai'i: background study and
 recommendations for interagency planning. The Nature Conservancy of Hawai'i and the Natural
 Resources Defense Council.
- To, H., R. Sakai, K. Shirota, C. Kano, S. Abe, T. Sugimoto, K. Takehara, C. Morita, I. Takashima, T.
- 21 Maruyama, T. Yamaguchi, H. Fukushi, and K. Hirai. 1998. Coxiellosis in domestic and wild birds from
- 22 Japan. Journal of Wildlife Diseases 34(2):310-316.
- Tobin, M. E. 1994. Polynesian rats. Cooperative Extension Division, Institute of Agriculture and Natural
 Resources, University of Nebraska–Lincoln; United States Department of Agriculture, Animal and
 Plant Health Inspection Service, Animal Damage Control; and Great Plains Agricultural Council,
 Wildlife Committee.
- Tobin, M. E., and M. W. Fall. 2004. Pest control: Rodents. United States Department of Agriculture,
 Animal and Plant Health Inspection Service, Wildlife Services, National Wildlife Research Center. Staff
 publications.
- Todeno, J. P. 2009. Guam-Guam-Guam. Hocog: Military training on Rota to benefit island. Retrieved July
 27, 2010 from http://jgpo-guam-cmtf.blogspot.com/2009/02/hocog-military-training-on-rota-to.html
- Tokita, M., and S. Kuratani. 2001. Normal embryonic stages of the Chinese softshelled turtle *Pelodiscus sinensis* (Trionychidae). Zoological Science 18(5):705-715.

- 1 Tomiczek, C., H. Braasch, W. Burgermeister, K. Metge, U. Hoyer, and M. Brandstetter. 2003.
- 2 Identification of *Bursaphelenchus* spp. isolated from Chinese packaging wood imported to Austria.
- 3 Nematology 5(4):573-581.
- Tompkins, D. M., and D. M. Gleeson. 2006. Relationship between avian malaria distribution and an
 exotic invasive mosquito in New Zealand. Journal of the Royal Society of New Zealand 36(2):51-62.
- 6 Totten, J. 2008. Zoonotic disease education in Palau. University of Washington School of Medicine.
- Touza, J., K. Dehnen-Schmutz, and G. Jones. 2007. Economic analysis of invasive species policies. Pages
 353-366 in W. Nentwig, editor. Biological Invasions. Springer. Berlin, Germany.
- Towns, D. R., I. A. E. Atkinson, and C. H. Daugherty. 2006. Have the harmful effects of introduced rats on
 islands been exaggerated? Biological Invasions 8:863-891.
- Townsend, J. H., J. M. Eaton, R. Powell, J. S. Parmerlee Jr., and R. W. Henderson. 2000. Cuban treefrogs
 (Osteopilus septentrionalis) in Anguilla, Lesser Antilles. Caribbean Journal of Science 36(3-4):326-328.
- TPWS. 2008. Tasmania Parks and Wildlife Service. Delicate skink, *Lampropholis delicata*. Retrieved June
 22, 2010 from http://www.parks.tas.gov.au/index.aspx?base=5321
- TRAFFIC. 2008. What's Driving the Wildlife Trade? A Review of Expert Opinion on Economic and Social
 Drivers of the Wildlife Trade and Trade Control Efforts in Cambodia, Indonesia, Lao PDR and Vietnam.
 East Asia and Pacific Region Sustainable Development Department, World Bank.
- Trávniček, M., L. Čisláková, W. Deptuła, M. Stosik, and M. R. Bhide. 2002. Wild pigeons and pheasants–A
 source of *Chlamydophila psittaci* for humans and animals. Annals of Agriculture and Environmental
 Medicine 9(2):253-255.
- Triplehorn, C. A., and N. F. Johnson. 2005. Borror and DeLong's introduction to the study of insects. 7th
 edition. Thomson Brooks/Cole. Belmont, California.
- Tryon, G. W., H. A. Pilsbry, A. Hyatt, and C. M. Cooke. 1906. Manual of conchology, structural and
 systematic. Vol. 18. Academy of Natural Sciences of Philadelphia, Philadelphia, Pennsylvania.
- Tsagkarakou, A., S. Cros-Arteil, and M. Navajas. 2007. First record of the invasive mite *Tetranychus evansi* in Greece. Phytoparasitica 35(5):519-522.
- 27 Tunison, J. T., A. A. McKinney, and W. L. Markiewicz. 1995. The expansion of Koa forest after cattle and
- 28 goat removal in Hawai'i Volcanoes National Park. University of Hawai'i at Manoa, Cooperative
 29 National Park Resources Studies Unit. 1-32 pp.

- 1 Turell, M. J., D. J. Dohm, M. R. Sardelis, M. L. O'Guinn, T. G. Andreadis, and J. A. Blow. 2005. An update
- on the potential of North American mosquitoes (Diptera: Culicidae) to transmit West Nile virus.
 Journal of Medical Entomology 42(1):57-62.
- Tuttle, N. C., K. H. Beard, and R. Al-Chokhachy. 2008. Aerially applied citric acid reduces the density of an
 invasive frog in Hawai'i, USA. Wildlife Research 35(7):676-683.
- Tyler, M. J., and T. F. Chapman. 2007. An Asian species of frog (*Kaloula pulchra*, Microhylidae)
 intercepted at Perth International Airport, Australia. Applied Herpetology 4(1):86-87.
- 8 Tyrrell, C. L., M. T. Christy, G. H. Rodda, A. A. Yackel Adams, A. R. Ellingson, J. A. Savidge, K. Dean9 Bradley, and R. Bischof. 2009. Evaluation of trap capture in a geographically closed population of
 10 brown treesnakes on Guam. Journal of Applied Ecology 46(1):128-135.
- U.S. Army, U.S. Navy, and USAF. 1992. Quarantine regulations of the armed forces. Army Regulation 40–
 12, SECNAVINST 6210.2A, AFR 161-4. Departments of the Army, the Navy, and the Air Force.
- 13 UAA. 2010. University of Adelaide, Australia. *Naja kaouthia*. Retrieved June 22, 2010 from
- 14 http://www.toxinology.com/fusebox.cfm?fuseaction=main.snakes.display&id=SN0040
- Ueti, M. W., G. H. Palmer, L. S. Kappmeyer, M. Statdfield, G. A. Scoles, and D. P. Knowles. 2005. Ability of
 the vector tick *Boophilus microplus* to acquire and transmit *Babesia equi* following feeding on
 chronically infected horses with low-level parasitemia. Journal of Clinical Microbiology 43(8):3755 3759.
- Uetz, P. 2010. J. Craig Venter Institute, TIGR. The reptile database. Retrieved May 12, 2010 from
 http://www.reptile-database.org
- Umenai, T., R. Krzysko, T. A. Bektimirov, and F. A. Assaad. 1985. Japanese encephalitis: Current
 worldwide status. Bulletin of the World Health Organization 63(4):625-631.
- 23 Une, Y., A. Sanbe, S. Suzuki, T. Niwa, K. Kawakami, R. Kurosawa, H. Izumiya, H. Watanabe, and Y. Kato.
- 24 2008. *Salmonella enterica* serotype typhimurium infection causing mortality in Eurasian tree
- 25 sparrows (*Passer montanus*) in Hokkaido. Japanese Journal of Infectious Diseases 61(2):166-167.
- UniProt. 2010a. Universal Protein Resource Consortium. *Emoia cyanura* (azure-tailed skink). Retrieved
 June 23, 2010 from http://www.uniprot.org/taxonomy/38244
- UniProt. 2010b. Universal Protein Resource Consortium. Taxonomy. Retrieved June 23, 2010 from
 http://www.uniprot.org/taxonomy/

United States Congress. 2002. National Aquaculture Act of 1980: As amended through public law 107 293.

- 1 University of Florida. 2010. Distance Diagnostic and Identification System. Retrieved from
- 2 http://ddis.ifas.ufl.edu/ddisx/home.jsp
- University of Guam. 2007. Invasive plant under attack by UOG scientist. Retrieved May 10, 2010 from
 http://www.uog.edu/dynamicdata/WPTRC.aspx
- 5 University of Guam ANRP. 2010. Spiders intercepted on ship from Korea. University of Guam, Agriculture
 6 and Natural Resources Program. 2 pp.
- 7 UPS. 2010. United Parcel Service of America, Inc. Calculate time and cost. Retrieved 2010, March 19
 8 from https://wwwapps.ups.com/ctc/request?loc=en_US&WT.svl=PNRO_L1
- 9 Urbaneja, A., H. Montón, and O. Mollá. 2009. Suitability of the tomato borer Tuta absoluta as prey for
 10 *Macrolophus pygmaeus* and *Nesidiocoris tenuis*. Journal of Applied Entomology 133(4):292-296.
- US Army. 2008. Pet policy for privatized housing under the Army's residential communities initiative
 (RCI) privatization program. United States Army.

US Department of Commerce. 2001. Census Bureau releases Census 2000 population counts for the
 Commonwealth of the Northern Mariana Islands. United States Census Bureau, Economics and
 Statistics Administration. CB01-CN.173. July 3.

- 16 US DOT. 2009. Transportation requirements for Department of Defense projects in Guam. United States
- Department of Transportation, Maritime Administration's Office of Cargo Preference and DomesticTrade.
- 19 USACHPPM. 2006. Scrub typhus. U.S. Army Center for Health Promotion and Preventive Medicine. 2 pp.
- 20 USACHPPM. 2008. Q fever. U.S. Army Center for Health Promotion and Preventive Medicine. 2 pp.
- 21 USAF. 2007. Brown treesnake management at Andersen Air Force Base: publication of mandatory
- compliance, by order of the Commander, 36th air expeditionary wing–36 WG instruction 32-7004.
 United States Air Force.
- USAPHC. 2010. U.S. Army Medical Command. United States Army Public Health Command. Retrieved
 June 2, 2010 from http://phc.amedd.army.mil/home/
- 26 USCB. 2010. United States Census Bureau, Population Division. International Database. Retrieved
- 27 January 14, 2010 from http://www.census.gov/ipc/www/idb/index.php
- 28 USDA. 2000. Importation of horses, ruminants, swine and dogs: Inspection and treatment for
- 29 screwworm: Interim rule and request for comments. United States Department of Agriculture. 2010–
- 30 13444. 31745–31746 pp.

- USDA-APHIS. Date ?. Exporter. United States Department of Agriculture, Animal and Plant Health
 Inspection Service. 6 pp.
- USDA-APHIS. 1993. Benefit-cost analysis of the potential for establishment and spread of *Amblyomma variegatum* (tropical bont tick) and its associated diseases in the United States. USDA-APHIS May 4,
 1993.
- USDA-APHIS. 2000. Importation of horses, ruminants, swine, and dogs; inspection and treatment for
 screwworm. Federal Register 65(219):67617-67624.
- USDA-APHIS. 2001. Importation and interstate movement of certain land tortoises. Federal Register
 66(137):37125-37128.
- USDA-APHIS. 2003. Importation of solid wood packing material: Final environmental impact statement.
 United States Department of Agriculture, Animal and Plant Health Inspection Service. August. 251 pp.

USDA-APHIS. 2006. Combating illegal bird importation. United States Department of Agriculture, Animal
 and Plant Health Inspection Service. June. 2 pp.

- USDA-APHIS. 2007a. Don't move gypsy moth. United States Department of Agriculture, Animal and Plant
 Health Inspection Service. Program Aid No. 1329. Issued December 1994, Revised September 2007.
- 16 USDA-APHIS. 2007b. United States Department of Agriculture, Animal and Plant Health Inspection
- 17 Service. Plant import, wood packing materials. Retrieved May 18, 2010 from
- 18 http://www.aphis.usda.gov/import_export/plants/plant_imports/wood_packaging_materials.shtml
- 19 USDA-APHIS. 2007c. Subpart logs, lumber, and other unmanufactured wood articles. United States
- 20 Department of Agriculture, Animal and Plant Health Inspection Service. 319.40-1.
- 21 USDA-APHIS. 2008a. United States Department of Agriculutre, Animal and Plant Health Inspection
- 22 Service. Plant export: Wood packaging materials. Retrieved May 12, 2010 from
- 23 http://www.aphis.usda.gov/import_export/plants/plant_exports/wpm/wpm_faqs.shtml#9
- USDA-APHIS. 2008b. United States animal health report. United States Department of Agriculture,
 Animal and Plant Health Inspection Service. Agriculture information bulletin. No. 805. 108 pp.
- 25 Animal and Plant Health Inspection Service. Agriculture information bulletin. No. 805. 108 pp.
- 26 USDA-APHIS. 2009a. United States Department of Agriculture, Animal and Plant Heath Inspection
- 27 Service. Animal and animal product import. Animal disease status. Retrieved May 14, 2010 from
- 28 http://www.aphis.usda.gov/import_export/animals/animal_disease_status.shtml
- 29 USDA-APHIS. 2009b. United States Department of Agriculture, Animal and Plant Health Inspection
- 30 Service. Plant export: Countries requiring ISPM 15. Retrieved May 12, 2010 from
- 31 http://www.aphis.usda.gov/import_export/plants/plant_exports/wpm/country/index.shtml

- USDA-APHIS. 2009c. Risk Assessment: Introduction of New World screwworm into the United States,
 Mexico, and Central America from the Caribbean. United States Department of Agriculture, Animal
 and Plant Heath Inspection Service.
- USDA-APHIS. 2010a. Animal product manual. 2nd edition. United States Department of Agriculture,
 Animal and Plant Health Inspection Service. 964 pp.
- 6 USDA-APHIS. 2010b. Title 9, Chapter 1, Subchapter C, Parts 70-89: Interstate transportation of animals
- 7 (including poultry) and animal products. in Code of Federal Regulations. Office of the Federal
- 8 Register, National Archives and Records Administration. College Park, Maryland.
- 9 USDA-APHIS and USDA-FS. 2000. Pest risk assessment of the importation of solid wood packing
 10 materials into the United States. United States Department of Agriculture, Animal Plant and Health
 11 Inspection Service and Forest Service. August.
- 12 USDA-APHIS PPQ. 1982. Oriental fruit fly: *Dacus dorsalis* (Hendel). United States Department of
- Agriculture, Animal and Plant Health Inspection Service, Plant Protection and Quaratine. Pests not
 known to occur in the United States or of limited distribution. 20.
- USDA-APHIS PPQ. 1997. Guam import report for FY1996. United States Department of Agriculture,
 Animal and Plant Health Inspection Service, Plant Protection and Quarantine, Guam.
- 17 USDA-APHIS PPQ. 2006. Implementation of the International Plant Protection Convention standard for
- wood packaging material. United States Department of Agriculuture, Animal and Plant Health
 Inspection Service, Plant Protection and Quarantine. May.
- USDA-APHIS PPQ. 2008. Treatment manual. United States Department of Agriculture, Animal and Plant
 Health Inspection Service Plant Protection and Quarantine. 823 pp.
- USDA-APHIS PPQ. 2009. Manual for agricultural clearance. United States Department of Agriculture,
 Animal and Plant Health Inspection Service Plant Protection and Quarantine. 634 pp.
- USDA-APHIS PPQ. 2010a. United States Department of Agriculture, Animal and Plant Health Inspection
 Service, Plant Protection and Quarantine. Agriculture quarantine activity systems—Pest Interception
 Data (ID) Database. Retrieved August, 2010 from https://mokcs14.aphis.usda.gov/agas/login.jsp
- 27 USDA-APHIS PPQ. 2010b. Export program manual. United States Department of Agriculture, Animal and
- 28 Plant Health Inspection Service, Plant Protection and Quarantine. 288 pp.
- 29 USDA-APHIS PPQ. 2010c. Fresh fruits and vegetables import manual. United States Department of
- 30 Agriculture, Animal and Plant Health Inspection Service, Plant Protection and Quarantine. 01/2010-
- 93. 622 pp.

- 1 USDA-APHIS PPQ. 2010d. Miscellaneous and processed products. Regulating the importation of
- 2 miscellaneous and processed products regulated by Plant Protection and Quarantine. United States
- 3 Department of Agriculture, Animal and Plant Health Inspection Service, Plant Protection and
- 4 Quarantine. March.
- 5 USDA-APHIS SITC. 2005. Mail interception notice database records. United States Department of
- 6 Agriculture, Animal and Plant Health Inspection Service, Smuggling Interdiction and Trade
- 7 Compliance. SITC international mail interceptions reported from the San Francisco International Mail
- 8 Center (SFIMC) Mail Interception Notice (MIN) database. 2000-2005.
- 9 USDA-APHIS SITC. 2006. Food by mail. United States Department of Agriculture, Animal and Plant Health
- Inspection Service, Smuggling Interdiction and Trade Compliance. SITC operation dataset, contains
 records of interceptions in mail from Puerto Rico and the U.S. Virgin Islands.
- USDA-APHIS SITC. 2007. Operation dog bite. United States Department of Agriculture, Animal and Plant
 Health Inspection Service, Smuggling Interdiction and Trade Compliance. Inspections conducted to
- survey prohibited items in incoming international private (express) mail packages.
- 15 USDA-APHIS SITC. 2009a. Eastern Region SITC weekly reports. United States Department of Agriculture,
- Animal and Plant Health Inspection Service, Smuggling Interdiction and Trade Compliance. January 4,
 2009 through November 28, 2009.
- USDA-APHIS SITC. 2009b. Special operation final report, dog bites mango, April 14-24, 2009. United
 States Department of Agriculture, Animal and Plant Health Inspection Service, Smuggling Interdiction
 and Trade Compliance.
- USDA-APHIS SITC. 2009c. Special operation packaged prunus II. United States Department of Agriculture,
 Animal and Plant Health Inspection Service, Smuggling Interdiction and Trade Compliance.
- USDA-APHIS SITC. 2009d. Western Region SITC weekly reports. United States Department of Agriculture,
 Animal and Plant Health Inspection Service, Smuggling Interdiction and Trade Compliance. January
 12, 2009 through January 11, 2010.
- USDA-APHIS VS. 2003a. The Animal Welfare Act provisions on animal fighting. United States Department
 of Agriculture, Animal and Plant Health Inspection Service, Veterinary Services and Animal Care.
 August. 1 pp.
- USDA-APHIS VS. 2003b. Economic impact of West Nile virus on the Colorado and Nebraska equine
 industries: 2002. United States Department of Agriculture, Animal and Plant Health Inspection
 Service, Veterinary Services. April. 4 pp.
- USDA-APHIS VS. 2005. APHIS risk analysis on importation of exotic Newcastle disease (END) virus from
 Denmark. United States Department of Agriculture, Animal and Plant Health Inspection Service,

- Veterinary Services, National Center for Import and Export, Regionalization Evaluation Services. 47
 pp.
- USDA-APHIS VS CEAH. 1994. Foot and mouth disease: Sources of outbreaks and hazard categorization of
 modes of virus transmission. United States Department of Agriculture, Animal and Plant Health
 Inspection Service, Veterinary Services, Centers for Epidemiology and Animal Health. December. 45
 pp.
- USDA-APHIS VS CEAH. 2006. National tick survey, 1969-2006. United States Department of Agriculture,
 Animal and Plant Health Inspection Service, Veterinary Services, Centers for Epidemiology and
 Animal Health.
- USDA-APHIS VS CEAH. 2010. Descriptive analysis of wild mammal imports to the United States 2004 2008. United States Department of Agriculture, Animal and Plant Health Inspection Service, Centers
 for Epidemiology and Animal Health.
- 13 USDA-APHIS VS CEAH CEI. 1998. Menangle virus, Australia, Emerging Disease Notice. United States
- 14 Department of Agriculture, Animal and Plant Health Inspection Service, Centers for Epidemiology and 15 Animal Health, Center for Emerging Issues. November.
- USDA-APHIS WS. 2008a. Brown treesnake control (detector dog program). United States Department of
 Agriculture, Animal and Plant Health Inspection Service, Wildlife Services. Annual progress report.
 October 26. 17 pp.
- 19 USDA-APHIS WS. 2008b. Environmental assessment: Feral swine damage management in Hawai'i
- 20 County. United States Department of Agriculture, Animal and Plant Health Inspection Service,
- 21 Wildlife Services and Hawai'i Department of Land and Natural Resources, Division of Forestry and
- 22 Wildlife. January.
- USDA-APHIS WS. 2009. Personal communication between Dan Vice and Dana Lujan, USDA Wildlife
 Services on Guam, and the USDA-APHIS Veterinary Services Guam risk assessment subteam.
 November 19, 2009.
- 26 USDA-ARS. 2009. United States Department of Agriculture, Agricultural Research Service, National
- 27 Germplasm Resources Laboratory. Beltsville, Maryland. GRIN Taxonomy for Plants. Retrieved March
- 28 3, 2010 from http://www.ars-grin.gov/cgi-bin/npgs/html/taxgenform.pl?language=en
- USDA-FS. 1993. Assessment of the importation of *Pinus radiata*, *Nothofagus dombeyi*, and *Laurelia philippiana* logs from Chile. United States Department of Agriculture, Forest Service. Miscellaneous
 Publication. 1517.
- 32 USDA-FS FPL. 2003. Pest risk assessment of the importation into the United States of unprocessed logs
- and chips of eighteen eucalypt species from Australia. United States Department of Agriculture,
- 34 Forest Service, Forest Products Laboratory. General Technical Report. FPL-GTR-137. February.

- USDA-NAL. 2010. United States Department of Agriculture National Agricultural Library. Plants: Species
 Profiles. Retrieved March 4, 2010 from http://www.invasivespeciesinfo.gov/plants/main.shtml
- USDA-NASS. 2009a. 2007 Census of agriculture: Guam island data. United States Department of
 Agriculture, National Agricultural Statistics Service. Geographic Area Series. Volume 1, part 53. Issued
 February 2009.
- USDA-NASS. 2009b. 2007 Census of agriculture: Northern Mariana Islands Commonwealth and island
 data. United States Department of Agriculture, National Agricultural Statistics Service. Geographic
- 8 Area Series. Volume 1, part 56. Issued February 2009.
- 9 USDA-NRCS. 2009. Baton Rouge, Louisiana: National Plant Data Center. The PLANTS database. Retrieved
 10 from http://plants.usda.gov/index.html
- USFK CLE. 2010. United States Forces Korea customs inspection program. United States Forces Korea,
 Customs Law Enforcement. March1. 29 pp.
- 13 USFWS. Law enforcement. United States Fish and Wildlife Service.
- USFWS. 2005. Endangered and threatened wildlife and plants; Mariana fruit bat (*Pteropus mariannus*)
 mariannus): Reclassification from endangered to threatened in the territory of Guam and listing as
 threatened in the Commonwealth of the Northern Mariana Islands. Federal Register 70(4):1190 1210.
- USFWS. 2009a. Law enforcement information management system. United States Fish and Wildlife
 Service.
- USFWS. 2009b. Little Mariana fruit bat (*Pteropus tokudae*). Five-year review summary and evaluation.
 United States Fish and Wildlife Service, Pacific Islands Fish and Wildlife Office. 13 pp.
- USFWS OLE. 2004. U.S. wildlife trade: An overview for 1997-2003. United States Fish and Wildlife
 Service, Office of Law Enforcement, Intelligence Unit. 62 pp.
- 24 USFWS OLE. 2006. United States Fish and Wildlife Service, Office of Law Enforcement. Importing and
- 25 exporting your commercial wildlife shipment. Retrieved July 6, 2010 from
- 26 http://www.fws.gov/le/impexp/CommWildlifeImportExport.htm
- 27 USGS. 2005a. United States Department of the Interior, U.S. Geological Survey. Brown treesnake
- 28 colonization and dispersal events on Guam. Retrieved July 27, 2010 from
- 29 http://www.fort.usgs.gov/resources/education/bts/invasion/colonize.asp
- 30 USGS. 2005b. United States Department of the Interior, U.S. Geological Survey. Extinctions and loss of
- 31 species from Guam: Birds. Retrieved June 24, 2010 from
- 32 http://www.mesc.usgs.gov/resources/education/bts/impacts/birds.asp

- 1 USGS. 2005c. United States Department of the Interior, U.S. Geological Survey. Extinctions and loss of
- 2 species from Guam: Lizards. Retrieved June 22, 2010 from
- 3 http://www.mesc.usgs.gov/resources/education/bts/impacts/herps.asp#gotohere2
- USGS. 2010. List of species affected by H5N1 (avian influenza). United States Department of the Interior,
 U.S. Geological Survey, National Wildlife Health Center. 9 pp.
- USMA. 2008. U.S. Army Medical Command. Animal medicine and veterinary operations. Retrieved June
 15, 2010 from http://vetcom.amedd.army.mil/vetops.html
- U.S. Navy. 1972. Military entomology operational handbook. NAVFAC MO-310. Air Force Manual 91-16,
 Army TM 5-632. United States Navy. Washington, DC.
- U.S. Navy. 2001. Procurement of deratting/deratting exemption certificates. United States Navy. BUMED
 Instruction 6250.14A. BUMED-24. February 16. 9 pp.
- 12 U.S. Navy. 2005a. Brown treesnake control and interdiction plan. United States Navy.
- 13 COMNAVMARIANAS Instruction 5090.10A. 28 pp.
- 14 U.S. Navy. 2005b. COMNAVMARIANAS Instruction 5090.10A: Brown treesnake control and interdiction
- 15 plan in regards to Executive Order 13112–Invasive Species, OPNAVINST 5090.1B, and
- 16 COMNAVMARIANASINST 3500.4. Commander of U.S. Naval Forces Marianas. United States Navy.
- 17 U.S. Navy. 2008. Shipboard pest management manual. United States Navy. NAVMED P-5052-26. May.
- 18 U.S. Navy. 2009a. Draft environmental impact statement/overseas environmental impact statement;
- 19 Guam and CNMI military relocation; relocating Marines from Okinawa, visiting aircraft carrier
- 20 berthing, and Army air and missile defense task force. United States Department of the Navy, Joint
- Guam Program Office. Vols. 1-9 of 9. November 2009.
- 22 U.S. Navy. 2009b. Draft environmental impact statement/overseas environmental impact statement;
- 23 Guam and CNMI military relocation; relocating Marines from Okinawa, visiting aircraft carrier
- 24 berthing, and Army air and missile defense task force; aircraft carrier berthing. United States
- 25 Department of the Navy, Joint Guam Program Office. Vol. 4 of 9. November 2009.
- 26 U.S. Navy. 2009c. Draft environmental impact statement/overseas environmental impact statement;
- 27 Guam and CNMI military relocation; relocating Marines from Okinawa, visiting aircraft carrier
- 28 berthing, and Army air and missile defense task force; appendix C: Agency correspondence. United
- 29 States Department of the Navy, Joint Guam Program Office. Vol. 9 of 9. November 2009.
- 30 U.S. Navy. 2009d. Draft environmental impact statement/overseas environmental impact statement;
- 31 Guam and CNMI military relocation; relocating Marines from Okinawa, visiting aircraft carrier
- 32 berthing, and Army air and missile defense task force; appendix K: Additional reports. United States
- 33 Department of the Navy, Joint Guam Program Office. Vol. 9 of 9. November 2009.

- 1 U.S. Navy. 2009e. Draft environmental impact statement/overseas environmental impact statement;
- 2 Guam and CNMI military relocation; relocating Marines from Okinawa, visiting aircraft carrier
- 3 berthing, and Army air and missile defense task force; army air and missile defense task force. United
- 4 States Department of the Navy, Joint Guam Program Office. Vol. 5 of 9. November 2009.
- U.S. Navy. 2009f. Draft environmental impact statement/overseas environmental impact statement;
 Guam and CNMI military relocation; relocating Marines from Okinawa, visiting aircraft carrier
 berthing, and Army air and missile defense task force; Marine Corps relocation-Guam. United States
- 8 Department of the Navy, Joint Guam Program Office. Vol. 2 of 9. November 2009.
- 9 U.S. Navy. 2009g. Draft environmental impact statement/overseas environmental impact statement;
- 10 Guam and CNMI military relocation; relocating Marines from Okinawa, visiting aircraft carrier
- berthing, and Army air and missile defense task force; Marine Corps relocation training on Tinian.
- 12 United States Department of the Navy, Joint Guam Program Office. Vol. 3 of 9. November 2009.
- 13 U.S. Navy. 2009h. Draft environmental impact statement/overseas environmental impact statement;
- 14 Guam and CNMI military relocation; relocating Marines from Okinawa, visiting aircraft carrier
- berthing, and Army air and missile defense task force; overview of proposed actions and alternatives.
- 16 United States Department of the Navy, Joint Guam Program Office. Vol. 1 of 9. November 2009.
- 17 U.S. Navy. 2009i. Draft environmental impact statement/overseas environmental impact statement;
- 18 Guam and CNMI military relocation; relocating Marines from Okinawa, visiting aircraft carrier
- 19 berthing, and Army air and missile defense task force; potential mitigation, preferred alternatives'
- 20 impacts, and cumulative impacts. United States Department of the Navy, Joint Guam Program Office.
- 21 Vol. 7 of 9. November 2009.
- 22 U.S. Navy. 2009j. Mariana islands range complex draft environmental impact statement/overseas
- environmental impact statement. United States Department of the Navy. Prepared for Commander,
- 24 United States Pacific Fleet, Executive Agent in accordance with the National Environmental Policy Act
- and Executive Order 12114. Vol. 2 of 2. January 2009.
- U.S. Navy. 2009k. Military aircraft and ships are exempt from inspections by the Guam Customs and
- Quarantine Agency. United States Department of the Navy. Point Paper. 5820 Ser JOOL/1150.
 November 10.
- 29 U.S. Navy. 2010a. Final environmental impact statement/overseas environmental impact statement;
- 30 Guam and CNMI military relocation; relocating Marines from Okinawa, visiting aircraft carrier
- berthing, and Army air and missile defense task force. United States Department of the Navy, Joint
- 32 Guam Program Office. Vols. 1-10 of 10. July.
- U.S. Navy. 2010b. Ship sanitation certificate program. United States Navy. March 17.
- U.S. Navy. 2010c. Ship sanitation control exemption certificate/ship sanitation control certificate. U. S.
 Navy.

- U.S. Navy BMS. 2004. Navy entomology and pest control technology. United States Navy, Bureau of
 Medicine and Surgery. 0510-LP-103-1874. 79 pp.
- U.S. Navy MSC. United States Navy, Military Sealift Command, Public Affairs. Maritime prepositioning
 ship squadron three. Retrieved April 21, 2010 from http://www.msc.navy.mil/mpsthree/
- 5 USPS. 2007. Administrate support manual (ASM). United States Postal Service. Issue 13. July 1999.
 6 Updated September 27, 2007.
- USPS. 2009. United States Postal Service. Postal information and resources. Retrieved November 10,
 2009 from http://pe.usps.com/text/dmm300/608.htm
- 9 USPS. 2010a. Personal communication between the United States Postal Service and Lisa Kohl, regarding
 10 mail statistics for Guam, the Commonwealth of the Northern Mariana Islands, the Republic of the
- 11 Marshall Islands, the Federated States of Micronesia, and Palau. March 12, 2010a.
- USPS. 2010b. United States Postal Service. Postal price calculator: Domestic and international retail
 prices. Retrieved March 19, 2010 from http://postcalc.usps.gov/
- van Buurt, G. 2006. Conservation of amphibians and reptiles in Aruba, Curaçao and Bonaire. Applied
 Herpetology 3:307-321.
- van Dam, R. A., D. J. Walden, and G. W. Begg. 2002. A preliminary risk assessment of cane toads in
 Kakadu National Park. Supervising Scientist.
- Van Den Hurk, A. F., S. A. Ritchie, and J. S. Mackenzie. 2009. Ecology and geographical expansion of
 Japanese encephalitis virus. Annual Review of Entomology 54:17-35.
- 20 van Dijk, P. P., D. Iskandar, R. Inger, M. Wai Neng Lau, Z. Ermi, G. Baorong, S. Dutta, K. Manamendra-
- 21 Arachchi, A. de Silva, S. Bordoloi, Y. Kaneko, M. Matsui, and M. Sharif Khan. 2004a. International
- 22 Union for Conservation of Nature. *Fejervarya limnocharis*. Retrieved July 14, 2010 from
- 23 http://www.iucnredlist.org/apps/redlist/details/58275/0
- van Dijk, P. P., B. Stuart, Z. Ermi, and G. Baorong. 2004b. International Union for Conservation of Nature.
- 25 Microhyla pulchra. Retrieved June 23, 2010 from
- 26 http://www.iucnredlist.org/apps/redlist/details/57891/0
- van Riper III, C., S. G. van Riper, M. L. Goff, and M. Laird. 1986. The epizootiology and ecological
 significance of malaria in Hawai'ian land birds. Ecological Monographs 56:327-344.
- van Riper, S. G., and C. van Riper III. 1985. A summary of known parasites and diseases recorded from
 the avifauna of the Hawai'ian Islands. Cooperative National Park Resources Studies Unit. 298-371 pp.

- 1 van't Woudt, B. 1990. Roaming, stray, and feral domestic cats and dogs as wildlife problems Pages 291-
- 2 295 in L. R. Davis and R. E. Marsh, editors. Proceedings of the Fourteenth Vertebrate Pest
- 3 Conference. University of California, Davis, Davis, California.
- 4 Vanderwerf, E. A. 2001. Rodent control decreases predation on artificial nests in O'ahu 'Elepaio habitat.
 5 Journal of Field Ornithology 72(3):448-457.
- Vanitha, S. C., S. R. Niranjana, C. N. Mortensen, and S. Umesha. 2009. Bacterial wilt of tomato in
 Karnataka and its management by *Pseudomonas fluorescens*. BioControl 54(5):685-695.
- Vargas Salinas, F. 2006. Breeding behavior and colonization success of the Cuban treefrog *Osteopilus septentrionalis*. Herpetologica 62(4):398-408.
- Varnham, K. 2006. Non-native species in UK overseas territories: A review. Joint Nature Conservation
 Committee. No. 372.
- 12 Varnham, K. J., S. S. Roy, A. Seymour, J. Mauremootoo, C. G. Jones, and S. Harris. 2002. Eradicating
- 13 Indian musk shrews (*Suncus murinus*, Soricidae) from Mauritian offshore islands. Pages 342-349 in C.

14 R. Veitch and M. N. Clout, editors. Turning the Tide: The Eradication of Invasive Species. The World

- 15 Conservation Union, Gland, Switzerland.
- Vasey, G., and B. T. Galloway. 1889. A record of some of the work of the division, including extracts from
 correspondence and other communications. Government Printing Office. Washington, DC. United
 States Department of Agriculture Bulletin. 8.
- Vásquez, C., M. Quirós de G., O. Aponte, and D. M. F. Sandoval. 2008. First report of *Raoiella indica* Hirst
 (Acari: Tenuipalpidae) in South America. Neotropical Entomology 37(6):739-740.
- Vázquez-Domínguez, E., G. Ceballos, and J. Cruzado. 2004. Extirpation of an insular subspecies by a
 single introduced cat: the case of the endemic deer mouse *Peromyscus guardia* on Estanque Island,
 Mexico. Oryx 38:347-350.
- Veblen, T. T., and G. H. Stewart. 1982. The effects of introduced wild animals on New Zealand forests.
 Annals of the Association of American Geographers 72:372-397.
- Veech, J. A., and D. W. Dickson, editors. 1987. Vistas on nematology: A commemoration of the twenty fourth anniversary of the Society of Nematologists. Society of Nematologists. Hyattsville, Maryland.
 509 pp.
- 29 Vegas, F.E., F. Infante, A. Castillo, and J. Jaramillo. 2009. The coffee berry borer, Hypothenemus hampei
- 30 (Ferrari) (Coleoptera: Curculionidae): a short review, with recent findings and future research
- directions. Terrestrial Arthropod Reviews 2:129-147.

- Velde, N. V. 2003. The vascular plants of Majuro Atoll, Republic of the Marshall Islands. Smithsonian
 Institution. Washington, DC. Atoll Research Bulletin. 503.
- 3 Verbeek, M., P. G. M. Piron, A. M. Dullemans, C. Cuperus, and R. A. A. van der Vlugt. 2010.
- 4 Determination of aphid transmission efficiencies for N, NTN and Wilga strains of Potato virus Y.

5 Annals of Applied Biology 156:39-49.

- 6 VETCOM. 2009. Personal communication between Cpt. Gary Brown, Sgt. James Barclay and Sgt. Gary
 7 Miller, U.S. Army VETCOM, and the USDA-APHIS Veterinary Services Guam risk assessment subteam.
 8 2009.
- 9 Vibrans, H. 1999. Epianthropochory in Mexican weed communities. American Journal of Botany
 10 86(4):476-481.
- Vice, D. 2009. Personal communication by Dan Vice, USDA Wildlife Services Hawai'i, Guam, and Pacific
 Islands. November 28, 2009.
- 13 Vice, D. 2010a. Personal communication by Dan Vice, Assistant State Director, United States Department
- of Agriculture, Animal and Plant Health Inspection Service, Wildlife Services. September 15, 2010a.
- Vice, D. 2010b. Personal communication by Daniel Vice concerning brown treesnake aircraft inspection
 procedures by USDA-APHIS Wildlife Services on Guam. 28 July, 2010b.
- Vice, D. 2010c. Personal communication by Daniel Vice, United States Department of Agriculture, Animal
 and Plant Health Inspection Service, Guam regarding biosecurity-related matters of interest. March
 17, 2010c.
- Vice, D., and M. E. Pitzler. 2008. Summary of Guam's outbound cargo handling process: Preventing the
 spread of the brown treesnake. United States Department of Agriculture, Animal and Plant Health
 Inspection Service, Wildlife Services. Draft. January. 25 pp.
- Vice, D. S. 2010d. Personal communication by Daniel Vice, United States Department of Agriculture,
 Animal and Plant Health Inspection Service, Wildlife Services, Hawai'i, Guam and Pacific Islands. July
 28, 2010d.
- Vice, D. S., and R. M. Engeman. 2000. Brown treesnake discoveries during detector dog inspections
 following supertyphoon Paka. Micronesica 33(1/2):105-110.
- Vice, D. S., R. M. Engeman, M. A. Hall, and C. S. Clark. 2009. Working dogs: The last line of defense for
 preventing dispersal of brown treesnakes. Pages 195-204 in W. S. Helton, editor. Canine ergonomics:
 The science of working dogs. CRC Press. Boca Raton, Florida.
- Vice, D. S., R. M. Engeman, and D. L. Vice. 2005. A comparison of three trap designs for capturing brown
 treesnakes on Guam. Wildlife Research 32(4):355-359.

- Vice, D. S., D. L. Vice, C. S. Clark, N. B. Hawley, B. Tibbatts, and C. Calaustro. In preparation. A review of
 non-native reptiles and amphibians arriving in the Mariana Islands, tropical western Pacific Ocean,
 2003-2009.
- Vicente, J., L. León-Vizcaíno, C. Gortázar, M. J. Cubero, M. González, and P. Martín-Atance. 2002.
 Antibodies to selected viral and bacterial pathogens in European wild boars from southcentral Spain.
 Journal of Wildlife Diseases 38(3):649-652.
- Vickery, J. 1994. The Pitcairn Islands: Paradise past, paradise present? Trends in Ecology and Evolution
 9(9):316-317.
- 9 Vidal, J. 2008. Guardian News and Media. From stowaway to supersize predator: The mice eating rare
 10 seabirds alive. Retrieved July 27, 2010 from
- 11 http://www.guardian.co.uk/environment/2008/may/20/wildlife.endangeredspecies
- Viegas, J. 2010. Discovery News. Bushmeat diseases entering New York. Retrieved September 15, 2010
 from http://news.discovery.com/animals/bushmeat-diseases-entering-new-york.html
- 14 Vietnam Customs. 2008a. Evaluation, quality inspection and quarantine of goods. Retrieved September
- 15 22, 2010 from http://www.customs.gov.vn/English/Lists/CustomsFormalities/Exporter-Other-
- 16 Details.aspx?ID=99
- Vietnam Customs. 2008b. Export and import goods under sale and purchase contract. Retrieved
 September 22, 2010 from http://www.customs.gov.vn/English/Lists/CustomsFormalities/Exporter Commercial-Details.aspx?ID=106
- Vinson, S. B. 1997. Invasion of the red imported fire ant (Hymenoptera: Formicidae): spread, biology,
 and impact. American Entomologist 43(1):23-39.
- 22 Vitt, L. J., P. A. Zani, J. P. Caldwell, M. C. De Araújo, and W. E. Magnusson. 1997. Ecology of whiptail
- lizards (Cnemidophorus) in the Amazon region of Brazil. Copeia 1997(4):745-757.
- Vogel, G., and P. David. 2006. On the taxonomy of the *Xenochrophis piscator* complex (Serpentes,
 Natricidae). Pages 241-246 in M. Vences, J. Köhler, T. Ziegler, and W. Böhme, editors. 13th Congress
 of the Societas Europaea Herpetologica.
- Vogrin, M., C. Corti, V. P. Mellado, P. Sá-Sousa, M. Cheylan, J. Pleguezuelos, I. Sherif Baha El Din, and ñ.
 Martínez-Solano. 2008. International Union for Conservation of Nature. *Tarentola mauritanica*.
 Retrieved July 15, 2010 from http://www.iucnredlist.org/apps/redlist/details/61578/0
- Vogt, S. R., and L. L. Williams. 2004. Common flora and fauna of the Mariana Islands. WinGuide Saipan,
 Commonwealth of the Northern Mariana Islands.

- Vorburger, C., and H. U. Reyer. 2003. A genetic mechanism of species replacement in European
 waterfrogs? . Conservation Genetics 4:141-155.
- Vörös, J., A. Mitchell, B. Waldman, S. Goldstien, and N. J. Gemmell. 2008. Crossing the Tasman sea:
 Inferring the introduction history of *Litoria aurea* and *Litoria raniformis* (Anura: Hylidae) from
 Australia into New Zealand. Austral Ecology 33(5):623-629.
- 6 VPC. 2007. Australian pest animal strategy: A national strategy for the management of vertebrate pest
 7 animals in Australia. Department of the Environment and Water Resources, Invasive Species,
 8 Vertebrate Pests Committee. 25 pp.
- verteblate i ests committee. 25 pp.
- 9 Vredevoe, L. K., J. R. Stevens, and B. S. Schneider. 2004. Detection and characterization of *Borrelia* 10 *bissettii* in rodents from the central California coast. Journal of Medical Entomology 41(4):736-745.
- Waide, R. B. 1991. The effect of hurricane Hugo on bird populations in the Luquillo Experimental Forest,
 Puerto Rico. Biotropica 23(4 A):475-480.
- Wallace, G. D. 1976. The prevalence of toxoplasmosis on Pacific Islands, and the influence of ethnic
 group. American Journal of Tropical Medicine and Hygiene 25(1):48-53.
- Walters, L. J., K. R. Brown, W. T. Stam, and J. L. Olsen. 2006. E-commerce and *Caulerpa*: Unregulated
 dispersal of invasive species. Frontiers in Ecology and the Environment 4(2):75-79.
- Wang, F., G. Zhang, R. Wen, and G. He. 2008a. Ecdysteroids in the adults and eggs of *Opogona sacchari* (Bojer), an invasive alien pest. Science in China Series C: Life Sciences 51(2):140-144.
- Wang, H., R. V. Varma, and T. Xu. 1998. Insect pests of bamboos in Asia: An illustrated manual. INBAR
 Technical Reports. Vol. 13. International Network for Bamboo and Rattan, New Delhi, India.
- Wang, L. F., J. S. Mackenzie, and B. T. Eaton. 2008b. Disease outbreaks caused by emerging
 paramyxoviruses of bat origin. Pages 193-208 in Y. Lu, M. Essex, and B. Roberts, editors. Emerging
 infections in Asia. Springer Science.
- Wang, S. 2009. Citrus greening disease and Asian citrus psyllid. Nevada Department of Agriculture, Plant
 Pathology Program. March. 2 pp.
- Ward, N. L., and G. J. Masters. 2007. Linking climate change and species invasion: An illustration using
 insect herbivores. Global Change Biology 13(8):1605-1615.
- Ward, R. A. 1984. Mosquito fauna of Guam: Case history of an introduced fauna. Pages 143-162 in M.
 Laird and N. Y. Praeger, editors. Commerce and the spread of pests and disease vectors. Praeger
 Publishers.

- Wardle, D. A. 2002. Islands as model systems for understanding how species affect ecosystem
 properties. Journal of Biogeography 29(5-6):583-591.
- Wardle, D. A., G. M. Barker, G. W. Yeates, K. I. Bonner, and A. Ghani. 2001. Impacts of introduced
 browsing mammals in New Zealand forests on decomposer communities, soil biodiversity, and
 ecosystem properties. Ecological Monographs 71:587-614.
- Wardoyo, I. 1990. Quarantine actions against live fish intended for export from the territory of the
 Republic of Indonesia. Republic of Indonesia, Ministry of Agriculture. April 11. 4 pp.
- 8 Washington State Legislature. 2010. Revised Code of Washington. Chapter 15.13. Horticultural plants,
- 9 Christmas trees, and facilities–inspection and licensing. Retrieved November 2, 2010 from
- 10 http://apps.leg.wa.gov/rcw/default.aspx?cite=15.13&full=true
- Washitani, I. 2004. Invasive alien species problems in Japan: an introductory ecological essay. Global
 Environmental Research 8(1):1-11.
- 13 Watari, Y., S. Takatsuki, and T. Miyashita. 2008. Effects of exotic mongoose (*Herpestes javanicus*) on the
- native fauna of Amami-Oshima Island, Southern Japan, estimated by distribution patterns along the
 historical gradient of mongoose invasion. Biological Invasions 10(1):7-17.
- Watt, I. G., and G. V. Wallace. 1954. Report of an outbreak of swine fever in Auckland. New Zealand
 Veterinary Journal 2:7-9.
- Waugh, J. D. 2008. Trade related pathways to the introduction of terresrial invasive species in the insular
 Caribbean. United States Department of Agriculture, Forest Service and the International Union for
- 20 Conservation of Nature. March. 37 pp.
- Wayne, N. L., G. N. Wade, and E. F. Rissman. 1991. Effects of food restriction and social cues on sexual
 maturation and growth in male musk shrews (*Suncus murinus*). Journal of Reproduction and Fertility
 91(1):385-392.
- Webb, P. A., R. G. McLean, G. C. Smith, J. H. Ellenberger, D. B. Francy, T. E. Walton, and T. P. Monath.
 1987. Epizootic vesicular stomatitis in Colorado, 1982: some observations on the possible role of
 wildlife populations in an enzootic maintenance cycle. Journal of Wildlife Diseases 23(2):192-198.
- Weber, E., S. G. Sun, and B. Li. 2008. Invasive alien plants in China: diversity and ecological insights.
 Biological Invasions 10(8):1411-1429.
- Webster, J. P., and D. W. Macdonald. 1995. Cryptosporidiosis reservoir in wild brown rats (*Rattus norvegicus*) in the UK. Epidemiology and Infection 115(1):207-209.
- 31 Webster, R. G., M. Yakhno, and V. S. Hinshaw. 1978. Intestinal influenza: Replication and
- 32 characterization of influenza viruses in ducks. Virology 84(2):268-278.

- Weidema, I. 2006. Arion lusitanicus. North European and Baltic Network on Invasive Alien Species.
 NOBANIS–Invasive Alien Species Fact Sheet.
- Weissling, T. J., J. E. Peña, R. M. Giblin-Davis, and J. L. Knapp Jr. 2009. Diaprepes root weevil, *Diaprepes abbreviatus* (Linnaeus) (Insecta: Coleoptera: Curculionidae). University of Florida IFAS Extension Fact
 Sheet. EENY-024.
- Welbourn, C. 2009. Red palm mite *Raoiella indica* Hirst (Acari: Tenuipalpidae). Florida Department of
 Agriculture and Consumer Services, Division of Plant Industry. Pest Alert. 7 pp.
- Wellings, C. R., R. A. McIntosh, and J. Walker. 1987. *Puccinia striiformis* f.sp. *tritici* in Australia–possible
 means of entry and implications for plant quarantine. Plant Pathology 36:239-241.
- Werner, K. 2009. Personal communication by Kenneth Werner, United States Department of
 Agriculture, Animal and Plant Health Inspection Service, Plant Protection and Quarantine, Trade
 Director. November, 2009.
- 13 Werner, K. 2012. Personal communication by Kenneth Werner, United States Department of

Agriculture, Animal and Plant Health Inspection Service, Plant Protection and Quarantine, Program
 Manager, Pacific Safeguarding Intiateve. April 2012.

- Westbrook, C., K. Ramos, and M. La. 2005. Under siege: Invasive species on military bases. National
 Wildlife Federation. October. 50 pp.
- Westphal, M. I., M. Browne, K. MacKinnon, and I. Noble. 2008. The link between international trade and
 the global distribution of invasive alien species. Biological Invasions 10:391-398.
- Wetterer, J. K. 2009. Global Invasive Species Database, 100 worst invaders. Retrieved from
 http://www.issg.org/database/species/ecology.asp?si=58&fr=1&sts=&lang=EN
- Wetterer, J. K., and S. D. Porter. 2003. The little fire ant, Wasmannia auropunctata: distribution, impact
 and control. Sociobiology 41(3):1-41.
- Whelan, P. I. 1991. The Northern Territory remains free of dengue fever vectors. Bulletin of the
 Mosquito Control Association of Australia 3(1):7-9.
- Whelan, P. I. 1995. The importation of exotic *Aedes* species into the Darwin Port area. Bulletin of the
 Mosquito Control Association of Australia 7(3):40-41.
- Whelan, P. I. 1998. Exotic mosquitoes arriving on seagoing vessels: recommended inspection and
 eradication procedures. Bulletin of the Mosquito Control Association of Australia 10(2):14-23.
- Whelan, P. I., G. Hayes, G. Tucker, J. Carter, A. Wilson, and B. Haigh. 2001. The detection of exotic
 mosquitoes in the Northern Territory of Australia. Arbovirus Research in Australia 8:395-404.

- Whinam, J., N. Chilcott, and D. M. Bergstrom. 2005. Subantarctic hitchhikers: Expeditioners as vectors
 for the introduction of alien organisms. Biological Conservation 121(2):207-219.
- White, I. M. 2006. Taxonomy of the Dacina (Diptera: Tephritidae) of Africa and the Middle East. African
 Entomology Memoir. Vol. 2. Entomological Society of Southern Africa, Johannesburg, South Africa.

5 White, I. M., and M. M. Elson-Harris. 1992. Fruit flies of economic importance: Their identification and
6 bionomics. CAB International, Wallingford, United Kingdom.

- 7 White, N. J. 2003. Melioidosis. The Lancet 361(9370):1715-1722.
- 8 White, P. C. L., A. E. S. Ford, M. N. Clout, R. M. Engeman, S. Roy, and G. Saunders. 2008. Alien invasive
 9 vertebrates in ecosystems: pattern, process and the social dimension. Wildlife Research 35(3):171 10 179.
- White, W. H., T. E. Reagan, and D. G. Hall. 2001. *Melanaphis sacchari* (Homoptera: Aphididae), a
 sugarcane pest new to Louisiana. Florida Entomologist 84(3):435-436.
- WHO. World Health Organization. Avian influenza. Retrieved October 3, 2010 from
 http://www.who.int/topics/avian_influenza/en/
- WHO. 1995. Report of the informal consultation on aircraft disinsection. World Health Organization,
 International Programme on Chemical Safety. 59 pp.
- WHO. 1996. Guides for municipal solid waste management in Pacific Island countries. World Health
 Organization, Western Pacific Region. Document series. No. 6. December. 132 pp.
- WHO. 2002. World Health Organization. Ship sanitation and health. Retrieved July 16, 2010 from
 http://www.who.int/mediacentre/factsheets/fs269/en/
- WHO. 2005a. Frequently asked questions on plague. World Health Organization, Regional Office for
 South-East Asia.
- 23 WHO. 2005b. International health regulations. World Health Organization.
- WHO. 2006. World Health Organization. Global health observatory map gallery. Retrieved November 10,
 2010 from http://gamapserver.who.int/mapLibrary/
- WHO. 2007a. Interim technical advice for inspection and issuance of ship sanitation certificates. World
 Health Organization. August.
- WHO. 2007b. International health regulations guide to ship sanitation. World Health Organization.
 October. 178 pp.

1 2	WHO. 2009a. Frequently asked questions: Scrub typhus. World Health Organization, Regional Office for South-East Asia. 17 pp.
3	WHO. 2009b. Guide to hygiene and sanitation in aviation. World Health Organization. 71 pp.
4	WHO. 2009c. World Health Organization. Hendra virus. Retrieved July 15, 2010 from
5	http://www.who.int/mediacentre/factsheets/fs329/en/print.html
6	WHO. 2009d. World Health Organization. Leptospirosis. Retrieved July 16, 2010 from
7	http://www.who.int/zoonoses/diseases/leptospirosis/en/
8	WHO. 2009e. World Health Organization. Nipah virus. Retrieved July 15, 2010 from
9	http://www.who.int/mediacentre/factsheets/fs262/en/print.html
10 11 12	WHO. 2010a. World Health Organization. Cumulative number of confirmed human cases of avian influenza A/(H5N1) reported to WHO. Retrieved August 5, 2010 from http://www.who.int/csr/disease/avian_influenza/country/cases_table_2010_07_29/en/index.html
13	WHO. 2010b. World Health Organization. Essential rabies maps. Retrieved November 10, 2010 from
14	http://www.who.int/rabies/rabies_maps/en/index.html
15	WHO. 2010c. Guide to ship sanitation. World Health Organization. March. 110 pp.
16	WHO. 2010d. World Health Organization. Hendra virus (HeV) infection. Retrieved November 10, 2010
17	from http://www.who.int/csr/disease/hendra/en/index.html
18	WHO. 2010e. IHR authorized ports list. World Health Organization. March 5. 96 pp.
19	WHO. 2010f. World Health Organization. Nipah virus (NiV) infection. Retrieved November 10, 2010 from
20	http://www.who.int/csr/disease/nipah/en/index.html
21 22	WHO. 2010g. Number of cases of dengue fever and dengue haemorrhagic fever (DF/DHF) in the western pacific region, 2000-2010. World Health Organization, Western Pacific Regional Office. 16 pp.
23 24	WHO. 2010h. Recommended procedures for inspection of ships and issuance of ship sanitation certificates. World Health Organization. May 27. 118 pp.
25	WHO. 2010i. World Health Organization. Rift Valley fever. Retrieved 2010 from
26	http://www.who.int/mediacentre/factsheets/fs207/en/
27	Wichmann, M. C., M. J. Alexander, M. B. Soons, S. Galsworthy, L. Dunne, R. Gould, C. Fairfax, M.
28	Niggemann, R. S. Hails, and J. M. Bullock. 2009. Human-mediated dispersal of seeds over long
29	distances. Proceedings of the Royal Society B: Biological Sciences 276(1656):523-532.

- 1 Wichuk, K. M., and D. McCartney. 2007. A review of the effectiveness of current time-temperature
- regulations on pathogen inactivation during composting. Journal of Environmental Engineering and
 Science 6(5):573-586.
- Wiewel, A. S., A. A. Y. Adams, and G. H. Rodda. 2009. Distribution, density, and biomass of introduced
 small mammals in the southern Mariana Islands. Pacific Science 63(2):205-222.
- 6 Wiles, G. J. 1990. Giving flying foxes a second chance: With enforcement of new CITES regulations
 7 restricting the Pacific island flying fox trade, bats are off the menu in Guam. BATS Magazine. 8(3).
- Wiles, G. J. 1992. Recent trends in the fruit bat trade on Guam. Biological Report–U.S. Fish and Wildlife
 Service 90(23):53-60.
- 10 Wiles, G. J. 2005. A checklist of the birds and mammals of Micronesia. Micronesica 38(1):141-189.

Wiles, G. J. 2008. The World Conservation Union. *Pteropus pelewensis*. Retrieved July 16, 2010 from
 http://www.iucnredlist.org/apps/redlist/details/136387/0/print

- Wiles, G. J., C. F. Aguon, and G. W. Davis. 1995. The status and distribution of endangered animals and
 plants in northern Guam. Micronesica 28(1):31-49.
- Wiles, G. J., J. Bart, R. E. Beck Jr., and C. G. Aguon. 2003. Impacts of the brown treesnake: Patterns of
 decline and species persistence in Guam's avifauna. Conservation Biology 17(5):1350-1360.

Wiles, G. J., D. W. Buden, and D. J. Worthington. 1999. History of introduction, population status, and
 management of Philippine deer (*Cervus mariannus*) on Micronesian Islands. Mammalia 63(2):193 215.

- Wiles, G. J., J. Engbring, and D. Otobed. 1997. Abundance, biology, and human exploitation of bats in the
 Palau Islands. Journal of Zoology 241(2):203-227.
- Wiles, G. J., K. Helgen, and A. Allison. 2008a. The World Conservation Union. *Pteropus ualanus*.
 Retrieved July 16, 2010 from http://www.iucnredlist.org/apps/redlist/details/136531/0/print
- Wiles, G. J., K. Helgen, and A. Allison. 2008b. The World Conservation Union. *Pteropus yapensis*.
 Retrieved July 16, 2010 from http://www.iucnredlist.org/apps/redlist/details/136246/0/print
- Wiles, G. J., and J. E. Hill. 1986. Accidental aircraft, transport of a bat to Guam. Journal of Mammalogy
 67(3):600-601.
- Wiles, G. J., and N. C. Jonhson. 2004. Population size and natural history of Mariana fruit bats
 (Chiroptera: Pteropodidae) on Sarigan, Mariana Islands. Pacific Science 58(4):585-596.
- Wiles, G. J., and N. H. Payne. 1986. The trade in fruit bats *Pteropus* spp. on Guam and other Pacific
 islands. Biological Conservation 38(2):143-161.

- Williams, B. K., R. C. Szaro, and C. D. Shapiro. 2007. Adaptive management. United States Department of
 the Interior, Adaptive Management Working Group. Technical Guide.
- Williams, D. E., and R. M. Corrigan. 1994. Pigeons (rock doves). Cooperative Extension Division, Institute
 of Agriculture and Natural Resources, University of Nebraska–Lincoln; United States Department of
 Agriculture, Animal and Plant Health Inspection Service, Animal Damage Control; and Great Plains
 Agricultural Council, Wildlife Committee. 10 pp.
- Williams, D. J., and M. C. Granara de Willink. 1992. Mealybugs of Central and South America. CAB
 International, Wallingford, United Kingdom.
- 9 Williams, E. E., and S. M. Case. 1986. Interactions among members of the *Anolis distichus* complex in and
 10 near the Sierra de Baoruco, Dominican Republic. Journal of Herpetology 20(4):535-546.
- Williams, L. 2010. Personal communication by L. Williams, Commonwealth of the Northern Mariana
 Islands, Division of Fish and Wildlife. 2010.
- 13 Williamson, I. 1999a. Competition between the larvae of the introduced cane toad *Bufo marinus* (Anura:
- Bufonidae) and native anurans from the Darling Downs area of Southern Queensland. AustralianJournal of Ecology 24:636-643.
- 16 Williamson, M. 1999b. Invasions. Ecography 22:5-12.
- Wilson, D. E., and D. M. Reeder, editors. 2005. Mammal species of the world. A taxonomic and
 geographic reference. Third edition. Johns Hopkins University Press. 142 pp.
- 19 Wilson, K. A. 2002. Continued pteridophyte invasion of Hawai'i. American Fern Journal 92(2):179-183.
- Wilson, L. D., and L. Porras. 1983. The ecological impact of man on the South Florida herpetofauna.
 University Kansas Museum of Natural History Special Publications 9:1-89.
- Windell, J. T., and J. A. Sarokon. 1976. Rate of gastric evacuation in the lizard *Anolis carolinensis* (Sauria:
 Iguanidae). Herpetologica 32(1):18-23.
- Wingfield, M. J., K. A. Seifert, and J. F. Webber, editors. 1993. *Ceratocystis* and *Ophiostoma* taxonomy,
 ecology, and pathogenicity. The American Phytopathological Society. St. Paul, Minnesota.
- 26 Winters, A., M. Macaraig, C. Clark, S. Munsiff, C. Pichardo, J. Driscoll, M. Salfinger, B. Kreiswirth, J. Jereb,
- and M. Lynch. 2005. Human tuberculosis caused by *Mycobacterium bovis*–New York City, 2001-2004.
- 28 Morbidity and Mortality Weekly Report 54(24):605-608.
- Witmer, G., and S. Jojola. 2006. What's up with house mice? A review. Pages 124-130 in R. M. Timm and
 J. M. O. O'Brien, editors. 22nd Vertebrate Pest Conference. University of California, Davis.

- 1 Witmer, G. W., R. B. Sanders, and A. C. Taft. 2003. Feral swine: Are they a disease threat to livestock in
- 2 the United States? K. A. Fagerstone and G. W. Witmer, editors. 10th wildlife damage management
- 3 conference. United States Department of Agriculture, Animal and Plant Health Inspection Service,
- 4 Wildlife Services, National Wildlife Research Center.
- 5 Wobeser, G. A. 2006. Essentials of disease in wild animals. Blackwell Publishing, Oxford, England. 243 pp.
- 6 Wodzicki, K., and S. Wright. 1984. Introduced birds and mammals in New Zealand and their effect on the
 7 environment. Tuatara 27:77-104.
- Wolcott, M. 2007. Erysipelas. Pages 332-340 in N. J. Thomas, D. B. Hunter, and C. T. Atkinson, editors.
 Infectious diseases of wild birds. Blackwell Publishing. Ames, Iowa.
- Wolf, S. P. 2010. Vector borne disease risk assessment at Andersen AFB and other military and civilian
 locations on Guam. Department of the Air Force. Consultative letter. AFRL-SA-BR-CL-2010-0016. May
 27. 30 pp.
- Wolfe, N. D., C. P. Dunavan, and J. Diamond. 2007. Origins of major human infectious diseases. Nature
 447(7142):279-283.
- Wong, H. C., D. P. Liu, S. H. Liu, Y. C. Chung, and T. Shimada. 2002. Characterization of *Vibrio cholerae* 0139 isolated in Taiwan. Food Microbiology 19(6):653-661.
- Wonham, M. 2006. Species invasions. Pages 293-331 in M. J. Groom, G. K. Meffe, and C. R. Carroll,
 editors. Principles of conservation biology. Sinauer Associates, Inc. Massachusetts.
- Wood, R. L., and J. H. Steele. 1994. *Erysipelothrix* infections. Pages 83-92 in G. W. Beran and J. H. Steele,
 editors. Handbook of Zoonoses: Bacterial, rickettsial, chlamydial, and mycotic. CRC Press. Boca Raton,
 Florida.
- Wood, S. L. 1982. The bark and ambrosia beetles of North and Central America (Coleoptera: Scolytidae),
 a taxonomic monograph. Great Basin Naturalist Memoirs 6:1-1359.
- 24 Woodroffe, R. 1999. Managing disease threats to wild mammals. Animal Conservation 2(3):185-193.
- Woodruff, R. E., and T. R. Fasulo. 2006. Banana root borer, *Cosmopolites sordidus* (Germar) (Insecta:
 Coleoptera: Curculionidae). University of Florida IFAS Extension Fact Sheet. EENY-391.
- Woolbright, L. L. 1991. The impact of hurricane Hugo on forest frogs in Puerto Rico. Biotropica 23(4
 A):462-467.
- Worthy, T. H., and R. N. Holdaway. 2002. The lost world of the moa: Prehistoric life of New Zealand.
 Indiana University Press, Bloomington, Indiana. 718 pp.
- 31 WPA. 2010. Newsletter. Western Pallet Association. January. 8 pp.

- 1 WPIAA. 2010a. A. B. Won Pat International Airport Authority. Air courier freight services. Retrieved
- November 10, 2010 from http://www.guamairport.com/about-your-airport/the-airport/air-courier freight-services.
- WPIAA. 2010b. A. B. Won Pat International Airport Authority. International airlines. Retrieved November
 10, 2010 from http://www.guamairport.com/about-your-airport/the-airport/international-airlines
- 6 Wu, C. S., and Y. C. Kam. 2009. Effects of salinity on the survival, growth, development, and
 7 metamorphosis of *Fejervarya limnocharis* tadpoles living in brackish water. Zoological Science
 8 26(7):476-482.
- Wu, H. J., C. F. Yen, and Y. C. Kam. 2007. Metabolic compensation and behavioral thermoregulation of
 subtropical rhacophorid (Polypedates megacephalus) tadpoles in container habitats. Comparative
 Biochemistry and Physiology–Part B: Biochemistry and Molecular Biology 146(1):101-106.
- 12 Wüster, W. 1998. The cobras of the genus *Naja* in India. Hamadryad 23(1):15-32.

Wygoda, M. L., and R. H. Garman. 1993. Ontogeny of resistance to water-loss in green tree frogs, *Hyla cinerea*. Herpetologica 49:365-374.

- Wygoda, M. L., and A. A. Williams. 1991. Body temperature in free-ranging green tree frogs (*Hyla cinerea*): a comparison with "typical" frogs. Herpetologica 47(3):328-335.
- Wyler, L. S., and P. A. Sheikh. 2009. International illegal trade in wildlife: Threats and U.S. policy.
 Congressional Research Service. February 2. 45 pp.
- 19 Xinsheng, M. 2005. General Administration of Customs for the People's Republic of China, and China
- 20 Customs. Decree of the General Administration of Customs of the People's Republic of China No.
- 21 138. Retrieved September 22, 2010 from
- 22 http://english.customs.gov.cn/publish/portal191/tab3972/module21538/info146402.htm
- Yadav, M. P., J. R. Rarotra, and M. S. Sethi. 1979. The occurrence of coxiellosis among rodents and
 shrews in the Tarai area of Uttar Pradesh. Journal of Wildlife Diseases 15:11-14.
- Yager, L. Y., J. Jones, and D. L. Miller. 2009. Military training and road effects on *Imperata cylindrica* (L.)
 Beauv. (Cogongrass). Southeastern Naturalist 8(4):695-708.
- 27 Yai, L. E. O., W. A. Cañon-Franco, V. C. Geraldi, M. E. L. Summa, M. C. G. O. Camargo, J. P. Dubey, and S.
- 28 M. Gennari. 2003. Seroprevalence of *Neospora caninum* and *Toxoplasma gondii* antibodies in the
- 29 South American opossum (*Didelphis marsupialis*) from the city of São Paulo, Brazil. Journal of
- 30 Parasitology 89(4):870-871.

- Yamada, F., and K. Sugimura. 2004. Negative impact of an invasive small Indian mongoose, *Herpestes javanicus* on native wildlife species and evaluation of a control project in Amami-Ohshima and
- 3 Okinawa Islands, Japan. Global Environmental Research 8(2):117-124.

Yamamoto, C., D. Tsuru, N. Oda-Ueda, M. Ohno, S. Hattori, and S.-T. Kim. 2001. *Trimeresurus flavoviridis*(habu snake) venom induces human erythrocyte lysis through enzymatic lipolysis, complement
activation and decreased membrane expression of CD55 and CD59. Pharmacology and Toxicology
89(4):188-194.

- Yamamoto, C., D. Tsuru, N. Oda-Ueda, M. Ohno, S. Hattori, and S. T. Kim. 2002. Flavoxobin, a serine
 protease from *Trimeresurus flavoviridis* (habu snake) venom, independently cleaves Arg726-Ser727
 of human C3 and acts as a novel, heterologous C3 convertase. Immunology 107(1):111-117.
- Yang, I. C., G. J. Hafner, P. A. Revill, J. L. Dale, and R. M. Harding. 2003. Sequence diversity of South
 Pacific isolates of Taro bacilliform virus and the development of a PCR-based diagnostic test. Archives
 of Virology 148(10):1957-1968.
- Yasuhara, M., T. Ohama, N. Matsuki, H. Saito, J. Shiga, K. Inoue, K. Kurokawa, and T. Teramoto. 1991.
 Induction of fatty liver by fasting in suncus. Journal of Lipid Research 32(6):887-891.
- Yee-Kyoung, K. Plant quarantine system in Korea. Korean National Plant Quarantine Service,
 International Quarantine Cooperation Division.
- Yokoyama, F., and H. Yoshida. 1994. The reproductive cycle of the female habu, *Trimeresurus flavoviridis*. Journal of Herpetology 28(1):54-59.
- Young, A. S., and R. E. Purnell. 1973. Observations on *Babesia equi* in the salivary glands of *Rhipicephalus evertsi*. Bulletin of epizootic diseases of Africa. Bulletin des epizooties en Afrique 21(4):377-383.
- Young, O. P. 1986. Host plants of the tarnished plant bug, *Lygus lineolaris* (Heteroptera: Miridae). Annals
 of the Entomological Society of America 79(4):747-762.
- Young, S., M. McNeill, E. Gerard, C. Phillips, and M. O'Callaghan. 2007. Microbes associated with dirty
 shoes intercepted at New Zealand's international airports. New Zealand Plant Protection Society.
- Yu, T., Y. Guo, and X. Lu. 2010. Habitat selection of Asiatic toad, *Bufo gargarizans* (Cantor, 1842), in
 southwestern China. Russian Journal of Ecology 41(2):192-196.
- Zapf, F., and E. Schein. 1994. New findings in the development of *Babesia* (*Theileria*) *equi* (Laveran,
 1901) in the salivary glands of the vector ticks, Hyalomma species. Parasitology Research 80(7):543548.
- Zavaleta, E. 2000. The economic value of controlling an invasive shrub. Ambio 29(8):462-467.

- Zeng, H. C., H. H. Ho, and F. C. Zheng. 2009. A survey of *Phytophthora* species on Hainan Island of south
 China. Journal of Phytopathology 157(1):33-39.
- Zettler, F. W., G. V. H. Jackson, and E. A. Frison, editors. 1989. FAO/IBPGR Technical guidelines for the
 safe movement of edible aroid germplasm. Food and Agriculture Organization of the United
 Nations/International Board for Plant Genetic Resources. Rome, Italy.
- Zhang, H., X. R. Xu, W. C. Zhou, and S. Q. Hu. 2009. Risk analysis of exotic pest, bean pod mottle virus in
 China. Journal of Fujian Agriculture and Forestry University (Natural Science Edition) 38(1):25-29.
- Zhang, K. M., H. H. Ho, and J. Y. Lu. 1995. The occurrence of *Phytophthora heveae* in mainland China.
 Mycopathologia 129(2):87-90.
- Zhang, L., X. K. Han, Y. Y. Qi, Y. Liu, and Q. S. Chen. 2008. Seasonal effects on apoptosis and proliferation
 of germ cells in the testes of the Chinese soft-shelled turtle, *Pelodiscus sinensis*. Theriogenology
 69(9):1148-1158.
- Zhang, T., M. Breitbart, W. H. Lee, J. Q. Run, C. L. Wei, S. W. L. Soh, M. L. Hibberd, E. T. Liu, F. Rohwer,
 and Y. Ruan. 2006a. RNA viral community in human feces: prevalence of plant pathogenic viruses.
 PLoS Biology 4(1):Published Online.
- Zhang, Y., Y. Zou, Z. F. Fu, and A. Plyusnin. 2010. Hantavirus infections in humans and animals, China.
 Emerging Infectious Diseases 16(8):1195-1203.
- Zhang, Z., Y. Xie, and Y. Wu. 2006b. Human disturbance, climate, and biodiversity determine biological
 invasion at a regional scale. Integrative Zoology 1(3):130-138.
- Zhao, Z. Q., I. T. Riley, and A. L. Lush. 2004. Effect of temperature and antibiotics on the hatching of
 Microxeromagna armillata (Mollusca: Hygromiidae) eggs: developing an in vitro bioassay for fungal
 egg parasites. Molluscan Research 24:1-5.
- 23 Zhigang, Y., Z. Ermi, S. Haitao, A. Diesmos, A. Alcala, R. Brown, L. Afuang, G. Gee, J. Sukumaran, N.
- 24 Yaakob, L. T. Ming, Y. Chuaynkern, K. Thirakhupt, I. Das, D. Iskandar, Mumpuni, and R. Inger. 2004.
- 25 International Union for Conservation of Nature. *Fejervarya cancrivora*. Retrieved June 23, 2010 from
- 26 http://www.iucnredlist.org/apps/redlist/details/58269/0
- Zhou, K., Y. Liu, and D. Li. 1982. Three new species of *Gekko* and remarks on *Gekko hokouensis* (Lacertiformes, Gekkonidae). Acta Zootaxonomica Sinica 7(4):438-446.
- Zitter, T. A., M. L. Daughtrey, and J. P. Sanderson. 1989. Tomato spotted wilt virus. Cornell University
 Cooperative Extension Vegetable Crops Fact Sheet. 735.90.

- 1 Zouhar, K. 2001a. U.S. Department of Agriculture, Forest Service, Rocky Mountain Research Station, Fire
- 2 Sciences Laboratory. *Centaurea diffusa*. Retrieved March 2, 2010 from
- 3 http://www.fs.fed.us/database/feis/plants/forb/cendif/all.html
- 4 Zouhar, K. 2001b. U.S. Department of Agriculture, Forest Service, Rocky Mountain Research Station, Fire
- 5 Sciences Laboratory. *Cirsium arvense*. Retrieved March 3, 2010 from
- 6 http://www.fs.fed.us/database/feis/plants/forb/cirarv/all.html
- Zug, G. R. 2004. Systematics of the *Carlia "fusca"* lizards (Squamata: Scincidae) of New Guinea and
 nearby islands. Bishop Museum. 90 pp.
- 2 Zug, G. R. 2006. Lepidodactylus (Squamata: Gekkonidae) in islands Asia: A *L. aureolineatus* from
 Sulawesi. Hamadryad 30(1-2):211-213.
- Zweifel, R. G. 1979. Variation in the scincid lizard *Lipinia noctua* and notes on other *Lipinia* from the New
 Guinea region. American Museum Novitates 2676:1-21.
- 13

14

1	
2	
3	
4	
5	
6	
7	
8	
9	
10	
11	
12	
13	
14	
15	
16	
17	
18	
19 20 21 22 23	United States Department of Agriculture Animal and Plant Health Inspection Service Plant Protection and Quarantine 300 Ala Moana Blvd. #8-120 Honolulu, Hawai'i 96850

[This page intentionally blank]

1 TABLE OF CONTENTS

2	A12 Prelude	to the Draft Pathway Analysis	B-718
3		at Is the Pathway Analysis of Invasive Species Introduction Into the State of	
4		vai'i?	
5	איA12.2 Wh	y Release In Draft Form?	B-718
6	A12.3 Acti	ons Based on the Pathway Analysis	B-719
7	A12.3.1	Cooperative Agriculture Pest Survey Program	B-719
8	A12.3.2	Smuggling Interdiction and Trade Compliance	B-719
9	A12.3.3	Funding and Grants	В-720
10	A12.3.4	Emergency Response	B-721
11	A12.3.5	Containment Facilities	B-721
12	A12.3.6	Post-entry Quarantine and Inspections	B-721
13	A12.3.7	Biotechnology	B-721
14 15	A12.3.8	Convention on International Trade in Endangered Species of Wild Fauna and Materials	
16	A12.3.9	Import Permits	B-722
17	A12.3.10	Fruit Fly Detection Program	B-722
18	A12.3.11	Key Partnerships	В-722
19	A12.3.12	Pacific Safeguarding Initiative	B-724
20	A13 Pathway	Analysis of Invasive Species Introduction into the State of Hawai'i	B-725
21	A13.1 Intr	oduction	B-725
22	A13.1.1	Rationale for Pathway Analysis of Invasive Species Introduction into Hawai'i.	B-725
23	A14 Invasive	Species in Hawai'i and their Consequences	В-727
24	A14.1 Imp	act on the Environment	B-727
25	A14.1.1	Impact on Agriculture	B-728
26	A14.1.2	Case Studies	B-729
27	A15 Program	s for Alien Species Interdiction in Hawai'i	B-742
28	A15.1 Hav	vai'i Department of Agriculture, Plant Industry Division, Plant Quarantine Bran	ch B-742
29	A15.1.1	Overview of Regulatory Authority	B-742
30	A15.1.2	Plant Quarantine Duties and Operations	B-742
31	A15.1.3	Inspection Facilities	B-748
32	A15.1.4	Staffing	B-750

A15.1.5	Biosecurity Program	B-751
A15.1.6	HDOA Regulations and Federal Pre-emption	B-754
A15.2 Uni	ited States Department of Homeland Security, Bureau of Customs and Bor	rder
Pro	tection	B-755
A15.2.1	Overview of Regulatory Authority	B-755
A15.2.2	Quarantine and Inspection Activities	B-757
A15.2.3	APHIS-PPQ's Agricultural Quarantine Inspection Monitoring and CBP	B-759
A16 Airline F	Passengers	В-760
A16.1 Obj	jective	В-760
A16.2 Ana	alysis Methods	B-760
A16.3 Res	ults and Discussion	B-761
A16.3.1	International Passengers by Country of Origin	B-761
A16.3.2	International Passengers by Travel Reason	B-762
A16.3.3	International Passengers by Month	B-762
A16.3.4	All International Passengers	B-763
A16.3.5	Pest Approach Rates	B-763
A16.3.6	Summary	B-764
A17 Cargo		В-788
A17.1 For	eign Imports	B-792
A17.2	Domestic Imports	В-799
A17.3	Summary	В-803
A18 "Hitchhi	ikers"	В-804
A18.1 Sur	nmary	В-808
A19 Wood P	ackaging Material	В-809
A19.1 Sur	nmary	B-831
A20 The Mili	tary	В-832
A20.1 Mil	itary Presence in Hawai'i	B-832
A20.1.1	United States Pacific Command	B-832
A20.1.2	Military Establishments in Hawai'i	B-833
A20.2 Reg	gulations	В-833
A20.3 Coc	operation between APHIS-PPQ and the Department of Defense	B-834
A20.4 Tra	ining	B-835
	A15.1.6 A15.2 Uni Pro A15.2.1 A15.2.2 A15.2.3 A16 Airline F A16.1 Obj A16.2 Ana A16.3 Res A16.3 Res A16.3.1 A16.3.2 A16.3.3 A16.3.4 A16.3.5 A16.3.4 A16.3.5 A16.3.4 A16.3.5 A16.3.6 A17 Cargo A17.1 For A17.2 A17.3 A18 "Hitchhi A18.1 Sur A19 Wood P A19.1 Sur A20 The Mili A20.1 Mil A20.1.1 A20.1.2	 A15.1.6 HDOA Regulations and Federal Pre-emption A15.2 United States Department of Homeland Security, Bureau of Customs and Bor Protection A15.2.1 Overview of Regulatory Authority. A15.2.2 Quarantine and Inspection Activities A15.2.3 APHIS-PPQ'S Agricultural Quarantine Inspection Monitoring and CBP A16 Airline Passengers A16.1 Objective A16.2 Analysis Methods A16.3 Results and Discussion A16.3.1 International Passengers by Country of Origin A16.3.2 International Passengers by Travel Reason A16.3.3 International Passengers by Month A16.3.4 All International Passengers A16.3.5 Pest Approach Rates A16.3.6 Summary A17.1 Foreign Imports A17.3 Summary A18 "Hitchhikers" A19.1 Summary A20 The Military

1	A20.5 Res	earch and Development	B-835
2	A20.6 Res	ponsibilities of the Agencies	B-835
3	A20.7 Mili	tary Pathways for Potential Invasive Species Introduction	В-836
4	A20.7.1	Aircraft	В-836
5	A20.7.2	Ships	В-838
6	A20.7.3	Material	В-839
7	A20.7.4	Stores and Garbage	В-839
8	A20.7.5	Produce and Propagative Materials	B-840
9	A20.7.6	Household Goods	В-840
10	A20.8 Red	eployment and Military Exercises	В-840
11	A21 A Sampli	ng of Imminent Pest Threats to Hawai'i	В-841
12	A21.1 Arth	nropods	B-841
13	A21.1.1	Aleurodicus pulvinatus (Maskell) (Homoptera: Aleyrodidae)	B-841
14	A21.1.2	Anastrepha bahiensis Lima (Diptera: Tephritidae)	B-842
15	A21.1.3	Anastrepha fraterculus Wiedemann (Diptera: Tephritidae)	B-842
16	A21.1.4	Anastrepha ludens (Loew) (Diptera: Tephritidae)	B-843
17	A21.1.5	Anastrepha obliqua (Macquart) (Diptera: Tephritidae)	B-844
18	A21.1.6	Anastrepha serpentina (Wiedemann) (Diptera: Tephritidae)	B-844
19	A21.1.7	Anastrepha striata Schiner (Diptera: Tephritidae)	B-845
20	A21.1.8	Bactrocera depressa (Shiraki) (Diptera: Tephritidae)	В-846
21	A21.1.9	Bactrocera passiflorae (Froggatt) (Diptera: Tephritidae)	B-846
22	A21.1.10	Bactrocera tau (Walker) (Diptera: Tephritidae)	B-847
23	A21.1.11	Bactrocera tryoni (Froggatt) (Diptera: Tephritidae)	B-848
24	A21.1.12	Ceratitis rosa Karsch (Diptera: Tephritidae)	В-849
25	A21.1.13	Ceroplastes japonicus Green (Homoptera: Coccidae)	B-850
26	A21.1.14	Conogethes punctiferalis (Guenée) (Lepidoptera: Pyralidae)	В-807
27	A21.1.15	Copitarsia decolora (Guenée) (Lepidoptera: Noctuidae)	B-852
28	A21.1.16	Cryptophlebia leucotreta (Meyrick) (Lepidoptera: Tortricidae)	B-853
29	A21.1.17	Eotetranychus cendanai Rimando (Acari: Tetranychidae)	B-854
30	A21.1.18	Gymnandrosoma aurantianum Lima (Lepidoptera: Tortricidae)	B-855
31	A21.1.19	Helicoverpa assulta (Guenée) (Lepidoptera: Noctuidae)	B-855
32	A21.1.20	Hemiberlesia diffinis (Newstead) (Homoptera: Diaspididae)	B-856

1	A21.1.21	Icerya aegyptiaca (Douglas) (Homoptera: Margarodidae)B-85	7
2	A21.1.22	Lobesia aeolopa Meyrick (Lepidoptera: Tortricidae)B-85	8
3	A21.1.23	Lobesia botrana (Denis & Schiffermüller) (Lepidoptera: Tortricidae)B-85	8
4	A21.1.24	Mamestra brassicae (L.) (Lepidoptera: Noctuidae)B-85	9
5	A21.1.25	Parlatoria blanchardi (Targioni Tozzetti) (Homoptera: Diaspididae)B-86	0
6	A21.1.26	Planococcus lilacinus (Cockerell) (Homoptera: Pseudococcidae)B-86	1
7	A21.1.27	Planococcus minor (Maskell) (Homoptera: Pseudococcidae)	2
8	A21.1.28	Pseudaonidia trilobitiformis (Green) (Hemiptera: Diaspididae)B-86	3
9	A21.1.29	Tetranychus lambi Pritchard & Baker (Acari: Tetranychidae)	3
10	A21.1.30	Unaspis yanonensis (Kuwana) (Homoptera: Diaspididae)B-86	4
11	A21.2 Plan	t PathogensB-86	5
12 13	A21.2.1	"Candidatus Liberobacter asiaticum" Jagoueix et al. (Alphaproteobacteria: Rhizobiales)B-86	5
14 15	A21.2.2	Xanthomonas axonopodis pv. citri (Hasse) Vauterin et al. (Gammaproteobacteria: Xanthomonadales)B-86	6
16	A21.2.3	Guignardia citricarpa Kiely (Ascomycetes: Dothideales)B-86	7
17	A21.2.4	Helicobasidium mompa Tanaka (Urediniomycetes)B-86	8
18	A21.2.5	Scutellonema bradys (Steiner & Le Hew) Andrássy (Tylenchida: Hoplolaimidae) B-86	8
19	A22 Acknowle	edgmentsB-87	0
20	A23 Authors.	B-87	1
21	A24 Literature	e CitedB-87	2
22	A25 Supporti	ng Data TablesB-91	6

23

1 LIST OF FIGURES

2	Figure A16-1:	95% Confidence Intervals of Plant QM Approach Rates for Airline Passenger	
3		Baggage by Country of Passenger Origin	B-767
4	Figure A16-2:	95% Confidence Intervals of Estimated Annual Number of Plant QMs entering	
5		Hawai'i in Airline Passenger Baggage by Country of Passenger Origin	B-768
6	Figure A16-3:	95% Confidence Intervals of Plant QM Approach Rates for Airline Passenger	
7		Baggage by Travel Reason	B-770
8	Figure A16-4-:	95% Confidence Intervals of Estimated Annual Number of Plant QMs Entering	
9		Hawai'i in Airline Passenger Baggage by Travel Reason	B-770
10	Figure A16-5:	95% Confidence Intervals of Plant QM Approach Rates for Airline Passenger	
11		Baggage by Calendar Month of Travel	B-773
12	Figure A16-6:	95% Confidence Intervals of Estimated Annual Number of Plant QMs Entering	
13		Hawai'i in Airline Passenger Baggage by Calendar Month of Travel	B-773
14	Figure A17-1:	Honolulu Harbor	B-788
15	Figure A17-2:	Foreign Cargo (in Tonnes) Arriving in Hawai'i between 2000 and 2005 via	
16		Maritime Vessels (top) and Aircraft (bottom)	B-789
17	Figure A17-3:	Shipments of Fresh Agricultural Commodities Imported into Hawai'i between	
18		2004 and 2006, by Commodity Type	B-793
19	Figure A17-4.	Thailand, Japan, Indonesia, Canada, and Taiwan Accounted for 90% of the Fresh	
20		Agricultural Shipments Entering Hawai'i between 2004 and 2006	B-794
21	Figure A17-5:	Number of Shipments (Air and Maritime) of Fresh Agricultural Commodities	
22		Exported to Hawai'i between January 2004 and December 2006	B-795
23	Figure A17-6:	Number of Shipments of Fresh Agricultural Commodities of Foreign Origin	
24		Imported into Hawai'i, January 1, 2004 to December 31, 2006	B-796
25	Figure A18-1:	Commercial Shipping Containers	B-806
26	Figure A18-2:	Examples of Some Shipping Containers Used for Commercial Shipments via	
27		Aircraft	B-807
28			

1 LIST OF TABLES

2	Table A14-1:	Summary of Some of the Impacts Associated with Selected Non-indigenous
3		Species in Hawai'iB-740
4	Table A15-1:	Major Ports-of-entry in Hawai'iB-748
5	Table A15-2:	Pre-2006 and Current Staff of the Plant Quarantine Branch of the HDOAB-750
6	Table A15-3:	APHIS-PPQ Staff in the Ports of Honolulu, Maui, Kauai, Hilo, and KonaB-756
7	Table A15-4:	CBP Agriculture Specialists in the Ports of Honolulu and KonaB-757
8	Table A16-1:	Results of Agricultural Quarantine Inspection Monitoring (AQIM) of International Air
9		Passengers Arriving at Honolulu International Airport during FYs 2005 and 2006 by
10		Country of Passenger OriginB-766
11	Table A16-2:	Results of AQIM of International Air Passengers Arriving at HNL during FYs 2005
12		and 2006 by Travel ReasonB-769
13	Table A16-3:	Results of AQIM of International Air Passengers Arriving at HNL during FYs 2005
14		and 2006 by Calendar MonthB-771
15	Table A16-4:	Results of AQIM of International Air Passengers Arriving at HNL during FYs 2005
16		and 2006 B-772
17	Table A16-5:	Plant QMs that have been Seized during AQIM Sampling in FY 2005 through 2006B-774
18	Table A16-6	Plant Pests Intercepted by the Hawai'i Department of Agriculture on the Carry-on
19		Baggage of Airline Passengers Coming from the U.S. mainland, 1995-2006B-783
20	Table A17-1:	Foreign and Domestic Commercial Traffic Arriving at Hawai'ian Maritime Ports
21		in 2005B-790
22	Table A17-2:	Number of Aircraft and Passengers, and Amount of Cargo and Mail Arriving at
23		Hawai'ian Airports in 2005B-791
24	Table A17-3:	Countries of Origin of Randomly Selected Samples of Air Cargo Entering Hawai'i,
25		October 2005 to April 2007B-799
26	Table A17-4:	Pests Intercepted on Air Cargo during Agricultural Quarantine Inspection Monitoring
27		(AQIM) at Honolulu International Airport between October 2005 and April 2007 B-799
28	Table A17-5:	Number of Pests Not Known to Occur in Hawai'i Intercepted on Various Pathways by
29		HDOA PQ Specialists between January 1, 2004 and December 31, 2006B-801
30	Table A17-6:	Pests Not Known to Occur in Hawai'i that were Detected Entering the State through
31		Domestic Pathways with Commodities of Foreign Origin between January 1, 2004
32		and December 31, 2006B-802
33	Table A17-7:	Pests Not Known to Occur in Hawai'i that were Detected Entering the State via the
34		Mail Pathway (FedEx, Air Express, U.S. Postal Service) between January 1, 2004 and
35		December 31, 2006B-802
36	Table A18-1:	Reportable Pests Intercepted at Ports-of-entry in Hawai'i in Cargo Holds or Cabins
37		of Aircraft of Foreign Origin, January 1, 1990–June 19, 2007B-806
38	Table A18-2:	Number of Containers Arriving from Foreign and Domestic Origins at Hawai'i Maritime
39		Ports in 2006
40	Table A19-1:	Countries of Origin of Randomly Selected Samples of Maritime Cargo Entering Hawai'i
41		with WPM, October 2005 to April 2007B-810

1	Table A19-2:	Manifested Contents of Randomly Selected Samples of Maritime Cargo of
2		Foreign Origin Entering Hawai'i with WPM, October 2005 to April 2007B-810
3	Table A19-3:	Pests Intercepted on or in Wood Materials During Regular Phytosanitary
4		linspections of Maritime Cargo at the Port of Honolulu between October 2005
5		and April 2007B-812
6	Table A19-4:	Pests Intercepted on "Wood" or "Crates" during Phytosanitary Inspections by
7		HDOA on any Pathway between January 1990 and October 2006B-813
8	Table A19-5:	Monthly Average Number of Scolytid Specimens Found on SWPM before and
9		after a Scolytid Detection Training at Four Major Southern Border ports in 2002 B-814
10	Table A19-6:	Pest Types Intercepted on or in Wood Materials during Regular Phytosanitary
11		Inspections of Maritime Cargo Nationwide between January 1985 and May 2007 B-814
12	Table A19-7:	Pests on WPM or WPM Lacking Proof of Phytosanitary Treatment Intercepted
13		during AQIM at the Honolulu Maritime Port between October 2005 and April
14		2007B-815
15	Table A19-8:	Reportable Pests Intercepted on or in Wood Materials during Regular
16		Phytosanitary Inspections of Maritime Cargo Nationwide between January 1985
17		and May 2007B-815
18	Table A19-9:	Types of Reportable Pests Intercepted on or in Wood Materials during Regular
19		Phytosanitary Inspections of Maritime Cargo Nationwide between January 1985
20		and May 2007B-826
21	Table A19-10:	Examples of Insects with Potential to be Introduced into Hawai'i in WPMB-827
22	Table A20-1:	Origin of Aircraft Arrivals at Marine Corps Base Hawai'i during Calendar Year 2006. B-836
23	Table A20-2:	Insect Interceptions in Military Air Cargo Entering Hawai'iB-837
24	Table A20-3:	Origin of foreign ship arrivals at Pearl Harbor Naval Base from January 1, 2003 to May
25		20, 2007
26	Table A25-1:	Shipments of Fresh Agricultural Commodities of Foreign Origin Entered Hawai'i during
27		the Period January 1, 2004 and December 31, 2006B-916
28	Table A25-2:	Reportable Pests Intercepted on the Commodities Entering as Permit or General
29		Cargo
30	Table A25-3:	Fresh Fruits and Vegetables, with Accompanying Pests, from the U.S. Mainland Entered
31		Hawai'i during the Period January 1, 2004 to December 31, 2006B-962
32	Table A25-4:	Reportable Pests Intercepted in Aircraft Cargo Holds and Cabins between January 1,
33		1990 and June 16, 2007B-969
34		

1 A12 PRELUDE TO THE DRAFT PATHWAY ANALYSIS FOR HAWAI'I

A12.1 WHAT IS THE PATHWAY ANALYSIS OF INVASIVE SPECIES INTRODUCTION INTO THE STATE OF HAWAII?

- 4 The Pathway Analysis of Invasive Species Introduction into the State of Hawai'i is a working document
- 5 that was created by the United States Department of Agriculture (USDA), Animal Plant Health Inspection
- 6 Service (APHIS), Plant Protection Quarantine (PPQ) to assist in identifying terrestrial biological risks to
- 7 Hawai'i. It is important to note that this document is a "Pathway Analysis" and not a "Pest Risk
- 8 Assessment" (PRA or "risk analysis" in Intergovernmental Panel on Climate Change terms). A Pathway
- 9 Analysis uses available science, information, and technology to determine appropriate measures to
- 10 mitigate risks of sometimes multiple pests and commodities moving via a specific pathway. A pathway is
- 11 any means that allows the entry or spread of a pest. This includes travelers, conveyances, commodities,
- 12 cargo, military movements, and others. A PRA uses available science, information, and technology to
- 13 determine appropriate measures to address specific risks associated with specific pests or commodities.
- 14 Hawai'i is unique in that it has different ecosystems and vulnerabilities than the rest of the United
- 15 States. For example, although Hawai'i is one of the smallest states in the United States, comprising just
- 16 0.2% of its total land mass, more than 25% of the endangered species in the United States occur there
- 17 (OTA 1993). Hawai'i is infamous not only as "the extinction capital of the United States," with 72% of the
- 18 country's recorded extinctions (Gagné 1988; OTA 1993) but also as the location with the greatest
- 19 species extinction rate per square mile of anywhere in the world
- 20 (http://hbs.bishopmuseum.org/endangered/).
- 21 Hawai'i imports the majority of agriculture products consumed. Commodities have been imported into
- 22 Hawai'i before PRAs were completed on individual commodities. Because of Hawai'i's location,
- 23 commercial and private conveyances arrive there from a variety of locations. Many of the originating
- 24 locations are without sound quarantine and export practices. Other originating locations are without a
- 25 complete understanding of the pests present in their countries or of the pest pressures on their
- 26 countries.
- 27 APHIS developed this Pathway Analysis to assist PPQ in developing approaches and strategies to
- 28 minimize all risks within its authority, and to further develop effective actions to prevent the
- 29 introduction and spread of pests and to promote appropriate measures for their control.

30 A12.2 WHY RELEASE IN DRAFT FORM?

- 31 With the exception of Chapter B5, the quantitative data sufficient for statistical analysis were not
- 32 available, especially for domestic arrivals (and the suspected foreign origin commodities arriving through
- domestic trade). Despite these shortcomings (that kept the analysis in draft form), APHIS has enhanced
- 34 and implemented actions and fortified partnerships to address key elements in the pathway analysis.
- 35 Entities outside of APHIS believe their activities may benefit, as APHIS has benefited, from the draft
- 36 information. Thus, APHIS is releasing the draft. APHIS believes the release of this information is timely to
- the completion of the Micronesian Biosecurity Plan and fits well with the information in that document.

- 1 In understanding the information and risks, it is beneficial for the reader to understand that preventing
- 2 pest and invasive species from entering Hawai'i falls mainly on two agencies. There are many agencies
- 3 within Hawai'l that work on protecting resources from invasive species; USDA-APHIS and HDOA are the
- 4 two agencies that specifically handle prevention through import inspections. USDA-APHIS-PPQ holds
- 5 authority and by a Memorandum of Agreement, holds joint responsibility with Customs and Border
- 6 Protection for quarantine activities and actions as they relate to foreign arrivals of people, commodities,
- 7 and conveyances. Because the State of Hawai'i is under official quarantine for a variety of pests, APHIS
- 8 also holds authority and responsibility for reducing the risks of pests moving from Hawai'i to the U.S.
- 9 mainland. The State of Hawai'i holds the authority and responsibility for reducing the risks of pests
- 10 entering Hawai'i from other U.S. states. While USDA and the Hawai'i Department of Agriculture (HDOA)
- 11 have different authorities and responsibilities, both agencies have entered in to a Memorandum of
- 12 Understanding (MOU) that generally describes shared roles, responsibilities, resources, and enabling
- 13 authorities, and facilitates cooperation in phytosanitary issues and risk mitigation activities.

14 A12.3 ACTIONS BASED ON THE PATHWAY ANALYSIS

- 15 While additional, yet unavailable, information could be used to gain a more complete understanding of
- 16 the pest pressures on Hawai'i, PPQ has used the available information presented in this document to
- 17 strengthen and create programs that reduce the risks and close pathways for pests entering Hawai'i
- regardless of what the pests are or their origin. PPQ is present on the islands of Hawai'i, Kauai, Lanai,
- 19 Maui, Molokai, and Oahu with an outlaying work unit in Guam where it works closely with state, private
- 20 and federal partners to achieve the reduction of risks. PPQ–Hawai'i also supports operations in the
- 21 Commonwealth of Northern Mariana Islands (CNMI) and America Samoa. Together many agency
- 22 programs serve as a safety net to reduce risks from entering Hawai'i. Some of the activities PPQ has
- 23 undertaken to address the risks identified in this document are outlined below.

24 A12.3.1 Cooperative Agriculture Pest Survey Program

- 25 PPQ funds the Cooperative Agriculture Pest Survey (CAPS) program and works with the HDOA, the
- 26 University of Hawai'i, the Guam Department of Agriculture, the University of Guam, the CNMI
- 27 Department of Land and Natural Resources, the Northern Mariana College, the American Samoa
- 28 Department of Agriculture, and the Samoa Community College to determine if pests of concern have
- 29 entered the island ecosystems. In fiscal year (FY) 2011, PPQ entered into 24 agreements (including Farm
- Bill and CAPS agreements), totaling \$1.2 million. This included working with six agencies from Hawai'i,
- 31 Guam, the CNMI, and American Samoa. These agreements covered surveys for various pests including
- 32 citrus greening and imported fire ants. These cooperative surveys allow for early detection of invasive
- 33 species and quick response to reduce pest risk to the State of Hawai'i. For FY 12, there are 29
- 34 agreements, totaling \$1.6 million. Actions of PPQ and other agencies may be based on the information
- 35 that is produced by the CAPS program.

36 A12.3.2 Smuggling Interdiction and Trade Compliance

- 37 PPQ's Smuggling Interdiction and Trade Compliance (SITC) program is very active in Hawai'i and the
- 38 American Pacific with the purpose of detecting and closing pathways in which restricted or prohibited

- 1 agricultural commodities make illegal entry into the United States and its territories. More funding and
- 2 capacity is needed for similar programs in the non-US jurisdictions covered by this plan if the FSM, Palau
- 3 and the RMI are to establish similar standards. SITC partners with various agencies including other USDA
- 4 agencies, the Department of Homeland Security's (DHS) Customs and Border Protection (CBP), the U.S.
- 5 Fish and Wildlife Service (USFWS), the U.S. Department of Health and Human Services, Food and Drug
- 6 Administration (FDA), various Hawai'i state agencies, and the University of Hawai'i at Manoa to achieve
- 7 its goal of closing pathways. PPQ strengthened the Hawai'i SITC team by shifting employees to the
- 8 program and allowing employees from other operations to assist when needed. Hawai'i SITC also
- 9 conducted PPQ officer and safeguarding training in American Samoa, Guam, and the CNMI Departments
- 10 of Agriculture for local quarantine officers. SITC established a network of informants, importers,
- 11 retailers, and joint federal/state/county agency contacts that allows for the quick acquisition of
- 12 intelligence, making APHIS' mission objectives more easily achieved. SITC and the cooperating agencies
- 13 provide outreach to industry and market owners about pest risk concerns. SITC works to identify and
- 14 close pathways. This work assists to mitigate pests that are not detected during the entry process. SITC
- 15 Hawai'i created a searchable and user-friendly database (PPQ287), used specifically for mail
- 16 interceptions that has become a module in the national Agricultural Quarantine Activity System (AQAS)
- 17 system. The PPQ287 Mail Interception Database provides a means to do the following in the event of a
- 18 mail interception:
- Electronically generate a notification (Form 287) to be provided to the intended recipient and the sender. Theses notifications indicate that an unauthorized material—animal products, animal byproducts, plants, plant products, plant pests, or soil—was removed from the mail package, and why.
- Record the regulatory action that CBP took when intercepting the mail.
- Provide a means to prepare monthly and quarterly reports.
- Centralize the management of all mail interceptions into a single database. This greatly
 improved the accessibility and quality of data gathered for intercepted mail.
- 27 While the database is now used nationally, the Honolulu Post Office became the postal location where
- 28 most pests and pest risks are intercepted. Hawai'i SITC also conducts joint activities with the HDOA to
- 29 mitigate pest risk concerns and to support HDOA-led operations such as the Maritime Agriculture Risk
- 30 Survey in which red imported fire ants (RIFA) (*Solenopsis invicta* Buren) were targeted in cargo
- 31 containers that are not traditionally inspected. Again, while this appears to be a very worthwhile
- program, the non-US jurisdictions of Micronesia are not covered by it and would be greatly assisted in
- helping to protect the entire region if they could develop similar initatives.

34 A12.3.3 Funding and Grants

- 35 USDA provides funding through the Farm Bill to develop Pest Management Practices for non-native
- 36 pests on nursery plants. In addition, Hawai'i is applying for new funds to develop similar strategies for
- 37 cut flower and foliage production. Hawai'i will be applying for future USDA funding for these
- 38 management programs.

1 A12.3.4 Emergency Response

- 2 PPQ-Hawai'i takes a lead role in emergency response exercises in cooperation with HDOA, the University
- 3 of Hawai'i at Manoa, and Hawai'i industry representatives. These exercises, which practice the use of
- 4 the Incident Command System, are designed to enable quick and effective responses from all regulatory
- 5 agencies to effectively and swiftly address ecological, agrosecurity emergencies.

6 A12.3.5 Containment Facilities

- 7 As the lead regulatory agency, APHIS has many programs to ensure the safe trade and movement of
- 8 commodities, people, and conveyances to Hawai'i. Regulated containment facilities are used so
- 9 commodities with restricted market access may enter prior to being cleared for movement to
- 10 consumers. Some commodities are stored in containment facilities until they are transferred from
- 11 Hawai'i under safeguarded conditions. In addition to increasing the number of inspections of existing
- 12 containment facilities to verify compliance with permit conditions, PPQ-Hawai'i has trained additional
- 13 containment facility inspectors to oversee new and existing facilities that house imported plant pests
- and diseases not known to occur in Hawai'i. Increased interaction with HDOA has been achieved to
- assist stakeholders by streamlining the containment facility inspection process.

16 A12.3.6 Post-entry Quarantine and Inspections

- 17 At HDOA's request PPQ maintains a strong post-entry program. APHIS also regulates all post-entry
- 18 activities where plants and plant cuttings that have the potential to harbor unseen diseases, viruses,
- 19 plasmas, etc. are brought into Hawai'i under quarantine conditions to be grown out until the plants are
- 20 at a stage where symptoms occur and contaminated plants can be identified. PPQ-Hawai'i conducts joint
- 21 inspections with HDOA that allow for more thorough inspections and also strengthen state and federal
- roles in the program. The quarantined products are only released from quarantine after both APHIS and
- 23 HDOA are confident that the product is pest-free. PPQ-Hawai'i regularly conducts Field Plant Pathology
- 24 Training to improve inspecting capabilities of inspecting officers.

25 A12.3.7 Biotechnology

- 26 PPQ strictly regulates biotechnology activities in Hawai'i. APHIS' Biotechnology Regulatory Service (BRS)
- 27 reviews all potential risk of biotech materials being spread and/or released in Hawai'i. Strict guidelines,
- regulations, and protocols are considered and developed jointly by BRS and HDOA. Only materials
- 29 approved by both Hawai'i and BRS are considered for approved for growing in Hawai'i. PPQ-Hawai'i
- 30 developed a tracking system that allows monitoring biotech activities at a local level. HDOA is invited to
- jointly conduct inspections with PPQ. Biotech training is held in Hawai'i every 3 years to certify that
- 32 inspecting officers are current in all laws, regulations, and protocols.

A12.3.8 Convention on International Trade in Endangered Species of Wild Fauna and Flora Materials

- 35 PPQ facilitates legal and safe trade of Convention on International Trade in Endangered Species of Wild
- 36 Fauna and Flora (CITES) materials by maintaining CITES protocols and abilities at the USDA Honolulu
- 37 Plant Inspection Station. All CITES shipments entering Hawai'i are inspected for proper documentation

- 1 and all materials are inspected for quarantine pests to ensure protection of Hawai'i's agricultural and
- 2 nursery industries. Over the last year 393,242 plants have been inspected with 47 plants refused entry.
- 3 All CITES plants seized due to lack of CITES documentation are sent to authorized Plant Resource Rescue
- 4 Centers.

5 A12.3.9 Import Permits

- 6 To further close pathways, PPQ and HDOA require permits to be obtained for the importation, transit,
- 7 domestic movement, and environmental release of foreign organisms that could impact the ecosystem
- 8 and agriculture if permitting requirements are not established. Permits are issued in consultation with
- 9 HDOA and in accordance with federal regulation and under the authority of the Plant Protection and
- 10 Honeybee Acts. Other actions taken in responses to the information gained from the analysis include
- adding additional information in import permits for palm seeds entering Hawai'i, training CBP
- 12 Agriculture Inspectors on the requirements and inspection of seeds entering Hawai'i under special
- 13 Import Permits, and working closely with CBP Agriculture Inspectors at the U.S. Postal Service (USPS)
- 14 facility identifying plants and plant products that are admissible or prohibited into Hawai'i. All of these
- achievements further contribute to the reduction of the movement of pests into Hawai'i.

16 A12.3.10 Fruit Fly Detection Program

- 17 PPQ maintains a Fruit Fly Detection Program (FFDP) in Hawai'i that is designed to detect exotic fruit fly
- 18 species in high-risk areas and to provide a "first alert" trigger for swift emergency actions in cooperation
- 19 with HDOA. This program collaborates with groups like the HDOA, USDA's Agricultural Research Service,
- 20 and PPQ's Center for Plant Health Science and Technology (CPHST) to develop and implement new
- 21 control technologies for invasive fruit fly pests. Examples include developing traps and lures for
- 22 surveillance and detection, as well as methods for the mass rearing of sterile insects to be released in
- 23 combat against invasive fruit fly species. PPQ maintains the USDA Fruit Fly Facility in Waimanalo, Hawai'i
- 24 and collaborates with the California Department of Food and Agriculture Fruit Fly Facility, the University
- of Hawai'i, and CPHST to sterilize fruit fly pupae for programs that use the Sterile Insect Technique to
- rear larvae for USDA sterilized fruit fly release programs. Furthermore, since the analysis was conducted,
- 27 PPQ's FFDP has participated in the evaluation of Oahu to determine which areas are at the highest risk
- for possible introduction of new fruit fly species. The FFDP focuses on these areas with year-round fruit
- 29 fly trap monitoring. With its expertise, the Hawai'i FFDP also assists with other pest detection/trapping
- 30 programs as needed including the Nettle Caterpillar (*Darna pallivitta* Moore) Survey, European Pepper
- 31 Moth (*Duponchelia fovealis*) Survey, Coconut Pest Survey (Coconut Rhinoceros beetle *Oryctes*
- 32 *rhinoceros*), and Red Palm Weevil (*Rhynchophorus ferrugineus*) Survey.

33 A12.3.11 Key Partnerships

- 34 PPQ works to identify high-risk commodities and associated pathways, adapt targeting and compliance
- 35 methodologies, utilize risk analysis in determining inspectional processes, and provide cross-training at
- the port level. This work is carried out in partnership with a number of organizations in APHIS and
- 37 federal and state agencies discussed below. PPQ takes a lead role in the Hawai'i Risk Assessment
- 38 Committee meetings, where federal and state regulatory agencies meet to discuss new and emerging

- 1 risks and collaborate to develop mitigations. In this venue, PPQ partners with Veterinary Services,
- 2 Wildlife Services (WS), DHS CBP, FDA, USFWS, and HDOA to identify high-risk commodities and
- 3 associated pathways, adapt targeting and compliance methodologies, utilize risk analysis in determining
- 4 inspectional processes, and in providing cross-training at the port level. For example; PPQ developed
- 5 and delivered pest detection and pest identification training to CBP Agricultural Specialists working in
- 6 foreign passenger baggage, air cargo, maritime, and the mail branch. Included in the training were
- 7 modules addressing pests of concern that are seen at ports of entry, most common pests of concern
- 8 intercepted at the Port of Honolulu, insect and federal noxious weed identification, and disease
- 9 symptom recognition. By offering continual training opportunities, PPQ is strengthening working
- 10 relationships with CBP and improving the ability to effectively exclude exotic pests.
- PPQ is a steering committee member in the Coordinating Group on Alien Pest Species (CGAPS), where management-level staff from every major agency and organization in Hawai'i, including federal, state,
- 13 county, and private entities influence policy and funding decisions, improve communications, increase
- 14 collaboration, and promote public awareness as it relates to guarantine and in invasive species work.
- 14 Conaboration, and promote public awareness as it relates to quarantine and in invasive species work.
- 15 CGAPS provides policymakers with information for decision making, and works closely with legislators to
- write and introduce new legislation to address safeguarding, quarantine, eradication, and preventative
 actions and abilities. CGAPS successfully secured a new funding mechanism from the legislature in 2007
- and 2008 to pay for cargo inspection and associated infrastructure. It plays a key role in facilitating
- 19 communication and cooperation among federal and state agencies, and developed the Silent Invasion
- 20 public education campaign, which includes television, print media, and direct community outreach by
- staff. CGAPS has reduced the risk of the brown treesnake (BTS) (*Boiga irregularis* [Merrem]) becoming
- established in Hawai'i by training state-wide rapid-response search teams and supporting interdiction
- 23 measures. As a proactive measure, CGAPS has developed a rapid-response plan to eradicate incursions
- by the RIFA. CGAPS also worked to create the Hawai'i Invasive Species Council (HISC) for the special
- 25 purpose of engaging cabinet-level leadership to provide policy direction, coordination, and planning
- among state departments, federal agencies, and international and local initiatives. The HISC approves an
- 27 annual budget to support invasive species prevention, control, research and technology, and public
- 28 outreach projects across the state. Funded projects include the county-based Invasive Species
- 29 Committees, Aquatic Invasive Species team and hull fouling/ballast water coordinator, the Weed Risk
- Assessment program, and the Hawai'i Ant Lab. For FY 13, HISC funded a project in conjunction with the
- 31 Hawai'i Biodiversity Information Network to create an interagency pest notification system and link
- 32 online reporting to the pest hotline.
- 33 PPQ is working with HDOA to address its concern for improved notification procedures of the possible
- 34 importation of federal non-actionable pests that may not have significant impacts to the nation's
- 35 agriculture industry, but may have significant impacts to Hawai'i's agriculture and natural resources.
- 36 These non-actionable pests are imported into Hawai'i, either accidentally or intentionally through the air
- 37 and maritime pathways.
- 38 Key partners in Hawai'i should be more connected with regional entities involved with IAS such as RISC,
- 39 SPREP, SPC, PIP and others.

1 A12.3.12 Pacific Safeguarding Initiative

- 2 Recognizing the uniqueness of Hawai'i and the pest pressures from the Pacific and Asia Regions, PPQ
- 3 established the Pacific Safeguarding Initiative (PSI), which is designed to reduce or eliminate risks before
- 4 they approach the shores of the United States. The PSI accomplishes this by building a coordinated
- 5 framework and partnership network with national plant protection organizations, regional plant
- 6 protection organizations, universities, non-government organizations (domestic and foreign), U.S.
- 7 Embassy staffs, and other organizations. Its goal is to strengthen regional and national pest exclusion
- 8 activities within the Asia and Pacific Region, enhance pest detection activities within the region,
- 9 strengthen pest mitigation and suppression activities, and enhance communication and reporting of
- 10 pest detection and mitigation activities within the region. Further, PSI works to build the capacity of
- 11 national and regional plant protection organizations as well as key stakeholders to effectively manage
- 12 current and future pest risks, and to negotiate with other U.S. agencies to elevate invasive species issues
- 13 within their departments.

14 In the past year the PSI has:

15	•	Co-drafted a resolution for the Micronesian Chief Executives in which the Chief Executives of
16		Guam, the CNMI, Palau, the Federated States of Micronesia and the Republic of the
17		Marshall Islands resolve that they shall, among other things, integrate invasive species
18		concerns into national and regional efforts and provide dedicated staff to work on
19		Micronesia Regional Invasive Species Council initiatives to reduce the movement of pests
20		into and out of their respective countries and the region. This resolution was signed by all
21		Presidents and Governors in the region.

- Led discussions and actions with HDOA, the National Invasive Species Council (NISC), The
 Nature Conservancy, and the Coordinated Group on Invasive Species to develop a more
 efficient method of evaluating plant pests that are not known to occur in Hawai'i for
 potential federal action and to harmonize actionable pest lists.
- Worked with airlines to reduce risk in international passenger flights in the region.
- Met with members of the Pacific Plant Protection Organization (PPPO) to help draft the
 PPPO 2012-2018 Strategic Framework (adopted), and to develop a 3-year implementation
 plan (adopted).
- Assumed the USDA lead role in the Micronesia Biosecurity Plan.
- 31 All these activities and programs are accomplished to reduce risk to Hawai'i while maintaining
- 32 transparency. Not only do these activities result in increased safe trade, they also result in the
- protection of American agriculture and natural resources in Hawai'i, the Pacific, and the U.S. mainland
- 34 from threats posed by foreign invasive and agricultural pests.

A13 PATHWAY ANALYSIS OF INVASIVE SPECIES INTRODUCTION INTO THE STATE OF HAWAI'I

3 A13.1 INTRODUCTION

4 A13.1.1 Rationale for Pathway Analysis of Invasive Species Introduction into Hawai'i

5 Three characteristics contribute to the uniqueness of the Hawai'ian Archipelago: 1) the islands are 6 arranged linearly in chronological order; 2) there is a large number of endemic species, many of which 7 are numerically dominant and display traits distinct from related taxa; and 3) evolutionary phenomena 8 characteristic of island environments in general, such as adaptive shifts, loss of dispersal ability, and 9 arborescence, are developed to an extraordinary degree (Simon 1987). The features of island life isolation, specialization, limited mobility, and lack of defenses (e.g., toxins, thorns)—have rendered it 10 11 vulnerable to various kinds of disturbance. For example, unlike the organisms that have originated on 12 continents, most species endemic to Hawai'i and other oceanic islands have evolved in isolation from 13 certain evolutionary pressures, such as grazing and trampling by ungulate mammals; predation by 14 rodents, ants, amphibians, reptiles, and carnivorous mammals; virulent diseases; and frequent and 15 intense fires (Westbrooks 1998). Because of this, the biota of oceanic islands is thought to be 16 comparatively fragile—lacking defenses against introduced predators, parasites, pathogens, and grazers, 17 and adaptations to allow coexistence with introduced competitors (Simberloff 1995). Thus, like other 18 oceanic islands, Hawai'i is particularly vulnerable to biological invasions. For example, although Hawai'i 19 is one of the smallest states in the United States, comprising just 0.2% of its total land mass, more than 20 25% of the endangered species in the United States occur there (OTA 1993). Hawai'i is infamous as "the

- extinction capital of the United States," with 72% of the country's recorded extinctions (Gagné 1988;
- 22 OTA 1993).

A growing recognition of Hawai'i's unique status and the vulnerability of its agriculture and other

- economic sectors, as well as its natural environment, to biological invasion has prompted legislative
- action. On July 27, 2005, former Congressman Ed Case (2nd District, Hawai'i) introduced the Hawai'i
- 26 Invasive Species Prevention Act (H.R. 3468) to the U.S. House of Representatives. The purpose of this bill
- was "to recognize the unique ecosystems of the Hawai'ian Islands and the threat to these ecosystems
- 28 posed by non-native plants, animals, and plant and animal diseases, to require the Secretary of
- 29 Agriculture and the Secretary of the Interior to expand federal efforts to prevent the introduction in
- 30 Hawai'i of non-native plants, animals, and plant and animal disease, and for other purposes." The bill
- concluded that "the current Federal statutory and regulatory regime is not sufficient to minimize the
- 32 introduction of invasive species into Hawai'i and the environmental, economic, and social harm that
- 33 would result from the introduction of additional invasive species." Among other things, the bill proposed
- 34 "rules regarding the establishment of a system of post-arrival quarantine protocols for all persons,
- baggage, cargo, containers, packing materials, and other items traveling or being shipped to Hawai'i
- 36 from domestic and foreign locations" and the establishment of "an expedited process for the State of
- 37 Hawai'i and its political subdivisions to seek the approval of the Secretaries to impose general or specific
- 38 prohibitions or restrictions upon the introduction or movement of invasive species or diseases from
- 39 domestic or foreign locations to Hawai'i...."

1 In order to address the invasive species problem in Hawai'i, the origins of alien species, and the means

- 2 or "pathways" by which they are introduced into the state, must be examined. To date, no pathway
- 3 analysis has been conducted by the USDA to assess and quantify the risks posed by invasive species to
- 4 Hawai'i's agriculture and natural environment, and to provide a sound basis for science-based decision
- 5 making. The objectives of this study, requested by the Deputy Administrator of the USDA-APHIS-PPQ
- 6 branch, were several. The study sought to answer the following questions:
- 7 What are the major pathways by which invasive species are introduced into Hawai'i? 8 What is the present risk to Hawai'i of introduction and establishment of invasive species 9 from foreign countries and from the U.S. mainland and its overseas territories? 10 • What are the current sanitary and phytosanitary regulations, practices, and resources in 11 Hawai'i? The present report is divided into two broad sections. In the first section, providing background 12 13 information, invasive species already established in Hawai'i and their consequences are discussed 14 (Chapter B3). Next, an outline of state and federal programs for alien species interdiction in Hawai'i is 15 presented (Chapter B4). Chapters B5 through B9 in the second section present results of analyses of the
- risks of quarantine material and invasive pests entering the State of Hawai'i via the airline passenger,
- 17 cargo, "hitchhikers," wood packaging material, and military pathways, respectively. Lastly, a discussion
- 18 of some species with potential to invade Hawai'i, including potential consequences, is presented
- 19 (Chapter B10).

1 A14 INVASIVE SPECIES IN HAWAI'I AND THEIR CONSEQUENCES

- 2 As a tourist destination and center for commerce at the "crossroads of the Pacific," Hawai'i has always
- 3 been vulnerable to the introduction and establishment of exotic organisms. Based on current estimates,
- 4 the total number of plant species present in the Hawai'ian Islands exceeds 11,000, of which
- 5 approximately 8,000 to 10,000 (72 to 90%) have been introduced (Staples et al. 2000; Staples and Cowie
- 6 2001; Eldredge 2006). This amounts to an average of more than 40 new plant introductions per year
- 7 over the past two centuries (Loope 1998). Of the more than 2,100 introduced species that constitute the
- 8 more commonly cultivated plants in Hawai'i, at least 470, or 22%, are considered invasive or potentially
- 9 invasive (Staples et al. 2000). At least 79 of the exotics have been officially designated as noxious weeds
- 10 by the HDOA (Hawai'i Administrative Rules § 4-68).
- 11 An estimated 9,277 terrestrial arthropod species are known from Hawai'i, of which 3,432 (37%) are
- 12 nonindigenous (Eldredge 2006). The first alien insects undoubtedly were brought with the early
- 13 Hawai'ians, who introduced fleas and the head louse (*Pediculus humanus capitis* De Geer) to the islands;
- 14 later, European explorers and whalers introduced other noxious arthropod pests, such as mosquitoes
- 15 (probably *Culex quinquefasciatus* Say), first recorded in 1826 from Lahaina on the island of Maui
- 16 (Pemberton 1964). Immigrants comprise 6% (133 species) of the estimated total of 2,171 mollusc
- 17 species. In all, some 500 species of arthropods and molluscs in Hawai'i can be classified as pests
- 18 (Beardsley 1991). Of these, 98% have been introduced. In recent years, the rate of new pest arthropods
- and molluscs establishing in Hawai'i has averaged 3.5 species annually (Beardsley 1991). Over 1,100
- 20 plant parasitic and pathogenic species (nematodes, bacteria, fungi, and other microorganisms) are
- 21 known to occur in Hawai'i (Raabe et al. 1981). Most of these are non-indigenous.

22 A14.1 IMPACT ON THE ENVIRONMENT

- 23 At least one half of the wild species in Hawai'i today are non-indigenous (OTA 1993). No other area in
- 24 the United States has as great a proportion of established non-indigenous species (OTA 1993). They
- 25 have had a profoundly negative effect on natural environments in Hawai'i; natural areas that still
- 26 support indigenous species in relatively intact habitats make up only about 25% of Hawai'i (OTA 1993).
- 27 For all natural areas, the control and management of invasive species consumes the vast bulk of
- 28 resource management budgets (OTA 1993).
- 29 Introduced arthropods have been implicated in the decline or extinction of rare native plant and animal
- 30 species through direct feeding, predation, or parasitization; disruption of pollination; transmission of
- pathogens; and competition (e.g., Warner 1968; Howarth 1985; van Riper et al. 1986; Gambino et al.
- 1987; Gambino 1992; Howarth et al. 2001; Oboyski et al. 2004; Johnson and Denslow 2005). Some of
- the greatest harm visited upon native species and ecosystems, directly or indirectly, has resulted from
- invasion by ants (Krushelnycky et al. 2005), no species of which occurred in Hawai'i before the arrival of
- humans (Wilson 1996). Similarly, the introduction of alien snails has led to drastic declines or extinctions
- 36 in endemic snail species (Hadfield and Mountain 1980; Cowie 1998).
- 37 Invasive plants, many of which were intentionally introduced, are systematically altering the basic
- 38 properties of some of Hawai'i's ecosystems, such as light availability, soil water-holding capacity,

- 1 nutrient uptake, and other microclimatic variables (Vitousek 1992; Cordell et al. 2002). Non-native
- 2 grasses have played a major role in altering the natural fire regime in Hawai'i (Staples 2001; Benton
- 3 2006). Smith (1985) discussed the characteristics of 86 alien plant species that have become significant
- 4 pests of native ecosystems in Hawai'i, many displacing populations of less competitive native plants.
- 5 Additional plant species with the potential to become invasive continue to be introduced into the state
- 6 (e.g., Staples et al. 2006), a major route being the trade in horticultural plants (Staples and Cowie 2001).
- 7 Plant invasions in Hawai'i often have been facilitated by the grazing and other disturbances to native
- 8 habitat caused by introduced ungulate mammals (Stone 1985). Although single-species invasions in
- 9 Hawai'i, such as those involving plants, in themselves may be devastating to native biota or ecosystems
- 10 (e.g., Vitousek et al. 1987; Hughes and Denslow 2005), invasive species (e.g., alien grasses and vines,
- 11 mammals, predatory and parasitic Hymenoptera) also may act in concert to threaten native species,
- 12 such as birds, drastically restricting their foraging ranges (e.g., Banko et al. 2002).
- 13 The precarious state of the endemic Hawai'ian biota has been summarized thusly (OTA 1993): "By many
- 14 measures, the Hawai'ian Islands represent the worst-case example of the Nation's [nonindigenous
- 15 species] problem. No other area in the United States receives as many new species annually, nor has as
- 16 great a proportion of [nonindigenous species] established in the wild. At the same time, Hawai'i, the
- 17 Nation's so-called extinction capital, has the greatest concentration of threatened and endangered
- 18 species in the United States and the greatest number of extinct species as well. While habitat
- 19 destruction has been and continues to be a main factor in the demise of the indigenous biota,
- 20 [nonindigenous species] have been identified as an important, if not the most important, current
- 21 threat."

22 A14.1.1 Impact on Agriculture

- All of the crops cultivated and livestock raised in Hawai'i are introduced species, and virtually all of the
- agricultural pests in Hawai'i have been introduced as well (OTA 1993). Invasive pests impact agriculture
- directly by destroying crops and increasing costs of production, and by limiting markets in mainland and
- 26 foreign areas that have imposed quarantines on produce from Hawai'i because of the threat of new
- 27 pests (OTA 1993). For example, because of a federal quarantine, fruit fly host products can only be sold
- 28 in the rest of the United States if they have undergone some type of quarantine treatment (e.g.,
- 29 fumigation, irradiation). Quarantine treatments are generally required even for commodities, to which
- 30 the damage caused by pests of concern is insignificant or rare. Quarantine treatments add significant
- costs to these commodities, which reduce their competitiveness in the global marketplace (McGregor
- 32 2004).
- Although the full economic impact of invasive species on Hawai'i's agriculture is unknown, the presence
- of non-indigenous quarantine pests in Hawai'i was estimated to result in a \$300-million annual loss of
- agricultural export revenue from the closure of U.S. mainland and foreign markets alone (USDA 2006b).
- Additionally, invasive pests have had a profound impact on shaping Hawai'i's agriculture as a whole. For
- example, McGregor (2004) noted that, although the agronomic conditions are favorable in Hawai'i for a

- 1 variety of fruit crops, these crops are never seriously considered for commercial development in Hawai'i
- 2 because of the imposing nature of fruit fly damage, quarantine restrictions, and costly post-harvest
- 3 treatments. In particular, the loss of export markets, resulting from quarantine restrictions in the U.S.
- 4 mainland and some foreign countries, is often cited as the main barrier to the expansion of Hawai'i's
- 5 diversified agriculture (OTA 1993).

6 A14.1.2 Case Studies

- 7 A14.1.2.1 Plants
- 8

A14.1.2.1.1 Miconia calvescens DC (Melastomataceae) (miconia, velvet tree)

- 9 Origin: Tropical America: Mexico, Central and South America
- 10 **Mode of introduction**: Introduced intentionally as an ornamental plant in the 1950s or 1960s.

11 Environmental impacts. Miconia has been spreading aggressively in both native and disturbed forests 12 since its introduction, threatening many of Hawai'i's remaining native plants (Staples and Cowie 2001; 13 Kaiser 2006). This invasive weed has the potential of completely dominating all of Hawai'i's native wet 14 forests, as it has in Tahiti, where dense, monotypic stands of the tree now cover 65% or more of the 15 main island after the introduction of just a single specimen in 1937 (Kaiser 2006). Miconia's ability to 16 out-compete native plants is well documented: it forms dense thickets that block sunlight and crowds 17 out other plants, and it produces an enormous number of seeds that are spread by birds and rats, and 18 remain viable in soil for many years (Staples 2001). Additionally, it promotes erosion because its shallow 19 root system does not hold soil on steep slopes, particularly in heavy rains (Reaser et al. 2007). 20 Economic impacts. Miconia is not an agricultural pest per se, and it is difficult to measure its economic

Economic impacts. Miconia is not an agricultural pest per se, and it is difficult to measure its economic

impact because damages are indirect, impacting ecosystem services and non-market goods, such as
 biodiversity (Kaiser et al. 2006; Kaiser 2006). Kaiser (2006) attempted to quantify such damages, and

estimated that if miconia were to become established throughout its potential range in Hawai'i, total

- 24 damages could reach an average of \$377.4 million per year.
- 25 Miconia was targeted for eradication in the Hawai'ian Islands in 1991, and there is an active campaign to
- remove it from all islands where it occurs and to prevent its spread. While the budget for the program
- 27 on all islands is unknown, Kaiser et al. (2006) reported that the Oahu Invasive Species Committee
- allocated \$321,000 to miconia control in 2005 and that Maui expends approximately \$1 million per year
- 29 on miconia-related activities. Tavares (1998) reported that, between 1995 and 1997, approximately
- 30 \$500,000 was spent on miconia control and research programs on the Big Island of Hawai'i. Currently
- 31 Miconia is not considered eradicable from Hawai'i Island and not likely eradicable from Maui. If a
- 32 successful biocontrol could be developed then eradication might become a more feasible option.

33 A14.1.2.1.2 Psidium cattleianum Sabine (Myrtaceae) (strawberry guava)

- 34 Origin: Brazil
- 35 **Mode of introduction**: Originally introduced for cultivation in the 1800s.

- 1 Environmental impacts. Strawberry guava was introduced intentionally as a fruit tree, but since has
- 2 become one of the islands' worst pests (Smith 1998; Staples 2001), especially in native rain forests
- 3 where it infests thousands of hectares (Johnson and Denslow 2005). Its dense thickets suppress native
- 4 species, and the plant is adapted to disturbance (Jacobi and Warshauer 1992). Strawberry guava may
- 5 build up an enormous seed bank in the soil, and seeds tend to germinate at higher rates in areas subject
- 6 to disturbance, such as that caused by feral pigs. In areas where strawberry guava is established, the
- 7 ground may be carpeted with highly shade-tolerant seedlings, which release compounds into the soil
- 8 that prevent other species from germinating (Staples 2001; Johnson and Denslow 2005), an adaptation
- 9 termed allelopathy. Additionally, strawberry guava plants produce an enormous number of fruit, which
- 10 are eaten by birds and other animals, and which, in turn, spread the seeds (Staples 2001).
- 11 The displacement of native trees is also facilitated by the interaction of strawberry guava with two
- 12 invasive species of ginger: *Hedychium gardnerianum* Shepard ex Ker-Gawl. (kahili ginger) and *Hedychium*
- 13 *coronarium* Koenig (white ginger). These species tend to cover and strangle the seedlings of both native
- 14 trees and strawberry guava, but guavas are more tolerant of the cover, and are better able to survive
- 15 than are native trees (Cox 1999).
- 16 **Economic impacts**. As with miconia, it is difficult to measure the economic impacts of strawberry guava.
- 17 In addition to the damages caused to ecosystem services and biodiversity, the numerous fruit produced
- 18 by a single plant provide a major food resource to fruit fly pests of Hawai'ian agriculture, which
- 19 increases the difficulty and cost of controlling these species (Johnson and Denslow 2005). Unfortunately,
- 20 strawberry guava, and its congener, *Psidium guajava*, the common guava, are still planted as
- 21 ornamentals and fruit trees (Staples and Cowie 2001).

22 A14.1.2.1.3 Pennisetum setaceum (Forssk.) Chiov (Poaceae) (fountain grass)

- 23 **Origin**: Northern Africa
- 24 **Mode of introduction**: Introduced as an ornamental grass around 1914.
- 25 Environmental impacts. Fountain grass is one of several non-native grasses that have played a major
- role in altering the natural fire regime in Hawai'i. Lightening is uncommon on oceanic islands; therefore,
- in contrast to many other terrestrial environments, fire has not played much of an evolutionary role in
- 28 the native ecosystems of Hawai'i (Westbrooks 1998). Thus, few Hawai'ian endemic plant species possess
- adaptations to fire. Humans are the cause of most fires in Hawai'i, and these fires are fueled primarily by
- 30 non-native grasses (Brooks et al. 2004).
- Like other invasive grasses in Hawai'i, fountain grass is a highly aggressive, fire-adapted colonizer of
- 32 pastures and grasslands that readily out-competes and replaces native plants and rapidly re-establishes
- after burning. In the summer, when the grass dries out, it becomes a fire hazard. The grass burns quickly
- 34 with intense heat, resulting in severe damage to native forest species, which are not adapted to such
- extreme fire regimes (Staples 2001; Benton 2006). Fountain grass out-competes other grasses by
- 36 regenerating quickly after burning; native grasses and many forage grasses do not have this capacity
- 37 (Staples 2001).

- 1 In addition to increasing the frequency and intensity of fires, there is some evidence that fountain grass
- 2 also alters basic ecosystem properties, such as light availability, soil water holding capacity, nutrient
- 3 uptake, and other microclimatic variables (Cordell et al. 2002). Fountain grass is also an aggressive
- 4 invader of bare lava flows, where it reportedly interferes with normal plant succession (Tunison 1992;
- 5 Staples and Cowie 2001). Its seeds are dispersed by wind, water, humans, vehicles, and birds (Tunison
- 6 1992), but because of an active control program to prevent it from spreading to other islands, so far,
- 7 extensive damage has been limited to the Big Island (HDLNR 2007).

8 Economic impacts. Control of fountain grass is difficult and expensive, often costing more than \$12,000
9 per hectare (Cordell et al, 2002).

10 A14.1.2.2 Arthropods

- 11 It has been estimated that since European contact with the Hawai'ian Islands in the 18th century,
- 12 approximately 15 to 20 new species of insect immigrate to Hawai'i each year (Beardsley 1962; 1979).

13 A14.1.2.2.1 Bactrocera dorsalis (Hendel) (Diptera: Tephritidae) (oriental fruit fly)

- 14 Origin: Southern Asia
- 15 Mode of introduction: Military air transport from Saipan (Jang and Harris 2005).
- 16 **Environmental impacts**. The oriental fruit fly is widespread in native forests, and feeds on both native
- 17 and introduced fruits. Efforts to control fruit fly populations, particularly with organophosphate
- 18 pesticides, may severely impact native species.
- 19 Economic impacts. The oriental fruit fly was introduced into Hawai'i around 1945, and quickly displaced
- 20 the Mediterranean fruit fly, *Ceratitis capitata* (Wiedemann) (introduced around 1910 [Clausen et al.
- 21 1965]), throughout most of its range (Vargas et al. 2001; Jang and Harris 2005). Along with the melon fly,
- 22 B. cucurbitae (Coquillett), the oriental fruit fly is the most damaging of Hawai'i's exotic fruit flies. It has a
- wide host range, and is a major pest of almost every variety of fruit grown commercially in Hawai'i
- 24 (Harris 1989). Guava, mango, papaya, carambola, passion fruit, citrus, tomato and breadfruit are
- 25 particularly susceptible, and, left uncontrolled, oriental fruit flies can damage up to 100% of fruit in a
- 26 production area (CABI 2006).
- 27 In Hawai'i, producers suffer significant direct and indirect economic losses from fruit fly damage
- 28 (Hendrichs 1996). Even with control, annual losses in fruit crops resulting from infestations by the
- oriental fruit fly may exceed 13% (Culliney 2002), undoubtedly an underestimate. Globally, *B. dorsalis*
- 30 causes millions of dollars worth of damage each year (SPC 2002b). Additionally, fruit flies can have a
- 31 significant impact on crop values, even when they do not actually infest the fruit. Fruit quality can be
- 32 reduced due to fruit fly oviposition punctures ("stings"), which affect the appearance of fruit, even in
- fruits unfavorable for larval survival (Harri 1989). Moreover, many fruits, including papayas and
- tomatoes, are harvested before they are ripe, in part to avoid fruit fly stings and infestations. Harvesting
- 35 these fruits early affects their taste. Papayas, for example, increase in sugars and sweetness as they
- 36 mature on the tree. McGregor (2004) estimated that growers could expect about \$.11 more per

- 1 kilogram (kg) for tree-ripened papaya than papaya picked green, which would translate into
- 2 approximately \$750,000 per year for the industry.
- 3 Strict quarantine regulations are necessary to prevent the movement of fruit flies from the Hawai'ian
- 4 Islands to fruit fly-free areas, and fruit producers have had to invest in expensive post-harvest
- 5 treatments and facilities to disinfest fruit cargoes before or during shipment (Hendrichs 1996; Howarth
- 6 et al. 2001). Costs of post-harvest treatments can be significant. Additionally, millions of dollars continue
- 7 to be spent on fruit fly-related research, including research on various control techniques (e.g., area-
- 8 wide pest management, sterile insect technology) and alternative post-harvest treatments.
- 9 In addition to these direct costs, there are immeasurable indirect costs associated with lost markets and
- 10 industries. McGregor (2004) speculated that these costs are likely to be much greater than the direct
- 11 costs mentioned above. A study conducted by the Nature Conservancy of Hawai'i (Miller and Holt 1992)
- 12 postulated, based on industry estimates, that oriental and melon flies cost Hawai'i \$300 million per year
- in lost markets. While there are few data available to confirm this estimate, it is clear that the presence
- of exotic fruit flies is a significant deterrent to the research and development of crop industries that are
- 15 significant hosts of fruit flies. For example, in Hawai'i, practically all guavas are processed—none is sold
- 16 for fresh consumption—due to high oriental fruit fly infestations (McGregor 2004).

17 A14.1.2.2.2 Aleurodicus dispersus Russell (Hemiptera: Aleyrodidae) (spiraling whitefly)

18 **Origin**: Central America and the Caribbean

Mode of introduction: Accidentally introduced about 1978, probably on flowers or produce (Howarth etal. 2001).

21 Environmental impacts. The spiraling whitefly has a broad host range. It is generally found in coastal

areas (Howarth et al. 2001), but environmental impacts due to the introduction of this pest seem to

- 23 have been minimal.
- 24 Economic impacts. The spiraling whitefly has been recorded on more than 100 species of plant,
- 25 belonging to 38 genera and 27 families, and commonly attacks many vegetable, ornamental, fruit, and

shade tree crops in Hawai'i (Kessing and Mau 1993; CABI 2006), including annona, avocado, banana,

- 27 bird-of-paradise, breadfruit, citrus, coconut, eggplant, guava, kamani, Indian banyan, macadamia,
- 28 mango, palm, paperbark, papaya, pepper, poinsettia, rose, sea grape, and tropical almond (Kessing and
- 29 Mau 1993).
- 30 Following its introduction into Hawai'i, *A. dispersus* became a major economic pest, and the HDOA and
- 31 its cooperators conducted extensive searches for biological control agents that could be introduced to
- 32 reduce its populations. Several natural enemies were introduced into Hawai'i from the Caribbean in the
- early 1980s. The biological control program seems to have been successful, and at least one agent was
- documented to reduce populations by as much as 79% at lower elevations and 99% at higher elevations.
- At present, the spiraling whitefly is generally considered only a minor pest (Kessing and Mau 1993).
- 36 Infestations can have serious economic impacts in at least three ways:

Appendix A: APHIS Terrestrial Risk Assessments

- Direct damage to the plant caused by feeding: A. dispersus larvae (and to a lesser degree, 1 2 adults) cause damage by sucking sap from leaves. Direct feeding can cause premature leaf 3 drop, which may reduce plant vigor and yields, but rarely kills plants outright (CABI 2006). • Indirect damage to the plant caused by excreted honeydew: Damage is caused when sooty 4 5 molds develop on honeydew excreted by the insects. Sooty molds covering leaves can 6 hinder photosynthesis and reduce yields (CABI 2006). 7 Cosmetic damage to the fruit: Damage is caused by both sooty molds and the white flocculent wax secreted by immature stages. Although cosmetic damage does not affect the 8 9 plant itself, it can significantly reduce the market-value of crops (CABI 2006).
- 10 Aleurodicus dispersus is a quarantine pest for other countries, and is listed as a reportable/actionable 11 pest for the contiguous United States (despite its presence in Florida) (USDA 2007a). Crop exports are sometimes rejected at a mainland port due to the presence of this pest (Staples and Cowie 2001),
- 12
- 13 meaning lost income for Hawai'i growers.

A14.1.2.2.3 Coptotermes formosanus Shiraki (Isoptera: Rhinotermitidae) (Formosan 14 15 subterranean termite)

- 16 Origin: Taiwan or South China
- 17 **Mode of introduction**: Accidentally introduced via shipping (Staples and Cowie 2001).
- Environmental impacts. There are seven species of termite in Hawai'i, all of them introduced (Woodrow 18
- 19 et al. 1999). Although, in general, C. formosanus is an urban pest, it has also been found attacking living
- 20 plants (especially trees), resulting in damage to all parts of the plant, but in particular the heartwood,
- 21 roots and branches (Lai et al. 1983). In New Orleans, an estimated 30 to 50% of the historic live oak
- 22 trees are infested with C. formosanus (Anonymous 2007). Similar estimates for Hawai'i were not
- available, but Lai et al. (1983) reported several instances in Hawai'i in which apparently healthy trees 23
- 24 were hollowed out by termites, causing them to fall.
- Additionally, increased use of pesticides to control termite populations has led to negative effects on the 25 26 environment, including contamination of water supplies caused by runoff (Anonymous 2007).
- 27 Economic impacts. Coptotermes formosanus commonly attacks structural timbers, books, and other
- 28 finished wood or paper products. The termite is considered the single most costly economic pest in
- 29 Hawai'i, causing over \$150 million worth of damage each year to buildings, furnishings, and trees
- (Woodrow et al. 1999; Staples and Cowie 2001). Moreover, this species is not believed to have reached 30
- 31 its full distribution in Hawai'i, and it is believed that costs will probably increase in the future as 1) the
- 32 termite moves into areas in Hawai'i where it does not yet occur; 2) the colony density increases in areas
- 33 where the termite does occur; 3) the values of existing buildings increase; and 4) additional buildings are
- 34 constructed, putting more buildings at risk (Yates 1992).

- 1 One of the reasons for the high costs associated with this insect stems from the fact that *C. formosanus*
- 2 is an aggressive pest that leaves little evidence of attack until considerable damage has been done.
- 3 According to Yates (1992), "often the first indication of an infestation is a sagging floor or door, leaking
- 4 roof, warping of walls, hollow sounding beams, short circuits, telecommunication blackouts, etc."
- 5 Colonies of *C. formosanus* are large: in Hawai'i, an average colony contains over 2 million individuals,
- 6 and some may have as many as 10 million individuals. Because of their numbers, a great deal of damage
- 7 can occur in a short amount of time. In some cases, unprotected homes built over strong existing
- 8 colonies have been almost completely destroyed in 2 years (Yates 1992).

9 A14.1.2.2.4 Ants (Hymenoptera: Formicidae)

- 10 There are 43 species of ant in Hawai'i, all of them introduced. In terms of environmental impact, they
- 11 are arguably the most harmful invasive insect species in Hawai'i. After being introduced into a new area,
- 12 many species of ant are able to establish colonies quickly in a variety of habitats. They prey on other
- 13 invertebrates or feed on the seeds of plants, and often out-compete native species for food and space.
- 14 In Hawai'i, they have been directly associated with the destruction of many native insect species
- 15 (Staples and Cowie 2001).

16

A14.1.2.2.5 Pheidole megacephala (Fabricius) (bigheaded ant)

- 17 **Origin**: Tropical Africa
- 18 Mode of introduction: Accidentally
- 19 **Environmental impacts**. This ant is widely considered a serious threat to biodiversity and one of the
- 20 "world's worst invaders" (Hoffman 2006). In the environment, it is a major predator implicated in the
- extermination of many lowland insects (Staples and Cowie 2001). Evidence also exists of reductions in
- vertebrate populations in areas where this ant is extremely abundant. Additionally, it is known to
- 23 facilitate the invasion of introduced plant species (Hoffman 2006).
- 24 **Economic impacts**. The bigheaded ant is often a household pest, with large, inter-connected colonies
- that are difficult and expensive to control (Staples and Cowie 2001). It is also known to chew on
- 26 irrigation lines, telephone cabling, and electrical wires (Hoffman 2006).
- 27 In agriculture and horticulture, bigheaded ants can be serious pests, either directly, by collecting and
- harvesting seeds, or indirectly, by protecting and tending phytophagous Homoptera, such as the pink
- 29 pineapple mealybug, resulting in population increases of these pests and consequent reductions in plant
- 30 productivity (Staples and Cowie 2001; Hoffman 2006).

31 A14.1.2.2.6 Linepithema humile (Mayr) (Argentine ant)

- 32 Origin: Brazil and Argentina
- 33 Mode of introduction: Accidentally

- 1 **Environmental impacts**. The Argentine ant was introduced into Hawai'i about 1940 (Staples and Cowie
- 2 2001). Although it is generally associated with disturbed habitats throughout its introduced range, it has
- also invaded native habitats that have experienced little human disturbance (Krushelnycky 2006).
- 4 Native arthropods are greatly threatened by Argentine ants. They compete aggressively with native
- 5 arthropods for limited food resources and nesting sites. For example, in South Africa, the Argentine ant
- 6 can collect up to 42% of available nectar before bees can forage (Krushelnycky 2006). In Hawai'i, the
- 7 Argentine ant is believed to be responsible for declines in populations of many native arthropods,
- 8 including moths and bees, which are essential pollinators of native plants (Cole et al. 1992; Staples and
- 9 Cowie 2001; Krushelnycky 2006). In addition to out-competing native arthropods, Argentine ants
- 10 actively prey on a number of native arthropod species, and have even been reported attacking the eggs
- of the native Hawai'ian goose, or nene, *Branta sandvicensis* (Vigors) (Cole et al. 1992; Krushelnycky
- 12 2006). The pest has not yet reached its full potential distribution in the islands (Staples and Cowie 2001).
- Economic impacts. Argentine ants do not appear to be important agricultural pests. However, they may have an indirect, negative impact on agriculture and horticulture because they attack the predators and parasitoids of scale insects, causing the scales to multiply and become more serious pests of crops and horticultural plants (Staples and Courie 2001)
- 16 horticultural plants (Staples and Cowie 2001).

17 A14.1.2.2.7 Varroa destructor Anderson & Trueman (Parasitiformes: Varroidae) (varroa mite)

- 18 Origin: Far East
- 19 **Mode of introduction**: Unknown; smuggling, honey bee swarms aboard ships, and shipments of bees
- 20 transiting Hawai'i are possible sources
- 21 **Environmental impacts**. The varroa mite is recognized as the most serious pest of the western honey
- bee, *Apis mellifera* L., worldwide (Anderson and Trueman 2000; Sammataro et al. 2000). Australia and
- Hawai'i were among the last few areas known to be free of infestation (Culliney 2003). However, in April
- 24 2007, varroa mites were detected in three abandoned hives on Oahu (Hao 2007).
- 25 In parasitizing the immature stages of the honey bee, *V. destructor* often kills its host outright (De Jong
- et al. 1982). If the host survives, the resulting adult bee usually is deformed in some way and incapable
- of contributing to colony welfare. Colony population size dwindles over time, and, left untreated, a
- heavy infestation can kill a colony within 3 to 4 years. The mite is known to be a vector for at least four
- 29 honey bee viruses: sacbrood, acute paralysis, black queen cell, and deformed wing (the latter three not
- 30 known to occur in Hawai'i), some of which may cause severe mortality in colonies (Bailey and Ball 1991).
- To combat the parasite, beekeepers must resort to the use of expensive pesticides, although there now
- 32 are clear indications that the mite is developing resistance to these (Sanford 1998). Wild bee colonies
- have no defense; they have been reported to be dying out in the continental United States, where V.
- 34 *destructor* is well-established (Kraus and Page 1995).
- 35 Varroa disperses locally through phoresy, attaching itself to worker and drone honey bees, as well as to
- 36 a variety of other flower-frequenting insects, including other species of bee, flies, and beetles; flowers

- 1 may thusly be used by the mite as way stations to transfer to new insect vehicles (Kevan et al. 1990).
- 2 Spread of the mite over wide areas within countries results from migratory beekeeping (De Jong 1990).
- 3 The post-World War II increase in international travel and commerce has facilitated the spread of *V*.
- 4 *destructor* globally (Sammataro et al. 2000). First recorded on *A. mellifera* in Asia around 1960 (De Jong
- 5 1990), at present, the species is almost cosmopolitan in distribution (Anderson and Trueman 2000). That
- 6 this pernicious parasite has dispersed so widely and quickly attests to the ease with which it surmounts
- 7 geographic barriers and thwarts international quarantines.
- 8 Economic impacts. As agriculture in Hawai'i depends heavily on the pollination services provided by the
- 9 large feral honey bee population, it could be severely impacted should *V. destructor* become
- 10 established. For example, since its first detection in 2000, the total economic impact of *V. destructor* on
- agriculture in New Zealand has been estimated at \$251 to \$566 million (Canyon et al. 2002).
- 12 The Hawai'i legislature recently passed legislation appropriating \$650,000 to be spent on training and
- 13 pesticides, and to reimburse beekeepers for mite control costs among other measures (Hao 2007).
- 14 A14.1.2.3 Molluscs

15

A14. 1.2.3.1 Achatina fulica Bowdich (Achatinidae) (giant African snail)

16 **Origin**: East Africa, but introduced from Japan

Mode of introduction: Intentionally introduced on more than one occasion as a human food item and asa pet species (Staples and Cowie 2001).

- 19 Environmental impacts. The giant African snail was first introduced into Hawai'i in the 1930s. Since that
- time, it has become widespread (CABI 2006). Although *A. fulica* is primarily found in disturbed low- to

21 mid-elevation sites in Hawai'i, it has also been observed as an invader of primary or secondary forests

22 (Raut and Barker 2002). Large numbers in native ecosystems pose a threat to native plants, and it may

compete with native snails for food and space (Staples and Cowie 2001).

- 24 Economic impacts. The giant African snail is a generalist feeder and is a major crop and garden pest,
- requiring frequent use of snail bait for control. As Raut and Barker (2002) noted, there are three main
- 26 costs associated with this pest in tropical agriculture. First, there is a loss of productivity caused by direct
- 27 feeding on crop plants or on other plants that provide shade or soil enrichment. The snails may also
- transmit plant pathogens. Secondly, there are costs associated with management of this pest both in
- 29 terms of labor and in materials. Finally, there are opportunity costs associated with changes in
- 30 agricultural practices, such as planting only crop species resistant to *A. fulica* (Raut and Barker 2002).
- 31 The extent to which Hawai'i has incurred such costs is unknown.
- 32 Additionally, the snail is an intermediate host of the parasitic nematode, *Angiostrongylus cantonensis*
- 33 (Chen), or rat lungworm, which causes the disease eosinophilic meningoencephalitis in humans (Staples
- 34 and Cowie 2001).

A14.1.2.3.2 Euglandina rosea Ferussac (Spiraxidae) (rosy wolf snail)

2 Origin: Latin America, southeastern United States

1

3 **Mode of introduction**: Intentionally introduced to control African snails.

Environmental impacts. This snail was introduced into Hawai'i in 1955 as a potential biological control
agent against the giant African snail (Cox 1999; Staples and Cowie 2001). It is found in damp places in
both disturbed areas and native forests. Instead of controlling African snails, the rosy wolf snail has
devastated native snails, eliminating up to half of the 800 snail species endemic to Hawai'i, and is the
most serious predator of *Achatinella* spp. (Cox 1999), listed as endangered in Title 50, Part 17, Section

9 11 of the United States Code of Federal Regulations (50 CFR § 17.11).

10 A141.2.3.3 Pomacea canaliculata (Lamarck) (Ampullariidae) (channeled or golden apple snail)

Origin: South America, but probably introduced to Hawai'i from Southeast Asia (Staples and Cowie2001)

Mode of introduction: Intentionally as a potential human food item for home consumption and as an
 exotic escargot for the restaurant trade (Staples and Cowie 2001).

- 15 **Environmental impacts**. The channeled apple snail was introduced into Hawai'i about 1989. Since that
- 16 time, it has become increasingly widespread in taro growing areas, ponds, streams, and wetlands
- 17 (Staples and Cowie 2001). It has reached most wet areas on the islands of Kauai, Oahu, Maui, Lanai, and
- Hawai'i (Levin 2006). According to Levin, almost 4,400 hectares of wetlands, ponds, streams, taro-
- 19 growing systems, and other habitats are at risk or have already been invaded by this pest. There is little
- 20 information available on the impact of this snail on freshwater wetland ecosystems and watersheds.
- However, one recent study suggested that, in Thailand, high densities of *P. canaliculata* were associated
- 22 with the almost complete absence of aquatic plants, high nutrient concentrations, and subsequent
- 23 phytoplankton blooms (Carlsson et al. 2004; Levin 2006).
- 24 **Economic impacts**. *Pomacea canaliculata* is a general feeder that has been recorded on various aquatic
- weeds, ong choi, and watercress (Levin 2006). It is a major pest of rice throughout much of Japan and
- 26 Southeast Asia (Staples and Cowie 2001; Cowie 2002). In Hawai'i, it is a serious pest of taro, feeding on
- the stem, corms, and other plant parts (Staples and Cowie 2001), and accounts for yield losses ranging
- from 18 to 25% annually (Levin 2006). Mitigation of the impact of this pest has increased labor, time,
- and cash inputs by as much as 50% above traditional production costs (Levin 2006). Additionally, taro is
- 30 a crop of considerable cultural importance to Hawai'i (Ooka and Brennan 2000).

1 A14.1.2.4 Vertebrates

2 **A14**

A14.1.2.4.1 Eleutherodactylus coqui Thomas (coqui frog)

3 **Origin**: Caribbean

4 Mode of introduction: Believed to have entered Hawai'i on uninspected potted plant material from
 5 Puerto Rico about 1988 (HDOA 2007a).

6 Environmental impacts. Eleutherodactylus coqui is a small frog (less than 2.5 cm [about 1 inch] in 7 length) with a loud call (Staples and Cowie 2001). Aside from being a major nuisance pest, coqui frogs 8 pose a major threat to Hawai'i's native biota. For example, the population established in Hawai'i is 9 estimated to consume as many as 125,000 insects per hectare per night (CTAHR 2006; HDOA 2007a). 10 Additionally, the frogs compete with Hawai'i's native birds and other fauna that rely on insects for food 11 (Staples and Cowie 2001; CTAHR 2006). Thus, large frog populations could have adverse effects on these 12 species—many of them already threatened or endangered. The frogs also are known to increase soil 13 fertility by converting arthropod biomass into nutrients more readily available to plants, thus potentially altering plant species composition and providing conditions favorable to weed invasion (Beard and Pitt 14 15 2005).

- 16 Coqui frogs are quite adaptable to the varied ecological zones and topography in Hawai'i. Whereas, in
- 17 Puerto Rico, frog populations are kept in check by predators, such as owls, snakes, tarantulas, and
- 18 scorpions, in Hawai'i, the coqui frog has no natural enemies (CTAHR 2006; HDOA 2007a). Populations
- 19 have exploded in the last 15 years; there are now over 200 infestations on the Big Island alone, and
- 20 Maui has over 40 infestations. The Coqui has been found on Oahu in at least five locations (CTAHR
- 21 2006), but currently there are no established populations. Coqui have been declared eradicated from
- 22 Kauai as of mid-2012. was recently discovered on Kauai In some areas where Coqui have been able to
- establish, populations exceed 25,000 frogs per hectare (HDOA 2007a).

24 **Economic impacts**. There is little information on the actual economic consequences of the introduction

- of this species. However, there is some speculation that, as populations of the frog increase, tourism
- 26 may be negatively impacted due to the extremely loud noise levels produced by this frog: calls can be as
- 27 loud as 80 to 90 decibels, about the same as a lawn mower (Staples and Cowie 2001; HDOA 2007a).
- 28 Since this frog is active at night, many residents and visitors in coqui-infested areas have complained
- that they are unable to sleep due to the noise produced by the frogs (HDOA 2007a). Beyond potential
- 30 impacts on tourism, there is a possibility that Hawai'i's nursery industry could be negatively impacted by
- 31 the presence of this frog if exports are banned because of quarantine restrictions (Staples and Cowie
- 32 2001). An impact which has not been fully examined is the requirement of property owners to disclose
- 33 the existence of this species on their property.

1 A14.1.2.4.2 Sus scrofa Linnaeus (feral pig)

- 2 **Origin**: East Indies
- 3 **Mode of introduction**: Intentionally by the Polynesians for food.
- Environmental impacts. Feral pigs represent one of the major threats to forests and other natural areas
 (OTA 1993). In the process of rooting for food, they damage ground-level plant cover and greatly assist
- 6 in germination and spread of invasive plants, including strawberry guava. They also topple and eat
- 7 native tree ferns (Kishinami 2001).
- 8 **Economic impacts**. Pigs are considered the number one economic and environmental threat to
- 9 watersheds in Hawai'i, reducing the extent of plant cover, which impacts freshwater resources
- 10 (Kishinami 2001). Estimated damages from feral pigs range from \$1 million to almost \$24 million per
- 11 year (Kaiser et al. 1999). A further \$450,000 per year is spent to control pigs in national parks in Hawai'i
- 12 (Pimentel et al. 2000).

13 A14.1.2.5 Conclusions

- 14 Invasive species have caused hundreds of millions of dollars worth of damage in Hawai'i in terms of crop
- 15 losses, increased production costs, and lost markets. The sheer number of invasive species makes it
- 16 nearly impossible to evaluate the full impact of past biological invasions on the Hawai'ian economy.
- 17 From the few studies that have been conducted, it is clear that the impact must be considerable. For
- example, fruit flies alone have been estimated to result in a \$300-million annual loss of agricultural
- 19 export revenue from the closure of U.S. mainland and foreign markets (Miller and Holt 1992). Potential
- 20 damages to the Hawai'i economy associated with the invasive weed, *Miconia calvescens* DC., have been
- 21 projected to exceed \$377 million per year (Kaiser 2006). Exotic termites cause more than \$150 million in
- 22 damage annually to structures throughout the state (Howarth et al. 2001). Estimated damages from
- feral pigs range from \$1 million to almost \$24 million per year (Kaiser et al. 1999).
- 24 Perhaps more serious, invasive species have been responsible for endangering and causing the
- 25 extinction of native species—many of which are not found anywhere else in the world—and for the
- 26 destruction of native forests and other natural areas.
- A summary of the impacts associated with the selected non-indigenous species reviewed in this chapter
- is presented in Table B3-1. The introduction and establishment of other invasive pests, such as RIFA,
- 29 West Nile virus, and BTS, likely would have a similar or greater impact on Hawai'i's economy, and
- further endanger the archipelago's endemic biota as well (Choo 2004) (see also Chapter 10).
- 31

1	
2	

Table B3-1:Summary of Some of the Impacts Associated with Selected Non-indigenousSpecies in Hawai'i

Name	Origin	Mode of Introduction	Economic impact	Environmental impact
<i>Miconia calvescens</i> (miconia, velvet tree)	Tropical America	Intentionally, as an ornamental	Almost \$2 million was allocated for control programs in 2005	Forms dense thickets that block sunlight and crowd out other plants; promotes erosion
Psidium cattleianum (strawberry guava)	Brazil	Intentionally, for cultivation	Costly to control	Dense thickets suppress native species; adapted to disturbance
Pennisetum setaceum (fountain grass)	Northern Africa	Intentionally, as an ornamental	Costly to control	Changes the fire regime; out-competes native plants
<i>Bactrocera dorsalis</i> (oriental fruit fly)	Southern Asia	Accidentally on military transports	An estimated \$300 million per year in lost market access; significant crop losses; significant costs of control	Attacks native fruits; large quantities of insecticide are used to control this pest
Aleurodicus dispersus (spiraling whitefly)	Central America and the Caribbean	Accidentally, probably on cut flowers or fresh produce	Considered a major economic pest until biological control agents were introduced	Probably unimportant
Coptotermes formosanus (Formosan subterranean termite)	Taiwan or South China	Accidentally, probably via shipping material	An estimated \$150 million worth of damage every year to wooden structures and other products	May attack living trees; large quantities of insecticide are used to control this pest
Ants (Pheidole megacephala and Linepithema humile)	Africa (P. megacephala); Brazil and Argentina (L. humile)	Accidentally	Household pests that are costly and difficult to control; have indirect impacts on agriculture	Responsible for the extinction or endangerment of several species of endemic insects
<i>Varroa destructor</i> (varroa mite)	Far East	Unknown; smuggling, swarms aboard ships, and shipments of bees transiting Hawai'i are possible sources	New introduction; total economic impact in New Zealand was estimated at \$251 to \$566 million; potential threat to Hawai'i agriculture	Could devastate wild bee populations; plants that depend on pollination for reproduction may be negatively impacted

		Mode of		
Name	Origin	Introduction	Economic impact	Environmental impact
<i>Achatina fulica</i> (giant African snail)	Africa; probably introduced into Hawai'i from Japan	Intentionally, for food and as a pet species	Can be a major crop and horticultural pest	Competes with native snails for food and space
Euglandina rosea (rosy wolf snail)	Latin America	Intentionally, as a biological control agent for the giant African snail	Probably unimportant	Has devastated Hawai'i's native snails, eliminating up to half of the 800 species endemic to Hawai'i
Pomacea canaliculata (channeled or golden apple snail)	South America, but probably introduced into Hawai'i from Southeast Asia	Intentionally, for food	Has a major effect on taro production in Hawai'i; increases costs of production as much as 50%	May be devastating to communities of aquatic plants
Eleutherodactylus coqui (coqui frog)	Caribbean	Accidentally, probably on plants imported from Puerto Rico	Potential impact on nursery trade if quarantines are put in place; potential impact on tourism	Poses a threat to native Hawai'ian insect populations, including plant pollinators; may compete with native birds for food
<i>Sus scrofa</i> (feral pig)	East Indies	Intentionally, for food by Polynesians	Costly to control	Damaging to indigenous plants; in altering plant cover, indirectly may affect watersheds

1

1 A15 PROGRAMS FOR ALIEN SPECIES INTERDICTION IN HAWAI'I

A15.1 HAWAI'I DEPARTMENT OF AGRICULTURE, PLANT INDUSTRY DIVISION, PLANT QUARANTINE BRANCH

- 4 Among its many responsibilities, the HDOA is charged with preventing the introduction and
- 5 establishment of alien species in the state. Because of Hawai'i's geography and diverse climatic zones
- 6 (tropical to temperate), the state is vulnerable to the entry and establishment of more foreign pests
- 7 than are mainland states. HDOA collaborates with federal agencies to prevent introduction of regulated
- 8 invasive pests. Similarly, HDOA inspectors involve federal agencies if a detected organism is an
- 9 endangered species and subject to provisions of the CITES or other federal restrictions.
- 10 The Plant Quarantine Branch (PQ) of HDOA regulates the importation and movement within the state of
- all plants and exotic animals (vertebrate and invertebrate). Its primary goal is to prevent the
- 12 introduction of harmful insects, plant pathogens, illegal animals, and other pests into Hawai'i. HDOA PQ
- also provides clearance for exporting horticultural products from the state (e.g., rooted plants), and may
- 14 inspect cut flowers and foliage under cooperative agreement with the USDA.

15 A15.1.1 Overview of Regulatory Authority

- 16 Hawai'i Revised Statutes (HRS) §§ 141 and 150A define the regulatory authority of HDOA. HRS § 141
- 17 authorizes HDOA to quarantine, inspect, fumigate, disinfect, destroy, or exclude commodities infested
- 18 with pests or any article which is, in itself, a pest, which may be injurious to the agricultural industries
- and forest resources of the state. Further, HRS § 141 authorizes HDOA to enforce applicable regulations
- 20 governing the importation into Hawai'i of any agricultural commodities from anywhere outside of the
- 21 state, at any time or place within the state.
- 22 HRS § 150A authorizes HDOA to regulate plant, animal, and micro-organism importation into the state,
- 23 including conditions of importation; the listing of prohibited, restricted, and conditionally approved
- 24 plants, non-domestic animals, and microorganisms; as well as issuance of permits, collection of user
- 25 fees, application of interim rules, and imposition of penalties.

26 A15.1.2 Plant Quarantine Duties and Operations

- 27 For imported commodities moving domestically via incoming cargo from the U.S. mainland, HDOA has
- 28 oversight of all rules and regulations pertaining to airport and sea operations. With regard to export or
- 29 movement of agricultural commodities from Hawai'i to the U.S. mainland, HDOA complies with federal
- 30 regulations as stipulated in 7 CFR § 318.13.
- 31 Shippers of domestic cargo bound for Hawai'i by air or sea must notify HDOA of incoming goods
- 32 requiring inspection (Miller and Holt 1992). If such freight arrives during nonworking hours, the shipping
- 33 company must hold the cargo until the next business day to provide PQ inspectors adequate
- 34 opportunity to examine it. Low staffing levels relative to the large volume of goods entering the state do
- not allow for inspection of all cargo. Instead, inspectors separate incoming goods into one of three risk
- 36 categories: high, medium, and low risk, and systematically inspect the items in decreasing order of risk.

- 1 The record of past interceptions also influences the selection of items for inspection. For high-risk
- 2 goods, such as all animals (including fish) and all propagated plants, PQ will inspect 100% of the declared
- 3 items. For items considered to be of medium or low risk, the inspectors will randomly inspect two or
- 4 three boxes from a particular cargo lot. Medium-risk goods include cut flowers and foliage, whereas
- 5 produce is considered to be low risk. Commodities, such as livestock feed, coffee beans, organic
- 6 fertilizer, and planting media, fall along a continuum between medium and low risk. Lacking any
- 7 prescribed method or basis for a statistical sampling process, the level of inspection devoted to these
- 8 spot checks depends on the availability of inspectors.
- 9 In recent years, PQ also has initiated an Agricultural Quarantine Inspection Monitoring (AQIM) program,
- 10 in which statistically valid, random sampling techniques are employed to estimate pest incidence in
- 11 maritime containerized cargo from the mainland. Sampling and data collection follow protocols
- 12 specified in the USDA-APHIS-PPQ AQIM manual (USDA 2006a).

13 A15.1.2.1 Airport Inspection

- 14 Currently, PQ inspectors are assigned to inspect domestic incoming articles at various facilities in or
- around the airport, including airline cargo stations, baggage claim areas, the USDA mail cargo inspection
- station at the USPS facility, Federal Express (FedEx) and United Parcel Service (UPS) facilities, and the
- 17 HDOA airport animal quarantine holding facility. All articles regulated by the state must be inspected by
- a PQ inspector before they can be released to the importer. Requests for inspection are called in to the
- 19 PQ airport office, and inspectors are dispatched to each inspection site in the order in which the calls are
- 20 received.
- 21 PQ inspectors screen packing lists and cargo manifests for commodities that might be hosts of specific
- 22 pests, based on previous interceptions or interception records. Labels specifying the identity of
- 23 commodities and their origins are also factors in determining if the commodities in cargo require
- 24 increased scrutiny. All restricted items are inspected for pests, and the required documents, such as
- 25 permits, phytosanitary certificates, and certificates of treatment, are verified before the shipment is
- 26 released.

27 A15.1.2.2 Maritime Inspection

- 28 Maritime inspections usually involve plant-related commodities only (e.g., produce with longer shelf
- lives, such as bananas, and materials, such as planting media and organic fertilizer), whereas airport
- 30 inspections include items of both plant and animal origin, as most fish and other seafood, animals and
- 31 perishable produce, and plants are air-shipped. PQ inspects containerized freight (other than dry goods)
- 32 and vehicles upon arrival; dry goods inspection was discontinued years ago because of staff shortages.
- 33 Through an agreement between HDOA and certain ocean carriers, fully loaded, refrigerated maritime
- 34 containers that may contain perishable items are allowed to be taken out of the container yard for
- inspection at a separate, authorized facility, which may be a warehouse, packing and distribution facility,
- 36 or a repacking facility. Similarly, containers only partially loaded with agricultural commodities may be

- 1 delivered to a freight forwarding company where the individual shipments are broken down and set
- 2 aside for inspection.

3 A15.1.2.3 Inter-island Inspection

- 4 As required by statute (Hawai'i Administrative Rules § 4-72), all plants and propagative plant parts, and
- 5 non-domestic animals, including mammals, birds, fish, reptiles, amphibians, and insects, require
- 6 inspection and certification prior to shipping from Oahu to the outer islands. No inspection is required
- 7 for seeds, cut greens (including Christmas trees), flowers, and leis, or for pigeons, domestic rabbits,
- 8 poultry, horses, cattle, cats, and dogs.
- 9 Private, non-commercial shipments are transported to either the airport or maritime offices for
- 10 inspection and certification. Large commercial shipments may be inspected at their point of origin
- 11 before being loaded into containers for inter-island barge transport.

12 A15.1.2.4. Military Inspection

- 13 Military maritime and airport facilities are subject to PQ inspection, but such inspections are limited due
- 14 to staff shortages. The branch has established cooperative agreements with military bases clarifying
- 15 each agency's inspection and interception responsibilities. In addition, PQ has assigned one supervisor
- 16 full-time responsibility for coordination with military bases.
- 17 Since 1992, PQ has conducted inspections for detection of BTS in commercial aircraft and ships arriving
- 18 from Guam. For the purpose of snake detection, PQ attempts to meet and inspect all flights from Guam,
- 19 with the result that 97 to 98% of arriving flights are inspected. PQ also inspects all military aircraft and
- 20 ships arriving from Guam. Snake inspection is conducted through visual inspection and sometimes with
- 21 the help of the BTS canine unit. Aircraft wheel wells are inspected with dogs. For military flights, PQ
- inspectors do a walk-through of the cargo hold without dogs, and use dogs to check cargo when it is off-
- 23 loaded. Commercial flights are handled similarly, with cargo checked by dogs when it is off-loaded.
- 24 During the 6-month period prior to April 25, 2004, PQ inspected 267 commercial flights, 323 military
- 25 flights, and seven private flights for BTS (Loope and VanGelder 2005).
- 26 The funding for BTS inspection and interdiction had been subsidized by the Department of the Interior
- and USDA-APHIS-WS until the current fiscal year. Due to the loss of WS funding, the State of Hawai'i will
- 28 provide or obtain the necessary funds to continue the operations.

29 A15.1.2.5 Passenger Inspection

- All passengers, officers, and crew members arriving in Hawai'i via commercial aircraft or vessels, and
- 31 carrying plants, animals, microbial cultures, or soil must complete an HDOA declaration form and submit
- 32 the imported items for inspection. This and an in-flight informational film are the only means the state
- 33 currently has to make travelers from the U.S. mainland aware of restrictions on what can be brought
- 34 into the state, enabling PQ to inspect and, if necessary, seize prohibited items. Passengers arriving from
- 35 the mainland by private aircraft or boat also must complete the declaration forms. Private boat owners

arriving at any of the harbors must report to the harbormaster, who, in turn, directs them to PQ for
 inspection.

- 3 Airline passenger declaration forms were the sole basis for inspection of incoming passenger baggage
- 4 until late 1989, when HDOA initiated a citation program and retained a small cadre of trained beagle
- 5 dogs to inspect checked baggage and express parcels (Miller and Holt 1992). The citation of airlines that
- 6 were derelict in passing out and collecting declaration forms, in combination with the use of the beagles,
- 7 resulted in a substantial increase in the number of passengers declaring agricultural items when
- 8 entering the state.
- 9 Persons importing illegal species into Hawai'i have been subject to penalties, such as fines or
- 10 imprisonment, since 1927. Currently, fines range from \$100 to \$25,000 and prison sentences from 30
- 11 days to 1 year. An amnesty provision exempts from penalties persons who voluntarily surrender, prior
- 12 to the beginning of any seizure action, a prohibited animal or a restricted animal, for which they have no
- 13 permit.

14 A15.1.2.6 Species Importation Permitting

- 15 The Hawai'i Board of Agriculture (BOA) is responsible for establishing the broad operating policies of
- 16 HDOA, including the species permit application process (Miller and Holt 1992). By law (Hawai'i
- 17 Administrative Rules § 4-71), the ten-member, governor-appointed board maintains three lists
- 18 pertaining to the importation of animals and micro-organisms. Listed species are: 1) those conditionally
- approved (permit required for importation); 2) those restricted (permit required for both importation
- and possession); and 3) those prohibited. The law makes clear that any animal or micro-organism not on
- 21 the first two lists also is prohibited. Any violation of permits issued for restricted or conditionally
- 22 approved organisms is a violation of law. BOA also is responsible for determining additional micro-
- 23 organism and animal species that are prohibited or approved entry into the state. Under existing rule-
- 24 making procedures prescribed by the Hawai'i Administrative Practices Act, whenever the lists are
- 25 revised, they must go through public notice, hearings, and comment.
- 26 In addition to the animal and micro-organism lists, state law provides for two lists for exotic plants: one
- 27 for species that may be imported with a permit and one for those that are prohibited. However, unlike
- the regulation of imported animals and micro-organisms, there is no statutory language that states that
- 29 plants not appearing on the approved list cannot be imported.

30 A15.1.2.6.1 Species Permit Application Process

- 31 To prevent introductions of pest species, HDOA has developed a permitting process involving technical
- 32 review and BOA approval. All individuals requesting to import a plant, animal, or microbial species must
- file an application with PQ. If an applicant is requesting to import an animal or micro-organism that is
- not on the conditionally approved or restricted list, a revision must be made to the appropriate list
- 35 before the species may be imported. All revisions to the animal and micro-organism list must go through
- 36 the administrative rule-making process. Plants not on the permitted or prohibited lists are not required
- to go through this process, and may be imported.

- 1 If the request is for a species that is on an animal or micro-organism list and has received prior approval
- 2 by BOA, or is a plant that has received such approval, PQ can issue the permit. If, however, an applicant
- 3 is requesting a permit for a species that has not received prior BOA approval, PQ will conduct a three-
- 4 tiered review process to bring the request before the Board.
- 5 First, the application is submitted to BOA's Technical Advisory Subcommittees. The five subcommittees
- 6 (Land Vertebrates, Invertebrates and Aquatic Biota, Entomology, Microorganisms, and Plants) are
- 7 composed of biologists, industry representatives, and government officials. The subcommittees evaluate
- 8 the application along technical or scientific lines, particularly with regard to the organism's potential
- 9 impacts. The subcommittees then pass their analyses to the Plant and Animals Advisory Committees,
- 10 which consider the application and the subcommittee findings, weighing the potential harmful impacts
- against potential benefits. BOA then reviews the Advisory Committees' recommendation and issues the
- 12 final decision on the application.
- BOA may impose permit conditions, such as cage requirements or limitations on breeding or sale of the
- organism. If an animal is listed in Hawai'i Administrative Rules § 4-71-7 as requiring a bond, it will either

be in the amount of \$250, if the importer has a USDA license for the animal under the federal Animal

16 Welfare Act, or \$1,000. PQ also inspects and approves facilities (e.g., laboratories) of applicants before

17 issuing permits for restricted organisms.

A15.1.2.6.2 Permitted Species Inspection Activities

19 Once a permit is issued, PQ will inspect and clear a new organism prior to its introduction into the state.

- 20 This inspection verifies that the species arriving in Hawai'i is in fact the permitted species, and that it
- 21 does not carry any pests or diseases. PQ conducts port-of-entry inspections at BOA-designated ports.
- 22 Presently, five harbors (Hilo, Honolulu, Kahului, Kawaihae, and Lihue) and four airports (Honolulu
- 23 International, Kona, Kahului, and Lihue) are primary port-of-entry inspection sites. Time and manpower
- 24 permitting, PQ inspectors also may conduct follow-up, post-entry inspections to enforce any permit
- 25 conditions.

18

26 A15.1.2.6.3 On-Site Inspection Process

- 27 In addition to inspecting permitted organisms for compliance with state regulations, PQ conducts on-site
- 28 inspections of cargo and passengers entering Hawai'i to detect species entering the state without a
- 29 permit. Inspections are conducted at the nine BOA-designated ports listed above.

30 A15.1.2.7 Other Regulatory Programs

- 31 **Biotechnology Program**: HDOA participates in the permit review process, subject to federal oversight,
- 32 while promoting public confidence in the regulatory system. A PQ inspector accompanies the APHIS-PPQ
- 33 Hawai'i Safeguarding Specialist to perform inspections of genetically modified organism (e.g., GMO
- 34 corn) field trials.

1 Pest Surveys and Control and Eradication Programs: PQ surveys for new pest introductions, as well as

- 2 newly detected pests. Information obtained is used to develop aggressive control or eradication
- 3 strategies.
- 4 Rapid Response Programs: PQ has developed a statewide program aimed at mobilizing a rapid response
- 5 to snake sightings. PQ and other agency's staffs have attended 3-week early detection and rapid
- 6 response training on Guam for alien snakes. Rapid response teams are mobilized following credible
- 7 reported sightings of snakes or other invasive species.
- Biagnostics: PQ provides positive identification of intercepted pests; identification is required before
 enforcement of any applicable regulatory action.
- Compliance and Enforcement: HDOA compels compliance and enforcement of quarantine laws and
 regulations through penalties and fines.

12 A15.1.2.8 Inspection Procedures During Regularly Scheduled Quality/Efficiency Assessments

- 13 HDOA has conducted regularly scheduled, quality/efficiency assessments (so-called risk assessments)
- 14 throughout the state to evaluate the quality of inspection at ports, determine invasive species
- 15 pathways, and target commodities that are of the highest pest risk. These operations are performed
- using a standardized inspection protocol for incoming passengers and cargo. Based on staff availability,
- 17 multiple teams are dispatched to various inspection targets (e.g., passengers and baggage, cargo, and
- 18 aircraft), with concentration on higher-risk commodities and other articles.
- 19 There are several inspection sites. Inspection of air and maritime cargo is performed at the port-of-
- 20 entry, including, but not limited to, individual airline cargo facilities, express mail stations, or produce
- distribution sites that meet food safety standards (also known as transitional facilities). The inspection of
- air cargo, typically arriving in air containers, such as LD3s and LD8s, and ocean cargo, arriving in 20-, 24-
- 23 and 40-foot-long shipping containers, follows the following general procedures.
- 24 Inspection teams acquire a packing manifest detailing the exact content and quantity of the
- commodities in each lot to be inspected. Restricted and prohibited items are refused entry or destroyed.
- All (100%) commodities deemed high-risk are inspected. Higher-risk commodities include propagative
- 27 plant materials, various types of cut flowers, leafy vegetables, certain fruits, and organic produce. Upon
- 28 completing inspection of higher-risk products, 10 to 50% of the volume of lower-risk commodities are
- 29 inspected.
- 30 Inspection of aircraft and passengers is conducted as follows: inspectors board the aircraft, obtain and
- examine the mandated Agricultural Declaration Forms for declared items, walk through the cabin, and
- 32 check cargo holds and wheel wells. Inspectors monitor passengers and baggage in the baggage claim
- 33 area. Recorded data include airline and flight number, date of inspection, arrival time, number of
- passengers and crew, number of collected and completed Agricultural Declaration Forms, number of
- declared agricultural commodities, and number of intercepted agricultural commodities. Pest
- 36 interception data are also recorded.

- 1 Additional inspection is performed by an inspector and a detector dog. The focus is on monitoring
- 2 passenger baggage in the baggage claim areas and the small packages arriving via FedEx, UPS, and other
- 3 package and mail carriers.

4 A15.1.2.9 Standard Operating Procedures

- 5 PQ utilizes a standard operating procedures (SOP) manual that was last revised in November 1989.
- 6 Several sections in the manual are outdated or no longer apply to PQ's current facilities, operations, or
- 7 staff. The branch would benefit greatly from a professional manual writer; however, in lieu of that
- 8 option, a team made up of program specialists, operations supervisors, and inspectors is collaborating
- 9 on revising the SOP manual. Based on the current implementation of the HDOA Biosecurity Program,
- 10 developed in 2005, the existing SOPs are being revised and amended.

11 A15.1.3 Inspection Facilities

- 12 The major ports-of-entry for the State of Hawai'i are located in the major cities on four of the main
- 13 islands: Hawai'i, Maui, Oahu, and Kauai (Table A15-1). The ports are the major commercial entry points
- 14 and the foci of inspections in the state for imported and exported goods.

15

Island	Airport	Seaport
Hawai'i	Hilo International Airport (ITO)	Hilo Harbor
	Kona International Airport at Keahole (KOA)	Kawaihae Harbor
Maui	Kahului Airport (OGG)	Kahului Harbor
Oahu	Honolulu International Airport (HNL)	Honolulu Harbor
	Hickam Air Force Base (part of HNL)	Kalaeloa Harbor
Kauai	Lihue Airport (LIH)	Nawiliwili Harbor

16

17 A15.1.3.1 Minimal Inspection Facility Requirements

- 18 HDOA has determined its minimal inspection facility requirements, and the document detailing these
- 19 requirements is in preparation. The minimal inspection facility requirements include: enclosed cargo
- 20 inspection areas, including equipment for washing and sterilizing cargo if needed, with adequate lighting
- and temperature control; computer equipment; refrigerated storage, with adequate volume to hold
- 22 "pending" items awaiting action; treatment facilities, such as freezers, autoclaves, and garbage
- 23 disposals; kennels, if dogs teams are at that port; and passenger inspection stations.
- 24 The size of each port's inspection facility would need to be based on the expected volume of incoming
- 25 cargo. Ports receiving high-risk commodities would have provisions for various treatment facilities. For
- 26 export inspection, large-volume shipments will be inspected and certified at the point of origin, e.g., in
- 27 packing houses and greenhouses, and not at the port. Inspection of small-volume export cargo will be
- 28 conducted at the ports; therefore, inspection and consolidation areas are a necessity. Depending on the
- 29 commodity, the consolidation areas should be properly equipped to maintain quality and guarantine
- 30 security.

1 A15.1.3.2 Existing Facilities

- 2 Not a single port in Hawai'i meets the minimal facility requirements for PQ inspection and quarantine
- purposes. None of the ports, except Kahului Airport, has adequate facilities to destroy incoming infested
 commodities. None of the ports has enclosed inspection areas.
- 5 HDOA does not have fumigation (methyl bromide) chambers or an incineration facility to destroy
- 6 infested commodities under quarantine supervision. Methyl bromide fumigation is outsourced to a
- 7 private, certified pesticide applicator based on the applicators' availability. Incineration is provided by a
- 8 private company without PQ supervision.

9 A15.1.3.3 Facilities Proposed and Under Construction

- 10 HDOA has begun discussions with various regulatory agencies in Hawai'i on a proposal for a
- 11 multiagency-use facility at Honolulu International Airport (HNL). HDOA contends that multiagency-use
- 12 facilities would enhance information sharing and collaboration among federal and state plant
- 13 quarantine agencies in Hawai'i.
- 14 New facilities are being constructed at the Kahului Airport to optimize the interdiction of alien species
- 15 on Maui. These facilities will house two fully-enclosed inspection rooms, a screened inspection area for
- 16 low-risk commodities, a laboratory, plant and animal holding rooms, kennels, and office space for HDOA,
- 17 USDA, and DHS CBP personnel.
- 18 The HNL Master Plan has identified a probable location for a joint inspection facility in the cargo area,
- 19 which, if realized, would provide space for HDOA, APHIS-PPQ, USFWS, and CBP. This planned multi-
- agency facility would be co-located with the major international air cargo carriers. A smaller satellite
- facility is planned for inter-island and domestic cargo inspection. The HNL Master Plan will include an
- 22 irradiation facility, both for quarantine treatment of fruits and vegetables for export and for imported
- 23 commodities moving within-state that have insect infestations or diseases.
- 24 The proposed HNL inspection facility would have a size of about 1 hectare under roof, with enclosed
- 25 inspection rooms, refrigeration, freezer, autoclave, offices, kennels, and space for other support
- 26 functions. The master planning process has just begun for the Kona International Airport Master Plan.
- 27 Kona's is the second busiest international airport in the state, and accommodates a number of overseas
- 28 domestic and international flights; thus, a joint inspection facility is considered a necessity. Treatment
- and disposal of garbage are a particular concern at the Kona airport.
- 30 At Honolulu and Kahului Harbors, the volume of cargo is immense, the ports handling over 10 million
- and 2 million tonnes, respectively, per year (HDOT 2002; Anonymous 2006). At both ports, space is a
- 32 primary concern, as there is no room for expansion and immediate solutions are not available.
- 33 Construction of new cargo facilities has been proposed.

1 A15.1.4 Staffing

2 A15.1.4.1 Existing Personnel

- 3 Table A15-2 shows pre-2006 staff and 2007 staffing levels. The 2007 staffing levels indicate increases in
- 4 staff resulting from increased funding through the Biosecurity Program Initiative. 2007 staffing levels
- 5 are not current levels. In 2009 there was a large reduction in force size by Hawai'i Department of
- 6 Agriculture. The discrepancy between 2007 and current numbers is not addressed in this section. The
- 7 current number of front line inspectors is lower than that expressed for 2007. Of special notice is that
- 8 HDOA currently has no canine program whereas in 2007 there were 6 dog handlers.

9 Table A15-2: Pre-2006 and 2007 Staff of the Plant Quarantine Branch of the HDOA

Position	Pay schedule	Pre-2006	2007
Supervisor, Plant Quarantine Inspector V	SR-24	4	4
Master Journeyman, Plant Quarantine			
Inspector IV	SR-22	9	10
Inspector, Plant Quarantine Inspector III	SR 20	39	62
Dog Handler, Plant Quarantine Inspector III	SR 20	3	6
Technician	SR-11		
Administrative		0	1
Operations		1	14
Dog		0	1
Specialist		1	3
Subject Matter Specialist, Plant Quarantine			
Inspector V	SR-24	5	7
Accountant		0	1
Management Analyst		0	1
Total	62	110	

10

11 At the 2007 level of staffing, PQ had begun to implement Phase I of its Biosecurity Program, which if and

12 when completed would result in:

13 14	•	Systematic, intense inspection of all high-risk pathways and spot checks of low-risk pathways
15	•	Quarterly quality/efficiency assessments (so-called risk assessments or "blitzes")
16	•	Compliance agreements
17	•	Rule changes
18	٠	Control programs for the little fire ant, nettle caterpillar, and coqui frog
19	٠	Military and private jet inspections
20	•	Inter-island inspections
21	•	Shared data management with other regulatory agencies
22	•	Nursery monitoring and assistance

1

Regular monitoring and surveillance of all air- and seaports for the RIFA

2 A15.1.4.2 Proposed Levels

- 3 Based on the port efficiency and overall staffing evaluations conducted by HDOA, PQ will be seeking an
- 4 additional 111 positions for administrative, diagnostic, and inspection functions (these are positions
- 5 above and beyond the 2007 levels, current levels are lower). The additional inspection staff will be
- 6 servicing the airport and the harbor facilities state-wide. New identifiers and diagnosticians will provide
- 7 support to the branch's inspection and monitoring efforts.

8 A15.1.5 Biosecurity Program

- 9 Session Laws of Hawai'i 2006, Act 160, established HDOA's Biosecurity Program by appropriating \$2.9
- 10 million to hire new staff and enhance the invasive species program. The 2006 legislative session
- 11 provided general funds to implement Phase I of the program, i.e., hiring new staff and providing support
- 12 for statewide pest detection, prevention of spread of incipient infestations, and control programs for
- 13 incipient and established invasive pest populations. Phase II of the program has the objective of
- 14 developing strategies to prevent the intentional or unintentional introduction of invasive species at
- 15 ports-of-entry or, once introduced, to reduce their impacts.
- 16 The program incorporates HDOA's mandates, rules, and regulations into a comprehensive program to
- 17 protect the state's agriculture and natural resources from invasive pest species and to facilitate trade by
- 18 providing export compliance as required by Hawai'i's trading partners.

19 A15.1.5.1 Components

- 20 The program weaves together various components of the traditional aspects of alien species interdiction
- 21 known as pre-entry, port-of-entry, rapid response, and eradication, with the development of
- 22 replacement and export crops to facilitate economic growth. The program's elements are:
- 23 Prevention ٠ 24 Diagnostics • 25 Detection • 26 Rapid response ٠ 27 Monitoring ٠ 28 **Biological sampling** ٠ 29 ٠ Restoration 30 ٠ Research and development 31 Educational outreach 32 • Partnerships and cooperative activities

Information management
 Quality control programs
 Quarantine treatment facilities
 Permitting
 Compliance and enforcement
 Export programs

7 A15.1.5.2 Increasing Capacity for Preventing Intentional Introductions or Reducing their Impacts

- 8 Emergency response capability is an integral component of HDOA's Biosecurity Program. The proposed
- 9 additional staff, particularly inspectors and diagnosticians, will allow for effective interagency
- 10 coordination with CBP and APHIS. Incident Command Training is being implemented cooperatively at
- 11 federal and state levels. HDOA sought the support of Hawai'i's congressional delegation for the
- 12 proposed multi-agency use inspection facility at HNL. HDOA has also proposed construction of a
- 13 treatment and destruction facility for commodities or articles detected at the ports with pest infestation
- 14 or disease infection, or both. Currently, destruction and treatment of detected pests and pathogens are
- 15 extremely limited and not easily available to CPB, APHIS, and HDOA.

16 A15.1.5.3 Increasing Capacity for Preventing Unintentional Introductions

- 17 Preventing invasive species from entering and establishing in Hawai'i is vital to protecting the
- 18 environment, public health, and economy; invasive species have direct, negative impacts on agricultural
- 19 industries and tourism.
- 20 Hawai'i is dependent on imported food, construction materials, medical supplies, and other
- 21 commodities; this dependency demands essential transportation infrastructure. However, Hawai'i's
- 22 ports have not kept pace with current infrastructural demands and those anticipated in the future. To
- 23 counter the overcapacity at the harbors, steps are being taken to release containers at the ports for
- 24 immediate inspection at transitional facilities partially to resolve the capacity problem. HDOA is
- currently working with the carriers and importers to investigate the use of electronic manifests that will
- allow quick release of commodities and other articles at the docks without compromising the efficacy of
- 27 pest detection.

28 A15.1.5.3.1 Brown Treesnake and Red Imported Fire Ant

- 29 During the past few years, HDOA has been attuned to the need to address the heightened risks posed by
- 30 introduction of certain targeted invasive pest species, such as BTS and RIFA. Intensified military activities
- in the Pacific have substantially increased BTS risk, challenging the state's capacity to prevent its entry.
- 32 Should it become established in Hawai'i, the potential economic impact of BTS has been conservatively
- estimated at \$485 million annually, resulting from power outages, medical costs, lost tourism revenue,
- 34 and devastation of native species (HDOA unpublished data). A subsequent detailed study by Swiff et al.
- 35 (2010) which examined the economic impact of BTS establishing in the State of Hawai'i in regards to

- 1 medical treatment, power outages and decreases in tourism placed the total annual damage to Hawai'i
- 2 at between \$593 million and \$2.14 billion. Accordingly, training specifically for detection of, and rapid
- 3 response to, BTS introductions should be strengthened. The program for BTS interdiction will be
- 4 augmented significantly by the proposed additional inspectors and detector dogs in the canine unit.
- 5 RIFA's geographic distribution has expanded from the Americas to Asia and parts of the Pacific, further
- 6 increasing its threat to Hawai'i. RIFA is both an agricultural pest and a pest of medical concern. The
- 7 potential impact to Hawai'i's economy resulting from RIFA establishment has been estimated at \$197
- 8 million annually (HDOA unpublished data). To counter the threat, HDOA works with CPB and APHIS to
- 9 intercept ants from foreign and U.S. mainland sources. The proposed increase in staffing will allow
- 10 increased scrutiny of high-risk commodities and articles from RIFA-infested geographic areas.

11 A15.1.5.3.2 Port of Honolulu

- 12 The large volume of goods coming into the state cannot be adequately inspected by the present level of
- port staffing. For maritime cargo, a lack of harbor space also contributes significantly to PQ's inability to
- 14 perform adequate inspections.
- 15 With ever-increasing numbers of aircraft and ships arriving, it is envisioned that Honolulu port
- 16 operations will become a 24-hour, 7-day-a-week activity; currently the airport operates for 20 hours
- 17 every day. Maritime inspection is currently an 8-hour, 5-day-per-week operation. The future cargo
- 18 inspection workload will include inspections at approved transitional facilities.
- 19 The Honolulu staff will be divided into shifts that will work at the airport and maritime offices on a
- 20 rotational basis. Workload will include meeting aircraft at the gates, which has not been done due to
- 21 lack of staff, and using detector dogs to interdict undeclared items, including cargo at baggage claim
- 22 areas; UPS, FedEx, and other express mail carrier inspection stations; and commercial and military flights
- 23 from the South Pacific and Guam that are considered high-risk for BTS.
- 24 At seaports, the maritime inspection workload will increase with the required inspection of the
- 25 Superferry's inter-island cargo. Inspection at transitional facilities should help alleviate problems
- 26 associated with increasing ship traffic.

27 A15.1.5.3.3 Port of Maui

- 28 The majority of quarantine inspections are performed at Kahului Airport and Kahului Harbor, which, by
- volume, are the second busiest airport and third busiest harbor in the state (HDOT 2002). Other ports in
- 30 the county include Kaulamapau Harbor (Lanai), Lanai Airport, Kalaupapa Harbor (Molokai), Kalaupapa
- Airport (Molokai), and Kaunakakai Harbor (Molokai). Kahului Airport was the site of a risk assessment,
- 32 conducted as part of the State Department of Transportation's (DOT) Alien Species Action Plan, which
- 33 identified cargo as a high-risk pathway (HDOA 2002).
- 34 Although PQ staffing on Maui has increased with the addition of DOT-funded PQ positions, these
- 35 positions have been staffed only at the airport.

1 A15.1.5.3.4 Port of Kona

2 HDOA is collaborating with DOT in the planning and design of improvements in infrastructure at Kona

- 3 International Airport and Kawaihae Harbor to enhance both quarantine and export capabilities. The new
- 4 facilities will include adequate space for offices, inspection stations, and commodity treatment.
- 5 The number of commercial flights, passengers, and private jets, and the volume of cargo arriving at Kona
- 6 International Airport have increased steadily over the years (HDOT 2002). The increased traffic at this
- 7 airport and Kawaihae Harbor have overwhelmed the current staff, preventing effective inspection and
- 8 monitoring. Ships, aircraft, or cargo may go uninspected, depending on the current inspection priority.
- 9 The proposed increase in staff should help to mitigate the risks of alien species introduction at the Port
- 10 of Kona.

11 A15.1.5.3.5 Port of Hilo

12 Hilo Port aims to expand export certification capabilities for agricultural commodities, as exports are a

- 13 major contributor to Hilo's economy. The proposed additional PQ staff will perform the necessary
- 14 inspections at nurseries prior to movement of propagative and non-propagative plants through the port.

15 A15.1.5.3.6 Port of Kauai

- 16 This port includes Lihue Airport, Nawiliwili Harbor, and Port Allen Harbor. Lihue is the only commercial
- 17 airport on the island, and receives incoming direct international, domestic, and inter-island flights.
- 18 Nawiliwili Harbor is the larger of two commercial harbors, and receives the majority of goods shipped
- 19 into Kauai. Current staffing is inadequate to cover the basic plant quarantine functions, especially as the
- 20 number of direct overseas flights to the island increases. HDOA has proposed additional staff for the
- 21 Port of Kauai.

22 A15.1.6 HDOA Regulations and Federal Pre-emption

- 23 USDA-APHIS-PPQ enforces regulations under the authority of the Plant Protection Act of 2000 to
- safeguard agriculture and natural resources from the risks associated with the entry, establishment, and
- 25 spread of harmful foreign pests, noxious weeds, and plant diseases. Since March 2003, CBP, under a
- 26 Memorandum of Agreement between USDA and DHS, has the mandate to inspect and clear foreign
- 27 passengers and non-propagative agricultural commodities. PPQ continues to perform the inspection and
- release functions for propagative plant materials. APHIS has the principal responsibility of preserving the
- 29 marketability of U.S. agricultural products by stopping and controlling the movement of harmful invasive
- 30 pests that enter the country.
- 31 HDOA enforces regulations under various plant and non-domestic animal quarantine statutes to prevent
- 32 the introduction and establishment in Hawai'i of any organism that is harmful to agriculture, animal or
- 33 public health, or natural resources, including native biota. Hawai'i is guarantined with respect to the U.S.
- 34 mainland primarily due to the occurrence of pestiferous tephritid fruit fly populations.
- Under the Plant Protection Act of 2000, 7 USC §7756 subdivision (a), "[no] State or political subdivision
- of a State may regulate in foreign commerce any article, means of conveyance, plant, biological control

- 1 organism, plant pest, noxious weed, or plant product in order (1) to control a plant pest or noxious
- 2 weed; (2) to eradicate a plant pest or noxious weed; or (3) to prevent the introduction or dissemination
- 3 of a biological control organism, plant pest, or noxious weed."
- 4 HDOA has argued that conflicts in regulation and enforcement exist between it, USDA, and DHS. HDOA
- 5 further contends that Hawai'i will always be vulnerable to incursions by invasive pests because of
- 6 inherent safeguarding weaknesses resulting from the federal pre-emption of state quarantine
- 7 regulations.

A15.2 UNITED STATES DEPARTMENT OF HOMELAND SECURITY, BUREAU OF CUSTOMS AND BORDER PROTECTION

10 A15.2.1 Overview of Regulatory Authority

11 Historically, APHIS-PPQ agricultural quarantine inspection (AQI) was responsible for preventing the

- 12 introduction of harmful, alien agricultural pests and diseases into the United States. With the
- establishment of DHS, the Homeland Security Act of 2002 transferred the foreign import inspection
- 14 duties from USDA to DHS. A MOU between USDA and DHS, signed in 2003, articulated the details of

15 responsibilities, operating procedures, working relationships, communication, and framework necessary

16 for APHIS and CBP successfully to perform their agricultural inspection missions (USDA 2003b). Among

17 the agricultural import inspection functions transferred from USDA to DHS are the following:

18 Reviewing passenger declarations and cargo manifests, and, utilizing USDA pest risk data, 19 targeting for inspection high-risk passengers or cargo 20 Inspecting international passengers, luggage, cargo, mail, and means of conveyance • 21 Holding cargo and articles of suspected quarantine significance ٠ 22 Referring propagative and other designated materials to USDA for inspection, control, and • 23 disposition 24 Seizing materials in violation of USDA regulations, safeguarding them to prevent pest • 25 escape, and destroying or re-exporting them 26 Collecting and preparing or preserving pest and disease samples for analysis • 27 Submitting to USDA intercepted pest and disease specimens for identification • Collecting, submitting, and reporting program information 28 ٠ 29 Maintaining, monitoring, and enforcing existing compliance agreements ٠ 30 Monitoring transit shipments and verifying exit ٠ Reviewing import permits and certificates for validity and compliance 31 • 32 Among the agricultural inspection and trade functions retained by USDA are: 33 Providing risk analysis guidance and setting inspection protocols

1	•	Applying remedial measures other than destruction and re-exportation
2 3	•	Providing specialized inspection of propagative plant material and pest identification services at plant inspection stations and other facilities
4 5	•	Conducting inter- and intra-state inspection of passengers, commodities, and conveyances, including pre-clearance of passengers in Hawai'i destined to the U.S. mainland
6 7 8	•	Performing inspection and related activities, such as compliance with requirements of agricultural protocols and systems, in connection with the pre-clearance of commodities in foreign countries
9 10 11	•	Verifying compliance with trade protocols, including, but not limited to, conducting domestic market and transit surveys and outreach to the private sector as part of the APHIS SITC programs
12	•	Investigating and adjudicating AQI violations
13 14	•	Issuing phytosanitary (plant health) and animal by-product certificates for U.S. agricultural exports
15 16	•	Developing regulations, policy, and procedures to establish and enhance coordination between USDA and DHS
17	•	Managing the AQI performance measurement system in consultation with DHS
18 19		-3 and A15-4 show the number of agricultural inspection staff of APHIS-PPQ and CBP, y, in Hawai'i. PPQ has offices at five ports in Hawai'i: Honolulu, Maui, Kauai, Hilo, and Kona.

19 respectively, in Hawai'i. PPQ has offices at five ports in Hawai'i: Honolulu, Maui, Kauai, Hilo, and Kona.

20 CBP has Agriculture Specialists in Honolulu and Kona.

21 Table A15-3: APHIS-PPQ Staff in the Ports of Honolulu, Maui, Kauai, Hilo, and Kona

Position	Number of permanent, full time employees ^a
State Plant Health Director	1
State Operational Support Officer	2
	11
Port Directors, Port Supervisors	21
Pest Survey Specialist, Pest Identifiers, Export	
Certification Specialist	6
PPQ Officers and Plant Health Safeguarding	
Specialists	88
Permanent and Temporary ^b	98
SITC Manager and Officers	3
	230
	State Plant Health Director State Operational Support Officer Port Directors, Port Supervisors Pest Survey Specialist, Pest Identifiers, Export Certification Specialist PPQ Officers and Plant Health Safeguarding Specialists Permanent and Temporary ^b

22 23

^a As of March 2007.

^b Converted to number of permanent, full-time equivalents.

24

25

Table A15-4: CBP Agriculture Specialists in the Ports of Honolulu and Kona

Position	Number of permanent, full time employees ^a
Chief Agriculture Specialist	2
Supervisory Agriculture Specialist	5
Agriculture Specialist (agricultural	
inspection) ^b	47
Total	54

As of May 2007.

CBP Officers are cross-trained to perform agricultural inspection to assist Agriculture Specialists on an as-needed basis.

4 5

2

3

1

6 A15.2.2 Quarantine and Inspection Activities

7 At U.S. ports-of-entry (including Honolulu), CBP Agriculture Specialists and cross-trained CBP Officers

8 inspect air and sea cargo, air and sea carriers, and international mail, and clear air and sea passengers,

9 crew, and their luggage arriving from foreign countries to detect prohibited articles (including plant and

animal products); ensure that regulated articles comply with federal regulations; treat and dispose of

11 regulated garbage; and intercept regulated pests and diseases. CBP has broader powers of search and

12 seizure than many agencies involved in pest detection and interdiction. For example, the agency does

13 not need a search warrant or to show probable cause to carry out its duties, such as inspection of

14 foreign mail. All packages mailed from outside the United States must have customs declarations that

15 clearly state the nature of the contents. CBP can inspect any mail from foreign points of origin.

16 (Domestic first-class mail may not be inspected without a federal search warrant.) All foreign mail

17 arrives at a central mail facility in Honolulu. CBP conducts inspections at all military installations in

18 Hawai'i when vessels or aircraft arrive from foreign points of origin.

19 A percentage of incoming air passenger baggage, air cargo, maritime cargo, and mail from foreign

20 countries undergoes actual inspection at Hawai'i's international ports-of-entry. The various manuals

21 furnished by USDA determine the percentage of cargo for examination and the risk management

22 principles for use in determining inspections. Items are chosen for inspection based on risks, as

23 determined by risk assessments, past interceptions, and other available information. Articles are

24 inspected for pests and diseases, and may be released, treated based on quarantine requirements prior

to release, re-exported, or confiscated and destroyed. The primary aims of quarantine and inspection

are to prevent entry of agricultural pests and diseases and to intercept these threats at ports-of-entry

27 while facilitating and promoting worldwide agricultural trade and travel. Any penalties levied are based

28 on the applicable statutes and regulations of USDA, CBP, and USFWS.

29 CBP Agriculture Specialists and cross-trained CBP Officers follow procedures outlined in the Manual for

30 Agricultural Clearance (USDA 2006c) and other applicable USDA manuals. For example, the Fresh Fruits

and Vegetables Import Manual (USDA 2007c) lists by country fruits and vegetables that are admissible

32 into the United States, including the required quarantine treatments, if any, and the methods of

33 sampling and inspection intensity. Thus, commercial non-propagative fruits and vegetables arriving at

1 the ports are inspected and cleared by CBP according to the language and stipulations of the Fresh Fruits

2 and Vegetables Import Manual.

CBP makes referrals to the HDOA for pests not covered by quarantines enforced by CBP. These have
included ticks, spiders, and reptiles.

5 CBP in Hawai'i collaborates with a Pest Risk Committee (PRC) with two subcommittees covering animal

6 diseases and plant pests. Meetings are attended by both state and federal agencies and departments.

7 Activities of the PRC have included many special operations conducted jointly by CBP, APHIS-PPQ, USDA

8 Food Safety and Inspection Service, FDA, and USFWS involving certain kinds of cargo making entry, with

9 the aim of collecting pest information on particular commodities, interdicting potential smuggling,

10 responding to national alerts, identifying high-risk commodities, and enforcing applicable regulations.

11 The PRC distributes information on pests and diseases known to be of interest to the State of Hawai'i;

12 emerging animal diseases and changing disease status for various countries, state, and federal pest and

13 plant material seizures; and extends outreach to other federal and state agencies. CBP uses this

14 information in its targeting of cargo, and adjusts tactics when new information becomes available.

15 CBP requires a manifest from the shipping agent for all incoming cargo. Cargo entering the United States

16 by way of Honolulu is held by the shipper against a bond. CBP inspects certain types of cargo, such as

17 fresh fruit and vegetables, handicrafts, seeds, animal products and by-products, cut flowers and

18 greenery, heavy equipment and farm machinery for soil, household goods, certain kinds of stone and

19 containers for hitchhiking snails, and other agricultural or food items before granting entry. Other cargo,

20 such as new automobiles, are rarely inspected. When conducting inspections, CBP scrutinizes wood

21 packaging material (WPM) branding and enforces WPM regulations, re-exporting non-compliant

22 materials in accordance with national guidelines. CBP also enforces the CITES, inspecting and seizing

23 non-living CITES-regulated plant shipments and, following safeguarding procedures, delivering living

24 CITES-regulated plants to the APHIS Plant Inspection Station. Through its computerized tracking system,

25 CBP classifies all cargo to determine its rate of duty and to track import quotas and other items of

26 concern. This system stores any special information about an item and identifies those items requiring

27 inspection or approval by any other federal agency. USDA and USFWS have the opportunity to review all

28 incoming plant or animal materials for CBP.

29 CBP uses the Automated Commercial System and the Automated Targeting System for cargo and 30 passengers to identify certain regulated, high-risk agricultural cargo, or passengers with previous 31 violations. Various targeting criteria can identify potential violators, smugglers, and other anomalies that 32 could result in examinations. Holds on cargo can be initiated automatically both nationally and locally. 33 CBP also uses USDA databases for data input and analysis. These include Work Accomplishment Data 34 System (WADS), AQIM, EANs, 280s, and Pest ID. Use of all systems and databases provides CBP detailed 35 information to identify potential cargo, passengers, aircraft, or vessels for examination. CBP has 36 dedicated Agriculture Specialists performing agriculture targeting for the air cargo, sea cargo, and 37 passenger pathways. These efforts are augmented by CBP Officers performing targeting duties at the 38 same locations. In 2006, through such operations, CBP prevented the entry of nearly 50 tonnes of

animal products and by-products into Honolulu.

- 1 Even before the creation of DHS, the former Customs Service of the U.S. Department of the Treasury, in
- 2 1991, inaugurated a policy that facilitated minimal inspection of incoming passengers arriving from
- 3 certain low-risk areas or countries. Passengers who have visited high-risk areas of the world (e.g., those
- 4 in which highly significant pests or diseases occur, or associated with the smuggling of drugs and other
- 5 contraband) receive a more careful examination.

6 A15.2.3 APHIS-PPQ's Agricultural Quarantine Inspection Monitoring and CBP

- 7 The purpose of the AQIM program is to gather data regarding AQI effectiveness (USDA 2006a). The data
- 8 are used to define and document various pest risk pathways, determine the likelihood for agricultural
- 9 pests and diseases to enter the United States through various identified routes, and communicate to
- 10 CBP those agricultural risks that require its attention. At each selected airport (including HNL) and mail
- 11 facility, CBP officers each year conduct random inspections of passenger baggage and mail. At cargo
- 12 facilities, various types of cargo shipments are randomly selected each year for complete inspection.
- 13 Results of passenger baggage inspections are used to estimate the rate of quarantine material arriving
- 14 at each port. This estimate is used to gauge program effectiveness. For cargo, results are used to
- 15 estimate the rate of cargo shipments requiring action as they arrive at a port, and the percentage of
- 16 units approaching with significant pests. Such estimates can be used by ports to gauge their
- 17 effectiveness in managing pest risk in cargo, and to evaluate the relative risks of various known pest
- 18 entry pathways.

1 A16 AIRLINE PASSENGERS

2 It is worth noting that the information in the section is based on data from prior to 2008.

3 A16.1 OBJECTIVE

- 4 The objective of this chapter is to estimate the likelihood of quarantine plant materials and pests
- 5 entering Hawai'i with airline passenger baggage, thereby providing a basis for decision making towards
- 6 phytosanitary improvements, as well as a starting point for discussion and further analysis. It should be
- 7 noted that data used in this section is not current but comes from a variety of sources, the most recent
- 8 being a 2007 compilation.

9 A16.2 ANALYSIS METHODS

- 10 AQIM data collected by the DHHS CBP were used to estimate approach rates of quarantine plant and
- animal materials (QMs) and pests. If sampling procedures are followed correctly, AQIM data are
- 12 collected through a detailed inspection of randomly selected sampling units. This means that, in contrast
- 13 to regular, targeted quarantine inspections, AQIM sampling is unbiased and is therefore suitable for risk
- 14 quantification. Details on AQIM data sets and sampling protocols can be found in the USDA AQIM
- 15 Handbook (USDA 2006a).
- 16 AQIM data were available only for HNL, which accounts for the majority of all international airline traffic
- 17 into Hawai'i. In order to minimize the effects of sampling protocol inconsistencies, we used only the two
- 18 most recent complete data sets (FY 2005 and FY 2006). The available data set pertains only to
- 19 international airline passenger baggage; no comparable information was available for visitors from the
- 20 U.S. mainland.
- 21 The QM approach rate is defined as the proportion of sampling units in which plant QMs were found.
- 22 The sampling unit in this case was the group of airline passengers (one to many individuals) traveling
- 23 together under one U.S. Customs manifest. In order to express the level of uncertainty associated with
- 24 QM approach rate estimates, they are presented as 95% binomial confidence intervals, i.e., the limits
- within which the actual approach rates lie with 95% certainty (Steel et al. 1997). For small sample sizes,
- the uncertainty associated with the approach rate estimate is large (i.e., the binomial confidence
- 27 intervals become wide). For sample sizes under 20, assumptions regarding statistical distributions may
- not be accurate (Jones 2007), and uncertainty is so high that these cases are not included in either the
- 29 discussion of results, or in the figures and tables.
- 30 We calculated approach rates by country of passenger origin, by travel reason, and by calendar month
- of travel using the RELIABILITY, MEANS, TABULATE and SQL procedures in SAS[®] 9.1.3 (SAS Institute
- 32 2007). The data for FY 2005 and FY 2006 were combined to increase the sample sizes. In order to arrive
- 33 at an estimate of the total number of QMs that annually enter Hawai'i, we multiplied approach rates by
- 34 the average number of QMs per interception (source: AQIM data) and the average number of passenger
- 35 groups entering annually. This last number was calculated by dividing the number of annual visitors by
- the average passenger group size indicated by AQIM data. The annual number of visitors was obtained
- 37 from the 2005 Annual Visitors Research Report of the Hawai'i Department of Business, Economic

- 1 Development and Tourism (HDBEDT), referred to as the "DBEDT data set" throughout this document
- 2 (HDBEDT 2005b).
- 3 Because the DBEDT data set provided country-specific visitor numbers for only some of the countries in
- 4 the AQIM data set (those considered major market areas for Hawai'i), we estimated the number of
- 5 visitor groups for the remaining countries by multiplying the number of passengers sampled during
- 6 AQIM data collection by 140. This number (with a standard deviation of 97) represents the average ratio
- 7 of
- 8 9

<u>(number of international passenger groups entering Hawai'i)</u> (number of international passenger groups sampled during AQIM)

for those countries where visitor numbers were available from the DBEDT data set. As AQIM data are based on a random sampling scheme, this ratio should be approximately constant among countries (though the high standard deviation indicates that this may not be the case). However, for lack of more reliable data, we used this estimate to extrapolate the number of visitor groups for those countries of origin that are not included in the DBEDT data set, and presented the results as point estimates together with their associated standard deviations. The values that are based on this extrapolation are shaded

- 16 grey in Table B5-1 (below).
- 17 For the analysis by travel reason, some categories had to be combined, both in the AQIM and in the
- 18 DBEDT data set in order to make the two data sets match each other. The categories "Business/Work"
- and "Uniformed crew" of the AQIM data set were combined into one category that was considered
- 20 equivalent to "MC&I, and Other Business" in the DBEDT data set. The category "Government/Military"
- 21 in the DBEDT data set was treated as equivalent to "Military" in the AQIM data set. The categories "Visit
- 22 friends" and "Family visit" of the AQIM data set were combined into one category that was considered
- 23 equivalent to "Friends and relatives" in the DBEDT data set. The categories "Pleasure" (which includes
- 24 the sub-categories "Vacation," "Honeymoon," and "Wedding") and "Sports events" of the DBEDT data
- 25 set were combined into one category that was considered equivalent to the combined categories
- 26 "Tourism" and "Other" of the AQIM data set.
- 27 For estimates of pest approach rates, we used a combination of different source data sets, each of
- 28 which was associated with some uncertainty: AQIM data, USDA-APHIS-PPQ Pest ID, which contains
- records of all pest interceptions made by PPQ or CBP at U.S. ports-of-entry since 1985 (USDA 2007a),
- 30 and the DHS CBP WADS, which provides information on the number of certain tasks (e.g., inspections)
- performed by port inspectors (USDA 2007b). For this analysis, a pest is defined as a species of
- 32 arthropod, mollusc, weed, nematode, or plant pathogen that is injurious to plants or plant products.

33 A16.3 RESULTS AND DISCUSSION

34 A16.3.1 International Passengers by Country of Origin

- 35 QM approach rates for the various countries of origin ranged between zero and approximately 25%
- 36 (Table B5-1, Figure B5-1). In many cases, the 95% binomial confidence intervals were rather large, due to
- 37 small sample sizes. For Malaysia, Indonesia, New Zealand, Fiji, and Taiwan, the binomial confidence

- 1 intervals included zero (i.e., the approach rates were not significantly different from zero). The lower
- 2 95% binomial confidence limit (i.e., the estimated minimum approach rate) was highest for Guam,
- followed by Thailand. Japan, the origin for approximately 70% of all international Hawai'i visitors
- 4 (HDBEDT 2005b), had a QM approach rate of 1.7%, which was significantly lower than those of Guam,
- 5 Thailand, and Australia. In spite of its moderate QM approach rate, Japan is the source of the highest
- 6 number of QMs, due to the large number of visitors from Japan. Approximately 16,000 to 25,000 QMs
- 7 from Japan, 3,400 to 9,700 QMs from Australia, and 1,200 to 4,000 QMs from Guam are estimated to
- 8 enter Hawai'i per year; most other countries contribute 2,000 or fewer QMs annually. Most frequent
- 9 among the plant QMs intercepted from Japan during AQIM data collection (Table B5-5) were species of
- 10 *Citrus*, which represent a risk of introducing various quarantine pests, especially scales such as *Unaspis*
- 11 *yanonensis* (Kuwana) (Homoptera: Diaspididae) and the plant bacterial pathogen *Xanthomonas*
- 12 *axonopodis pv. citri* (Hasse) Vauterin et al. In fact, during FYs 2005 and 2006, *U. yanonensis* had been
- 13 intercepted more than 20 times in Japanese air passenger baggage at Hawai'i ports-of-entry (USDA
- 14 2007a).

15 A16.3.2 International Passengers by Travel Reason

- 16 Due to a relatively small sample size, the category "Military" has a very large confidence interval (2 to
- 17 18%), which is not extremely informative. It can be said, however, that military travel is associated with
- 18 QM approach rates that are significantly different from zero. Apart from military travel, the category
- 19 "Visit friends and family" was associated with the highest QM approach rates (Table B5-2, Figure B5-3).
- 20 This corroborates the intuitive assumption that international passengers visiting friends and family are
- 21 more likely than tourists or business travelers to carry QMs because they bring food items as gifts. The
- 22 QM approach rates for the categories "Tourism" and "Business/Work" were quite similar to each other
- 23 (though "Tourism" had a narrower 95% binomial confidence interval because of a larger sample size).
- As tourists represent the majority of all travelers to Hawai'i (i.e., their approach rate is multiplied by the
- largest number of passengers), they are the group that introduces by far the most QMs into the islands.
- 26 It must be noted that AQIM and DBEDT data are not in agreement with regard to the numbers of visitors
- in the various categories. Based on AQIM data, there should be approximately four times as many
- tourists as there are people visiting friends or family. However, according to DBEDT data, the number of
- 29 tourists is 18 times higher than the number of people visiting friends or family. We are not sure about
- 30 the reasons for this discrepancy; our estimates are based on DBEDT data.

31 A16.3.3 International Passengers by Month

- 32 Overall QM approach rates in September were significantly higher than in May (Table A16-3, Figure A16-
- 5). Otherwise, QM approach rates were not significantly different between months. As the number of
- 34 travelers is more or less constant among months (Table A16-3), the estimated number of QMs entering
- 35 (Figure B3-5) is proportional to the respective QM approach rates (Figure A16-6).

1 A16.3.4 All International Passengers

- 2 In total, there were 2,114,064 international visitors to Hawai'i in 2005 (HDBEDT 2005b), with an overall
- 3 QM approach rate of 0.022 to 0.027 (95% binomial confidence interval). This leads to an estimate of
- 4 40,369 to 54,458 QMs per year being brought into the islands by international airline passengers (Table
- 5 B5-4). Based on WADS data, an annual average of 17,000 QMs were intercepted by CBP during FYs 2005
- and 2006 (USDA 2007b), which means that only 31 to 42% of all QMs were intercepted by CBP. This
- 7 would leave approximately 23,000 to 37,500 QMs entering Hawai'i undetected every year. This estimate
- 8 of interception efficiency is higher than those from other, similar analyses (e.g., Meissner et al. 2003).

9 A16.3.5 Pest Approach Rates

In the AQIM data set we analyzed, there were no plant pest interceptions recorded for the over 7,000 10 passenger groups sampled. This means that an estimated 0 to 0.04% (95% binomial confidence limits) of 11 12 all international air passenger groups brought plant pests into Hawai'i. As 1,360,120 passenger groups visited the state during 2005 and 2006 (Table B5-4), between 0 and 540 plant pests would have arrived 13 14 with them. We know that, contrary to AQIM sampling guidelines (USDA 2006a), searching for pests is 15 often not performed during AQIM data collection. It may therefore be assumed that the above pest 16 approach rate is a substantial underestimate. From Pest ID data (USDA 2007a), we know that pests are 17 reaching Hawai'ian ports-of-entry; therefore, an estimate of zero for the pest approach rate must be 18 inaccurate. In fact, 426 pests are recorded in the Pest ID database for FYs 2005 and 2006, during which 19 time approximately 4 million international air passengers entered Hawai'i. Based on the calculations 20 above, only about 20% of all QMs are intercepted by CBP. For pests, the interception efficiency likely is 21 considerably lower, since they may not be detected on intercepted QMs, either because they are hidden 22 (e.g., internal feeders) or because the inspector discards the QM without looking for pests. If, therefore, 23 we generously assume that 5% of all pests that are present in air passenger baggage actually are 24 detected and recorded in the Pest ID database, we arrive at an estimate of 8,520 pests entering per 4 25 million passengers (i.e., 4,275 pests per year). This would translate into a pest approach rate of 0.2% 26 (versus the 0 to 0.04% predicted by AQIM data). The probability of establishment after introduction is a 27 function of both the rate of entry and the population size required for persistence (Bartell and Nair 28 2003), and will be different for each pest species. A general and often cited estimate is that about 10% 29 of all non-indigenous insect species introduced into a new range become established (NRC 2002). 30 However, based on Bartell and Nair (2003), this estimate may be too high for some species, so we are 31 here conservatively assuming that between 0.1% and 1% of the arriving pests manage to establish 32 populations in Hawai'i within 25 years of first introduction. Thus, we would expect approximately four 4 33 to 40 pest establishments per year as a result of international air travel alone.

- In addition to the 2 million international travelers, Hawai'i received about 5.3 million visitors from the
 U.S. mainland in 2005. It is impossible to quantify the risks associated with the domestic visitors because
 no randomly collected data are available. However, quarantine inspections by the HDOA have resulted
 in over 300 pest interceptions in domestic air passenger carry-on baggage between 1995 and 2006
 (HDOA 2007c) (Table A16-6), demonstrating that visitors entering by air from the U.S. mainland may be
- 39 a significant pathway for the introduction of exotic pests. One of the more frequently intercepted

- 1 species was the Argentine ant, *L. humile*, an extremely invasive tramp species, which has become
- 2 established and is wreaking ecological havoc in Hawai'i (Cole et al. 1992). Due to a number of biological
- 3 traits, this and other ant species have a high probability of introduction, so that establishment may
- 4 easily result from a small number of individuals, provided that a reproductive female (gyne) is among
- 5 them. Given the low interception efficiency of CBP on international visitors and the relatively small
- 6 workforce HDOA has available to prevent exotic introductions, it is unlikely that the existing pest risk
- 7 associated with international and domestic airline passengers can be mitigated effectively under present
- 8 conditions.

9 A16.3.6 Summary

- For all countries of passenger origin with a sample size of 20 or more, estimated plant QM
 approach rates were between 0 and 25%. Differences in approach rates between countries
 of origin were complex, with no country being significantly different from all other
 countries.
- For the different travel reasons with a sample size of 20 or more, estimated plant QM
 approach rates from foreign countries were between 0.4 and 12%. All travel reasons had
 QM approach rates that were significantly different from zero.
- For the different months of the year, estimated plant QM approach rates from foreign countries were between 1 and 7%. All months had QM approach rates that were significantly different from zero. December and January were associated with higher approach rates than the summer months.
- There was not a single pest interception recorded in the AQIM data set. Based on other
 available information, this seems to be a data quality problem.
- More than 4,000 plant pest organisms may be entering Hawai'i with foreign airline
 passengers every year, which may translate into between 4 and 40 pest establishments
 annually.
- The percentage of arriving pest species already established in Hawai'i is unknown.
- The international airline passenger pathway presents a significant pest risk to Hawai'i.
- Although the pest risk associated with domestic airline passengers cannot be quantified due
 to a lack of data, it likely is significant.
- 30 Table A16-1 details AQIM of international air passengers arriving at HNL in FYs 2005 and 2006 by
- 31 country of passenger origin. The table shows only countries for which the AQIM sample size was at least
- 32 20. The sampling unit is the group of passengers traveling together under one U.S. Customs manifest.
- 33 The table shows the country of origin,¹⁰ the number of passenger groups that were found to have
- quarantine materials (QMs),¹¹ the number of passenger groups inspected,¹² the estimated proportion of

¹⁰ AQIM data for FYs 2005 and 2006.

¹¹ Ibid, p. B-57

- 1 passenger groups that carry QMs, and the lower and upper 95% binomial confidence limits for this
- 2 estimate. It also lists the total number of QMs detected by country,¹³ the average number of QMs per
- 3 interception,¹⁴ the total annual number of passengers entering Hawai'i,¹⁵ the average number of
- 4 passengers per group,¹⁶ and the annual number of groups entering Hawai'i. Finally, it shows the lower
- 5 and upper confidence limits for the estimated total annual number of QMs entering Hawai'i. Shaded
- 6 fields indicate that the number of passengers entering was estimated.

¹² Ibid.

¹³ Ibid.

¹⁴ Ibid.

¹⁵ 2005 Annual Visitors Research Report of the Hawai'i Department of Business, Economic Development, and Tourism (DBEDT data set).

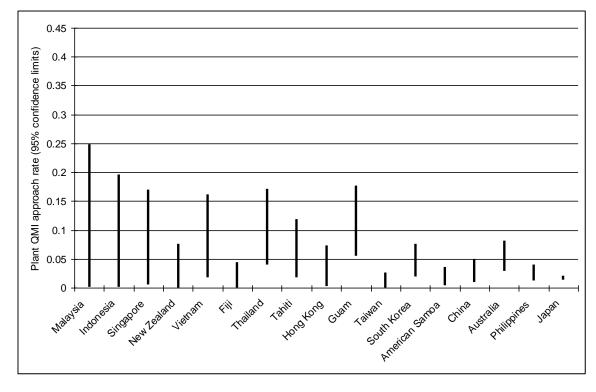
¹⁶ AQIM data for FYs 2005 and 2006.

1Table A16-1:Results of Agricultural Quarantine Inspection Monitoring of International Air Passengers Arriving at Honolulu2International Airport during FYs 2005 and 2006 by Country of Passenger Origin

	Pax groups		Approach rate	Lower 95% confidence	Upper 95% confidence						Lower 95% confidence	Upper 95% confidence
	where	Рах	(proportion	limit of	limit of				Average	Рах	limit of	limit of
Country of	QMs	groups	of groups	approach	approach	QMs	QMs per	Рах	Pax per	groups	QMs	QMs
Origin	found	inspected	with QMs)	rate	rate	detected	interception	entering	group	entering	entering	entering
Malaysia	1	20	0.05	0.0013	0.2487	1	1.00	No data	1.30	2,800	4	696
Indonesia	1	26	0.0385	0.001	0.1964	1	1.00	No data	1.54	3,640	4	715
Singapore	2	40	0.05	0.0061	0.1692	2	1.00	4,050	1.55	2,613	16	442
New												
Zealand	0	47	0	0	0.0755	0	0	19, 451	1.49	13, 060	0	986
Vietnam	4	60	0.0667	0.0185	0.162	5	1.25	No data	1.50	8,400	194	1,701
Fiji	0	81	0	0	0.0445	0	0	No data	1.32	11,340	0	505
Thailand	8	88	0.0909	0.0401	0.1713	9	1.13	No data	1.32	12,320	556	2,374
Tahiti	5	95	0.0526	0.0173	0.1186	6	1.20	No data	1.57	13,300	276	1,893
Hong Kong	2	96	0.0208	0.0025	0.0732	2	1.00	5, 363	1.43	3,758	9	275
Guam	12	114	0.1053	0.0556	0.1767	17	1.42	No data	1.56	15,960	1,257	3,995
Taiwan	1	215	0.0047	0.0001	0.0256	1	1.00	20,174	1.35	14,905	1	382
South												
Korea	9	220	0.0409	0.0189	0.0762	12	1.33	35,008	1.60	21,942	553	2,229
American												
Samoa	4	287	0.0139	0.0038	0.0353	5	1.25	No data	1.69	40, 180	191	1,773
China	7	287	0.0244	0.0099	0.0469	7	1.00	42,526	1.48	28,718	284	1,424
Australia	15	299	0.0502	0.0283	0.0814	22	1.47	122,940	1.50	82,051	3,406	9,796
Philippines	13	549	0.0237	0.0127	0.0402	14	1.08	No data	1.73	76,860	1,051	3,327
Japan	76	4509	0.0169	0.0133	0.0211	97	1.28	1,517,439	1.64	925,318	15,707	24,919

3 Note: Pax=passenger; QM=quarantine plant and animal materials

1Figure A16-1:95% Confidence Intervals of Plant QM Approach Rates for Airline Passenger2Baggage by Country of Passenger Origin

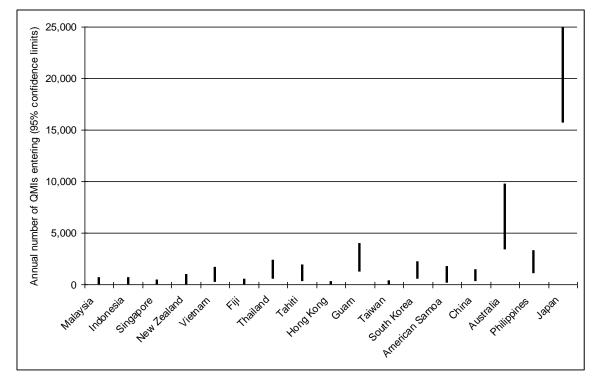


Note: Only countries, for which AQIM sample size was at least 20, are shown.

3 4

5

1Figure A16-2: 95% Confidence Intervals of Estimated Annual Number of Plant QMs entering2Hawai'i in Airline Passenger Baggage by Country of Passenger Origin



3

4

5 Table A16-2 shows the results of AQIM of international air passengers arriving at HNL during FYs 2005 6 and 2006 by travel reason. The sampling unit is the group of passengers traveling together under one U.S. Customs manifest. The table shows the travel reason,¹⁷ the number of passenger groups that were 7 found to have QMs, the number of passenger groups inspected,¹⁸ the estimated proportion of 8 9 passenger groups that carry QMs, and the lower and upper 95% binomial confidence limits for this estimate. It also lists the total number of QMs detected by travel reason,¹⁹ the average number of QMs 10 per interception,²⁰ the total annual number of passengers entering Hawai'i,²¹ the average number of 11 passengers per group,²² and the annual number of groups entering Hawai'i. Finally, it shows the lower 12 and upper confidence limits for the estimated total annual number of QMs entering Hawai'i. 13

14

²⁰ Ibid

²² AQIM data for FYs 2005 and 2006.

¹⁷ AQIM data for FYs 2005 and 2006.

¹⁸ Ibid

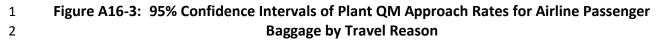
¹⁹ Ibid

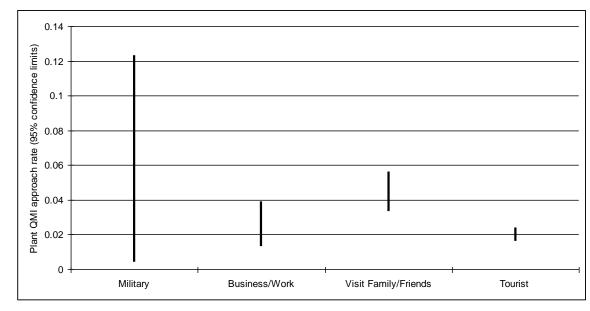
²¹ 2005 Annual Visitors Research Report of the Hawai'i Department of Business, Economic Development, and Tourism (DBEDT data set).

1 Table A16-2: Results of AQIM of International Air Passengers Arriving at HNL during FYs 2005 and 2006 by Travel Reason

Reasons for Travel	School	Military	Business/Work	Visit Family/Friends	Tourism
Pax groups where QMs found	0	2	15	58	102
Pax groups inspected	2	56	630	1,322	5,154
Approach rate (Proportion of groups with QMs)	0	0.0357	0.0238	0.0439	0.0198
Lower 95% confidence limit of approach rate	0	0.0044	0.0134	0.0335	0.0162
Upper 95% confidence limit of approach rate	0.7764	0.1231	0.039	0.0564	0.024
QMs detected	0	4	21	77	123
QMs per interception	0	2.00	1.40	1.33	1.21
Pax entering	7,749	35,019	224,997	109,495	2,165,169
Average Pax per group	1.5	1.25	1	1.64	1.69
Pax groups entering	5,166	28,015	224,997	66,765	1,281,165
Lower 95% confidence limit of QMs entering	•	247	4,221	2,969	25,028
Upper 95% confidence limit of QMs entering	•	6,897	12,285	4,999	37,078

2 Note: Pax=passenger; QM=quarantine plant and animal materials



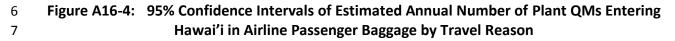


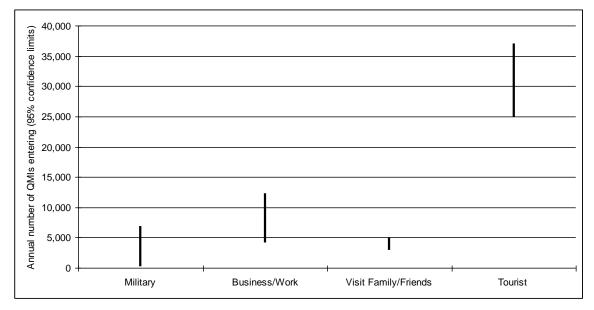




Note: Only travel reasons, for which AQIM sample size was at least 20, are shown.







8

- 1 Table A16-3 shows the results of AQIM of international air passengers arriving at HNL during by calendar month in FYs 2005 and 2006. The
- 2 sampling unit is the group of passengers traveling together under one U.S. Customs manifest. The table shows the month of travel, the number
- 3 of passenger groups that were found to have QMs, the number of passenger groups inspected, the estimated proportion of passenger groups
- 4 that carry QMs, and the lower and upper 95% binomial confidence limits for this estimate. It also lists the total number of QMs detected by
- 5 country, the average number of QMs per interception, the total annual number of passengers entering Hawai'i, the average number of
- 6 passengers per group, and the annual number of groups entering Hawai'i. Finally, it shows the lower and upper confidence limits for the
- 7 estimated total annual number of QMs entering Hawai'i.

8 Table A16-3: Results of AQIM of International Air Passengers Arriving at HNL during FYs 2005 and 2006 by Calendar Month

Month	Pax groups where QMs found	Pax groups inspected	Approach rate (proportion of groups with QMs)	Lower 95% confidence limit of approach rate	Upper 95% confidence limit of approach rate	QMs detected	QMs per interception	Pax entering	Average Pax per group	Pax groups entering	Lower 95% confidence limit of QMs entering	Upper 95% confidence limit of QMs entering
Jan.	23	612	0.0376	0.024	0.0559	27	1.17	215,498	1.7	126,764	3,571	8,318
Feb.	8	522	0.0153	0.0066	0.03	9	1.13	196,209	1.5	130,806	971	4,415
Mar.	15	602	0.0249	0.014	0.0408	18	1.20	212,479	1.6	132,799	2,231	6,502
Apr.	12	601	0.02	0.0104	0.0346	15	1.25	176,396	1.6	110,248	1,433	4,768
May.	12	604	0.0199	0.0103	0.0344	16	1.33	185,965	1.6	116,228	1,596	5,331
Jun.	8	576	0.0139	0.006	0.0272	11	1.38	189,819	1.6	118,637	979	4,437
Jul.	12	603	0.0199	0.0103	0.0345	18	1.50	212,113	1.7	124,772	1,928	6,457
Aug.	11	606	0.0182	0.0091	0.0322	16	1.45	220,421	1.8	122,456	1,621	5,735
Sep.	12	602	0.0199	0.0103	0.0346	15	1.25	207,531	1.5	138,354	1,781	5,984
Oct.	19	603	0.0315	0.0191	0.0488	23	1.21	213,259	1.6	133,287	3,082	7,874
Nov.	16	617	0.0259	0.0149	0.0418	21	1.31	191,555	1.5	127,703	2,497	7,006
Dec.	29	616	0.0471	0.0318	0.0669	36	1.24	233,542	1.7	137,378	5,423	11,409

9 Note Pax=passenger; QM=quarantine plant and animal materials

10

- 1 Table A16-4 shows the results of AQIM of international air passengers arriving at HNL during FYs 2005 and 2006. The sampling unit is the group
- 2 of passengers traveling together under one U.S. Customs manifest. The table shows the number of passenger groups that were found to have
- 3 QMs, the number of passenger groups inspected, the estimated proportion of passenger groups that carry QMs, and the lower and upper 95%
- 4 binomial confidence limits for this estimate. It also lists the total number of QMs detected, the average number of QMs per interception, the
- 5 total annual number of passengers entering Hawai'i, the average number of passengers per group, and the annual number of groups entering
- 6 Hawai'i. Finally, it shows the lower and upper confidence limits for the estimated total annual number of QMs entering Hawai'i.

7

Table A16-4: Results of AQIM of International Air Passengers Arriving at HNL during FYs 2005 and 2006

Рах		Approach	Lower 95%	Upper 95%						Lower 95%	Upper 95%
groups		rate	confidence	confidence						confidence	confidence
where	Pax	(proportion	limit of	limit of				Average	Pax	limit of	limit of
QMs	groups	of groups	approach	approach	QMs	QMs per	Pax	Pax per	groups	QMs	QMs
found	inspected	with QMs)	rate	rate	detected	interception	entering	group	entering	entering	entering
177	7,164	0.0247	0.0212	0.0286	247	1.40	2,144,064	1.55	1,360,120	40,369	54,459

8 Note: Pax=passenger; QM=quarantine plant and animal materials



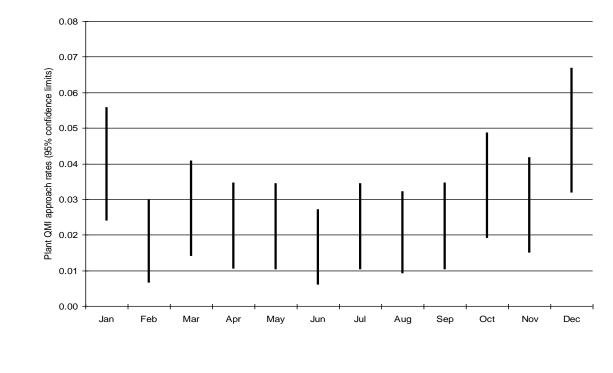
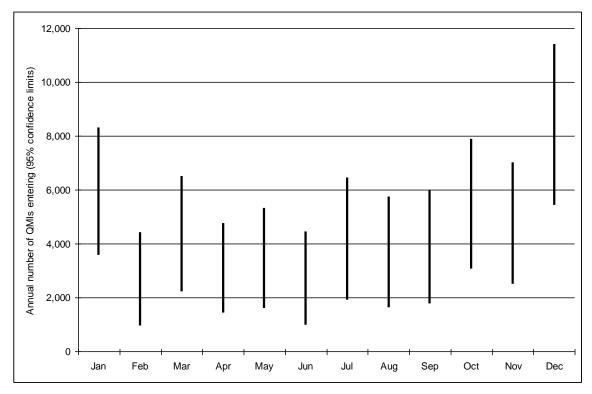


Figure A16-6: 95% Confidence Intervals of Estimated Annual Number of Plant QMs Entering Hawai'i in Airline Passenger Baggage by Calendar Month of Travel



3

4

7

1

Table A16-5 lists the country of origin of the inspected airline passengers, the type and number of QM 2

3 intercepted, and potential (not actually intercepted) pests of the QM that occur in the country of origin,

4 as well as references for the pest information.

5	Table A16-5:	Plant QMs that have been Seized during AQIM Sampling in FY 2005 through
6		2006

Country of		Number		
Origin	QM	of QMs	Potential pests of importance ^a	References ^a
American Samoa	Apple	1	Bactrocera kirki (Froggatt) (Diptera:	Manson 1980; CABI
			Tephritidae)	2006
	Breadfruit	1	Bactrocera distincta (Malloch), B.	White and Elson-Harris
			xanthodes (Broun) (Diptera:	1992; CABI 2006
			Tephritidae)	
	Citrus, Orange	1	Bactrocera kirki (Froggatt) (Diptera:	White and Elson-Harris
			Tephritidae); Sphaceloma fawcettii	1992; Brooks 2006; Farr
			var. scabiosa (McAlpine and Tryon)	et al. 2006
			Jenk. (Ascomycetes: Myriangiales)	
	Coconut	1	Aspidiotus pacificus Williams and	Ben-Dov et al. 2006
			Watson (Homoptera: Diaspididae)	
	Grapes	1	Gibberella intricans Wollenw.	Brooks 2006; CABI 2006
			(Ascomycetes: Hypocreales)	
Australia	Apple	10	Bactrocera aquilonis (May) (Diptera:	White and Elson-Harris
			Tephritidae)	1992
	Banana	3	Bactrocera musae (Tryon) (Diptera:	White and Elson-Harris
			Tephritidae)	1992
	Citrus, Lemon	1	Bactrocera aquilonis (May); B.	White and Elson-Harris
			neohumeralis (Hardy); B. tryoni	1992
			(Froggatt) (Diptera: Tephritidae)	
	Citrus, Orange	3	Bactrocera tryoni (Froggatt) (Diptera:	White and Elson-Harris
			Tephritidae)	1992
	Cucumber	1	Bactrocera cucumis (French)	White and Elson-Harris
			(Diptera: Tephritidae)	1992
	Pear	3	Bactrocera jarvisi (Tryon); B.	White and Elson-Harris
			neohumeralis (Hardy); B. tryoni	1992
		-	(Froggatt) (Diptera: Tephritidae)	
	Tomato	1	Bactrocera aquilonis (May); B.	White and Elson-Harris
			cucumis (French); B. neohumeralis	1992
			(Hardy); <i>B. tryoni</i> (Froggatt) (Diptera:	
Bangladesh	Seeds	1	Tephritidae) NA	NA
Bhutan	Szechuan	1	NA	NA
DIIULdII	Peppercorns	L L		INA
	(Zanthoxylum			
	spp.)			

Country of Origin	QM	Number of QMs	Potential pests of importance ^a	References ^ª
China	Citrus, Peel	2	Alternaria citri Ellis and N. Pierce (Ascomycetes: Pleosporales); Guignardia citricarpa Kiely (Ascomycetes: Dothideales); Xanthomonas axonopodis pv. citri (Hasse) Vauterin et al.	CABI/EPPO 1997f Timmer et al. 2000; Schubert and Sun 2003; CABI 2006; Farr et al. 2006
	Citrus, Pomelo	1	(Xanthomonadales) Alternaria citri Ellis and N. Pierce (Ascomycetes: Pleosporales); Bactrocera minax (Enderlein); B. tau (Walker) (= Dacus hageni de Meijere) (Diptera: Tephritidae); "Candidatus Liberobacter asiaticum" Jagoueix et al. (Rhizobiales); Guignardia citricarpa Kiely (Ascomycetes: Dothideales); Xanthomonas axonopodis pv. citri (Hasse) Vauterin et al. (Xanthomonadales)	Kapoor 1989; White and Elson-Harris 1992; CABI/EPPO 1997d; f; Timmer et al. 2000; Schubert and Sun 2003; CABI 2006; Farr et al. 2006
	Citrus, Tangerine	1	Alternaria citri Ellis and N. Pierce (Ascomycetes: Pleosporales); Bactrocera minax (Enderlein); B. tsuneonis (Miyake) (Diptera: Tephritidae); "Candidatus Liberobacter asiaticum" Jagoueix et al. (Rhizobiales); Guignardia citricarpa Kiely (Ascomycetes: Dothideales); Xanthomonas axonopodis pv. citri (Hasse) Vauterin et al. (Xanthomonadales)	White and Elson-Harris 1992; CABI/EPPO 1997d; f; k; Timmer et al. 2000; Schubert and Sun 2003; CABI 2006; Farr et al. 2006
	Peach	1	Adoxophyes orana (Fischer von Röeslerstamm) (Lepidoptera: Tortricidae); Aonidiella orientalis (Newstead) (Homoptera: Diaspididae)	Meijerman and Ulenberg 2000; Watson 2005
	Pear	1	Adoxophyes orana (Fischer von Röeslerstamm) (Lepidoptera: Tortricidae); Diaspidiotus ostreaeformis (Curtis) (Homoptera: Diaspididae)	Meijerman and Ulenberg 2000; Watson 2005
China	Szechuan Peppercorns	1	NA	NA
Germany	Apple	1	<i>Adoxophyes orana</i> (Fischer von Röeslerstamm) (Lepidoptera: Tortricidae)	Meijerman and Ulenberg 2000; CABI 2006
	Citrus, Orange	1	None ^b	NA
	Plant, Seedlings	1	NA	NA
Guam	Apple	1	None ^c	NA

Country of Origin	QM	Number of QMs	Potential pests of importance ^a	References ^a
	Banana	1	Aonidiella aurantii (Maskell) (Homoptera: Diaspididae); Icerya aegyptiaca (Douglas) (Homoptera: Margarodidae)	Beardsley 1955; Nafus and Schreiner 1999; Watson 2005; CABI 2006
	Eggplant	1	Paracoccus marginatus Williams and Granara de Willink (Homoptera: Pseudococcidae)	Ben-Dov et al. 2006; CABI 2006
	Leaves	1	NA	NA
	Mango	2	<i>Bactrocera frauenfeldi</i> (Schiner) (Diptera: Tephritidae)	White and Elson-Harris 1992; CABI 2006
	Nectarine	1	None ^c	NA
	Nut, Betel w/ Husk (Areca catechu)	6	<i>Colletotrichum arecae</i> Syd. and P. Syd. (Ascomycetes: Phyllachorales)	Farr et al. 2006
	Plant, Seedlings	1	NA	NA
	Plum	1	None ^c	NA
	Santol (Sandoricum koetjape)	1	<i>Bactrocera frauenfeldi</i> (Schiner) (Diptera: Tephritidae)	SPC 2002a; CABI 2006
	Tomato	1	<i>Helicoverpa armigera</i> (Hübner) (Lepidoptera: Noctuidae)	CABI/EPPO 1997g
Hong Kong	Citrus, Peel	2	Alternaria citri Ellis and N. Pierce (Ascomycetes: Pleosporales); Guignardia citricarpa Kiely (Ascomycetes: Dothideales); Xanthomonas axonopodis pv. citri (Hasse) Vauterin et al. (Xanthomonadales)	CABI/EPPO 1997k; Timmer et al. 2000; Schubert and Sun 2003; CABI 2006; Farr et al. 2006
India	Apple	1	Bactrocera zonata (Saunders) (= Dacus zonatus [Saunders]) (Diptera: Tephritidae); Dyscerus malignus Mshl., D. fletcheri Mshl. (Coleoptera: Curculionidae); Ulodemis trigrapha Meyrick (Lepidoptera: Tortricidae)	Nair 1975; White and Elson-Harris 1992
Indonesia	Sand Pear	1	Planococcus minor (Maskell), Pseudococcus comstocki (Kuwana) (Homoptera: Pseudococcidae)	Agnello et al. 1992; Ooi et al. 2002; Ben-Dov et al. 2006
Japan	Apple	6	Adoxophyes orana (Fischer von Röeslerstamm), Grapholita molesta (Busck) (Lepidoptera: Tortricidae)	Shiraki 1952; Meijerman and Ulenberg 2000; CABI 2006
	Banana	5	Icerya aegyptiaca (Douglas) (Homoptera: Margarodidae)	Beardsley 1955; Ben- Dov et al. 2006; CABI 2006
	Carrot	1	Alternaria radicina Meier et al. (Ascomycetes: Pleosporales); Pratylenchus thornei Sher and Allen, P. vulnus Allen and Jensen (Pratylenchidae); Psila rosae (F.) (Diptera: Psilidae)	Gotoh and Ohshima 1963; Ellis and Holliday 1972; CABI 2006

Country of		Number		
Origin	QM	of QMs	Potential pests of importance ^a	References ^a
	Citrus,	1	Aonidiella citrina (Coquillett),	CABI 1997; CABI/EPPO
	Grapefruit		Unaspis yanonensis (Kuwana)	1997d; Ben-Dov et al.
			(Homoptera: Diaspididae);	2006; CABI 2006; Farr et
			"Candidatus Liberobacter asiaticum"	al. 2006
			Jagoueix <i>et al</i> . (Rhizobiales);	
			Guignardia citricarpa Kiely	
			(Ascomycetes: Dothideales)	
	Citrus, Orange	19	Alternaria citri Ellis and N. Pierce	White and Elson-Harris
			(Ascomycetes: Pleosporales);	1992; CABI/EPPO 1997d;
			Aonidiella	Plaza et al. 2004; Ben-
			citrina (Coquillett) (Homoptera:	Dov et al. 2006; CABI
			Diaspididae); Bactrocera tsuneonis	2006
			(Miyake) (Diptera: Tephritidae);	
			"Candidatus Liberobacter asiaticum"	
			Jagoueix et al. (Rhizobiales);	
			Geotrichum candidum Link	
			(Saccharomycetes:	
			Saccharomycetales)	
Japan	Citrus, Peel	1	Alternaria citri Ellis and N. Pierce	Plaza et al. 2004; CABI
			(Ascomycetes: Pleosporales);	2006
			Geotrichum candidum Link	
			(Saccharomycetes:	
			Saccharomycetales)	
	Citrus,	28	Alternaria citri Ellis and N. Pierce	White and Elson-Harris
	Tangerine		(Ascomycetes: Pleosporales);	1992; CABI/EPPO 1997d;
			Bactrocera tsuneonis (Miyake)	Plaza et al. 2004; CABI
			(Diptera: Tephritidae); "Candidatus	2006
			Liberobacter asiaticum" Jagoueix et	
			al. (Rhizobiales); Geotrichum	
			candidum Link (Saccharomycetes:	
			Saccharomycetales); Unaspis	
			<i>yanonensis</i> (Kuwana) (Homoptera:	
			Diaspididae)	
	Cucumber	3	Phytophthora melonis Katsura,	Takimoto 1941; Farr et
			Pythium cucurbitacearum Takimoto	al. 2006
			(Oomycetes: Pythiales)	
	Fruit, Fresh	4	NA	NA
	Fruit, Salad	1	NA	NA
	Garlic	1	Aceria tulipae (Keifer) (Acari:	Schneider et al. 1985;
			Eriophyidae); Delia antiqua (Meigen)	CABI 2006; Farr et al.
		1	(Diptera: Anthomyiidae); Urocystis	2006
			magica Pass. (= U. cepulae Frost)	
			(Ustilaginomycetes: Urocystales)	
	Grapes	1	Brevipalpus lewisi McGregor (Acari:	James and Whitney
			Tenuipalpidae)	1993; CABI 2006
	Guava	2	Conogethes (= Dichocrocis)	Shiraki 1952; Mani
			punctiferalis (Guenée) (Lepidoptera:	1995; Kaul and Kesar
			Pyralidae); Planococcus lilacinus	2003; Ben-Dov et al.
			(Cockerell) (Homoptera:	2006
			Pseudococcidae)	

Country of		Number		
Origin	QM	of QMs	Potential pests of importance ^a	References ^a
	Kiwi	2	Lobesia botrana (Denis and	Moleas 1988;
			Schiffermüller) (Lepidoptera:	Meijerman and
			Tortricidae)	Ulenberg 2000
	Lettuce	1	Autographa gamma (L.)	Whittle 1986;
			(Lepidoptera: Noctuidae);	CABI/EPPO 1997h;
			Chromatomyia horticola (Goureau),	Dempewolf 2004
			Liriomyza bryoniae (Kaltenbach)	
			(Diptera: Agromyzidae)	
	Medicine	1	NA	NA
	Melon	1	NA	NA
	Mustard Greens	1	NA	NA
	Onion	1	<i>Aceria tulipae</i> (Keifer) (Acari:	Schneider et al. 1985;
			Eriophyidae); Delia antiqua (Meigen)	CABI 2006; Farr et al.
			(Diptera: Anthomyiidae);	2006
			Phytophthora porri Foister	
			(Oomycetes: Pythiales); Urocystis	
			magica Pass. (= U. cepulae Frost)	
	Oniona Casa	4	(Ustilaginomycetes: Urocystales)	Cardellan 1004. Charand
	Onions, Green	1	Burkholderia cepacia (ex Burkholder)	Saddler 1994; Cho and
			Yabuuchi et al. (Burkholderiales); Stemphylium vesicarium (Wallr.)	Yu 1998; Ozawa et al.
			Simmons (Dothideomycetes:	2003; Farr et al. 2006
			Pleosporales)	
	Persimmon	3	Conogethes punctiferalis (Guenée)	Clausen 1931;
	FEISIIIIIIOII	5	(Lepidoptera: Pyralidae); Eriococcus	Tomomatsu et al. 1995;
			lagerstroemiae Kuwana (Homoptera:	Kim et al. 1997; Umeya
			Eriococcidae); Lepidosaphes cupressi	and Okada 2003; Yasuda
			Borchsenius (Homoptera:	et al. 2003; Ben-Dov et
			Diaspididae); Pestalotiopsis acaciae	al. 2006
			(Thümen) Yokoyama and Kaneko	
			(Ascomycetes: Xylariales);	
			Stathmopoda masinissa Meyrick	
			(Lepidoptera: Oecophoridae);	
			Tenuipalpus zhizhilashviliae Reck	
			(Acari: Tenuipalpidae)	
	Plant, Seedlings	1	NA	NA
	Plum	1	Adoxophyes orana (Fischer von	Shiraki 1952;
			Röeslerstamm) (Lepidoptera:	Anonymous 1958;
			Tortricidae); Carposina niponensis	Meijerman and
			(Walsingham) (= C. sasakii	Ulenberg 2000
			Matsumura) (Lepidoptera:	
			Carposinidae)	

Country of		Number		
Origin	QM	of QMs	Potential pests of importance ^a	References ^a
Japan	Potato	1	Globodera rostochiensis	Gotoh and Ohshima
			(Wollenweber) Behrens	1963; Hooker 1988;
			(Heteroderidae); Pratylenchus	Brodie 1993; CABI/EPPO
			thornei Sher and Allen	1997e; CABI 2006; Farr
			(Pratylenchidae); Ralstonia	et al. 2006
			solanacearum race 3 (Smith)	
			Yabuuchi et al. (Burkholderiales);	
			Streptomyces scabies (ex Thaxter)	
			Lambert and Loria (Actinomycetales)	
	Potato, Sweet	2	Ralstonia solanacearum race 3	CABI 2006
			(Smith) Yabuuchi <i>et al</i> .	
			(Burkholderiales)	
	Seeds	2	NA	NA
	Tomato	3	Geotrichum candidum Link	CABI/EPPO 1997g;
			(Saccharomycetes:	Nakamura et al. 2001;
			Saccharomycetales); Helicoverpa	Sharma et al. 2006
			armigera (Hübner) (Lepidoptera:	
			Noctuidae)	
	Vegetable	2	NA	NA
	Wheat Product	1	NA	NA
South Korea	Apple	2	Carposina sasakii Matsumura	Sivanesan and Waller
			(Lepidoptera: Carposinidae);	1974; Honda et al. 1988;
			Conogethes punctiferalis (Guenée)	Choi et al. 2004; Kang et
			(Lepidoptera: Pyralidae); Grapholita	al. 2004; Farr et al. 2006
			molesta (Busck) (Lepidoptera:	
			Tortricidae); Monilinia fructigena	
			Honey ex Whetzel (Ascomycetes:	
			Helotiales); Venturia inaequalis	
			(Cooke) Winter (Ascomycetes:	
			Pleosporales)	
	Banana	1	None ^d	NA
	Citrus,	2	Aonidiella citrina (Coquillett),	Catling et al. 1977; CABI
	Tangerine		Unaspis yanonensis (Kuwana)	1997; CABI/EPPO 1997a;
			(Homoptera: Diaspididae);	Watson 2005; CABI
			Guignardia citricarpa Kiely	2006; Farr et al. 2006
			(Ascomycetes: Dothideales)	
	Fruit, Fresh	1	NA	NA
	Nut, Chestnut	2	<i>Conogethes punctiferalis</i> (Guenée)	Li et al. 1989; Kang et al.
	Dorsimmer	1	(Lepidoptera: Pyralidae)	2004
	Persimmon	1	Asiacornococcus kaki (Kuwana in	Kim et al. 1997; Lee et
			Kuwana and Muramatsu) (Eriococcidae); <i>Conogethes</i>	al. 2002; Kwon and Han
			<i>punctiferalis</i> (Guenée) (Lepidoptera:	2003; Farr et al. 2006
			Pyralidae); <i>Phyllactinia kakicola</i>	
			Sawada (Ascomycetes: Erysiphales);	
			Ponticulothrips diospyrosi Haga and	
			Okajima (Thysanoptera:	
			Phlaeothripidae)	
	Potato, Sweet	1	Helicobasidium mompa Tanaka	Clark and Moyer 1988;
		1	(Urediniomycetes: Helicobasidiales)	Farr et al. 2006
	1	1	(Greaning ecces, hencobasiances)	1 411 Ct 41. 2000

Country of Origin	QM	Number of QMs	Potential pests of importance ^a	References ^a
	Tomato	2	Bactrocera depressa (Shiraki) (Diptera: Tephritidae); Mamestra brassicae (L.) (Lepidoptera: Noctuidae); Sclerotinia minor Jagger (Ascomycetes: Helotiales)	Okadome 1962; Han et al. 1994; Rojas et al. 2001; CABI 2006; Farr et al. 2006
Malaysia	Citrus, Orange	1	Aonidiella aurantii (Maskell), A. citrina (Coquillett) (Homoptera: Diaspididae); Bactrocera papayae Drew and Hancock (Diptera: Tephritidae); "Candidatus Liberobacter asiaticum" Jagoueix et al. (Rhizobiales)	Yunus and Ho 1980; White and Elson-Harris 1992; CABI/EPPO 1997a; d; Song et al. 2006
Micronesia	Fruit, Fresh	1	NA	NA
	Nut, Betel	1	NA	NA
	Nut, Betel w/ Husk	1	NA	NA
Palau	Leaves	3	NA	NA
	Nut, Betel	2	Bactrocera frauenfeldi (Schiner) (Diptera: Tephritidae)	SPC 2002a
	Nut, Betel w/ Husk	6	<i>Bactrocera frauenfeldi</i> (Schiner) (Diptera: Tephritidae)	SPC 2002a
Philippines	Apple	1	None ^e	NA
	Banana	3	Icerya aegyptiaca (Douglas), I. seychellarum (Westwood) (Homoptera: Margarodidae); Penicillium waksmanii Zaleski (Ascomycetes: Eurotiales); Tiracola plagiata (Walk.) (Lepidoptera: Noctuidae)	Weddell 1930; Beardsley 1955; CAB 1972; Alvindia et al. 2002; Ben-Dov et al. 2006
	Corn	1	<i>Conogethes punctiferalis</i> (Guenée) (Lepidoptera: Pyralidae); <i>Helicoverpa</i> <i>armigera</i> (Hübner) (Lepidoptera: Noctuidae)	CABI/EPPO 1997g; CABI 2006
Philippines	Fruit, Fresh	1	NA	NA
	Mango	3	Aonidiella citrina (Coquillett) (Homoptera: Diaspididae); Bactrocera occipitalis (Bezzi), B. philippinensis Drew and Hancock (Diptera: Tephritidae); Sternochetus frigidus (F.) (Coleoptera: Curculionidae)	Hill 1983; White and Elson-Harris 1992; Basio et al. 1994; CABI/EPPO 1997a
	Onions, Green	1	Liriomyza huidobrensis (Blanchard) (Diptera: Agromyzidae); ^f Peronospora destructor (Berk.) Casp. (= P. schleideni Unger) (Oomycetes: Peronosporales); Urocystis cepulae Frost (Ustilaginomycetes: Urocystales)	CAB 1978; 1984; CABI/EPPO 1997i; CABI 2002; Farr et al. 2006
	Potato, Sweet	1	<i>Fusarium pallidoroseum</i> (Cooke) Sacc. (Ascomycetes: Hypocreales)	Ray and Ravi 2005; Farr et al. 2006

Country of Origin	QM	Number of QMs	Potential pests of importance ^a	References ^a
	Rice Straw	1	Sclerotium oryzae Catt.	Cintas and Webster
			(Basidiomycetes: Agaricales)	2001; Farr et al. 2006
	Taro	2	Caliothrips striatopterus (Kobus) (Thysanoptera: Thripidae); Phyllosticta colocasiae Höhn. (Ascomycetes: Dothideales); Taro feathery mosaic virus (= taro	Palomar et al. 1983; Reyes and Rillon 1994; CABI 2006; Farr et al. 2006; Hoddle et al. 2006
			feathery mottle virus?) (Potyviridae)	
Russia	Tomato	1	Helicoverpa armigera (Hübner) (Lepidoptera: Noctuidae); Monilinia fructigena Honey ex Whetzel (Ascomycetes: Helotiales)	Schlosser 1975; CABI/EPPO 1997g; CABI 2000; Talekar et al. 2006
Singapore	Apple	1	None ^g	NA
	Banana	1	<i>Bactrocera carambolae</i> Drew and Hancock, <i>B. papayae</i> Drew and Hancock (Diptera: Tephritidae)	White and Elson-Harris 1992; Drew and Hancock 1994
Tahiti	Banana	1	Bactrocera kirki (Froggatt), B. tryoni (Froggatt) (Diptera: Tephritidae); Icerya aegyptiaca (Douglas), I. seychellarum (Westwood) (Homoptera: Margarodidae)	Beardsley 1955; Leblanc and Putoa 2000; Ben- Dov et al. 2006
	Citrus, Tangerine	1	Bactrocera kirki (Froggatt), B. tryoni (Froggatt) (Diptera: Tephritidae)	Leblanc and Putoa 2000
	Kiwi	1	Aonidiella aurantii (Maskell) (Homoptera: Diaspididae)	CAB 1968; Morton 1987
	Lettuce	1	Icerya seychellarum (Westwood) (Homoptera: Margarodidae)	Ben-Dov et al. 2006; CABI 2006
	Plum	1	<i>Bactrocera tryoni</i> (Froggatt) (Diptera: Tephritidae)	White and Elson-Harris 1992; Leblanc and Putoa 2000
	Seeds	1	NA	NA
Taiwan	Plant, w/o Roots	1	NA	NA
Thailand	Banana	3	Bactrocera correcta (Bezzi), B. papayae Drew and Hancock (Diptera: Tephritidae); Icerya aegyptiaca (Douglas), I. seychellarum (Westwood) (Homoptera: Margarodidae)	Beardsley 1955; White and Elson-Harris 1992; Allwood et al. 1999; Ben-Dov et al. 2006
	Bulb, Plant/Flower	1	NA	NA
	Citrus, Orange	1	Aonidiella aurantii (Maskell), A. citrina (Coquillett) (Homoptera: Diaspididae); Bactrocera papayae Drew and Hancock, B. zonata (Saunders) (Diptera: Tephritidae); "Candidatus Liberobacter asiaticum" Jagoueix et al. (Rhizobiales)	White and Elson-Harris 1992; CABI/EPPO 1997d; Ben-Dov et al. 2006

Country of		Number		
Origin	QM	of QMs	Potential pests of importance ^a	References ^a
	Mangosteen	1	Bactrocera carambolae Drew and Hancock, B. papayae Drew and Hancock (Diptera: Tephritidae); Exallomochlus hispidus (Morrison), Hordeolicoccus nephelii (Takahashi) (= Phenacoccus nephelii Takahashi), Pseudococcus aurantiacus Williams (Homoptera: Pseudococcidae); Pestalotiopsis flagisettula (Guba) Stey. (Ascomycetes: Xylariales)	White and Elson-Harris 1992; Allwood et al. 1999; Lim and Sangchote 2003; Williams 2004; Ben-Dov et al. 2006; PIN 309 ^h
	Mushroom	1	NA	NA
	Plant	1	NA	NA
Thailand	Rice Straw	1	Phoma leveillei Boerema and Bollen (Ascomycetes: Pleosporales)	Kinsey 2002
Tonga	Coconut, Plant	1	Dysmicoccus cocotis (Maskell) (Homoptera: Pseudococcidae); Icerya seychellarum (Westwood) (Homoptera: Margarodidae); Tirathaba rufivena (Walker) (Lepidoptera: Pyralidae)	Zelazny 1985; FAO 1987; Ben-Dov et al. 2006
	Guava	1	Aonidiella aurantii (Maskell) (Homoptera: Diaspididae); Bactrocera facialis (Coquillett), B. kirki (Froggatt), B. passiflorae (Froggatt), B. xanthodes (Broun) (Diptera: Tephritidae)	White and Elson-Harris 1992; Ben-Dov et al. 2006
United Kingdom	Apple	1	Acetobacter pasteurianus (Hansen) Beijerinck and Folpmers (= Pseudomonas pomi Cole) (Clostridiales); Cydia pomonella (L.)	Carter 1984; Bradbury 1986
Vietnam	Citrus, Orange	1	Aonidiella aurantii (Maskell) (Homoptera: Diaspididae); Bactrocera tsuneonis (Miyake) (Diptera: Tephritidae); "Candidatus Liberobacter asiaticum" Jagoueix et al. (Rhizobiales); Xanthomonas axonopodis pv. citri (Hasse) Vauterin et al. (Xanthomonadales)	White and Elson-Harris 1992; CABI/EPPO 1997b; d; k; Ben-Dov et al. 2006
	Leaves, Infested	1	NA	NA
	Nut, Betel	1	Pestalotiopsis palmarum (Cooke) Steyaert (Ascomycetes: Xylariales)	Mordue and Holliday 1971; Farr et al. 2006
	Pear	1	Erwinia amylovora (Burrill) Winslow et al. (Enterobacteriales)	CAB 1979; Cao-Van and Chau 1999
	Seeds	1	NA	NA

¹ Notes:

2 ^a NA: Information not available or not applicable.

3 ^b There is no citrus production in Germany (Lieberz 2005).

4 ^c There appears to be little or no production of this commodity in Guam (e.g., Morton 1987; NASS 2007).

- 5 ^d There appears to be little or no banana production in Korea (FAO 2006a).
- 6 ^e There appears to be little or no apple production in the Philippines (FAO 2006a).

- ^f Records for Hawai'i are considered misidentifications of a related species, L. langei Frick (Scheffer and and Lewis 2001).
- 3 ^g There appears to be little or no apple production in Singapore (FAO 2006b).
- 4 h Records from the APHIS-PPQ Port Information Network (PIN 309) database. Last access: May 2007.
- 5

6 Table B5-6 Plant Pests Intercepted by the Hawai'i Department of Agriculture on the Carry-7 on Baggage of Airline Passengers Coming from the U.S. Mainland, 1995-2006

Pest TaxonScientifAcaridaeTyrophagusAgromyzidaeCerodonthaAleyrodidaeBemisia tabaParaleyrodes	forsalis 1 ci 1 minei 1 us 1
AgromyzidaeCerodonthaAleyrodidaeBemisia taba	forsalis 1 ci 1 minei 1 us 1
Aleyrodidae Bemisia taba	ci 1 minei 1 us 1
	minei 1 us 1
,	<i>us</i> 1
Anthocoridae Orius insidios	
Anthomyiidae Delia radicur	1 2
Anyphaenidae Anyphaena s	
Anystidae Unknown sp	2
Aphelinidae Aphelinus as	
Coccophagus	
Aphididae Aphis fabae	1
Aphis sp.	1
Brachycaudu	s cardui 2
Brevicoryne	
Cerataphis o	
Chaetosipho	
Macrosiphur	
Melanaphis	
Myzus sp.	1
Rhopalosiph	ım maidis 1
Rhopalosiph	
Schizaphis gr	-
Sitobion lute	
Unknown sp	1
	hora humboldti ? 1
Wahlgreniell	
Araneidae Unknown sp	2
Arctiidae Unknown sp	2
Bedellidae Unknown sp	2
Berytidae Acanthophys	<i>a</i> sp. 1
Blatellidae Blatella gern	anica 1
Blattella sp.	1
Blattidae Unknown sp	2
Braconidae Unknown sp	2
Bradybaenidae Bradybaena	
Bradybaena	
Carcinophoridae Euborellia ar	· · · · · · · · · · · · · · · · · · ·
Cerambycidae Neoclytus ac	uminatus 1

		Number of Times
Pest Taxon	Scientific Name of Pest	Intercepted
	Plectromerus deutipes	1
Chloropidae	Unknown sp.	1
Chrysomelidae	Diabrotica sp.	1
	Diabrotica u. undecimpunctata	1
	Glyptina sp.	1
	Microtheca ochroloma	1
	Unknown sp.	1
Cicadellidae	Unknown sp.	2
Cimicidae	Cimex lectularius	1
Clubionidae	Clubiona sp.?	1
Coccidae	Coccus hesperidium	4
	Milriscutulus sp.	1
	Saisettia oleae	1
	Saissetia coffeae	5
	Saissetia sp.	1
	Unknown sp.	1
Coccinellidae	Coccinella californica	1
	Hippodamia californica	1
	Hippodamia convergens	3
	Mulsantina picta	1
	Scymnus sp.	1
	Unknown sp.	2
Coreidae	Chelinidea vittiger	1
	Unknown sp.	1
Cucujidae	Ahasversus advena	2
Curculionidae	Brachyderinae	1
	Otidocephalinae	1
	Achrastenus griseus	1
	Otiorhynchus sp.	1
	Unknown sp.	3
Dermestidae	Anthrenus verbasci	1
	Trogoderma glabrum	1
Diaspididae	Abgrallaspis cyanophylli	1
	Aondiella aurantii	24
	Aspidiotus nerii	3
	Chionaspis pinifoliae	1
	Chrysomphalus aonidum	3
	Diaspdiotus pernicious	1
	Diaspis boisduvalii	1
	Lepidosaphes beckii	7
	Selenaspis articulatus	1
	Unknown sp.	1
Diptera	Unknown sp.	1
Drosophilidae	Unknown sp.	3
Dysderiidae	Unknown sp.	1
Elateridae	Agrypninae	1

Pest Taxon	Scientific Name of Pest	Number of Times Intercepted
Encyrtidae	Anagyrus sp.	1
	Unknown sp.	1
Entomobryidae	Unknown sp.	1
Forficulidae	Forficula auricularia	1
	Unknown sp.	1
Formicidae	Camponotus sp.	2
	Crematogaster sp.	1
	Dolichoderus sp.	1
	Formica sp.	1
Formicidae	Linepithema humile	25
	Leptogenys falcigera	1
	Leptothorax muscorum	1
	Monomorium destructor	1
	Paratrechina longicornis	1
	Pheidole sp.	2
	Plagiolepis alluaudi	1
	Solenopsis geminata	1
	Solenopsis molesta	1
Gelechiidae	Anarsia lineatella	1
Gracillaridae	Marmara gulosa	15
	Marmara sp.	1
Gryllidae	Nemobiinae	1
	Acheta domestica	2
Helicidae	Helix aspersa	2
Hemerobiidae	Unknown sp.	1
Ichneumonidae	Unknown sp.	1
Ixodidae	Amblyomma sp.	1
	Dermacentor variabilis	1
Labiidae	Unknown sp.	1
Lampyridae	Photinus sp.	2
Largidae	Largus sp.	1
Latridiidae	Unknown sp.	2
Leiodidae	Agathidium sp.	1
Linyphiidae	Unknown sp.	4
Liposcelidae	Liposcelis sp.	1
Lumbicidae	Fiscenia foetida	1
Lygaeidae	Cnemodus sp.?	2
70	unknown	1
Miridae	Diplozona collaris	1
	Lygus sp.	1
	Unknown sp.	3
Mordellidae	Unknown sp.	1
Mycetophagidae	Typhaea stercorea	3
Nabidae	Nabis sp.	1
Nitidulidae	Carpophilus sp.	2
-	Haptoncus mundus	1

Pest Taxon	Scientific Name of Pest	Number of Times Intercepted
	Unknown sp.	5
Noctuidae	Agrotis ipsilon	1
	Autograph californica	1
	Euxoa auxiliaris	2
	Helicoverpa zea	15
	Unknown sp.	3
None	None	1
Oonopiidae	Unknown sp.	1
Oribatida	Unknown sp.	1
Oxychilidae	Ocychilus alliarius	1
	Oxychilus sp.	1
Pentatomidae	Brochymena arborea	1
	Brochymena cariosa	1
Phalangidae	Unknown sp.	1
Phlaeothripidae	Unknown sp.	1
Phoridae	Megaselia sp.	1
Pseudococcidae	<i>Ferrisia consobrina</i>	1
	Planococcus citri	5
	<i>planococcus</i> sp.	1
	Pseudococcus affinis	10
	Pseudococcus calceolariae	3
	Pseudococcus longispinus	18
	Pseudococcus sp.	10
	Pseudococcus viburni	13
	Unknown sp.	1
	Unknown sp.	1
Psocidae	Unknown sp.	3
Pyralidae	Amyelois transitella	1
i yrunduc	Cactoblastis cactorum	1
	Galleria mellonela	1
	Ostrinia nubilalis	5
	Plodia interpunctella	2
	Unknown sp.	1
Pyrrhocoridae	Dysdercus sp.	1
Reduviidae	Haematoloecha rubescens	1
neuumaae	Unknown sp.	2
Rhopalidae	Arhyssus sp.	1
opunduc	Leptocoris trivittatus	1
Salticidae	Salticus sp.	1
Scarabaeidae	Protaetia orientalis	1
Sciaridae	Unknown sp.	1
Scolytidae	Unknown sp.	1
Staphylinidae	Unknown sp.	3
Succineidae	Succinea sp.	1
Syrphidae	Syrphus sp.	1
Tenebrionidae	Alphitobius diaperinus	1
TETTEDITUTIUAE	Aiphitobius uluperinus	1

		Number of Times
Pest Taxon	Scientific Name of Pest	Intercepted
	Blapstinus histricus	1
	Tenebrio molitor	1
	Zophobas sp.	1
Tenuipalpidae	Tenuipalpus pacificus	1
Tetranychidae	Tetranychus sp.	1
Theridiidae	Unknown sp.	1
Thomisidae	Coriarachne versicolor	1
Thripidae	Chirothrips sp. (poss. manicatus)	
		1
	Frankliniella occidentalis	3
	Heliothrips haemorrhoidalis	2
	Thrips sp.	1
Thripidae	Thrips tabaci	1
Tineidae	Unknown sp.	1
Tipulidae	Unknown sp.	2
Tortricidae	Cydia deshaisiana	10
	Cydia pomonella	3
	Spilonota ocellana	1
	Unknown sp.	5
Vespidae	Vespula squamosa	1
Zonitidae	Retinella sp.	1

1 A17 CARGO

- 2 This chapter summarizes statistics on foreign and domestic imports of fresh agricultural commodities
- 3 into Hawai'i and discusses them in the context of the associated pest risk. It should be noted that data
- 4 used to develop this section does not necessarily reflect the current situation. The most recent data
- 5 sources used for this section are from a 2007 compilation.
- 6 As Hawai'i is an island state, both international and domestic cargo arrives either by ship or —to a much
- 7 lesser degree—by aircraft. Approximately 80% of all goods (agricultural and non-agricultural) in Hawai'i
- 8 have to be imported, and 98% of these arrive in ocean vessels (Figures B6-1 and B6-2) (HDBEDT 2005a;
- 9 Hawai'iWeb 2007). According to official statistics, Hawai'i received 4.5 million tonnes of sea cargo from
- 10 domestic trade and 8 million tonnes from foreign trade in 2005 (U.S. Army Corps of Engineers 2005b).
- 11 However, these numbers do not tell the whole story, as the overwhelming majority of all foreign cargo is
- 12 not shipped from the exporting country directly to Hawai'i, but makes entry on the U.S. mainland first
- and is then shipped from there to Hawai'i as domestic cargo (Kosciuk 2007). Information on the true
- origin of much of this cargo gets lost. Furthermore, on arrival in Hawai'i, it becomes subject to a
- 15 different set of phytosanitary inspections than directly-shipped foreign cargo. This is because all foreign
- 16 imports are cleared by the DHS CBP at Honolulu Harbor or HNL on the island of Oahu (Kosciuk 2007),
- 17 whereas domestic shipments (including shipments of foreign origin arriving from the U.S. mainland) are
- 18 cleared by the HDOA. HDOA clears cargo at the following locations: Honolulu Harbor and HNL; Hilo
- 19 Harbor, Kawaihae Harbor, Hilo International Airport, and Kona International Airport at Keahole on the
- 20 island of Hawai'i; Kahului Harbor and Kahului Airport on the island of Maui; and Nawiliwili Harbor and
- 21 Lihue Airport on the island of Kauai (HDOA 2007b).

22



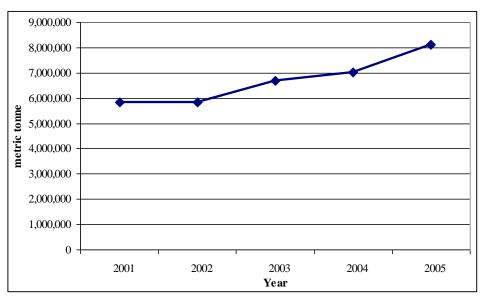
23

Source: Hawai'i Department of Transportation, http://www.hawaii.gov/dot/publicaffairs/index.htm

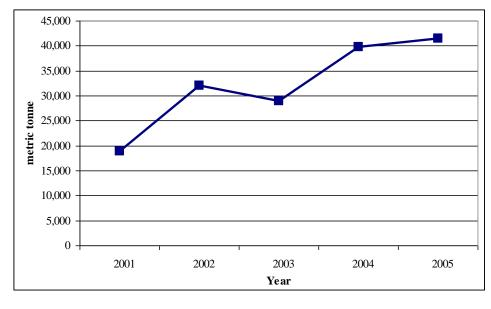
- 26
- 27 The volume of foreign imports to Hawai'i has been increasing over recent years (Figure B6-2) (HDBEDT
- 28 2005a). The majority of all containerized cargo enters Hawai'i through Honolulu Harbor (Table B6-1)

- 1 (HDOT 2006), which, in 2005, received 4,395 inbound vessels ranging in draft²³ and type (e.g., dry cargo,
- 2 tanker, tow or tug). Of these, only 444 were of foreign origin, whereas 3,951 arrived from the U.S.
- 3 mainland (Table A17-1) (U.S. Army Corps of Engineers 2005a); not all of them were carrying commercial
- 4 cargo. One source reported that in 2005 the harbor received 1,121 overseas vessels carrying commercial
- 5 cargo (HDBEDT 2005a).
- 6 Most of the commercial cargo arriving by aircraft makes entry at HNL (Table A17-2), which receives the
- 7 bulk of both foreign and domestic air cargo, as well as foreign and domestic air mail (HDBEDT 2005a;
- 8 Kosciuk 2007). In 2005, over 9,000 international flights carried freight into the state, 94% of which was
- 9 received at HNL (Bureau of Transportation Statistics 2006); no statistics were available on the number of
- 10 domestic flights. Of domestic freight arriving in 2005, 94% entered through HNL (Table B6-2) (Bureau of
- 11 Transportation Statistics 2007).

12Figure A17-1: Foreign Cargo (in Tonnes) Arriving in Hawai'i between 2000 and 2005 via13Maritime Vessels (top) and Aircraft (bottom)



²³ Draft is defined as the depth of water necessary to float a vessel, and is usually measured in feet (U.S. Army Corps of Engineers, Navigation Data Center, U.S. Waterway Data, Data Dictionary, available at http://www.iwr.usace.army.mil/NDC/data/dictionary.htm. Last accessed 22 June 2007.)



- 1
- 2

3

Source: HDBEDT 2005a

4 **Table A17-1:** Foreign and Domestic Commercial Traffic Arriving at Hawai'ian Maritime Ports 5 **in 2005**

	Number of Vessels Inbound ^a				onnes) ⁶	Total Cargo
Harbor	Foreign	Domestic	Inbound	Foreign	Domestic	(tonnes)
Honolulu	444	3,951	4,395	5,625,453	12,440,224	18,065,677
Hilo	92	887	979	23,587	1,787,154	1,810,741
Kawaihae	5	872	877	0	2,010,321	2,010,321
Kahului	30	1,390	1,420	69,853	3,678,634	3,748,487
Barbers Point	73	1,264	1,337	1,956,798	3,601,523	5,558,321
Nawiliwili	79	659	738	1,814	1,791,690	1,793,504
Grand total	723	9,023	9,746	7,677,505	25,309,546	32,987,051

Source: U.S. Army Corps of Engineers 2005a

7 a Inbound self-propelled and non-self-propelled vessels, which include dry cargo, tanker, and tow or tug vessels
 8 ranging in draft.

9 ^b Cargo includes agricultural and non-agricultural freight. Numbers were rounded.

10

6

1	Table A17-2:	Number of Aircraft and Passengers, and Amount of Cargo and Mail Arriving at
2		Hawai'ian Airports in 2005

	Number of Aircraft		Number of Passengers		Cargo (tonnes) ^f		Mail (tonnes) ^f	
Airport	Foreign Origin ^{a, c}	Domestic Origin	Foreign Origin ^{b, c}	Domestic Origin ^{d, e}	Foreign Origin ^c	Domestic Origin ^{d, e}	Foreign Origin [°]	Domestic Origin ^{d, e}
Honolulu	8,899	NA	2,067,067	781,897	63,736	42,919	354	4,696
Kahului	399	NA	52,741	315,530	4	2,191	0	0.24
Kona	389	NA	84,585	96,353	935	355	0	0.05
Grand								
Total	9,687	NA	2,204,393	1,193,780	64,675	45,465	354	4,696.29

3 NA Information not available.

4

5

6

12

Flights into Hickam Air Force Base and Marine Corps Base Hawai'i were excluded. The total number of aircraft that carried freight was 9,116, of which 8,912 carried both freight and passengers and 204 carried freight only. The number of domestic flights was not available.

7 ^b Passengers in transit (100,172 passing through Honolulu International Airport) were excluded.

8 ^c Data source: Bureau of Transportation Statistics (2006).

9 ^d Data source: Bureau of Transportation Statistics (2007).

10 ^e Inter-island aircraft were excluded.

11 ^f Cargo includes agricultural and non-agricultural freight. Numbers were rounded.

13 When evaluating the risk of pest introduction through the import of agricultural commodities, it is useful

14 to know the country of origin and the quantity of arriving commodities, as well as the types of pests

associated with them and the likelihood that these pests are present on them. For this analysis, it was

16 impossible to obtain much of this information due to a lack of suitable or reliable data.

Agricultural commodity imports from foreign origins are recorded by CBP in the USDA-APHIS-PPQ Fruit
 and Vegetables database (AQAS 2007). This database contains information on the type of commodity

19 imported, number of shipments, quantity (with unit of measure), and country of origin. This database

20 records only imports from foreign countries that have first made entry at a U.S. port; these imports, now

classified as domestic (as mentioned above), fall outside the scope of the database. Beyond its scope are

also all non-agricultural shipments (which nevertheless may present a considerable risk by harboring

hitchhiking pests or pests in WPM; see Chapters B7 and B8). Regarding the quantity of commodity

imports, the unit of measure differs depending on the commodity type. For example, for cut flowers the

unit is usually number of stems, and more rarely kilograms; the unit is also kilograms for fruits and

vegetables, whereas for propagative material, it may be number of plant units, or number of flasks. As

27 these units are not interconvertable, any quantitative comparison among commodity types becomes

impossible. The situation is even more difficult regarding number, size, and commodity type in domestic

- 29 shipments, for which barely any information exists.
- 30 Although a greater number of shipments of agricultural commodities arrives in Hawai'i by aircraft as
- 31 compared to maritime transport, these shipments are typically smaller in volume and weight as
- 32 compared to agricultural shipments arriving by sea (discussed in more detail below) (AQAS 2007).
- Comparisons among the numbers of shipments from foreign origin entering Hawai'i does not take into
- 34 account the size or weight of the shipment. For example, cut flower shipments accounted for about half
- of the agricultural shipments entering Hawai'i from foreign origin, yet these shipments are in general

- 1 smaller (shipments varied from fewer than 100 stems to over 1,000 stems) than fruit and vegetable and
- 2 propagative plant shipments.
- 3 For pest interceptions on foreign shipments, a database, Pest ID, is maintained by APHIS-PPQ (USDA
- 4 2007a). From this database, it is possible to determine the kinds of pests that have been intercepted.
- 5 However, the information cannot be used for quantitative analysis because only pest interceptions are
- 6 recorded, leaving the number of inspected units and the inspection procedures unknown. Once a
- 7 quarantine pest is found in a commodity, the inspection is usually terminated, so that the severity of the
- 8 infestation, as well as additional pest species that may be present, remain unknown. Of special
- 9 relevance to this analysis is the fact that foreign shipments undergo phytosanitary inspection at the U.S.
- 10 port of first entry; this means that pest interceptions on foreign shipments that make entry at a U.S.
- 11 mainland port before being shipped to Hawai'i are recorded in the database under the name of that
- 12 port, making it impossible to identify them as ultimately being destined for Hawai'i.
- 13 Pest interceptions made by HDOA are recorded in one of two databases maintained by the HDOA Plant
- 14 Quarantine Branch (HDOA 2007c). These interceptions pertain to domestic shipments almost
- exclusively; however, on occasion, HDOA inspects shipments of foreign origin, and, if interceptions are
- 16 made, they are recorded in the same databases. One database contains records for pathogens, the
- 17 other stores records for arthropods (Oishi 2007).

18 A17.1 FOREIGN IMPORTS

- 19 This section provides an overview of shipments of fresh agricultural commodities imported into Hawai'i
- 20 from foreign origins between January 1, 2004 and December 31, 2006. It should be noted that the data
- 21 presented here are an incomplete reflection of the actual import situation, because foreign imports are
- commonly cleared at a port-of-entry on the U.S. mainland before proceeding to Hawai'i (Kosciuk 2007).
- 23 The commodities involved may undergo repackaging, and are often combined with commodities
- 24 produced in the United States (Kosciuk 2007), making it difficult to determine their true origin.
- 25 Such practices allow trade to circumvent the commodity risk assessment process (e.g., USDA 2000), the
- 26 purpose of which is to identify and mitigate pest risks associated with foreign imports. Perhaps for
- 27 reasons of expedience, Hawai'i is often neglected when risks to the United States associated with
- 28 importation of foreign commodities are assessed. Any rules or regulations resulting from these
- assessments are likely not to pertain to Hawai'i, and the commodities are not permitted to be imported
- directly into the state. However, under current practices, a commodity that was deemed a low pest risk
- for the U.S. mainland, although representing a high risk for Hawai'i, would be enterable into the
- 32 mainland without undergoing any phytosanitary treatments, and subsequently could be sent on to
- 33 Hawai'i as part of a domestic shipment.
- 34 Between 2004 and 2006, almost 22,000 shipments of fresh agricultural commodities for consumption
- 35 (an average of approximately 7,000 shipments/year) arrived from 56 different countries at Hawai'ian
- 36 ports-of-entry (AQAS 2007). During this period, the number of shipments imported increased for each
- 37 major commodity category (Figure B6-3). Nearly 330 of these consignments were destroyed or re-

- 1 exported due to the presence of an actionable pest, a contaminant, or a discrepancy with the
- 2 phytosanitary certificate.

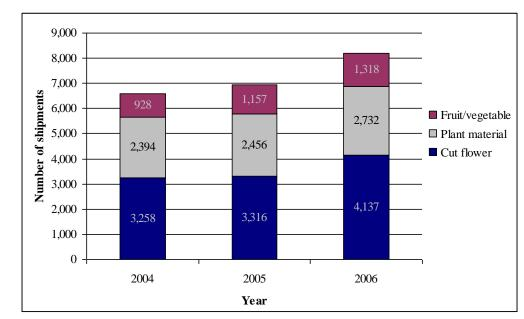


Figure B6-3: Shipments of Fresh Agricultural Commodities Imported into Hawai'i between
 2004 and 2006, by Commodity Type

5

7

6

Source: AQAS 2007

Thailand, Japan, Indonesia, Canada, and Taiwan accounted for 90% of all incoming foreign agricultural
shipments (Figure A17-4). In addition to these nations, each of the following countries exported 100 or

10 more agricultural shipments to Hawai'i: Australia, China, the Cook Islands, Fiji, Malaysia, New Zealand,

the Philippines, Singapore, and South Korea. This comparison does not take into account the quantities

of the commodities received, as an inconsistency of units made a comparison across commodity types
 impossible (Figure B6-5) (AQAS 2007). Thailand accounted for 54% of the total number of foreign

agricultural shipments; Japan, Indonesia, Canada, and Taiwan accounted for approximately 13%, 11%,

15 9%, and 3% of the agricultural shipments, respectively. The other 49 countries or territories exporting to

16 Hawai'i each accounted for less than 1% of the number of agricultural shipments (AQAS 2007).

17 Of the total number of agricultural shipments of foreign origin imported into Hawai'i, about half were

18 cut flowers originating from twelve countries (Figure A17-6). The majority of them (94%) came from

19 Thailand, with Japan and the Cook Islands each accounting for about 2%. The nine other countries, from

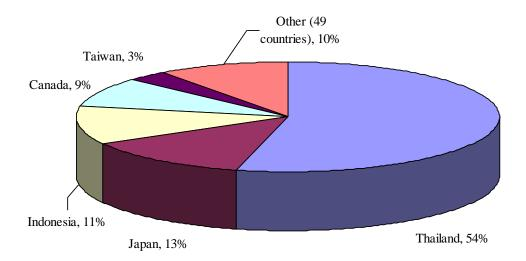
20 which cut flowers were imported, each accounted for less than 1% of the shipments. All cut flower

21 shipments arrived by aircraft (AQAS, 2007).

- 22 Shipments of propagative material, originating in 47 different countries, accounted for 35% of the total
- number of agricultural shipments imported from foreign origins (Figure A17-6). The majority of these
- shipments came from Indonesia (about 30%), Canada (about 26%), and Thailand (about 23%), whereas

- 1 Taiwan and Singapore accounted for 6% and 3%, respectively. The other 42 countries and territories
- 2 each accounted for less than 2% of the total number of shipments. The majority of the propagative
- 3 material shipments (about 90%) entered Hawai'i by aircraft (AQAS 2007).
- 4 Shipments of fruits and vegetables, originating in 15 different countries, accounted for about 16% of the
- 5 agricultural shipments imported from foreign areas (Figure A17-5). The majority of these shipments
- 6 (about 75%) came from Japan. China, Fiji, New Zealand, South Korea, and Taiwan each contributed
- 7 between 3% and 7% of the imports. The other nine countries, from which fruit and vegetables were
- 8 imported, each accounted for less than 1% of the shipments. Most of these shipments (about 84%)
- 9 arrived via aircraft (AQAS 2007).

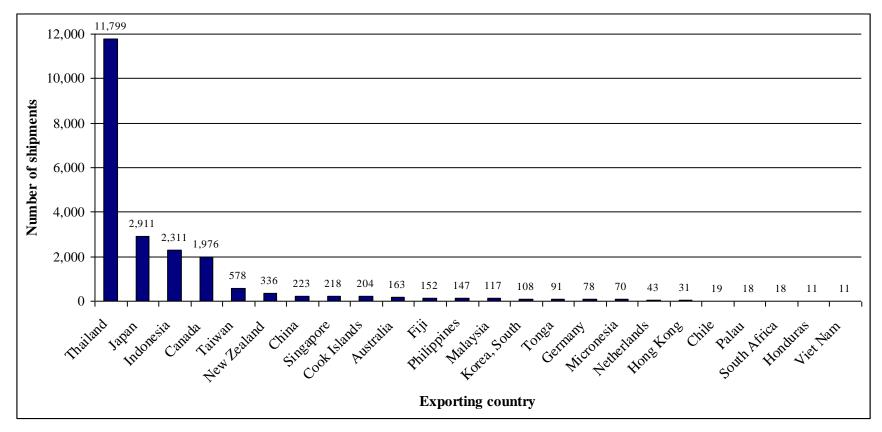
10Figure A17-4. Thailand, Japan, Indonesia, Canada, and Taiwan Accounted for 90% of the Fresh11Agricultural Shipments Entering Hawai'i between 2004 and 2006



12

13 Source: AQAS 2007

Figure A17-5: Number of Shipments (Air and Maritime) of Fresh Agricultural Commodities Exported to Hawai'i between January 2004 and December 2006

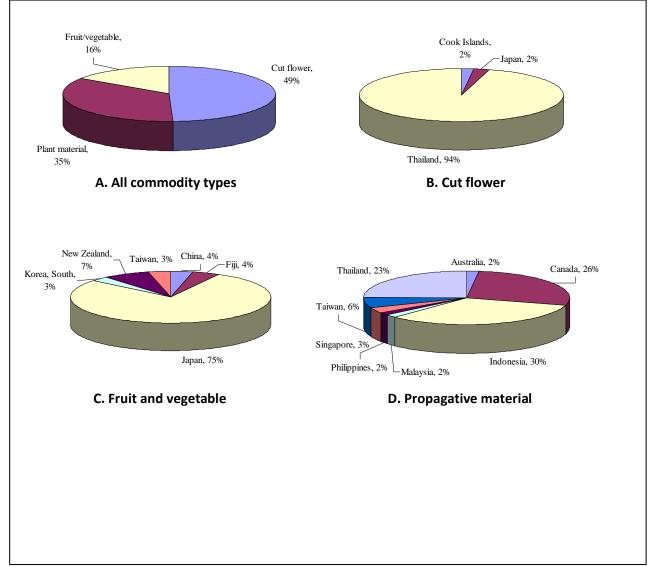


3

4 Source: AQAS 2007

5 Note: Only countries that shipped a total of ten or more shipments during this period are included.

1 Figure A17-6: Number of Shipments of Fresh Agricultural Commodities of Foreign Origin



Imported into Hawai'i, January 1, 2004 to December 31, 2006

- 3 Source: AQAS 2007
- 4 A=Percentage of shipments by commodity type.
- 5 B=Percentage of cut flower shipments by country of origin.
- 6 C=Percentage of fruit and vegetable shipments by country of origin.
- 7 D=Percentage of propagative material shipments by country of origin.
- 8 9
- A17.1.1 Imports from Thailand
- 10 Fifty-four percent (54%) of the agricultural shipments arriving in Hawai'i between 2004 and 2006
- originated in Thailand (Figure A17-4). All of these shipments arrived by aircraft (AQAS 2007). Cut
- 12 flowers, mostly orchids (*Dendrobium* spp.), accounted for 85% of the shipments from Thailand. Most of

- 1 the remaining 15% of the shipments contained over 100 different genera of plant propagative material.
- 2 Fruit and vegetable shipments (mostly fresh mushrooms) accounted for less than 1% of the shipments
- 3 (See Tables A25-1 and A25-2, at the end of this document).
- 4 During the same period, 229 reportable²⁴ pests were intercepted by CBP on agricultural commodities
- 5 from Thailand (Tables A25-1 and A25-2) (USDA 2007a). Of these interceptions, 215 (94%) were on cut
- 6 flowers, mostly orchids (*Dendrobium* spp.). The mollusc, *Succinea tenella* Morelet (Stylommatophora:
- 7 Succineidae), was the most commonly intercepted reportable pest from Thailand, entering on cut flower
- 8 shipments of *Dendrobium* spp. and other species in the orchid family (Orchidaceae). (This snail was also
- 9 the pest most frequently intercepted on agricultural cargo of foreign origin, in general, entering
- 10 Hawai'i.) Other reportable or actionable²⁵ pests intercepted included: *Spodoptera litura* (Fabricius)
- 11 (Lepidoptera: Noctuidae) on cut flowers of *Dendrobium* spp., other species of Orchidaceae, and the
- 12 lotus, Nelumbo nucifera Gaertn.; Thrips palmi Karny (Thysanoptera: Thripidae) (which is established in
- 13 Hawai'i) (Nishida 2002) on cut flowers of *Dendrobium* spp.; and *Sinoxylon conigerum* Gerstaeker
- 14 (Coleoptera: Bostrichidae) (also established, but actionable, in Hawai'i) on various non-agriculture items.

15 A17.1.2 Imports from Japan

- 16 Thirteen percent (13%) of the agricultural shipments arriving in Hawai'i between 2004 and 2006
- 17 originated in Japan (Figure A17-4). The majority of the shipments (95%) arrived by aircraft (AQAS 2007).
- 18 Twenty-six different fruit and vegetable commodities accounted for 88% of the total shipments
- 19 exported from Japan. Cut flowers of 6 plant genera and other plant material of 40 genera accounted for
- approximately 9% and 3%, respectively, of the agricultural shipments from Japan (Tables A25-1 and A25-
- 21 2).
- 22 All of the 14 reportable insect pests intercepted on agricultural cargo from Japan between 2004 and
- 23 2006 occurred in air shipments (USDA 2007a). Most of the pests were identified only to the family level.
- 24 Pests in the orders Lepidoptera and Thysanoptera, the families Aphididae, Plutellidae, Pyralidae
- 25 (Pyraustinae), Syrphidae, and Tortricidae, and the genera *Delia* and *Listroderes* were intercepted on
- 26 shipments of *Raphanus* (radish). A species belonging to the Crambidae (Pyralidae auct.) was intercepted
- on a single shipment of cucumber, *Cucumis sativus*. Consignments of *Solanum* spp. harbored pests in the
- 28 Aphididae and Thripidae (Tables A25-1 and A25-2).

29 A17.1.3 Imports from Indonesia

- 30 Eleven percent (11%) of the agricultural shipments arriving in Hawai'i between 2004 and 2006
- 31 originated in Indonesia (Figure A17-4). Almost all of these shipments contained plant material, with over
- 32 100 genera being represented. Two shipments of lumber products (less than 1% of the total shipments
- from Indonesia) were exported to Hawai'i (Tables A25-1 and A25-2) (AQAS 2007).
- All but 1 of the 83 reportable pests intercepted on agricultural shipments from Indonesia were found in air cargo; only *Cryptotermes* sp. (Isoptera: Kalotermitidae) was found in maritime cargo, in a shipment of

²⁴ A reportable pest is one for which USDA–APHIS–PPQ may or may not require a treatment.

²⁵ An actionable pest is one for which PPQ always requires treatment.

- 1 Tectona grandis L. f. (teak). Species of Colletotrichum, Phoma, and Cercospora were commonly
- 2 intercepted fungal pathogens. A majority of the insect pests were not identified to the genus level; they
- 3 included pests in the Aleyrodidae, Aphididae, Pseudococcidae, other Homoptera, and Tortricidae.
- 4 Succinea sp. and other unidentified molluscs were also intercepted on agricultural shipments from
- 5 Indonesia (Tables A25-1 and A25-2) (USDA 2007a).

6 A17.1.4 Imports from Canada

7 Nine percent (9%) of the agricultural shipments arriving in Hawai'i between 2004 and 2006 originated in

8 Canada (Figure A17-4). These shipments contained mainly plant material (about 100 genera, accounting

9 for 98% of Canada's agricultural shipments), with the remaining 2% being fruit and vegetables (Tables

- 10 A25-1 and A25-2) (AQAS 2007).
- No reportable or actionable pests were intercepted on cargo coming from Canada between 2004 and
 2006 (USDA 2007a).

13 A17.1.5 Imports from Taiwan

14 Three percent (3%) of the agricultural shipments arriving in Hawai'i between 2004 and 2006 originated

15 in Taiwan (Figure A17-4). Plant material from approximately 50 genera accounted for about 80% of the

16 exports from Taiwan. The other 20% were fruit and vegetable products, such as bamboo, burdock, and

- 17 mushrooms (Tables A25-1 and A25-2) (AQAS 2007).
- 18 No reportable pests were intercepted on commercial cargo from Taiwan between 2004 and 2006 (USDA2007a).

20 A17.1.6 Pest Approach Rates in Foreign Shipments of Perishable Cargo Arriving by Aircraft

- AQIM data collected by CBP and containing records for the period October 2005 to April 2007, were
- used to estimate the pest approach rate on perishable air. The data were collected at HNL following
- port-specific standard operating procedures (Area Port of Honolulu 2005; 2006), as well as general
- 24 instructions in the USDA AQIM handbook (USDA 2006a). Two shipments were inspected per week.
- 25 During FY 2005, cut flowers were not included in the samples, whereas during FY 2006, cut flowers
- 26 represented half of the samples. The samples were selected based on a random sampling scheme. Table
- 27 B6-3 lists the relative frequencies of the countries of origin of the sampled shipments. Japan was the
- origin of 65% of the shipments. Several other countries contributed small percentages of the shipments.
- 29 Most shipments were mixed, with several different commodities being listed on the manifests.
- 30 Of the 165 inspections that were recorded in the AQIM data set, 6 resulted in interceptions of pests
- 31 (Table B6-4). This yields an estimate of between 1.4% and 7.8% of air cargo shipments arriving at the
- 32 port of Honolulu accompanied by live pests. With one exception, *Thrips tabaci* Lindeman, which is
- known to occur in Hawai'i (Nishida 2002), the intercepted pests were not identified to species.

1 **T**a 2

Table A17-3: Countries of Origin of Randomly Selected Samples of Air Cargo EnteringHawai'i, October 2005 to April 2007

Country of Origin	Number of Samples	Percent of Total Samples
Australia	2	1.2
Canada	4	2.4
China	2	1.2
Fiji	3	3.6
Japan	108	65
Korea, South	1	0.6
New Zealand	14	8.4
Philippines	5	6.0
Taiwan	12	7.2
Thailand	13	7.8
USA	1	0.6
Grand Total	165	100

3

4

5 **Table A17-4:** Pests Intercepted on Air Cargo during AQIM at HNL between October 2005 and 6 **April 2007**

Date	Origin	Infested Commodity	Pest
25-Oct-05	Japan	Eggplant	Thysanoptera, species of
28-Feb-06	Taiwan	Oriental Radish	Thysanoptera, species of
4-Oct-06	New Zealand	Asparagus	Thrips tabaci; Apterothrips sp.
23-Oct-06	New Zealand	Asparagus	Acari, species of
7-Nov-06	Japan	Eggplant	Thysanoptera, species of
19-Dec-06	Japan	Strawberry	Lygaeidae, species of; Aphididae, species of

7

Note:

8

9 A17.2 DOMESTIC IMPORTS

Total sample size: 165.

10 A large portion of the shipments of fresh agricultural products entering Hawai'i comes from the U.S.

11 mainland (Table A25-3, at the end of this document). As mentioned previously, foreign shipments may

12 be cleared on the U.S. mainland and then shipped domestically (Kosciuk 2007). These shipments may be

13 repackaged and even mixed with commodities of U.S. origin (Kosciuk 2007). Such practices may

14 compromise Hawai'i's phytosanitary security and increase risks of pest introduction. HDOA has authority

to inspect agricultural commodities only, which means that its PQ inspectors are not allowed to hold

16 mixed shipments manifested as "freight of all kinds" for inspection. In the absence of an explicit mention

of agricultural commodities on the manifest, PQ inspectors can inspect a shipment only if it is referred to

18 them by other agencies (Oishi 2007). Moreover, PQ does not have authority to hold shipments

- 19 containing wood packaging material for inspection unless the manifest indicates the presence of
- 20 agricultural commodities (Oishi 2007). Shipments transported by commercial carriers, such as FedEx and
- 21 UPS, are often cleared at facilities on the mainland prior to entering Hawai'i (Oishi 2007). Frequently,
- the U.S. state, from which a commodity originated, is unknown, especially since commodities may be

1 combined at distribution centers. Thus, it is difficult to ascertain the true origin of agricultural

- 2 shipments.
- 3 As noted above, PQ maintains two databases, that record arthropods and pathogens, intercepted on 4 commodities arriving from the U.S. mainland (HDOA 2007c). PQ inspectors typically do not inspect 5 agricultural commodities of foreign origin. However, on rare occasions when such inspections are 6 performed on foreign shipments, any pest interceptions made are recorded in the databases (Oishi 7 2007). From these databases, data were extracted only for pests intercepted on or in the following 8 sources: domestic and foreign air cargo, domestic and foreign ship cargo, amnesty programs 9 (commodities surrendered voluntarily upon arrival), baggage from domestic and foreign flights, private 10 ship's stores, air express, military air carriers, FedEx and UPS packages, and U.S. mail or post office facilities. Although the pest status (present or absent) in Hawai'i was provided with each interception 11 12 record, the status was briefly re-evaluated by consulting databases maintained by the B.P. Bishop 13 Museum in Honolulu (http://hbs.bishopmuseum.org/hbsdb.html), other online databases, and the 14 scientific literature, and adjustments were made as needed. The summary of pest interceptions 15 discussed below does not include all of the pests PQ intercepted between 2004 and 2006; rather, only 16 those interception records that pertained to the source categories specified above were used.
- 17 PQ Specialists intercepted 1,583 specimens of plant pests (arthropods and pathogens), representing at
- 18 least 140 species not known to occur in Hawai'i, on shipments arriving from the U.S. mainland between
- 19 2004 and 2006 (Table B6-5, Table A25-3) (HDOA 2007c). Many of the pests intercepted (about 290
- 20 records) were not identified to genus or species, and it is likely that at least some of them are not
- 21 present in Hawai'i. Pests were intercepted on agricultural commodities shipped domestically, which
- actually originated in a foreign country (Table B6-6, Table A25-3). Although their authority to inspect
- 23 mail facilities is limited (Oishi 2007), between 2004 and 2006, PQ Specialists intercepted 35 pests
- 24 (identified to species) not yet established in Hawai'i on the mail pathway, which includes the categories
- 25 FedEx, Air Express, and USPS (Table A17-7, Table A25-3).
- 26 In order to calculate approach rates of pests associated with commodities or conveyances (e.g., ships,
- aircraft, containers) from the U.S. mainland, data concerning the total number of conveyances or
- 28 commodities inspected and the total number contaminated with a pest are needed. These data were
- 29 not available for the domestic pathways.

1 Table A17-5: Number of Pests Not Known to Occur in Hawai'i Intercepted on Various 2 Pathways by HDOA PQ Specialists between January 1, 2004 and December 31, 2006

Pathway	Number of Pests ^a Intercepted
Air cargo ^b	1,249
Amnesty bin ^c	2
Baggage ^d	25
Container yard ^e	3
FedEx, Air Express ^f	34
Military air cargo	1
Private ship's stores, domestic	1
Ship's cargo ^g	267
USPS	1
Total	1,583

3 Source: HDOA 2007c

- 7 ^b Air cargo = cargo arriving by aircraft from the U.S. mainland.
- 8 ^c Amnesty bin = pests found on commodities surrendered voluntarily by aircraft passengers on domestic flights.
- 9 ^d Baggage = pests found on an agricultural commodity carried in air passenger baggage.
- ^e Container yard = pests intercepted on agricultural commodities awaiting distribution.
- f FedEx, Air Express = pests intercepted from packages containing agricultural commodities transported by this
 commercial carrier.
- Ship's cargo = pests intercepted on agricultural commodities transported by ship from the U.S. mainland. This
 category combines records under the database fields 'ship cargo' and 'routine overtime,' since routine
 overtime records are interceptions made on ship's cargo.
- 16
- 17

 ^a Only records, in which the pest was identified to species, are included in this table. It is possible that some of
 the pests not identified to species are not present in Hawai'i; however, since this cannot be verified, those
 records were omitted.

Table A17-6: Pests Not Known to Occur in Hawai'i that were Detected Entering the State 1

2

through Domestic Pathways with Commodities of Foreign Origin between January 1, 2004

3

and December 31, 2006				
Origin	Origin Specified on the Package	Where Intercepted	Pest ^ª	Number of Records
Australia	Not specified	Protea (cut flower)	Aspidiotus nerii	2
Colombia	California, Florida, not specified	Carnation	Cladosporium echinulatum	4
	California, Florida, Georgia, not specified	Solidago sp.	Coleosporium asterum	8
	California	Aster	Coleosporium asterum	2
Colombia (suspected)	California	Solidago sp.	Coleosporium asterum	1
Ecuador	Not specified	Banana	Dysmicoccus texensis	2
	Florida	Solidago sp.	Coleosporium asterum	1
	Georgia	Carnation	Cladosporium echinulatum	2
	California, Florida, Ecuador	Hypericum sp.	Uromyces triquetrus	7
Guam	Not specified	Not specified	Protaetia pryeri	1
Italy	Not specified	Citrus	Aonidiella aurantii	2
Japan	Guam (Anderson Air Force Base)	Cargo deck	Popillia japonica	1
Mexico	Not specified	Рарауа	Papaya ring spot virus	1
	California, not specified	Pepper	Bactericera cockerelli	2
	California	Citrus	Aonidiella aurantii	2
			Marmara gulosa	1
South America	California	Solidago sp.	Coleosporium asterum	2
South or Central America	Not specified	Banana	Dysmicoccus texensis	1

Total 4 Source: HDOA 2007c

5 Only records, in which the pest was identified to species, are included in this table. It is possible that some of 6 the pests not identified to species are not present in Hawai'i; however, since this cannot be verified, those

7 records were omitted.

8

Table A17-7: Pests Not Known to Occur in Hawai'i that were Detected Entering the State via 9 the Mail Pathway (FedEx, Air Express, USPS) between January 1, 2004 and December 31, 2006 10

Pathway	Origin	Package Labeled From	Where Intercepted	Pest Intercepted ^a	Number of Records
Air Express	Not specified	Not specified	Hypericum	Uromyces triquetrus	2
			Impatiens	Myrothecium roridum	1
		California	Bouquet, mixed	Puccinia helianthi	1
			Sunflower	Puccinia helianthi	1
		Florida	Solidago sp.	Coleosporium asterum	1
	California	California	Solidago sp.	Coleosporium asterum	1
			Sunflower	Puccinia helianthi	7

		Package	Where		Number of
Pathway	Origin	Labeled From	Intercepted	Pest Intercepted ^a	Records
			Hypericum	Uromyces triquetrus	1
		Nevada	Sunflower	Puccinia helianthi	1
	Ecuador	Florida	Hypericum	Uromyces triquetrus	1
	Florida	Not specified	Aster	Coleosporium asterum	1
			Hypericum	Uromyces triquetrus	1
		Florida	Anthurium	Myrothecium roridum	1
			Gladiolus	Uromyces transversalis	1
			Hypericum	Uromyces triquetrus	1
			Salal	Phyllosticta gaultheriae	2
			Solidago sp.	Coleosporium asterum	1
	Illinois	Illinois	Impatiens	Myrothecium roridum	2
FedEx	California	California	Basil	Diabrotica	
				undecimpunctata	1
	Florida	Not specified	Greens	Cameraria gaultheriella	1
			Salal	Cameraria gaultheriella	3
U.S. Mail	Texas	Not specified	Box	Centruroides vittatus	
				(scorpion)	1
Total					35

1 Source: HDOA 2007c

^a Only records, in which the pest was identified to species, are included in this table. It is possible that some of
 the pests not identified to species are not present in Hawai'i; however, since this cannot be verified, those
 records were omitted.

5

6 **A17.3 SUMMARY**

7	٠	Hawai'i imports approximately 80% of its goods (both agricultural and non-agricultural).
8 9	•	Between 2004 and 2006, over 21,000 shipments of fresh agricultural commodities for consumption from 56 countries arrived at ports-of-entry in Hawai'i.
10 11	•	Cut flowers accounted for half of the agricultural shipments arriving from foreign areas of origin.
12	•	Most foreign and domestic shipments of fresh agricultural commodities arrive by aircraft.
13 14	•	Consignments of agricultural commodities of foreign origin may be cleared at a port-of- entry on the U.S. mainland then shipped to Hawai'i manifested as domestic cargo.
15	•	Hawai'i imports many of its fresh agricultural commodities from the U.S. mainland.
16	•	Quarantine pests are routinely intercepted on foreign imports.
17 18	•	HDOA PQ has intercepted pests not known to occur in Hawai'i on domestic shipments of fresh agricultural commodities. Some of these imports were actually of foreign origin.
19 20	•	PQ does not have authority to inspect domestic shipments manifested as "freight of all kinds" or WPM accompanying non-agricultural shipments.

1 A18 "HITCHHIKERS"

- 2 In the context of this analysis, a hitchhiker pest is defined as a pest present on a conveyance or shipping
- 3 container, but not directly associated with a commodity. Hitchhiker pests may have originally entered
- 4 the conveyance or container on a commodity and remained behind after unloading, or may have
- 5 entered the cargo hold on their own, e.g., an insect flying in during loading (Caton 2003; Caton et al.
- 6 2006). Loading at night has been found to lead to higher pest incidence in aircraft cargo holds than
- 7 loading during daytime, primarily because pests are attracted to lights at night (Caton 2003).
- 8 The scientific literature mentions numerous cases of hitchhiker pests that have arrived in new areas in
- 9 cargo holds, aircraft cabins, or shipping containers (e.g., Dale and Maddison 1984; Smith and Carter
- 10 1984; Takahashi 1984; Gadgil et al. 2000; Gadgil et al. 2002). For example, four species of Noctuidae and
- 11 several species of Coleoptera and Homoptera are thought to have arrived in Guam in the 1980s as
- 12 hitchhikers in the holds or cabins of aircraft (Schreiner 1991); the oriental fruit fly is believed to have
- 13 been brought to Hawai'i in military aircraft from the Mariana Islands during World War II (Swain 1952);
- 14 and the psyllid, *Heteropsylla cubana* Crawford, was introduced into Hawai'i in the holds of cargo planes
- 15 (Schreiner 1991).
- 16 The objective of this chapter is to evaluate the likelihood that exotic hitchhiker pests arrive in Hawai'i on
- air or maritime cargo conveyances or containers. A lack of suitable data made quantitative analysis
- 18 difficult; therefore, risk is discussed mainly in qualitative terms.
- 19 Pest survival in conveyances and containers depends on the combined effects of various conditions,
- 20 such as temperature, relative humidity, and duration of transport. In modern commercial aircraft, cargo
- 21 holds are pressurized and heated, generally maintaining a temperature of about 15°C (60°F)
- 22 (Anonymous airline pilots ("Answerer 8" and "Answerer 11") 2007). Even when not actively heated, hold
- 23 temperatures after about 8 hours flying at altitude are approximately 7°C in some types of aircraft
- 24 (Anonymous airline pilots ("Answerer 8" and "Answerer 11") 2007). Similar information for commercial
- 25 maritime vessels was not available, but in cargo holds that contain fresh fruits or vegetables, or live
- 26 plants, the temperature would obviously have to be above freezing.
- 27 Most insect pests would be able to survive these conditions for several hours, as is corroborated by the
- 28 fact that APHIS-PPQ and CBP have intercepted over 1,000 live reportable pests in aircraft cargo holds or
- cabins²⁶ at U.S. airports since 1990 (Table A25-4, at the end of the document) (USDA 2007a), and
- 30 hitchhiker pests intercepted in aircraft cargo holds and stores make up 3% of quarantine-significant
- 31 pests intercepted on aircraft (including interceptions in cargo and passenger baggage) nationwide
- 32 (Caton et al. 2006; USDA 2007a). A study by Russell (1987) reported very high survival rates of
- 33 mosquitoes (*Culex quinquefasciatus* Say), house flies (*Musca domestica* L.), and flour beetles (Tribolium
- confusum Jacquelin Du Val) in unpressurized wheel bays of modern Boeing 747B aircraft at altitudes
- 35 greater than 10,500 meters. The study found that the temperature in the wheel bays ranged from 8°C to
- 36 25°C, even though the outside temperature was between -42° and -54°C. Aircraft disinfection, while

²⁶ Aircraft may have been passenger aircraft or cargo aircraft, or a combination of the two. Unreliable records and records for military aircraft were excluded.

- 1 employed by some countries to reduce the spread of mosquitoes and other human disease vectors
- 2 (Centers for Disease Control 2007), is not performed by the United States on arriving flights (Kosciuk
- 3 2007).
- 4 At Hawai'ian airports, eight live reportable pests—all adult insects—have been intercepted in aircraft
- 5 cargo holds or cabins of international flights since 1990 (Table A18-1) (USDA 2007a). Between 2003 and
- 6 2005, an average of approximately 26 international flights²⁷ arrived in Hawai'i every day (Bureau of
- 7 Transportation Statistics 2006). However, the proportion of flights, where the cargo holds were
- 8 thoroughly inspected by APHIS-PPQ or CBP, is unknown. Given the fact that the total sample size for
- 9 interceptions is unknown, and several other significant data quality problems associated with PPQ/CBP
- 10 pest interception records, the available information does not lend itself to reliable quantitative analysis.
- 11 Flights from the mainland carrying cargo of U.S. origin are not pre-cleared by APHIS and are not
- 12 inspected by CBP upon arrival (Kosciuk 2007). At the same time, HDOA's PQ does not routinely inspect
- 13 aircraft cargo holds or cabins (Oishi 2007). Thus, there are no interception records or other data that
- 14 could help quantify the pest risk posed by this pathway.
- 15 A number of scientific publications report finds of live quarantine pests in aircraft cabins (e.g., Evans et
- al. 1963; Goh et al. 1985) and air cargo holds (e.g., Evans et al. 1963; Caton 2003; Dobbs and Brodel
- 17 2004). Goh et al. (1985) found that 17% of 330 arriving aircraft examined at Changi International Airport,
- 18 Singapore, harbored mosquitoes and other insects in the cabin. In a 5-year study at the Manila
- 19 International Airport in the Philippines, Basio et al. (1970) inspected over 14,000 airplanes, detecting
- 20 more than 700 pests, including live mosquitoes. Evans et al. (1963) found an average of one pest per
- 21 baggage compartment (cargo hold) and 19 pests per cabin on aircraft arriving in Honolulu, and
- 22 Rainwater (1963) found live agricultural pests on 16 of 2,662 aircraft arriving in Hawai'i from foreign
- 23 countries. At the Miami International Airport, Florida (MIA), inspections of the cockpit, galleys, exterior
- of palletized cargo, and cargo holds of 730 aircraft resulted in the detection of 151 insects from 33
- families in five orders, along with one plant pathogen (*Xanthomonas axonopodis* pv. *citri* [Hasse]
- Vauterin et al.) (Dobbs and Brodel 2004). The estimated pest approach rate for foreign cargo aircraft
- arriving at MIA was 10.4% (Dobbs and Brodel 2004). Caton (2003) reported an average of two flights
- 28 daily arriving at MIA from Central and South America with quarantine pests in their cargo holds,
- 29 estimating that one pest species per year would become established in Florida (escape detection and
- 30 control, find a host plant, and produce offspring) from flights originating from Central America.

²⁷ Flights arriving at Hickam Air Force Base and Marine Corps Base Hawai'i were omitted.

1 2

Table A18-1:Reportable Pests Intercepted at Ports-of-entry in Hawai'i in Cargo Holds orCabins of Aircraft of Foreign Origin, January 1, 1990–June 19, 2007

Port-of-entry	Origin	Destination	Reportable Pest Intercepted
HI Honolulu PIS PPQ	Guam		Adoretus sinicus Burmeister (Scarabaeidae)
HI Honolulu PIS PPQ	Korea, South	Hawai'i	Anomala sp. (Scarabaeidae)
HI Honolulu PIS PPQ	Japan		Spodoptera sp. (Noctuidae)
HI Honolulu PIS PPQ	Japan		Melolontha sp. (Scarabaeidae)
HI Honolulu PIS PPQ	Guam	Hawai'i	Pyralidae, species of
HI Honolulu PIS PPQ	Japan		Cicadidae, species of
HI Honolulu PIS PPQ	Unknown	Hawai'i	Lepidoptera, species of
HI Kailua-Kona CBP	Mexico	Hawai'i	Calligrapha sp. (Chrysomelidae)

3 Source: USDA 2007a

4 Note: Unreliable records and records pertaining to military aircraft were omitted.

5

6 In addition to the conveyances themselves, shipping containers may also harbor hitchhikers. Shipping

7 containers vary in size and shape, and may be composed of plastic, metal, or other materials (or a

8 combination of materials) (Figures A18-1 and A18-2). A single container may contain multiple shipments.

9 Pests, including arthropods, molluscs, and weeds, have been found on the outside, as well as the inside,

10 of shipping containers.

11


Figure A18-1: Commercial Shipping Containers



12

- 13 Source: Gallmeister Internationale Spedition, <u>http://www.ingo-gallmeister.de</u>
- 14 Note: Both 20-foot- and 40-foot-long containers are depicted.

Figure A18-2: Examples of Some Shipping Containers Used for Commercial Shipments via
 Aircraft



4 Source: USPS at http://www.ups.com

5 Note: Air shipping containers differ in size and shape (left and center), and may not be completely enclosed
6 (right).
7

8 Gadgil et al. (2000) inspected the exterior of 3,681 shipping containers arriving at New Zealand maritime

9 ports and found that approximately 39% were contaminated, with soil on the container bottoms being

10 the most common contaminant (31% of the containers). Fungi of taxa containing plant pathogens were

11 isolated from 83% of the soil samples; species of *Fusarium* were commonly isolated. Nematodes, of

12 which 4% were quarantine organisms for New Zealand, were isolated from 81% of the soil samples.

13 Foliage and woody material were the next common contaminants. Also, egg masses of gypsy moth,

14 *Lymantria dispar* (L.), were found on shipping containers. The authors estimated that containers from

15 South Africa had the highest rate of contamination (50%), followed by the Pacific islands (47.5%).

16 Containers from the Far East (Japan and elsewhere in East Asia) had a contamination rate of 13%. An

17 annual minimum of 36,000 contaminated containers was estimated to be entering New Zealand.

18 In another study, involving sea cargo containers arriving at Australian ports, Stanaway et al. (2001)

19 surveyed wooden components of the containers for pests, in particular, timber-infesting insects. A total

20 of 7,861 arthropods was found on or in the 3,001 containers inspected. Although no live exotic timber-

- 21 feeding insects were found in the containers' wooden floors, insects with the potential to infest timber
- 22 were found in 3.5% of the containers. In addition, 11% of the containers had insects considered stored-

23 product pests that were quarantine organisms for Australia. The authors concluded that the risk

associated with untreated wooden components of containers is not negligible because of the high

25 volume of container traffic and the frequency with which containers come into contact with timber

- 26 pests.
- 27 After inspecting 991 air cargo containers arriving at airports in New Zealand, Gadgil et al. (2002)
- determined that the exterior, including the bottom, of the containers was generally clean, whereas, on
- the inside, they found contaminants, mostly fresh leaves and twigs, in 24% of the cases. Fungi were
- found in soil contaminating 3% of the examined containers. The detection of fresh plant material
- containing pests, coupled with the fact that newly introduced pests have been found in close vicinity to
- 32 airports, led the authors to conclude that air cargo containers may provide a pathway by which exotic
- 33 organisms can become established.

- 1 In 2006, Hawai'i received more than 1.4 million twenty-foot equivalent containers, loaded or empty, at
- 2 its maritime ports from foreign or domestic origins (Table A18-2). We do not have any information on
- 3 the number of air cargo containers received, which would also include most FedEx and UPS shipments.
- 4 If we assume a contamination rate of 10%, with 1% of the contaminants being or including quarantine
- 5 organisms, and 1% of these organisms being able to establish populations in Hawai'i, we arrive at an
- 6 estimate of 13 pest establishments per year from sea cargo containers alone.

Table A18-2: Number of Containers Arriving from Foreign and Domestic Origins at Hawai'i Maritime Ports in 2006

Port	Number of TEU ^a	Number of Boxes ^b	Containerized Cargo (tonnes)
Hilo	64,499	38,380	424,286
Honolulu	1,113,789	647,755	6,171,258
Kahului	140,147	84,053	933,715
Kaunakakai	2,984	2,413	16,133
Kawaihae	102,897	58,884	620,499
Total	1,424,316	831,485	8,165,891

- 9 Source: American Association of Port Authorities 2006
- 10 ^a TEU=Twenty-foot equivalent units (loaded and empty).
- 11 ^b Containers regardless of length.
- 12

13 **A18.1 SUMMARY**

14	٠	Aircraft cargo holds and cabins, as well as shipping containers, can harbor pests.
15	٠	Aircraft have been implicated in introducing pests into new areas.
16 17	•	Inspections of aircraft cargo holds and cabins are not a common practice by either APHIS- PPQ or HDOA PQ.
18 19 20	•	PQ inspectors do not have authority to inspect containers (neither the container surfaces nor the shipments within the container) transporting only non-agricultural commodities unless the presence of BTS is suspected or CBP refers a container to them.
21 22	•	Cargo containers used in maritime shipments also are a viable pathway for the introduction of pests.
23 24	•	As many as 13 pest establishments from sea cargo containers alone may occur in Hawai'i every year.

1 A19 WOOD PACKAGING MATERIAL

- 2 Wood packaging material (also known as solid-wood packing material or WPM), including dunnage,
- 3 crating, pallets, packing blocks, drums, cases, and skids, is used all over the world in shipments of both
- 4 agricultural and non-agricultural products. As it is not mandatory for importers to indicate the presence
- 5 of WPM on shipping manifests, port officers have to rely almost exclusively on their experience and on
- 6 random checks when selecting shipments, especially of non-agricultural commodities, for WPM
- 7 inspection (Meissner et al. 2003). Because WPM is routinely re-used and re-conditioned, its origin is not
- 8 necessarily the same as the origin of the commodity with which it is imported (e.g., WPM in a shipment
- 9 from Canada could easily have originated in some other country, such as Australia). On September 16,
- 10 2005, the United States started enforcing the International Plant Protection Convention's standard ISPM
- 11 #15, "Guidelines for Regulating Wood Packaging Material in International Trade" (IPPC 2006). This
- 12 standard requires fumigation or heat treatment for all WPM entering the United States. While it is the
- 13 purpose of ISPM #15 to reduce the pest risk posed by WPM, there are no conclusive data available
- 14 showing that this objective is actually being met.
- 15 Hawai'i receives a variety of imports with WPM from numerous countries. It is difficult to quantify
- 16 exactly how much WPM is arriving and from where. The only information available for this purpose was
- an AQIM data set containing records for the period between October of 2005 and April 2007. These data
- 18 represent the results of WPM inspections in maritime cargo. They were collected at the Honolulu
- 19 maritime port following port-specific standard operating procedures (Higa 2004) and general
- 20 instructions in the USDA AQIM Handbook (USDA 2006a). Two shipments were inspected per week. The
- 21 samples were selected by choosing one container from the first two entries each Monday. Sampling was
- not limited to agricultural commodities, but included non-agricultural shipments as well. As the
- 23 selection of samples was thus randomized, the relative frequency of countries of origin (Table A19-1)
- and commodities (Table A19-2) represented in the AQIM data set should be similar to their relative
- 25 frequency in the entire population of shipments entering the port of Honolulu. Almost 40% of the
- 26 shipments with WPM originated in China, and about 20% came from Indonesia. Peru was represented
- by 8% and Turkey by about 5% of the shipments. A number of other countries contributed small
- 28 percentages of the shipments. Of the commodities, furniture was the most common with about 15%;
- 29 most of the other commodities were stone or stone-like products.
- 30

1Table A19-1: Countries of Origin of Randomly Selected Samples of Maritime Cargo Entering2Hawai'i with WPM, October 2005 to April 2007

Country of origin	Number of samples	Percent of total samples
China	63	38.0
Indonesia	32	19.3
Peru	14	8.4
Turkey	9	5.4
India	7	4.2
Vietnam	6	3.6
Brazil	5	3.0
Italy	5	3.0
Thailand	5	3.0
Hong Kong	3	1.8
Philippines	3	1.8
Portugal	3	1.8
Egypt	2	1.2
Israel	2	1.2
New Zealand	2	1.2
Japan	1	0.6
South Korea	1	0.6
Mexico	1	0.6
Pakistan	1	0.6
Singapore	1	0.6
Total	166	100

3 1

4

5

6

Table A19-2: Manifested Contents of Randomly Selected Samples of Maritime Cargo of Foreign Origin Entering Hawai'i with WPM, October 2005 to April 2007

Manifested as	Number of shipments	Percent of total shipments
Bamboo	1	0.6
Ceramic tile	2	1.2
Countertop	2	1.2
Furniture	26	15.7
Furniture, Bamboo stake	1	0.6
Glass, Louver	3	1.8
Granite	16	9.6
Granite product	3	1.8
Granite slab	13	7.8
Granite tile	3	1.8
Handicraft	8	4.8
Handicraft, Stone statue	1	0.6
Housing assembly	2	1.2
Limestone	4	2.4
Marble	1	0.6
Marble slab	5	3.0

Manifested as	Number of shipments	Percent of total shipments
Marble tile	10	6.0
Pottery	2	1.2
Quartzite	2	1.2
Slate	10	6.0
Squash	1	0.6
Stone	11	6.6
Stone slab	6	3.6
Stone slate	4	1.8
Stone statue	10	6.0
Tile, Roof	3	1.8
Travertine	15	9.0
Wood packing material,		
Other	1	0.6
Grand Total	166	100
Source: AQIM		

1 2

3 Of the 166 inspections that were recorded in the AQIM data set, 6 resulted in interceptions of pests.

4 However, it must be noted that port personnel were instructed to "Inspect thoroughly at least 50

5 percent of the external surface of the [WPM] for live pests" (Higa 2004). In other words, half of the

6 wood surface may have been left unsearched; inspectors may not have looked for pests hidden inside

7 the wood; and finds of dead pests were not recorded. Further, considering the general difficulty of

8 detecting pests in or on WPM, the true number of infested shipments was almost certainly higher than

9 six. Using 10 as a more realistic number, between 3% and 11% (95% binomial confidence interval) of all

10 shipments with WPM arriving at the port of Honolulu are infested with live pests. This is a disturbingly

11 high number, especially considering that it is occurring in spite of ISPM #15 regulations.

12 Unfortunately, there are no data available to determine how much WPM is entering Hawai'i; therefore,

13 it is not possible to estimate the number of pest species that may have been, and will be, introduced

14 into Hawai'i on this pathway. However, it is certain that this number must be far from negligible.

15 According to the USDA Agricultural Quarantine Activity System Pest ID database (USDA 2007a), APHIS-

16 PPQ or CBP inspectors in Honolulu intercepted 29 pests on wood material associated with maritime

17 cargo during regular phytosanitary inspections (not AQIM data collection) between October 2005 and

18 April 2007. All of these interceptions were insects, and the large majority of them were beetles (Table

19 A19-3). Only nine of the insects were reportable pests. It is interesting to note that the latest

20 interception date recorded was December of 2006, and there are no records for the time between then

21 and April 2007.

1 2

Table A19-3: Pests Intercepted on or in Wood Materials During Regular Phytosanitary Inspections of Maritime Cargo at the Port of Honolulu between October 2005 and April 2007

Interception				Pest
date	Origin	Inspected host	Pest name	reportable?
1/23/2006	Peru	Granite	Bostrichidae, species	yes
5/2/2006	Indonesia	Furniture	Cryptotermes sp.	yes
4/11/2006	Peru	Tiles	Cryptotermes sp.	yes
4/20/2006	Peru	Tiles	Cryptotermes sp.	yes
3/23/2006	Peru	Tiles	Cryptotermes sp.	yes
3/22/2006	Indonesia	Tectona grandis	Cryptotermes sp.	yes
1/11/2006	China	Furniture	Scolytidae, species	yes
12/20/2006	China	Wood	Xyleborus sp.	yes
11/28/2005	China	Granite	<i>Xyleborus</i> sp.	yes
10/25/2006	China	Tiles	Anobiidae, species	no
4/25/2006	China	Furniture	Anobiidae, species	no
4/17/2006	China	Tiles	Anobiidae, species	no
12/9/2005	China	Tiles	Arhopalus sp.	no
11/15/2005	China	Tiles	Bostrichidae, species	no
11/15/2005	China	Tiles	Cleridae, species	no
4/17/2006	China	Tiles	Corticariidae, species	no
10/26/2006	India	Marble	Cryptophilini, species	no
4/17/2006	China	Tiles	Cryptophilus sp.	no
6/1/2006	Peru	Tiles	Erotylidae, species	no
3/30/2006	Peru	Tiles	Heterobostrychus aequalis	no
4/25/2006	China	Furniture	Nitidulidae, species	no
4/20/2006	Peru	Tiles	Nitidulidae, species	no
6/7/2006	India	Slate	Psocoptera, species	no
4/25/2006	China	Furniture	Psocoptera, species	no
9/21/2006	Indonesia	Wood	Silvanidae, species	no
11/28/2005	China	Granite	Silvanidae, species	no
10/27/2006	India	Marble	Silvanus sp.	no
12/7/2005	Turkey	Tiles	Stephanopachys quadricollis	no
2/8/2006	China	Tiles	Typhaea stercorea	no

3

Note: Not AQIM data collection.

4

5 It is more difficult to determine how many WPM-associated pests were intercepted by HDOA inspectors, 6 because the HDOA database of pest interceptions does not indicate clearly if a pest was associated with 7 WPM or not. Filtering for the hosts "wood" and "crates" as indicators of an association with WPM, there 8 were zero interception records for the period between October 2005 and April 2007, whereas for the 9 entire period between 1990 and 2006, a mere 24 interceptions are listed (out of a total of 17,356 10 interceptions on any host) (Table A19-4) (HDOA 2007c). Most of the pests intercepted on wood and 11 crates are already established in Hawai'i. However, some of them (e.g., the odorous house ant, Tapinoma sessile [Say]) do not yet occur in Hawai'i, and have the potential to be aggressive invaders. In 12 contrast to CBP, HDOA does not have any authority to put on hold non-agricultural shipments for the 13 14 purpose of WPM inspection. This means that HDOA can inspect WPM only in agricultural shipments, or 15 on non-agricultural shipments that have been referred to it by another agency.

1Table A19-4:Pests Intercepted on "Wood" or "Crates" during Phytosanitary Inspections by2HDOA on any Pathway between January 1990 and October 2006

			Number of times	
Taxon	Family	Country of origin	intercepted	Status in Hawai'i
Cryptorhynchinae	Curculionidae	Indonesia	1	n/a
Camponotus pennsylvanicus	Formicidae	Texas	1	not yet established
Camponotus sp.	Formicidae	California	1	n/a
, ,		Oregon	2	n/a
		Hawai'i	1	n/a
Cryptotermes brevis	Kalotermitidae	Midway Island	1	introduced
Gnathaphanus picipes	Carabidae	Hawai'i	1	introduced
Ornithonyssus sylviarum	Macronyssidae	California	2	introduced
		Midway Island	1	introduced
Philonthus turbidus	Staphylinidae	Thailand	1	introduced
Sinoxylon conigerum	Bostrichidae	California	1	introduced
Solenopsis geminata	Formicidae	Indonesia	1	introduced
		Oregon	1	
Tapinoma sessile	Formicidae	Indonesia	1	not yet established
Vollenhovia sp.	Formicidae	Indonesia	1	not yet established
Xyleborus affinis	Scolytidae	China	1	introduced
Xylopsocus flavipes	Bostrichidae	Hawai'i	1	not yet established
Unidentified species	Brentidae	Hawai'i	1	n/a
Total			20	

3

4 It is likely that the APHIS-PPQ, CBP, and HDOA interceptions represent only a fraction of the pests that 5 were actually present. Other studies have estimated that port inspections intercept only 30% or fewer of 6 the incoming pests (Meissner et al. 2003). A recent HDOA report confirms this: "Even during the Oahu 7 risk assessment, only about 10% of the volume was inspected, but the numbers of interceptions were 8 about 10 times greater than the normal inspection of all of the HNL [Honolulu] cargo during that same 9 period" (HDOA 2007d). WPM is especially difficult to inspect; pests are often hidden inside the wood, 10 and a large part of the incoming WPM never gets inspected because it is not associated with agricultural 11 commodities. It is also quite common that port inspectors are not sufficiently trained to detect wood-12 boring pests. Training provided to port inspectors along the Mexican border in 2002 made this very obvious. This training focused on methods for detecting wood-boring beetles of the family Scolytidae, 13 and resulted in an immediate and dramatic increase in WPM pest interceptions (Table A19-5). For 14 15 example, at Pharr and San Diego, the average number of intercepted scolytid specimens increased from \leq 1 to over 100 per month as a result of the training, indicating that large numbers of scolytid pests 16 17 entering the United States had gone undetected by APHIS-PPQ at these ports. Similar breaches of quarantine security probably hold true for most U.S. ports-of-entry, including Honolulu, and also apply 18 19 to many non-scolytid pests associated with WPM. For example, the Honolulu interceptions do not

- 1 include any snails (Table A19-4), whereas nationwide, snails represent almost 10% of all WPM
- 2 interceptions (Table A19-6), and a snail was found during AQIM data collection in a sample of only 166
- 3 (Table A19-7).

4 Table A19-5: Monthly Average Number of Scolytid Specimens Found on Solid WPM before 5 and after a Scolytid Detection Training at Four Major Southern Border ports in 2002

Port	Before Training	After Training
Brownsville, TX	0	12
Laredo, TX	26	73
Pharr, TX	0.4	108
San Diego, CA	1	124

6

Table A19-6: Pest Types Intercepted on or in Wood Materials during Regular Phytosanitary Inspections of Maritime Cargo Nationwide between January 1985 and May 2007

Pest type	Number of interceptions
Diseases	64
Insects	17,008
Mites	42
Molluscs	1,323
Nematodes	4
Weeds	178
Grand Total	18,619

Note: Not AQIM data collection.

9 10

11 Specifically, pest finds recorded in the AQIM data set for Honolulu (Table B8-7) included a member of

12 the snail family Bradybaenidae, the cerambicid, *Xylotrechus magnicollis* (Fairmaire), an unidentified

13 member of each of the beetle families Bostrichidae and Cerambycidae, a species of *Cryptotermes*, and

14 an unidentified noxious weed. No taxonomic information was provided for one of the interceptions. The

15 pests were intercepted on marble slabs, granite, and stone from China, and on furniture from Indonesia.

16 Apart from pest interceptions, there were five cases of WPM entering without proof of phytosanitary

17 treatment (ISPM#), as required by ISPM #15, and one case of contamination with soil.

Table A19-7: Pests on WPM or WPM Lacking Proof of Phytosanitary Treatment Intercepted 1

-

during AQIM at the Honolulu Maritime Port between October 2005 and April 2007

Origin	Infested commodity	Interception
China	Marble slab	Bostrichidae
China	Stone statue	WPM no ISPM#
China	Furniture	WPM no ISPM#
China	Slate	Soil
China	Granite	Cerambycidae
China	Stone	Xylotrechus magnicollis, Bradybaenidae sp.
Hong Kong	Furniture	WPM no ISPM#
Indonesia	Furniture	Cryptotermes sp.
Indonesia	Furniture	WPM no ISPM#
Indonesia	Furniture	Unidentified noxious weed
Philippines	Stone	WPM no ISPM#
Turkey	Tile, Roof	Unidentified pest

3

Note: Total sample size=166.

4

5 Table A19-8 lists all pests intercepted on wood at any U.S. port-of-entry since 1985, demonstrating the

6 great taxonomic variety (Table B8-9) of organisms associated with WPM. Snails were frequently found as

7 hitchhikers on WPM. Snail invasions may have serious economic and environmental consequences. For

8 example, Bradybaena ravida (Benson), which is not known to occur in Hawai'i, was rated as a high-risk

9 quarantine pest in a USDA risk assessment for penjing from China (Cave and Redlin 1996).

10 11

Table A19-8: Reportable Pests Intercepted on or in Wood Materials during Regular Phytosanitary Inspections of Maritime Cargo Nationwide between January 1985 and May 2007

- 12
- 13

Taxon	Number of times intercepted
Pathogens	
Ascochyta sp.	1
Cladosporium sp.	2
Cytospora sp.	1
Didymella sp.	1
Graphiola sp.	1
Gymnosporangium sp.	1
Lophodermium sp.	1
Mycospharella fijiensis	1
Pestalotiopsis sp.	2
Phoma sp.	5
Phomopsis sp.	4
Puccinia sp.	7
Insects	
Acalles sp.	1

Taxon	Number of times intercepted
Acanthocephala sp.	1
Acanthocinus sp.	4
Acanthoscelides sp.	1
Acheta hispanicus	12
Acheta sp.	2
Acmaeodera sp.	1
Acrididae, species	4
Acroleucus bromelicola	1
Acrolophus sp.	2
Acrosternum millierei	9
Acyphoderes sp.	1
Adoretus sinicus	12
Aelia acuminata	5
Aeolus sp.	2
Aethus indicus	1
Agallia laevis	2

	Number of
_	times
Taxon	intercepted
Agallia sp.	2
Agapanthia irrorata	1
Agrilus sp.	35
Agrilus sulcicollis	1
Agriotes aequalis	1
Agriotes lineatus	1
Agriotes sp.	3
Agromyzidae, species	2
Agrotis exclamationis	1
Agrotis sp.	1
Agrypninae, species	1
Alaus sp.	2
Altica oleracea	3
Altica sp.	22
<i>Alydus</i> sp.	2
Amitermes sp.	2
Amphiacusta azteca	1
Amphicerus sp.	5
Anaceratagallia venosa	2
Anacridium aegyptium	23
Anasa sp.	1
Anastrepha sp.	3
Anelaphus sp.	1
Anomala ceramopyga	1
Anomala sp.	2
Anoplophora glabripennis	6
Anoplophora sp.	31
Anthaxia sp.	22
Anthomyiidae, species	1
Anthonomus sp.	3
Anthribidae, species	1
Anticarsia irrorata	1
Anurogryllus sp.	1
Apate sp.	1
Aphanus rolandri	8
Aphididae, species	6
Aphthona sp.	2
Apidae, species	1
Apion sp.	41
Apionidae, species	1
Apis mellifera	11
Apis memjeru Apis sp.	1
Apis sp. Apocrita, species	3
	1
Apriona sp. Aradidae, species	9
riauluae, species	9

	Number of
	times
Taxon	intercepted
Araecerus sp.	5
Araptus sp.	1
Arctiidae, species	22
Arocatus longiceps	2
Arocatus melanocephalus	24
Arocatus roeselii	1
Asemum sp.	6
Aspidiella hartii	1
Aspidomorpha sp.	1
Atta sp.	1
Auchenorrhyncha, species	1
Aulacaspis tubercularis	2
Aulacophora sp.	1
Autographa gamma	1
Bactrocera dorsalis	1
Bactrocera sp.	2
Baris sp.	1
Batocera rufomaculata	1
Batocera sp.	8
Belionota prasina	3
Belionota sp.	2
Beosus maritimus	11
Beosus quadripunctatus	3
Beosus sp.	2
Blapstinus sp.	36
Blissus sp.	1
Bostrichidae, species	94
Brachmia sp.	1
Brochymena sp.	5
Bruchidius sp.	1
Bruchinae, species	1
Bryothopha sp.	1
Bucrates capitatus	1
Buprestidae, species	103
Buprestis dalmatina	6
Buprestis haemorrhoidalis	1
Buprestis sp.	58
Cacopsylla sp.	1
Callidiellum sp.	5
Callidiellum villosulum	8
Callidium sp.	20
Calligrapha sp.	1
Callosobruchus sp.	1
Camptopus lateralis	26
Camptorhinus sp.	1
comptonning sp.	

	Number of
-	times
Taxon	intercepted
Carphoborus minimus	11
Carphoborus pini	5
Carphoborus rossicus	1
Carphoborus sp.	10
Carpocoris pudicus	1
Caryedon sp.	2
Cassidinae, species	1
Catocalinae, species	1
Catolethrus sp.	1
Catorhintha sp.	1
Caulotops sp.	1
Cecidomyiidae, species	10
Cecidomyiinae, species	3
Centrocoris variegatus	1
Cerambycidae, species	247
Cerambycinae, species	291
Cerambyx sp.	2
<i>Ceratagallia</i> sp.	1
Ceratitini, species	1
Ceratitis capitata	2
Cercopidae, species	2
Ceresium sp.	132
Ceutorhynchus sp.	4
Chaetocnema concinna	1
Chaetocnema conducta	36
Chaetocnema sp.	28
Chaetocnema tibialis	232
Chalcidoidea, species	2
Chalcoises plutus	1
Chalcophora sp.	7
Chilo sp.	2
Chilo suppressalis	10
Chlorida festiva	1
Chlorophanus sp.	1
Chlorophorus annularis	7
Chlorophorus diadema	1
Chlorophorus sp.	3
Chramesus sp.	3
Chrysauginae, species	1
Chrysobothrini, species	1
Chrysobothris chrysostigma	1
Chrysobothris sp.	74
Chrysodeixis chalcites	1
Chrysolina bankii	1
Chrysolina polita	1

	Number of
	times
Taxon	intercepted
Chrysolina rossia	2
Chrysolina sp.	1
Chrysomela sp.	1
Chrysomelidae, species	9
Cicadella viridis	1
Cicadellidae, species	32
Cinara sp.	1
Cixiidae, species	2
<i>Cleonis</i> sp.	1
Cleonus sp.	1
Clytini, species	3
<i>Clytus</i> sp.	1
Cnaphalocrocis medinalis	3
Cnemonyx sp.	1
Cneorhinus sp.	1
Coccotrypes sp.	22
Coccus viridis	2
Colaspis sp.	4
Coleophoridae, species	1
Coleoptera, species	50
Conarthrus sp.	1
Conchaspis newsteadi	1
Conistra rubiginea	1
Conocephalus sp.	2
Conoderus sp.	2
Conotrachelus sp.	10
Copitarsia sp.	1
Coptocycla sordida	1
Coptops sp.	5
Coptotermes crassus	2
Coptotermes sp.	11
Coreidae, species	1
Corizus hyoscyami	3
Cossidae, species	13
Cossoninae, species	26
Cossonus sp.	5
Cossus cossus	1
Crambidae, species	3
Crambinae, species	1
Crematogaster sp.	37
Cryphalus abietis	2
Cryphalus piceae	4
Cryphalus sp.	47
Cryptoblabes sp.	2
Cryptocarenus sp.	1
c.yprocurenus sp.	

	Number of times
Taxon	intercepted
Cryptophlebia leucotreta	1
Cryptophlebia sp.	1
Cryptorhynchinae, species	6
Cryptorhynchus sp.	1
Cryptotermes sp.	60
Crypturgus cinereus	12
Crypturgus mediterraneus	19
Crypturgus numidicus	5
Crypturgus sp.	26
Ctenuchinae, species	1
Curculio sp.	1
Curculionidae, species	193
Curculionoidea, species	60
Cyclocephala sp.	5
Cyclorrhapha, species	7
Cydia sp.	2
<i>Cylindrocopturus</i> sp.	1
Cynipidae, species	1
Cyphostethus tristriatus	1
Cyrtogenius luteus	8
<i>Cyrtogenius</i> sp.	5
Dactynotus sp.	1
Delphacidae, species	1
Deltocephalinae, species	1
Demonax sp.	1
Dendrocoris sp.	2
Dendroctonus mexicanus	26
Dendroctonus sp.	19
Dere thoracica	1
Diabrotica sp.	1
Diabrotica undecimpunctata	1
Diaspididae, species	1
Dicerca sp.	1
Dieuches armatipes	2
Dihammus sp.	1
Diorthus sp.	1
Diplotaxis sp.	7
Diptera, species	14
Disonycha sp.	4
Dolycoris baccarum	17
Dorytomus sp.	3
Draeculacephala clypeata	1
Drasterius bimaculatus	2
Drasterius sp.	2
Drymus sylvaticus	1

TaxoninDryocoetes autographusDryocoetes hectographusDryocoetes hectographusDryocoetes sp.Dryocoetes villosusDysdercus sp.Dysdercus sp.Dysmicoccus neobrevipesEdessa sp.Elachistidae, speciesElachistidae, speciesElaphidion sp.Elateridae, speciesElateridae, speciesElateridae, speciesEleodes sp.Elaterinae, speciesEleodes sp.Entiminae, speciesEpicauta sp.Epitragus sp.Epitragus sp.Eremocoris fenestratusEremocoris sp.Eriococcidae, speciesEriococcidae, speciesErthesina fulloEuconocephalus sp.Euetheola bidentataEuetheola sp.Euetheola sp.Euetheola sp.Euetheola sp.Euconocephalus sp.Euetheola sp.Euconocephalus sp.Euetheola sp.Euconocephalus sp.Eucon	times ntercepted 17 1 19 20 1 1 2 1 2 1 1 4 1 1 1 1 1 1 1 1 3 5 5 1 9
Dryocoetes autographusDryocoetes hectographusDryocoetes sp.Dryocoetes villosusDysdercus sp.Dysmicoccus neobrevipesEdessa sp.Elachistidae, speciesElaphidion sp.Elateridae, speciesElateridae, speciesElaterinae, speciesEleodes sp.Emblethis denticollisEpitragus sp.Epitrix sp.Eremocoris fenestratusEremocoris sp.Erthesina fulloEuchnola sp.Euchnola sp.Euchnola sp.Erthesina fulloEuchnola sp.Euchnola sp.	17 1 119 20 1 1 2 1 4 1 1 1 1 1 3 5 1
Dryocoetes hectographusDryocoetes sp.Dryocoetes villosusDysdercus sp.Dysmicoccus neobrevipesEdessa sp.Elachistidae, speciesElaphidion sp.Elateridae, speciesElateridae, speciesElaterinae, speciesElaterinae, speciesEntiminae, speciesEpitragus sp.Epitrix sp.Eremocoris fenestratusEremocoris sp.Erthesina fulloEuconocephalus sp.Eucetheola bidentataEuetheola sp.	1 119 20 1 1 2 1 4 1 1 1 1 1 3 5 1
Dryocoetes sp.Dryocoetes villosusDysdercus sp.Dysmicoccus neobrevipesEdessa sp.Elachistidae, speciesElaphidion sp.Elateridae, speciesElateridae, speciesElaterinae, speciesElaterinae, speciesElodes sp.Emblethis denticollisEpitragus sp.Epitragus sp.Eremocoris fenestratusEremocoris sp.Eriococcidae, speciesErthesina fulloEuetheola bidentataEuetheola sp.	119 20 1 20 1 2 1 4 1 1 1 1 3 5 1
Dryocoetes villosusDysdercus sp.Dysmicoccus neobrevipesEdessa sp.Elachistidae, speciesElaphidion sp.Elaphria sp.Elateridae, speciesElaterinae, speciesElaterinae, speciesElaterinae, speciesElodes sp.Emblethis denticollisEntiminae, speciesEpicauta sp.Epitragus sp.Epitrix sp.Eremocoris fenestratusEremocoris sp.Eriococcidae, speciesErthesina fulloEuconocephalus sp.Euetheola bidentataEuetheola sp.	20 1 1 2 1 4 1 17 1 1 1 3 5 1
Dysdercus sp.Dysmicoccus neobrevipesEdessa sp.Elachistidae, speciesElaphidion sp.Elaphidion sp.Elaphidion sp.Elateridae, speciesElateridae, speciesElaterinae, speciesElaterinae, speciesEleodes sp.Emblethis denticollisEntiminae, speciesEpicauta sp.Epitragus sp.Epitrix sp.Eremocoris fenestratusEremocoris sp.Erthesina fulloEuconocephalus sp.Euetheola bidentataEuetheola sp.	1 1 2 1 4 1 17 1 1 3 5 1
Dysmicoccus neobrevipesEdessa sp.Elachistidae, speciesElaphidion sp.Elaphria sp.Elateridae, speciesElaterinae, speciesElaterinae, speciesEleodes sp.Emblethis denticollisEntiminae, speciesEpitragus sp.Epitrix sp.Eremocoris fenestratusEremocoris sp.Eriococcidae, speciesErthesina fulloEuconocephalus sp.Euetheola bidentataEuetheola sp.	1 2 1 4 1 17 1 1 3 5 1
Edessa sp.Elachistidae, speciesElachistidae, speciesElaphria sp.Elateridae, speciesElaterinae, speciesElaterinae, speciesEleodes sp.Emblethis denticollisEntiminae, speciesEpicauta sp.Epitragus sp.Epitrix sp.Eremocoris fenestratusEremocoris sp.Eriococcidae, speciesErthesina fulloEuconocephalus sp.Euetheola bidentataEuetheola sp.	2 1 4 1 17 1 1 3 5 1
Elachistidae, speciesElaphidion sp.Elaphidion sp.Elaphria sp.Elateridae, speciesElaterinae, speciesElaterinae, speciesEleodes sp.Emblethis denticollisEntiminae, speciesEpicauta sp.Epitragus sp.Epitrix sp.Eremocoris fenestratusEremocoris sp.Eriococcidae, speciesErthesina fulloEuconocephalus sp.Euetheola bidentataEuetheola sp.	1 4 1 17 1 1 3 5 1
Elaphidion sp.Elaphria sp.Elateridae, speciesElaterinae, speciesElaterinae, speciesEleodes sp.Emblethis denticollisEntiminae, speciesEpicauta sp.Epitragus sp.Epitrix sp.Eremocoris fenestratusEremocoris sp.Eriococcidae, speciesErthesina fulloEuconocephalus sp.Euetheola bidentataEuetheola sp.	4 1 17 1 1 3 5 1
Elaphria sp.Elaphria sp.Elateridae, speciesElaterinae, speciesEleodes sp.Emblethis denticollisEntiminae, speciesEpicauta sp.Epitragus sp.Epitrix sp.Eremocoris fenestratusEremocoris sp.Eriococcidae, speciesErthesina fulloEuconocephalus sp.Euetheola bidentataEuetheola sp.	1 17 1 1 3 5 1
Elateridae, speciesElaterinae, speciesElaterinae, speciesEleodes sp.Emblethis denticollisEntiminae, speciesEpicauta sp.Epitragus sp.Epitrix sp.Eremocoris fenestratusEremocoris sp.Eriococcidae, speciesErthesina fulloEuconocephalus sp.Euetheola bidentataEuetheola sp.	17 1 1 3 5 1
Elaterinae, speciesEleodes sp.Emblethis denticollisEntiminae, speciesEpicauta sp.Epitragus sp.Epitrix sp.Eremocoris fenestratusEremocoris sp.Eriococcidae, speciesErthesina fulloEuconocephalus sp.Euetheola bidentataEuetheola sp.	1 1 3 5 1
Eleodes sp.Emblethis denticollisEntiminae, speciesEpicauta sp.Epitragus sp.Epitrix sp.Eremocoris fenestratusEremocoris sp.Eriococcidae, speciesErthesina fulloEuconocephalus sp.Euetheola bidentataEuetheola sp.	1 3 5 1
Emblethis denticollisEntiminae, speciesEpicauta sp.Epitragus sp.Epitrix sp.Eremocoris fenestratusEremocoris sp.Eriococcidae, speciesErthesina fulloEuconocephalus sp.Euetheola bidentataEuetheola sp.	3 5 1
Entiminae, speciesEpicauta sp.Epitragus sp.Epitrix sp.Eremocoris fenestratusEremocoris sp.Eriococcidae, speciesErthesina fulloEubulus sp.Euconocephalus sp.Euetheola bidentataEuetheola sp.	5 1
Epicauta sp.Epitragus sp.Epitrix sp.Eremocoris fenestratusEremocoris sp.Eriococcidae, speciesErthesina fulloEubulus sp.Euconocephalus sp.Euetheola bidentataEuetheola sp.	1
Epitragus sp.Epitrix sp.Eremocoris fenestratusEremocoris sp.Eriococcidae, speciesErthesina fulloEubulus sp.Euconocephalus sp.Euetheola bidentataEuetheola sp.	
Epitrix sp.Eremocoris fenestratusEremocoris sp.Eriococcidae, speciesErthesina fulloEubulus sp.Euconocephalus sp.Euetheola bidentataEuetheola sp.	0
Eremocoris fenestratusEremocoris sp.Eriococcidae, speciesErthesina fulloEubulus sp.Euconocephalus sp.Euetheola bidentataEuetheola sp.	9
Eremocoris sp.Eriococcidae, speciesErthesina fulloEubulus sp.Euconocephalus sp.Euetheola bidentataEuetheola sp.	1
Eriococcidae, speciesErthesina fulloEubulus sp.Euconocephalus sp.Euetheola bidentataEuetheola sp.	1
Erthesina fulloEubulus sp.Euconocephalus sp.Euetheola bidentataEuetheola sp.	2
Eubulus sp. Euconocephalus sp. Euetheola bidentata Euetheola sp.	1
Euconocephalus sp. Euetheola bidentata Euetheola sp.	5
Euetheola bidentata Euetheola sp.	2
Euetheola bidentata Euetheola sp.	2
	2
Euphoria sp.	1
	2
Eurydema oleraceum	5
Eurydema ornatum	8
Eurydema ventrale	2
Euryscelis suturalis	1
Eurythyrea sp.	1
Euschistus cornutus	1
Exora sp.	1
Eyprepocnemis plorans	1
Eysarcoris ventralis	17
Formicidae, species	4
Frankliniella sp.	1
Galeruca sp.	3
Galerucella sp.	1
Galleriinae, species	1
Gastrodes abietum	T
Gastrodes grossipes	1
Gelechiidae, species	_
Gelechioidea, species	1

	Number of
_	times
Taxon	intercepted
Geometridae, species	8
Geotomus punctulatus	1
Gerstaeckeria sp.	1
Giraudiella inclusa	2
Glenea sp.	1
Glyptotermes fuscus	1
Glyptotermes sp.	2
Gnathamitermes sp.	1
Gnathotrichus sp.	108
Gonioctena sp.	2
Gonocephalum sp.	10
Gonocerus acuteangulatus	1
Gonocerus sp.	1
Gonocerus venator	2
Grammophorus sp.	1
Graphosoma sp.	1
Gryllidae, species	9
Gryllinae, species	1
Gryllodes sp.	1
Gryllus bimaculatus	1
Gryllus campestris	1
Gryllus sp.	43
Gymnandrosoma sp.	1
<i>Gypona</i> sp.	1
Hadeninae, species	1
Halyomorpha picus	2
Heilipus sp.	2
Helicoverpa sp.	1
Helophorus sp.	1
Hemiptera, species	1
Hepialidae, species	1
Heraeus sp.	1
Herpetogramma sp.	1
Hesperiidae, species	2
Hesperophanes campestris	1
Hesperophanes sp.	64
Heterobostrychus aequalis	43
Heterobostrychus brunneus	3
Heterobostrychus sp.	5
Heteroptera, species	4
Heterotermes sp.	12
Hippopsis sp.	1
Holcostethus sphacelatus	16
Holcostethus vernalis	10
Homalodisca sp.	1
nomulouiscu sp.	±

	Number of times
Taxon	intercepted
Homoeocerus marginellus	1
Hoplandrothrips sp.	2
Horvathiolus superbus	3
Hyalochilus ovatulus	1
Hylastes angustatus	4
Hylastes ater	54
Hylastes attenuatus	18
Hylastes cunicularius	6
Hylastes linearis	6
Hylastes sp.	20
Hylesininae, species	2
Hylesinus crenatus	1
y Hylesinus sp.	5
Hylesinus varius	11
Hylobius abietis	8
Hylobius sp.	185
Hylurgops glabrotus	2
Hylurgops palliatus	295
Hylurgops sp.	39
Hylurgus ligniperda	245
Hylurgus sp.	47
Hymenoptera, species	26
Hypena gonospilalis	1
Hypena lividalis	1
Hypena sp.	2
Hypera constans	1
Hypera sp.	10
Hypocassida subferrugines	1
Hypocryphalus mangiferae	3
Hypocryphalus sp.	111
Hypothenemus sp.	180
Idiocerus sp.	7
Incisitermes modestus	2
Incisitermes sp.	23
Insecta, species	4
Ips acuminatus	23
lps amitinus	2
Ips cembrae	11
Ips erosus	474
Ips mannsfeldi	5
Ips sexdentatus	179
<i>lps</i> sp.	99
Ips typographus	268
Irbisia sp.	1
Ischnodemus sp.	2

	Number of
-	times
Taxon	intercepted 5
Isoptera, species	5
Kalotermes flavicollis	3
Kalotermes sp.	
Kalotermitidae, species	14
Lacon sp.	2
Lamia sp.	6
Lamia textor	4
Lamiinae, species	128
Largus sp.	1
Larinus cynarae	1
Larinus latus	1
Larinus sp.	4
Larinus turbinatus	1
Lepidoptera, species	21
Leptoglossus sp.	1
Leptostylus sp.	2
Leucania sp.	1
Ligyrocoris sp.	1
<i>Ligyrus</i> sp.	1
Liogenys macropelma	2
Liriomyza huidobrensis	1
<i>Listronotus</i> sp.	3
Lixus sp.	5
Lobometopon metallicum	1
Longitarsus sp.	3
Lycaenidae, species	1
Lyctidae, species	71
Lyctus simplex	3
Lyctus sp.	11
Lygaeidae, species	6
Lygaeoidea, species	8
Lygaeosoma sardeum	62
Lygaeus equestris	4
Lygaeus pandurus	1
Lygus gemellatus	1
<i>Lygus</i> sp.	5
Lymantriidae, species	2
Macrocopturus cribricollis	1
Macroglossum stellatarum	2
Macroscytus sp.	1
Marshallius sp.	2
Mecaspis alternans	1
Mecinus circulatus	1
Mecinus sp.	4
Mecopus sp.	2

	Number of times
Taxon	intercepted
Megacyllene sp.	2
Megalonotus chiragrus	95
Melalgus sp.	4
Melanaspis sp.	1
Melanocoryphus	24
albomaculatus	
Melanophila cuspidata	18
<i>Melanophila</i> sp.	43
<i>Melanoplus</i> sp.	1
Membracidae, species	2
Metamasius hemipterus	1
<i>Metoponium</i> sp.	1
Metopoplax origani	4
<i>Metopoplax</i> sp.	1
Micrapate brasiliensis	1
Micrapate scabrata	4
<i>Micrapate</i> sp.	7
Microplax interruptus	1
<i>Microplax</i> sp.	1
<i>Microtheca</i> sp.	1
Minthea rugicollis	12
Minthea sp.	3
Miridae, species	8
Mocis frugalis	2
Mocis undata	1
Mogoplistidae, species	5
Molorchus sp.	4
Molytinae, species	1
Monarthrum sp.	4
Monochamus alternatus	15
Monochamus	2
galloprovincialis	
Monochamus sartor	3
<i>Monochamus</i> sp.	452
Monochamus sutor	5
Monochamus teserula	1
Monosteira unicostata	1
Mordellidae, species	2
Mormidea sp.	1
Myochrous sp.	2
Myrmicinae, species	3
Nasutitermes costalis	4
Nasutitermes ephratae	2
Nasutitermes nigriceps	1
Nasutitermes sp.	6

	Number of times
Taxon	intercepted
Nemapogon sp.	3
Nematocera, species	3
Neoclytus olivaceus	1
Neoclytus sp.	4
Neoconocephalus guttatus	1
Neoconocephalus punctipes	2
Neoconocephalus sp.	4
Neotermes connezus	1
Neotermes modestus	2
Neotermes sp.	10
<i>Neottiglossa</i> sp.	1
Niphades sp.	1
Niphades variegatus	1
Noctuidae, species	37
Noctuinae, species	1
Nymphalidae, species	2
Nysius ericae	1
Nysius graminicola	1
Nysius senecionis	1
<i>Nysius</i> sp.	81
Nysius stalianus	1
Nysius thymi	1
Odontocera sp.	1
Oecophoridae, species	9
Olethreutinae, species	2
Omalus sp.	1
Opatrinae, species	3
Opogona sacchari	2
<i>Opogona</i> sp.	2
Orthostethus sp.	1
Orthotomicus erosus	4
Orthotomicus laricis	30
Orthotomicus proximus	2
Orthotomicus sp.	36
Orthotomicus suturalis	3
Oryctes rhinoceros	2
Osbornellus sp.	1
Ostrinia furnacalis	1
Otiorhynchus sp.	6
Oulema sp.	7
Ovalisia sp.	2
Oxycarenus pallens	1
Oxycarenus sp.	1
Oxypleurus nodieri	3
Ozophora sp.	1

	Number of times
Taxon	intercepted
Pachybrachius sp.	1
Pagiocerus sp.	1
Palaeocallidium sp.	1
Palomena prasina	1
Pangaeus rugiceps	4
Paraparomius lateralis	1
Pareuchaetes insulata	1
Parlatoria blanchardi	1
Paromius gracilis	1
Pectinophora gossypiella	3
Peltophorus sp.	1
Pentatomidae, species	10
Perissus delerei	1
Peritrechus gracilicornis	253
Phaedon cochleariae	1
Phaedon sp.	1
Phaenops sp.	1
Pheidole megacephala	1
Pheidole sp.	13
Phlaeothripidae, species	4
Phloeosinus rudis	24
Phloeosinus sp.	47
Phloeotribus scarabaeoides	3
Phloeotribus sp.	4
Phlogophora meticulosa	1
Phoracantha recurva	2
Phoracantha sp.	3
Phratora sp.	1
Phycitinae, species	6
Phylinae, species	1
Phyllobius sp.	2
Phyllophaga sp.	6
Phyllotreta sp.	9
Phymatodes sp.	60
Physonota sp.	1
Pieridae, species	1
Pieris brassicae	2
Pissodes castaneus	12
Pissodes harcyniae	1
Pissodes notatus	1
Pissodes pini	10
Pissodes sp.	288
Pityogenes bidentatus	26
Pityogenes bistridentatus	35
Pityogenes calcaratus	4
. hybyenes calculatus	т

	Number of
	times
Taxon	intercepted
Pityogenes chalcographus	531
Pityogenes quadridens	7
Pityogenes sp.	20
Pityogenes trepanatus	1
Pityokteines curvidens	2
Pityokteines sp.	2
Pityokteines spinidens	12
Pityophthorus mexicanus	6
Pityophthorus pityographus	14
Pityophthorus sp.	713
<i>Placosternus</i> sp.	1
Plagionotus christophi	3
Plagionotus sp.	2
Planococcus halli	1
Platycleis sp.	1
Platynota sp.	1
Platyplax salviae	3
Platypodidae, species	54
Platypus sp.	12
Platysenta sp.	2
Plusiinae, species	1
Podagrica malvae	1
Podagrica sp.	1
Polycesta sp.	4
Polydrusus sp.	1
Polygraphus poligraphus	45
Polygraphus proximus	1
Polygraphus sp.	18
Polygraphus subopacus	2
Prosoplus sp.	1
Prostephanus sp.	2
Protaetia orientalis	1
Pseudococcidae, species	1
Pseudohylesinus variegatus	3
Pseudopamera sp.	2
Pseudopityophthorus sp.	63
Pseudothysanoes sp.	1
Psychidae, species	7
Psyllidae, species	1
Psylliodes sp.	3
Pteleobius vittatus	1
Pycnarmon cribrata	1
Pyralidae, species	8
Pyraustinae, species	5
Pyrgocorypha sp.	1

	Number of times
Taxon	intercepted
Pyrrhalta sp.	2
Pyrrhidium sanguineum	6
Pyrrhidium sp.	2
Pyrrhocoris apterus	8
Raglius alboacuminatus	98
Reticulitermes chinensis	1
Reticulitermes lucifugus	7
Reticulitermes sp.	5
Reuteroscopus sp.	1
Rhagium mordax	2
Rhagium sp.	13
Rhaphidophoridae, species	1
Rhaphigaster nebulosa	60
Rhinotermitidae, species	3
Rhopalidae, species	1
Rhopalus parumpunctatus	1
Rhopalus sp.	2
Rhopalus subrufus	1
Rhynchaenus sp.	1
Rhynchites bacchus	1
Rhynchitidae, species	1
Rhynchophorus palmarum	1
Rhyncolus elongatus	2
Rhyncolus sp.	6
Rhyparida sp.	2
Rhyparochromidae, species	4
Rhyparochromus confusus	4
Rhyparochromus pini	3
Rhyparochromus quadratus	1
Rhyparochromus sp.	3
Rhyparochromus vulgaris	45
Rhyssomatus sp.	2
Rhytidoderes plicatus	1
Ricania fumosa	1
Riodinidae, species	1
Ropica sp.	1
Rugitermes sp.	10
Sambus sp.	1
Saperda carcharias	5
Saperda scalaris	1
Saperda sp.	18
Scantius aegyptius	2
Scarabaeidae, species	7
Sciocoris maculatus	14
Sciocoris sp.	3
	-

	Number of times	
Taxon	intercepted	
Scolopostethus affinis	1	
Scolopostethus decoratus	1	
Scolytidae, species	2504	
Scolytinae, species	12	
Scolytodes sp.	2	
Scolytoplatypus sp.	2	
Scolytus intricatus	13	
Scolytus ratzeburgi	2	
Scolytus scolytus	1	
	76	
Scolytus sp.	1	
Scotinophara sp.	1	
Scyphophorus sp.	1	
Scythridinae, species	1	
Sehirus bicolor		
Selepa sp.	2	
Semanotus sp.		
Semiothisa sp.	1	
Sesiidae, species	2	
Shirahoshizo sp.	14	
Sinoxylon anale	115	
Sinoxylon conigerum	76	
Sinoxylon indicum	1	
Sinoxylon sp.	21	
Sipalinus gigas	3	
Sipalinus sp.	2	
Sirex noctilio	8	
Sirex sp.	3	
Siricidae, species	108	
Sitona crinita	2	
Sitona discoideus	1	
Sitona humeralis	5	
Sitona sp.	147	
Smicronyx sp.	1	
Sminthuridae, species	1	
Solenopsis invicta	1	
Solenopsis sp.	4	
Spermophagus sericeus	1	
Sphacophilus sp.	1	
Sphenophorus sp.	2	
Sphenoptera sp.	1	
Sphingidae, species	1	
Sphingonotus sp.	1	
Spilosoma lubricipeda	1	
Spilosoma sp.	2	
Spodoptera litura	4	

	Number of
Tauan	times
Taxon	intercepted
Spodoptera sp.	2
Stagonomus pusillus	2
Stenocarus fuliginosus	1
Stenoscelis sp.	37
Stephanopachys quadricollis	72
Stephanopachys sp.	1
Sternochetus mangiferae	1
Sternochetus sp. Stictopleurus crassicornis	5
	1
Stictopleurus sp.	1
Stizocera sp.	2
Stromatium langiaarna	1
Stromatium longicorne	1
Synanthedon sp.	1
Syphrea sp.	_
Systena sp.	1 7
Taphropeltus contractus	
Taphrorychus bicolor	21
Taphrorychus sp.	27
Taphrorychus villifrons	17
Targionia vitis	1
Teleogryllus commodus	1
Teleogryllus mitratus	1
Teleogryllus sp.	2
Tenebrionidae, species	10
<i>Tentyria</i> sp.	1
Tephritidae, species	1
Tephritis sp.	2
Termes panamaensis	2
Termitidae, species	1
Tessaratomidae, species	1
Tesserocerus sp.	1
Tetramorium sp.	1
Tetrigidae, species	1
Tetropium castaneum	83
Tetropium fuscum	6
<i>Tetropium</i> sp.	134
Tettigoniidae, species	1
Thripidae, species	4
Thrips meridionalis	1
Thrips palmi	3
Thyreocoris scarabaeoides	1
Thysanoptera, species	1
Tineidae, species	26
Tingidae, species	1

Taxon	Number of times intercepted	
Tipula marmorata	1	
Tipula sp.	1	
Tipulidae, species	1	
<i>Tolype</i> sp.	1	
Tomarus sp.	1	
Tomaspis inca	1	
Tomicus minor	2	
Tomicus piniperda	149	
Tomicus sp.	32	
Tortricidae, species	8	
Torymus sp.	6	
Trachyderes sp.	16	
Tremex fusicornis	1	
Trichoferus sp.	3	
Trigonorhinus sp.	1	
Trimerotropis pallidipennis	2	
Trirhabda sp.	1	
Trogoderma granarium	12	
<i>Trogoderma</i> sp.	2	
Trogoxylon praeustum	1	
Trogoxylon sp.	3	
<i>Tropicanus</i> sp.	1	
Tropidothorax leucopterus	3	
Tropistethus sp.	1	
Trypodendron domesticum	7	
Trypodendron signatum	6	
<i>Tychius</i> sp.	3	
Typhlocybinae, species	1	
Typophorus sp.	3	
<i>Ulus</i> sp.	2	
Urgleptes sp.	1	
Uroleucon sp.	1	
Xanthochilus saturnius	32	

Taxon	Number of times intercepted	
Xestocephalus sp.	1	
<i>Xyleborinus</i> sp.	4	
Xyleborus apicalis	1	
Xyleborus eurygraphus	25	
<i>Xyleborus</i> sp.	38	
Xylechinus pilosus	3	
<i>Xylechinus</i> sp.	10	
<i>Xylobiops</i> sp.	11	
<i>Xylocopa</i> sp.	1	
<i>Xylodiplosis</i> sp.	1	
Xylopsocus capucinus	10	
Xyloryctes fureata	1	
Xylosandrus morigerus	1	
<i>Xylosandrus</i> sp.	1	
Xylothrips flavipes	4	
Xylotrechus grayi	1	
Xylotrechus magnicollis	3	
Xylotrechus rusticus	14	
<i>Xylotrechus</i> sp.	119	
<i>Xystrocera</i> sp.	4	
Yponomeutidae, species	1	
Zascelis sp.	3	
Zootermopsis sp.	1	
Zygogramma sp.	1	
Zygopinae, species	1	
<i>Zygops</i> sp.	1	
Mites		
Acari, species	1	
Ixodes hexagonus	1	
Tetranychus sp.	2	

1

2

Note: Not AQIM data collection.

	Number of	
Tawar	Times	
Taxon	Intercepted	
Molluscs	1	
Achatina fulica	1	
Achatina sp.		
Acusta despecta	5	
Acusta tourannensis	1	
Arianta arbustorum	1	
Arion sp.	3	
Bradybaena seiboldtiana		
Bradybaena sp.	2	
Bradybaenidae, species	9	
Candidula gigaxii	1	
Candidula intersecta	2	
Candidula sp.	6	
Candidula unifasciata	1	
Cathaica fasciola	6	
Cathaica sp.	1	
Cepaea sp.	1	
Cernuella (xerocincta)	10	
Cernuella cf.	1	
Cernuella cisalpina	56	
Cernuella sp.	23	
Cernuella virgata	26	
Chilostoma cingulata	1	
Cochlicella acuta	6	
Cochlicella conoidea	1	
Cochlicella sp.	1	
Cornu aspersum	98	
Cryptozona siamensis	1	
Deroceras panormitanum	1	
Deroceras sp.	4	
Eobania constantinae	1	
Eobania vermiculata	13	
Euhadra sp.	1	
Fruticicola fruticum	1	
Helicarion sp.	7	
Helicarionidae, species	2	
Helicella itala	6	
Helicella maritima	5	
Helicella neglecta	1	
Helicella sp.	4	
Helicella variabilis	2	
Helicella virgata	11	
Helicellidae, species	1	
Helicellinae, species	19	
Helicidae, species	11	

Toyon	Number of Times	
Taxon Helix cincta	Intercepted	
Helix lucorum	1	
	<u> </u>	
Helix sp.	4	
Hygromia cinctella	5	
Hygromiidae, species	3	
Karaftahelix blakeana	3	
Limacidae, species	3	
Limacus maculatus	1	
Limax cinereoniger	_	
Limax sp.	1	
Massylaea punica	1	
Microxeromagna armillata	5	
Mollusca, species	4	
Monacha bincinctae	1	
Monacha cantiana	6	
Monacha cartusiana	31	
Monacha cf.	4	
Monacha sp.	12	
Monachoides glabella	1	
Monachoides incarnatus	2	
Otala punctata	2	
Otala sp.	6	
Oxychilus sp.	2	
Phenacolimax major	1	
Pomacea canaliculata	1	
Prietocella barbara	16	
Stylommatophora, species	1	
Subulina sp.	1	
Succinea costaricana	1	
Succinea horticola	1	
Succinea sp.	2	
Theba pisana	62	
Trochoidea cretica	7	
Trochoidea elegans	3	
Trochoidea pyramidata	2	
Trochoidea sp.	1	
Trochoidea trochoides	2	
Vitrinidae, species	1	
Xerolenta obvia	3	
Xeropicta derbentina	1	
Xeropicta protea	3	
Xeropicta sp.	1	
Xerosecta cespitum	5	
Xerotricha conspurcata	399	
Zonitidae, species	1	

Taxon	Number of Times Intercepted
Weeds	
Asteraceae, species	2
Avena ludoviciana	1
Avena sterilis	1
Azolla pinnata	1
Imperata cylindrica	9
Ipomoea aquatica	1
<i>Oryza</i> sp.	2

Taxon	Number of Times Intercepted
Pennisetum polystachion	1
Poaceae, species	2
Saccharum sp.	1
Saccharum spontaneum	5
<i>Setaria</i> sp.	3
Solanum sp.	1
Tridax procumbens	1
Note: Not AQIM data collection.	

1

2

3 4

Table A19-9: Types of Reportable Pests Intercepted on or in Wood Materials during Regular

- Phytosanitary Inspections of Maritime Cargo Nationwide between January 1985 and May 2007
 - Pest typeNumber of interceptionsDiseases27Insects14,262Mites4Molluscs978Weeds31Grand Total15,301

5 6 Note: Not AQIM data collection.

7 Many pests belonging to taxa that have been intercepted on WPM are already established and invasive

8 in Hawai'i (Nishida 2002), including the following scolytid beetles (CABI 2006). The tropical nut borer,

9 *Hypothenemus obscurus* (F.), occurs mainly in South and Central America, and attacks eucalyptus,

10 macadamia, coffee and other hosts. The Asian ambrosia beetle, *Xylosandrus crassiusculus*

11 (Motschulsky), is native to Asia, and feeds on coffee, sugarcane, litchi, and a large number of other

12 species. The shot-hole borer, *Xylosandrus compactus* (Eichhoff), is native to Asia, and attacks coffee,

13 cinnamon, and mango, among other plants. The tea shot-hole borer, *Euwallacea fornicatus* (Eichhoff), is

also native to Asia; it attacks macadamia, avocado, pomegranate, guava, tea, and many other plants.

15 The island pinhole borer, *Xyleborus perforans* (Wollaston), is native to Asia and Australia, has an

16 immense host range (Gray and Wylie 1974), and has been intercepted by Japan and other countries

17 from imported timber of many species and families (Ohno 1990). The brown twig beetle, *Xylosandrus*

18 *morigerus* (Blandford), is native to Asia, and invasive in large parts of the world; it is highly polyphagous,

19 feeding on coffee, cocoa, avocado, and teak. Likewise, the bamboo tiger longhorn beetle, *Chlorophorus*

20 *annularis* (F.) (Cerambycidae), has been introduced and is widespread in Hawai'i (Nishida 2002; CABI

21 2006).

22 In a recent pest risk assessment (Stanaway et al. 2001), Australian researchers surveyed the wood floors

- of empty sea cargo containers for dead and live pests. They found pests in 1,174 out of 3,001 containers,
- collecting over 7,400 insects belonging to 18 orders and at least 114 families. Most of the time, a
- 25 container harbored only one or two different pest species. Also found were spiders, isopods, mites,

- 1 millipedes, centipedes, scorpions, and ticks. Among the insect pests collected were Chinese rose beetle,
- 2 *Adoretus sinicus* Burmeister, introduced and invasive in Hawai'i, as well as unidentified species of the
- 3 genera *Hypothenemus, Solenopsis,* and *Vespula*. The study concluded that even though the relative
- 4 frequency of sea cargo containers with wood floors infested with exotic pests is very low, this pathway
- 5 represents a significant risk due to the immense volume of containers entering ports.
- 6 A large number of pests potentially associated with WPM have, not surprisingly, already been
- 7 introduced into Hawai'i and have established populations there. However, there is still a long list of
- 8 species from all over the world that are not yet known to occur in Hawai'i, but have the potential to be
- 9 introduced on or in WPM (Table A19-10). This evaluation concludes that, unless more effective
- 10 safeguarding measures are introduced, many of these pests may be expected to appear and cause
- economic, as well as ecological, damage in Hawai'i over the coming years.

Order: Family	Species	Distribution ^a	References
Coleoptera: Bostrichidae	Heterobostrychus	sub-Saharan Africa,	Pasek 2000; Haack 2006;
	brunneus (Murray)	United States (CA)	Schabel 2006
	Sinoxylon anale Lesne	Australia, Brazil, China,	Pasek 2000; Teixeira et
		India, Indonesia, New	al. 2002
		Zealand, Philippines,	
		Saudi Arabia, Southeast	
		Asia, Sri Lanka, United	
		States (CA, FL, MI, NY,	
		OH, PA), Venezuela	
	Sinoxylon crassum Lesne	East Africa, India,	Singh and Bhandari
		Pakistan, Southeast	1987; Singh Rathore
		Asia	1995; Gul and Bajwa
			1997; Pasek 2000;
			Walker 2006
	Xylothrips flavipes (Illiger)	Greece, Madagascar,	Lesne 1900; Pasek 2000;
		North Africa, Southeast	Nardi 2004
		Asia	
Coleoptera: Buprestidae	Buprestis haemorrhoidalis	Canary Islands, Europe,	Pasek 2000; Löbl and
	Herbst	Kazakhstan	Smetana 2006
	Melanophila cuspidata	North Africa, southern	Pasek 2000; Kubán 2004
	(Klug)	Europe	
Coleoptera: Cerambycidae	Callidiellum rufipenne	China, Italy, Japan,	Hoebeke 1999; Pasek
	(Motschulsky)	Korea, Russia, Spain,	2000
		Taiwan, United States	
		(CT, NC, WA)	
	Euryscelis suturalis	Caribbean, United	Cazier and Lacey 1952;
	(Olivier)	States (FL)	Pasek 2000
	Monochamus alternatus	China, Japan, Korea,	Pasek 2000; Kawai et al.
	(Hope)	Laos, Taiwan, Vietnam	2006
	Plagionotus christophi	Japan, Korea,	Cherepanov 1988; Pasek
	Kraatz	northeastern China,	2000; KFS 2004
		southeastern Central	
		Asia	

Order: Family	Species	Distribution ^a	References
	Pyrrhidium sanguineum (L.)	Europe, North Africa, West Asia	Pasek 2000; Hoskovec and Rejzek 2006
	Stromatium barbatum (F.)	Bangladesh, Burma, East Africa, India, Pakistan	CAB 1985; Pasek 2000
	Xylotrechus grayi (White)	China, Japan, Korea, Taiwan	Pasek 2000; Hua 2002
	<i>Xylotrechus magnicollis</i> (Fairmaire)	Burma, China, India, Laos, Russia, Taiwan	Pasek 2000; Hua 2002
Coleoptera: Curculionidae	Pissodes pini (L.)	Russia, western Europe	Kulinich and Orlinskii 1998; Pasek 2000
Coleoptera: Scolytidae	Carphoborus minimus (F.)	Italy, Spain, Turkey	Haack 2001
	Carphoborus pini Eichhoff	Italy, Spain	Haack 2001
	Carphoborus rossicus Semenov	Germany	Haack 2001
	Cryphalus asperatus (Gyllenhal)	Germany, Italy	Haack 2001
	Cryphalus piceae (Ratzeburg)	France, Italy	Haack 2001
	Crypturgus cinereus (Herbst)	Australia, Belgium, Germany, Russia, Spain	Haack 2001
	<i>Crypturgus mediterraneus</i> Eichhoff	France, Italy, Netherlands, Portugal, Spain	Haack 2001
	<i>Crypturgus numidicus</i> Ferrari	Estonia, Greece, Latvia, Spain	Haack 2001
	Dryocoetes autographus (Ratzeburg)	Belgium, Brazil, Germany, Italy, Russia	Haack 2001
	Dryocoetes villosus (F.)	Belgium, France, Germany, Italy, United Kingdom	Haack 2001
	Euwallacea validus (Eichhoff) (= Xyleborus validus Eichhoff)	Burma, China, Costa Rica, Japan, Korea, Malaysia, Philippines, United States (LA, MD, NY, PA), Vietnam	Pasek 2000; Haack 2001; Cognato 2004a
	Gnathotrichus materiarius (Fitch)	Dominican Republic, United States (OR, SD), western Europe	Mudge et al. 2001
	Hylastes angustatus (Herbst)	Belgium, France	Haack 2001
	Hylastes ater (Paykull)	Chile, France, Germany, Italy, Spain	Haack 2001
	Hylastes attenuatus Erichson	France, Italy, Portugal, South Africa, Spain	Haack 2001
	Hylastes cunicularius Erichson	Belgium, Germany, Italy, Spain	Haack 2001
	Hylastes linearis Erichson	Italy, Portugal, Spain	Haack 2001

Order: Family	Species	Distribution ^a	References
Coleoptera: Scolytidae	Hylastes opacus Erichson	Brazil, Canada, Russia, United States (ME, NH, NY, OR, WV)	Mudge et al. 2001; Haack 2001; 2006
	Hylesinus varius (F.)	Belgium, Italy, United Kingdom	Haack 2001
	<i>Hylurgops glabratus</i> (Zetterstedt)	Italy	Haack 2001
	Hylurgops palliatus (Gyllenhal)	Belgium, Germany, Italy, Spain, United Kingdom, United States (PA)	Haack 2001; 2006
	Hylurgus ligniperda (F.)	Chile, France, Italy, Portugal, Spain, United States (NY)	Haack 2001; 2006
	Ips acuminatus (Gyllenhal)	China, France, Italy, Russia, Spain	Haack 2001
	Ips amitinus (Eichhoff)	Finland, Italy	Haack 2001
	Ips cembrae (Heer)	Belgium, China, Germany, Italy	Haack 2001
	Ips mannsfeldi (Wachtl)	Spain, Turkey	Haack 2001
	Ips sexdentatus (Börner)	Belgium, France, Italy, Portugal, Spain	Haack 2001
	Ips typographus (L.)	Belgium, France, Germany, Italy, Russia	Haack 2001
	Orthotomicus erosus (Wollaston)	China, Mediterranean Region, United States (CA), West and Central Asia	Lee et al. 2005
	Orthotomicus laricis (F.)	France, Germany, Italy, Russia, Spain	Haack 2001
	Orthotomicus proximus (Eichhoff)	Finland, Italy	Haack 2001
	Orthotomicus suturalis (Gyllenhal)	Estonia, France, Germany, United Kingdom	Haack 2001
	<i>Phloeosinus rudis</i> Blandford	Belgium, Japan	Haack 2001
	Phloeotribus scarabaeoides (Bernard)	Asia, Mediterranean Region, southern Europe	Pasek 2000; Rodríguez et al. 2003
	Pityogenes bidentatus (Herbst)	France, Germany, Italy, Portugal, Spain, United States (NY)	Haack 2001; 2006
	Pityogenes bistridentatus (Eichhoff)	France, Italy, Spain, Turkey, United Kingdom	Haack 2001
Coleoptera: Scolytidae	Pityogenes calcaratus (Eichhoff)	France, Italy, Spain	Haack 2001
	Pityogenes chalcographus (L.)	Belgium, Germany, Italy, Russia, Spain	Haack 2001
	Pityogenes quadridens	Finland, Lithuania,	Haack 2001

Order: Family	Species	Distribution ^a	References	
	(Hartig)	Portugal, Spain, Turkey		
	Pityogenes trepanatus	Lithuania	Haack 2001	
	(Nordlinger)			
	Pityokteines curvidens (Germar)	France, Greece, Italy	Haack 2001	
	Pityokteines spinidens	Austria, France,	Haack 2001	
	(Reitter)	Germany, Italy, Russia		
	Pityophthorus	France, Germany, Italy,	Haack 2001	
	pityographus (Ratzeburg)	Netherlands	-	
	Polygraphus poligraphus (L.)	Belgium, Germany, Italy, Russia, United Kingdom	Haack 2001	
	Polygraphus subopacus Thomson	Azerbaijan, Italy	Haack 2001	
	Pteleobius vittatus (F.)	Italy	Haack 2001	
	Scolytus intricatus	Belgium, France,	Haack 2001	
	(Ratzeburg)	Germany, Italy		
	Scolytus ratzeburgi Janson	Finland, Russia, Ukraine	Haack 2001	
	Scolytus scolytus (F.)	United Kingdom	Haack 2001	
	Taphrorychus bicolor	Belgium, Finland,	Haack 2001	
	(Herbst)	France, Germany, Netherlands		
	Taphrorychus villifrons	Belgium, France,	Haack 2001	
	(Dufour)	Germany, Latvia,		
		Turkey		
	Tomicus minor (Hartig)	Brazil, Italy, New Zealand, Turkey	Haack 2001	
	Tomicus piniperda (L.)	Belgium, France, Italy, Spain, United Kingdom, United States (OH)	Haack 2001; 2006	
	Trypodendron domesticum (L.)	Italy, Turkey	Haack 2001	
	Trypodendron signatum (F.)	Belgium, France, Germany, Netherlands	Haack 2001	
Coleoptera: Scolytidae	Xyleborinus alni (Niisima)	Austria, former Czechoslovakia, Germany, Japan, Poland, Russia, United States (OR, WA)	Mudge et al. 2001	
	<i>Xyleborus californicus</i> Wood	Canada, Russia, United States (AR, CA, DE, MD, OR, SC)	Mudge et al. 2001	
	Xyleborus eurygraphus (Ratzeburg)	North Africa, southern and western Europe, Turkey	Haack 2001; Cognato 2004b	
	Xyleborus pfeili (Ratzeburg)	Africa, Asia, Europe, New Zealand, United States (MD, OR)	Mudge et al. 2001	
	Xyleborus similis Ferrari	Africa, Asia, Australia, Micronesia, United States (TX)	Wood 1960; Rabaglia et al. 2006	

Order: Family	Species	Distribution ^a	References
	Xyleborus xylographus (Say)	Canada, Caribbean, United States (CA, OR)	Mudge et al. 2001
	Xylechinus pilosus (Ratzeburg)	Europe	Haack 2001; Alonso- Zarazaga 2004
	Xyloterinus politus (Say)	Canada, United States (WA)	Mudge et al. 2001
Hymenoptera: Siricidae	Sirex noctilio F.	Australia, Italy, New Zealand, South Africa, Spain, United States (NY)	Hoebeke et al. 2005
Hymenoptera: Xiphydriidae	Xiphydria prolongata (Geoffroy)	Russia, United States (MI, NJ, OR), western Europe	Mudge et al. 2001
Isoptera: Rhinotermitidae	Coptotermes crassus Snyder	Mexico, Central America	Constantino 1998; Pasek 2000

1 2 U.S. state abbreviations: AR = Arkansas, CA = California, CT = Connecticut, DE = Delaware, FL = Florida, LA

= Louisiana, MD = Maryland, ME = Maine, MI = Michigan, NC = North Carolina, NH = New Hampshire, NJ = New

3 Jersey, NY = New York, OH = Ohio, OR = Oregon, PA = Pennsylvania, SC = South Carolina, SD = South Dakota, TX =

4 Texas, WA = Washington, WV = West Virginia 5

6 A19.1 SUMMARY	,
-----------------	---

7	٠	Hawai'i receives cargo with WPM from numerous countries all over the world.
8	•	WPM is routinely reused and reconditioned, so that its origin usually cannot be determined.
9	•	The effectiveness of the International Standard, ISPM #15, has not been demonstrated.
10 11 12	•	An unfortunate lack of suitable data makes it impossible precisely to quantify the likelihood of introducing exotic pests into Hawai'i on or in WPM. However, it is likely that considerable numbers of pests have been entering Hawai'i in WPM.
13	•	Inspectors at ports-of-entry in Hawai'i intercept only a small fraction of these pests.
14 15 16	•	Many exotic species that have been intercepted on WPM have already established populations in Hawai'i, where they attack many economically or ecologically important hosts.
17 18	•	A significant number of insects worldwide are imminent pests for Hawai'i with a potential for introduction via the WPM pathway.

1 A20 THE MILITARY

2 A20.1 MILITARY PRESENCE IN HAWAI'I

3 Because of its Central Pacific location, Hawai'i has been of strategic importance for more than half a century, hence the large military presence (Kelly 1998b). Almost 100,000 military personnel and their 4 5 dependents made up 8% of Hawai'i's population in 1994 (Kelly 1998b), the highest proportion of any 6 state in the country. Military expenditures of \$3.2 billion in 1994 accounted for 9% of the gross state 7 product (Kelly 1998b). In 2004, defense spending was \$4.8 billion (HDBEDT 2007). The military employed 8 17,000 civilians, almost 3% of Hawai'i's workforce, with an annual payroll of \$670 million in 1994. All five 9 services were represented: Army personnel made up 44%, Navy 25%, Marine Corps 16%, Air Force 12%, 10 and Coast Guard 3% of the total. The Hawai'i National Guard accounted for almost 5,000 residents. The 11 military reduced active duty personnel in Hawai'i by 28%, from 61,019 in 1980 to 44,193 in 1994. Most 12 military personnel in Hawai'i are stationed on the island of Oahu, with fewer than 200 active duty 13 personnel assigned to other islands. There are about 100 military installations in the islands. Seventy-14 eight percent (78%) of personnel are stationed at four: Schofield Barracks, Pearl Harbor, Marine Corps 15 Base Hawai'i (MCBH), and Hickam Air Force Base (AFB), all on Oahu. Seventy-seven percent (77%) of 16 civilian personnel work at Pearl Harbor, Hickam AFB, Tripler Army Hospital, and Fort Shafter Army Base 17 (Kelly 1998b). Approximately 12,000 military members and their families move to and from Hawai'i each

- 18 year (USPACOM, 1998).
- 19 In 1998, the United States Pacific Command (USPACOM) reported 57,987 military and 22,984 civilian
- 20 personnel in Hawai'i (excluding Air Guard) (USPACOM 1998). The 2000 United States Census recorded
- 21 39,036 military personnel in Hawai'i (Clark and Weismantle 2003). Despite declines in personnel, the
- 22 military budget in Hawai'i increased from \$862 million in 1977 to \$3.2 billion in 1994 (Kelly 1998b).

23 A20.1.1 United States Pacific Command

- 24 The headquarters for the USPACOM Army, Navy, Air Force, and Marine Corps are located on Oahu.
- 25 USPACOM's area of responsibility (AOR) extends from the west coast of the continental United States to
- the eastern shores of Africa, and covers over 700 million km², about half of the Earth's surface. There
- are 43 countries with over 60% of the world's population in this area. It contains countries with the
- 28 world's six largest armed forces: People's Republic of China, Russia, United States, India, North Korea,
- and South Korea. Five of seven U.S. mutual defense treaties are with nations in the AOR. In 1998, the
- 30 command had about 300,000 military personnel deployed, about one-fifth of the total U.S. active duty
- 31 military force (USPACOM 1998). Most of the military traffic from the Pacific Region to Hawai'i is from
- 32 Guam, Japan, and Korea (Simon 2006b).
- 33 In addition, four sub-unified commands report to USPACOM: U.S. Forces Korea, U.S. Forces Japan,
- 34 Special Operations Command Pacific at Camp Smith, and the Alaskan Command. USPACOM deploys
- about 100,000 forward forces in the western Pacific, Japan, Korea, and Guam. A second tier of forward
- 36 forces is based in Hawai'i and Alaska (USPACOM 1998).

- 1 The U.S. Navy Pacific Fleet, headquartered at Makalapa Crater near Pearl Harbor, is the world's largest
- 2 naval command, with nearly half of the Navy's total strength. It is active in the Arctic, Indian, and Pacific
- 3 oceans, and conducts more than 200 peacetime exercises per year. In 1998, the fleet had 190 ships,
- 4 1,400 Navy and Marine Corps aircraft, 222,000 Navy and Marine Corps personnel, and 38 shore
- 5 installations. It employed 519 military and 230 civilian personnel in Hawai'i, on a payroll of \$30 million
- 6 and \$10 million, respectively. The total annual budget in Hawai'i was \$405 million (USPACOM 1998).
- 7 The U.S. Army Pacific Command (USARPAC) is headquartered at Fort Shafter. It has command and
- 8 control of U.S. Army forces in the Pacific, except those in Korea. Terrain in the AOR varies from arid
- 9 deserts and tropical rain forests to arctic tundra. Soldiers are based on the U.S. mainland (including
- 10 Alaska), Hawai'i, Guam, American Samoa, the CNMI, and Japan (USPACOM 1998).
- 11 Marine Forces Pacific (MARFORPAC) is the largest field command in the U.S. Marine Corps, deployed
- 12 both ashore and afloat. It is led by the Marine Force Commander. Combat and support forces were
- 13 more than 80,000 strong in 1998. There are two major subordinate commands: First Marine
- 14 Expeditionary Force, headquartered in California, and the Third Marine Expeditionary Force,
- 15 headquartered in Japan. An air-ground-logistics team, which numbered 6,800 marines and sailors in
- 16 1998, is also located at MCBH, Kaneohe Bay (USPACOM 1998).
- 17 Air Force Pacific (PACAF), the air component of USPACOM, is headquartered at Hickam AFB. It is
- 18 responsible for most Air Force units, bases, and facilities in the Pacific and Alaska. The command
- 19 employs military and civilian personnel in nine major locations and numerous smaller ones, primarily in
- 20 Hawai'i, Alaska, Japan, Guam, and South Korea. In 1998, about 300 fighter and attack aircraft were
- assigned to the command. There were 45,930 personnel, with 32,682 on active duty, 5,051 reserve
- 22 components, and 8,197 civilians. Flying hours were 10,195 per month (USPACOM,1998). PACAF has
- about 100 bases in the Pacific (Spears 2007).

24 A20.1.2 Military Establishments in Hawai'i

- 25 The United States Department of Defense (DoD) listed 63 military installations in Hawai'i in 2004,
- covering 9,783 hectares and broken down as follows: Army: 20 installations totaling 3,327 hectares; Air
- 27 Force: 6 installations totaling 1,331 hectares; Marine Corps: 6 installations totaling 1,290 hectares; and
- 28 Navy: 31 installations totaling 3,835 hectares (DoD 2004). This account contradicts the Hawai'i Military
- 29 Installation Area Handbook (USPACOM 1998), which listed land controlled by the military in Hawai'i in
- 30 1998 as 21,230 hectares on Oahu, 34,333 hectares on the island of Hawai'i, 779 hectares on Kauai, 44
- hectares on Kaula (an islet about 32 km southwest of Niihau), 5 hectares on Molokai, and 2 hectares on
- Maui, totaling 56,393 hectares and comprising 3.4% of the total land area of the state. The reason for
- the discrepancy is unknown.

34 A20.2 REGULATIONS

- 35 DoD 4500.9-R, Defense Transportation Regulation Part V, Department of Defense Customs and Border
- 36 Clearance Policies and Procedures, maintains the integrity of the defense transportation system. It
- 37 prescribes procedures, defines responsibilities, and identifies agricultural requirements for entry into,

- 1 and exit from, selected countries of the world in support of U.S. forces (DoD and APHIS, 2006). Chapter
- 2 505 covers agricultural cleaning and inspection requirements. Chapter 506 includes the DoD pre-
- 3 clearance program, and Chapter 507 includes the military customs inspector program (USTC 2006a; b;
- 4 c). The inter-service publication, *Quarantine Regulations of the Armed Forces* (Howard et al. 1992),
- 5 defines DoD quarantine policies and procedures related to agriculture. In addition, the following
- 6 combatant commands issue directives outlining customs and border clearance guidance: United States
- 7 European Command (Directive 30-3); United States Central Command (Regulation 600-10); and
- 8 USPACOM (Instruction 5840.3, Military Customs Inspection within the USPACOM). These publications
- 9 establish policy, procedures, and responsibilities for compliance with U.S. and host nation customs laws.
- 10 The DoD must assist and cooperate with other federal agencies when enforcing U.S. laws, regulations,
- and agricultural customs requirements without unnecessarily delaying the movement of DoD personnel
- and material. CBP and APHIS-PPQ are required to report promptly all detections of plant pests, diseases,
- and soil to DoD's executive agent, the United States Transportation Command (USTRANSCOM), for
- 14 resolution (DoD and APHIS 2006).
- 15 The quarantine regulations of the armed forces require the forces to cooperate fully with other agencies
- and comply with the regulations above. APHIS-PPQ and CBP inspectors are authorized to board ships,
- aircraft, and other conveyances, and to inspect ports and other facilities. Commanders are required to
- 18 provide full support for inspections. Cooperation with foreign officials, following applicable host country
- 19 agreements, is also required. All examinations are subject to necessary restrictions to preserve the
- 20 security of classified material (Howard et al. 1992).
- 21 The armed forces must comply with applicable regulations published by other federal agencies
- 22 governing the movement of pathogens, other pests, wildlife, and arthropod vectors. Commanders of all
- 23 echelons are responsible within their jurisdictions. They must be cognizant of, and comply with,
- 24 provisions of the DoD directive 5030.49-R, Customs Inspection, and requirements of the Military
- 25 Customs Inspection Program. Coordination at the department level is provided by the Armed Forces
- 26 Pest Management Board (Howard et al. 1992).

27 A20.3 COOPERATION BETWEEN APHIS-PPQ AND THE DEPARTMENT OF DEFENSE

- APHIS-PPQ and DoD have cooperated for over 30 years to safeguard U.S. agriculture and natural
- 29 resources from plant pests and diseases, invasive species, and noxious weeds that might be harbored
- 30 aboard returning aircraft and other vessels, both military and civilian (DoD and APHIS 2006). APHIS
- 31 program duties include facilitating pathway analyses (DoD and APHIS 2006). Appropriate armed forces
- 32 commanders are required to liaise with local representatives of PPQ (Howard et al. 1992).
- 33 The two agencies have a MOU, the current version of which was signed on May 5, 2006, and is to
- 34 continue for 5 years from the date of signing. Concerns include troops, mail, and material, such as rolling
- 35 stock, aircraft, assault vessels, household goods, ordnance, weapons, containerized cargo, and vehicles
- 36 in support of contingency or wartime emergencies, the Joint Chiefs of Staff, special operations, and
- other military-sponsored exercises. More recently, WPM has been targeted for inspection (DoD and
- 38 APHIS 2006).

- 1 APHIS-PPQ fulfills the objectives of the military agricultural pre-clearance inspection program in
- 2 cooperation with DoD. PPQ works with DoD to establish permanent pre-clearance positions for
- 3 combatant commands and, when appropriate, to provide local coordination and services to the
- 4 military's agricultural pre-clearance inspection program. The MOU requires PPQ and DoD to make
- 5 military agricultural pre-clearance inspection equivalent at all locations (DoD and APHIS 2006).
- 6 Permanent PPQ pre-clearance positions are established at two combatant commands: the Central
- 7 Command and the European Command (DoD and APHIS 2006). Despite having the largest military
- 8 presence of any of the theaters, the Pacific Command does not have a permanent PPQ pre-clearance
- 9 position.

10 A20.4 TRAINING

- 11 APHIS-PPQ cooperates with DoD to train military personnel in agricultural inspection procedures and
- 12 requirements within the United States prior to their deployment overseas. This activity is coordinated
- 13 with the DoD USTRANSCOM and occurs at the APHIS training facility in Frederick, Maryland, or at other
- 14 locations as determined mutually by the two agencies (DoD and APHIS, 2006). Manuals and guidelines
- 15 providing training for military cooperators (USDA 2002; 2003a) and options for soil treatment (USDA
- 16 2004) have been published.

17 A20.5 RESEARCH AND DEVELOPMENT

- 18 The MOU between DoD and APHIS-PPQ requires cooperation in research and methods development.
- 19 Efforts include identifying data gaps that hinder effective pest risk and pathway analyses, and perfecting
- 20 laboratory analysis of soil to detect pests, such as noxious weed seeds, nematodes, pathogens, snails,
- and insects (DoD and APHIS, 2006).

22 A20.6 RESPONSIBILITIES OF THE AGENCIES

- 23 APHIS-PPQ has general phytosanitary requirements regarding all ships and aircraft, including their cargo,
- stores, garbage, and baggage arriving in the continental United States from any outside location,
- 25 including Hawai'i. All are subject to inspection by PPQ. When inspection discloses items prohibited or
- 26 restricted by quarantine regulations, reveals a plant or animal pest, or when there is reason to presume
- 27 such a pest is present, an inspector may take one of several actions, such as re-export or destruction of
- the items (Howard et al. 1992).
- 29 Air installation commanders or commanding officers of ships must ensure that all actions are taken to
- 30 comply with PPQ requirements and regulations governing the handling or disposition of baggage, cargo,
- 31 stores, and garbage. Garbage must be placed in leak-proof, covered containers and disposed of
- following port procedures authorized by, or under surveillance of, PPQ. Disposal facilities to incinerate
- or sterilize regulated garbage or other food materials of foreign origin are required (Howard et al. 1992).
- 34 CBP inspects non-propagative materials arriving from foreign countries, whereas PPQ inspects foreign
- 35 propagative material. The HDOA PQ inspects foreign trade goods only if referred to them by CBP. HDOA
- has no authority to inspect mail or foreign goods not referred to it by CBP (Spears 2007). CBP is

- 1 responsible for clearing aircraft arriving at Hickam AFB and Barber's Point Naval Air Station. CBP inspects
- 2 all foreign (including military) traffic, using the Manual for Agricultural Clearance (USDA 2006c).
- 3 CBP has no jurisdiction in Guam. There is no general pre-clearance for military shipments or personnel
- 4 leaving Guam. APHIS-WS performs pre-clearance inspections for BTS. All agricultural inspection is done
- 5 at the first port of arrival in the U.S. mainland or in Hawai'i (Spears 2007).
- 6 HDOA PQ involvement in military inspection primarily entails the use of dog teams to detect BTS on
- 7 aircraft arriving from Guam, Saipan, and northern Australia. For other inspections, PQ becomes involved
- 8 only if requested, usually when prohibited items, such as exotic pets, or pests are detected in military
- 9 cargo or personal effects.
- 10 DoD official control of pests in Hawai'i is facilitated through the cooperation of island invasive species
- 11 committees, which have been formed on Kauai, Oahu, Molokai, Maui, and the Big Island (HEAR 2007).
- 12 The Coordinating Group for Alien Pest Species governs the invasive species committees. The Hawai'i
- 13 Invasive Species Council is a government body, at the governor's cabinet level, established by the
- 14 Legislature of the State of Hawai'i with authority to provide funding and establish state policy for
- 15 invasive species.

16 A20.7 MILITARY PATHWAYS FOR POTENTIAL INVASIVE SPECIES INTRODUCTION

17 A20.7.1 Aircraft

- 18 All Navy and Marine aircraft in Hawai'i are based at MCBH on Oahu (Simon 2006b). Table A20-1
- 19 summarizes aircraft arrivals at MCBH in 2006. The majority of aircraft arriving at MCBH (48%) originated
- 20 on the U.S. mainland. Thirty-four percent (34%) came from locations within Hawai'i, and fewer than 1%
- 21 from U.S. ships at sea. Only 18% arrived from foreign areas, including U.S. territories. Most of these
- aircraft came from Guam, Japan, Wake Island, and the Marshall Islands.

23 Table A20-1: Origin of Aircraft Arrivals at MCBH during Calendar Year 2006

Origin	Number
Continental United States	255
Hawai'i (other locations)	182
Guam	24
Japan	24
Wake Island	21
Marshall Islands	15
U.S. ships	4
Canada	3
Korea	3
Christmas Island	2
American Samoa	2
Iceland	1
Total	536

Appendix A: APHIS Terrestrial Risk Assessments

- 1 A total of 536 aircraft carried 7,658 crew members, 10,210 other active duty passengers, and 2,076 non-
- 2 duty or retired military members for a total of 19,944 passengers arriving in Hawai'i during 2006. In
- 3 total, 298,469 kg of baggage and 1,188,222 kg of cargo were carried by these flights (Dinic 2007).
- 4 CBP inspects cargo on all military aircraft arriving from foreign areas, including Guam, at MCBH and
- 5 Hickam AFB (Simon 2006b). The agency is given as little as 2 hours advance notice of foreign aircraft
- 6 arrivals. Of primary concern to the military is the potential for introduction of BTS in flights from Guam;
- 7 West Nile virus and coqui frog are also concerns. BTS often is found in the vicinity of military
- 8 installations and equipment in Guam. For example, in February 2007, APHIS-WS personnel trapped 272
- 9 snakes around the perimeter of the Guam airfield (Salas 2007). All cargo and aircraft destined for
- 10 Hawai'i are inspected with the help of specially trained detector dogs. There are 13 dog teams, 10 of
- 11 which are at Anderson AFB and 3 at the naval station. Transiting aircraft remaining in Guam longer than
- 12 3 hours are inspected (Spears 2007). Further, HDOA inspects every flight arriving in Hawai'i from Guam
- 13 for BTS (Simon 2006b; Spears 2007).
- 14 Personnel arriving from overseas are required to remain aboard aircraft until they are inspected by CBP,

15 HDOA, and APHIS. Inspection of air crews sometimes is waived by CBP. Passengers arriving from the U.S.

- 16 mainland are not inspected, but are required to complete a declaration form (Spears 2007).
- 17 Table A20-2 presents insect interceptions in military air cargo entering Hawai'i. All are classified as
- 18 hitchhikers, since they were found on non-food items.

1	q
т	2

Table A20-2: Insect Interceptions in Military Air Cargo Entering Hawai'i

Family	Species	Where Intercepted	Date	Stage	Origin	Known to Occur in Hawai'i
i anny	opecies	Private	Dute	Juge	Ungin	
Psychidae	Apterona helix (Siebold)	vehicle	03-Jan-99	Larva	California	No
	Ceroxys latiusculus					
Otitidae	(Loew)	Pallet	16-Oct-98	Adult	California	Yes
	Gnathaphanus picipes					
Carabidae	(Macleay)	Crates	03-Apr-97	Adult	Midway Island	Yes
	Philonthus turbidus					
Staphylinidae	Erichson	Crates	03-Apr-97	Adult	Midway Island	Yes
	Popillia japonica					
Scarabaeidae	Newman	Cargo deck	20-Jul-04	Adult	Kadena, Japan	No
		Private				
Curculionidae	Unknown sp.	vehicle	03-Jan-99	Adult	California	No
Source: HDOA 20	007c	-	-	•	•	•

20

- 21
- 22 Army air traffic arrives at Wheeler Army Airfield and Schofield Barracks. All arrivals at Wheeler are

23 domestic, and are primarily transiting to Afghanistan and Iraq. CBP inspects the aircraft arriving from the

24 U.S. mainland, whereas APHIS-PPQ inspects flights outbound to the mainland. Foreign flights land and

25 are inspected at Hickam AFB (Spears 2007).

- 1 CBP inspects Navy and Coast Guard aircraft landing at Barber's Point Naval Air Station (now closed and
- 2 returned to the State of Hawai'i). A major concern is the potential for aircraft from carriers arriving from
- 3 foreign locations to introduce pests (Spears 2007).
- 4 No foreign vessels or flights are permitted to arrive at the Pacific Missile Range Facility at Barking Sands
- 5 on Kauai. They arrive on Oahu first to be inspected and cleared. Flights that are precleared on the U.S.
- 6 mainland may proceed directly to the Pacific Missile Range Facility (Burger 2007).
- 7 On Guam, military passengers arrive on contract flights at Anderson AFB. Inbound Navy aircraft may not
- 8 give advance notification to the Guam Customs and Quarantine Agency, in which case, passengers
- 9 disembark without being cleared. There also have been reports of Marine and Navy cargo aircraft
- 10 opening holds before being cleared (Spears 2007). This is of significance to Hawai'i because any pests
- 11 that become established on Guam are an imminent threat to Hawai'i.

12 A20.7.2 Ships

- 13 Large vessels periodically arrive at Pearl Harbor Naval Base (Simon 2006b). Upon arrival, Form 288, the
- ship arrival form, is completed (Spears 2007). Between the beginning of 2003 and May 20, 2007, 122
- 15 ships arrived at the base from 14 foreign countries (Table A20-3). The largest proportion of arrivals
- 16 (38%) originated in Japan, followed by 16% from Canada, 10% from Australia, 8% from Mexico, and 7%

17 from South Korea. Ships arriving from other countries comprised 21% (Sloane 2007).

Table A20-3: Origin of Foreign Ship Arrivals at Pearl Harbor Naval Base from January 1, 2003 to May 20, 2007

Year	2003	2004	2005	2006	2007	Total
Country	Number					
Japan	5	18	12	11		46
Canada	3	7	3	5	2	20
Australia	2	8		2		12
Mexico	1	0	7	2		10
South Korea		9				9
Chile		2		3		5
Russia	2					5
North Korea				4		4
France	1	1		1		3
Netherlands				2		2
Peru		1	1			2
Taiwan				2		2
Indonesia					1	1
Sweden			1			1
Total	14	46	24	32	3	122

20 Source: Sloane 2007

21

22 Commanders of fully active foreign military vessels arriving in Hawai'i may be reluctant to permit CBP

23 inspectors onboard, with the result that these vessels may not always be fully inspected. Ships arriving

- 1 from the U.S. mainland are not required to disclose any foreign ports-of-call visited earlier. The origin of
- 2 stores procured for U.S. ships is not always known (Spears 2007).

3 A20.7.3 Material

- 4 Military cargo is difficult to track because of its complex nature, consisting of many types of goods and
- 5 other materials. Although most items arriving in Hawai'i have been free of foreign contaminants, such as
- 6 soil (Simon 2006a; b), there remains the potential for contaminated cargo or equipment to enter the
- 7 state as has occurred elsewhere. For example, there were 984 instances of violations of Air Force
- 8 quarantine regulations involving cargo shipments arriving at Dover AFB in Delaware and McGuire AFB in
- 9 New Jersey between 2003 and 2006. Most of the cases involved rolling stock, pallets, and aircraft
- 10 contaminated with soil. Military transports may carry cargo that is classified as not inspected, also a
- 11 violation of quarantine regulations (Spears 2007).
- 12 Vehicles may enter Hawai'i from any of the 43 countries in the Pacific command as well as from the
- 13 Middle East (Spears 2007). Marine material and vehicles come through Hickam AFB or Pearl Harbor
- 14 (Bookless 2007).
- 15 Military cargo arriving in Guam, some of which may be classified, is not subject to inspection. Most
- 16 rolling stock arrives on naval ships. It occasionally has been contaminated with soil, thus posing a risk of
- 17 introducing pest organisms. Facilities in Guam for cleaning rolling stock are inadequate. Aircraft arriving
- 18 in Guam are inspected only if they are carrying food items (Spears 2007).

19 A20.7.4 Stores and Garbage

- 20 The MOU directs APHIS and CBP to prepare and implement compliance agreements with DoD to
- regulate in-flight meals on air cargo flights (DoD and APHIS 2006). Crew members aboard naval vessels
- are instructed to consume prohibited products before arrival. Foreign military commanders are
- informed about the stores and garbage that can be removed from their vessels. Garbage composed of
- 24 discarded fruit and vegetable material (wet garbage) is considered a high risk (Spears 2007).
- 25 DoD is responsible for the proper handling of USDA-regulated garbage aboard military conveyances
- arriving in the United States. Regulated garbage is restricted to prevent the introduction of plant pests
- and pathogens, and includes plant material that has been aboard any conveyance outside of the United
- 28 States, except Canada (DoD and APHIS 2006). Special dumpsters are used for the disposal of trash from
- 29 ships arriving from overseas. Honolulu Disposal, a civilian contractor, handles refuse from Navy ships,
- 30 and incinerates it at its facility. After use, dumpsters are treated with bleach to sanitize them (Spears
- 31 2007).
- 32 Barber's Point Coast Guard Air Station, Hickam AFB, and MCBH have approved facilities for handling
- 33 garbage arriving on aircraft from foreign points (USDA 2006c). Honolulu Biowaste, a civilian contractor,
- 34 handles refuse for the Air Force. Garbage from foreign aircraft is double-bagged and steamed-sterilized
- 35 (Spears 2007).

- 1 Regulated garbage arriving in Guam on military flights from Japan, Taiwan, and the Philippines is
- 2 collected and deposited in special bins. Food from aircraft is inspected by Guam Customs and
- 3 Quarantine (Spears 2007).

4 A20.7.5 Produce and Propagative Materials

- 5 Most of the produce destined for military commissaries comes through California; some may originate
- 6 from foreign sources. HDOA regards this as a deficiency in agricultural safeguarding in Hawai'i, as
- 7 produce coming through the U.S. mainland from foreign sources may harbor exotic pests. All produce,
- 8 including that of foreign origin, must be precleared on the mainland (Spears 2007).
- 9 All produce for military commissaries on Guam originates in the mainland United States. Inspectors in
- 10 Guam occasionally have detected small insects, such thrips and aphids, in produce shipped from the
- 11 mainland. Produce of foreign origin found to be harboring pests is destroyed or re-exported (Spears
- 12 2007).
- 13 Military transports and cargo transiting Hawai'i en route to other Pacific islands, including Guam, are not
- 14 inspected or precleared by APHIS-PPQ in Hawai'i (Spears 2007). Military exchanges on Guam import
- 15 plants for propagation and freshly cut Christmas trees from the U.S. mainland. These practices allow for
- 16 the potential introduction and establishment of alien species in Guam, which subsequently could enter
- 17 Hawai'i via the military traffic between the two areas.

18 A20.7.6 Household Goods

- 19 The military customs inspection program for household goods was discontinued in the mid-1990s.
- 20 Responsibility for inspection of household good was shifted to the owner (Spears 2007). The
- 21 effectiveness of such self-inspections is unknown (Egan 2007). Household goods of military members are
- shipped through a commercial port-of-entry, where they are inspected. In Hawai'i, household goods are
- 23 cleared at Sand Island, Honolulu (Bookless 2007; Spears 2007). The greatest risks associated with
- 24 household goods, such as those shipped in van-packs, are the potential presence of hitchhiking pests
- and soil contamination.

26 A20.8 REDEPLOYMENT AND MILITARY EXERCISES

- 27 The frequent redeployment of troops and equipment into the United States from foreign regions
- 28 potentially creates a major pathway for introduction of alien species. The MOU requires that any aircraft
- 29 or ocean vessel presented for loading precleared cargo will be clean and substantially free from pests
- 30 (DoD and APHIS 2006). Military quarantine regulations outline measures, such as surveillance and
- disinfection, to be used to reduce the risks of pest introduction (Howard et al. 1992).

1 A21 A SAMPLING OF IMMINENT PEST THREATS TO HAWAI'I

2 A21.1 ARTHROPODS

- 3 An average of about 20 exotic, terrestrial arthropods becomes established in Hawai'i every year
- 4 (Beardsley 1979), a rate of introduction matching or exceeding that for the entire continental United
- 5 States (Beardsley 1962). The latest period reported, July 1, 2005 to June 30, 2006, was typical, and saw
- 6 the detection of 18 arthropods new to the state (HDOA 2006). Only a small proportion of these
- 7 immigrants attains pest status in Hawai'i, causing economic harm and necessitating the implementation
- 8 of control measures. There remain, however, numerous, as-yet unintroduced arthropod species that
- 9 constitute major threats to the state's economy and natural environment. Some of those regarded as
- 10 most significant, in terms of potential economic or ecological impact, are discussed below.

11 A21.1.1 Aleurodicus pulvinatus (Maskell) (Homoptera: Aleyrodidae)

12 This whitefly is known only from the New World tropics (Martin and Watson 1998). Distributional

- 13 records include Belize, Bolivia, Brazil, Colombia, Costa Rica, Ecuador, El Salvador, Guyana, Honduras,
- 14 Mexico, Nicaragua, Panama, Peru, Nevis, St. Kitts, Surinam, Trinidad, and Venezuela. The host range of
- 15 *A. pulvinatus* is quite broad. Hosts include *Cocos nucifera* (Arecaceae), *Psidium guajava* (Myrtaceae),
- 16 *Coffea canephora* (Rubiaceae), *Coccoloba* spp. (Polygonaceae), *Persea americana* (Lauraceae), *Piper*
- 17 *niqrum* (Piperaceae), *Hura crepitans* (Euphorbiaceae), *Lacistema* sp. (Lacistemataceae), *Vismia* sp.
- 18 (Clusiaceae) (Martin and Watson 1998); *Echinodorus* sp. (Alismataceae), *Montrichardia arborescens*
- 19 (Araceae), *Chrysobalanus icaco* (Chrysobalanaceae), *Terminalia catappa* (Combretaceae), *Ficus* sp.
- 20 (Moraceae), *Musa* sp. (Musaceae), *Theobroma* sp. (Sterculiaceae), and *Petrea* sp. (Verbenaceae) (Kairo
- 21 et al. 2001).
- As an indication of the species' invasiveness, recent surveys suggest that it is expanding its geographical
- range in the Caribbean, the most likely mode of spread being the movement of nursery plants (Kairo et
- al. 2001). The whitefly (as *A. iridescens* Cockerell) has been intercepted at U.S. ports on 17 occasions
- since 1985 on various commodities, including ornamentals, from several countries (PIN 309a). It is a
- 26 major pest of coconut palm in the West Indies (Martin and Watson 1998). Damage caused by A.
- 27 *pulvinatus* is typical of that caused by whiteflies in general (Mound and Halsey 1978). Feeding by
- 28 nymphs reduces plant vigor, and the sooty molds that grow in excreted honeydew coating leaf surfaces
- 29 interfere with photosynthesis, further reducing plant fitness; aesthetic concerns also are raised by the
- 30 unsightly appearance of infestations on valuable ornamental plants (Kairo et al. 2001). Although no
- 31 studies have been carried out to quantify losses, the economic impact of this pest is thought potentially
- to be high. Apart from the loss of plants and costs of their replacement, there have been the high costs
- of control measures, and potentially adverse effects on the environment and on tourism (Kairo et al.
- 2001). The whitefly also is regarded as a minor pest of guava (Gould and Raga 2002). Given its history as
- a pest of coconut in the West Indies, and the importance of this palm, as an ornamental plant (Neal
- 1965), to economies dependent on tourism, such as Hawai'i, it poses a significant risk to the state.
- 37 Introduction of the whitefly could result in the initiation of biological control programs, similar to what
- has occurred in response to introductions of other whitefly species (e.g., Clausen 1978a). Such programs

- 1 would have the potential to perturb Hawai'i's native ecosystems by affecting non-target species (e.g.
- 2 Howarth, 1991).

3 A21.1.2 Anastrepha bahiensis Lima (Diptera: Tephritidae)

- 4 The geographic distribution of *A. bahiensis* comprises tropical America. It has been reported from Brazil,
- 5 Colombia, Panama, Trinidad (White and Elson-Harris 1992); Peru (Korytkowski and Ojeda 1968); and
- 6 Mexico (Hernández-Ortiz and Pérez-Alonso 1993). Hosts include Juglans neotropica and J. regia
- 7 (Juglandaceae), Coffea arabica (Rubiaceae) (White and Elson-Harris 1992); Brosimum alicastrum,
- 8 *Pseudolmedia oxyphyllaria, Pouroma cecropiaefolia* (Moraceae) (Hernández-Ortiz and Pérez-Alonso
- 9 1993; Zucchi et al. 1996); Spondias mombin (Anacardiaceae), Psidium guajava (Myrtaceae) (Sommeijer
- 10 1975); and *Eugenia variabilis* (Myrtaceae) (Norrbom and Kim 1988).
- 11 Guava is considered almost a universal host for fruit-infesting Tephritidae (Gould and Raga 2002). The
- 12 tree is widespread in Hawai'i (Wagner et al. 1999), and could facilitate the spread of this pest
- 13 throughout the state. Information on the reproductive biology of *A. bahiensis* is unavailable. Fecundity
- 14 of other species of *Anastrepha* ranges from 200 to about 1,500 eggs per female, and several generations
- 15 per year are typical (White and Elson-Harris 1992). Adults of *Anastrepha* species may fly as far as 135 km
- 16 (84 miles); flight thus can be an important means of spread (CABI 2006). The major means of dispersal to
- 17 previously uninfested areas is the transport, in international trade, of fruit containing larvae. Puparia
- also may be disseminated, concealed in packing materials accompanying produce. Since 1984,
- 19 specimens of Anastrepha spp. have been intercepted at U.S. ports on well over 38,000 occasions (PIN
- 20 309a). If the biology of *A. bahiensis* is similar to that of related species, its reproductive and dispersal
- 21 potentials could be high. The fly represents a potential threat to crops in Hawai'i, such as coffee and
- 22 guava, and, because it attacks a related species, to the endemic plant, *Eugenia koolauensis* (nioi), listed
- as Endangered in 50 CFR § 17.12). Introduction of the pest into Hawai'i also could result in the initiation
- of chemical or biological control programs, with potential ecological consequences. Insecticides for the
- 25 control of fruit flies, such as *Anastrepha* spp., are used almost everywhere that guavas are grown
- 26 commercially (Gould and Raga 2002). Anastrepha spp. also have been the targets for biological control
- 27 programs, with some measure of success (Clausen 1978b).

28 A21.1.3 Anastrepha fraterculus Wiedemann (Diptera: Tephritidae)

- 29 The name *A. fraterculus* apparently represents a species complex that is as yet little studied (CABI 2006).
- 30 This group ranges from temporary populations in the south of Texas to Argentina (Foote et al. 1993).
- 31 Anastrepha fraterculus is extremely polyphagous. Preferred hosts are Myrtaceae, including Eugenia and
- 32 *Syzygium* spp. (CABI 2006). A few of the species' many other hosts are *Terminalia catappa*
- 33 (Combretaceae), *Malus pumila* and *Prunus* spp. (Rosaceae), *Annona* spp. (Annonaceae), *Citrus* spp.
- 34 (Rutaceae), *Coffea* spp. (Rubiaceae), *Ficus carica* (Moraceae), *Juglans* spp. (Juglandaceae), *Diospyros kaki*
- 35 (Ebenaceae), Manilkara zapota (Sapotaceae), Persea americana (Lauraceae), Solanum quitoense
- 36 (Solanaceae), *Theobroma cacao* (Sterculiaceae), *Olea europaea* (Oleaceae), and *Vitis vinifera* (Vitaceae).
- Guava is listed by Aluja et al. (1987) among natural hosts of the fly. Fecundity ranges from 200 to 400
- eggs per female (White and Elson-Harris 1992). The species is multivoltine, there being several

- 1 generations per year (Fletcher 1989a). Long-distance dispersal has not been reported for adults of *A*.
- 2 *fraterculus*. The major means for introducing the species to previously uninfested areas is the transport,
- 3 in international trade, of fruit containing larvae; for most regions, the most important fruits likely to be
- 4 infested by this species are mango and guava (CABI 2006). Anastrepha fraterculus is the most
- 5 economically important species of *Anastrepha* in Brazil and other South American countries because of
- 6 its broad host range (Foote et al. 1993). In Brazil, where it causes severe yield losses in apple, the pest is
- 7 of major concern to growers, and represents a significant constraint to fresh fruit export into countries
- 8 with quarantine barriers (Sugayama et al. 1996). The insect also is an important pest of guava and
- 9 mango, and to some extent of *Citrus* and *Prunus* spp. (CABI 2006). Even if eggs are not deposited in
- 10 guava fruit, or do not hatch, the oviposition punctures (stings) may render fruit unmarketable (Gould
- and Raga 2002). *Anastrepha fraterculus* is a quarantine pest for Chile, Argentina, New Zealand, Turkey,
- 12 China, and eastern and southern Africa (EPPO 2005a); thus, its introduction could result in a loss of
- domestic or foreign markets for Hawai'ian-grown commodities, such as citrus, mango, and avocado. In
- 14 Peru, hot water is used as a quarantine treatment for mango exported to the United States (Sharp and
- 15 Picho 1990), which increases production costs. *Anastrepha fraterculus* is a potential threat to native
- plants in Hawai'i listed as threatened or endangered (50 CFR § 17.12), such as *Eugenia koolauensis*,
- 17 Solanum incompletum (popolo ku mai), and S. sandwicense (aiakeakua, popo lo). Its introduction into
- 18 the state likely would lead to the employment of biological or chemical controls, as has occurred
- 19 elsewhere (Clausen 1978b; Gould and Raga 2002).

20 A21.1.4 Anastrepha ludens (Loew) (Diptera: Tephritidae)

- 21 Originally native to Mexico, A. ludens presently occurs from southern Texas (temporary populations) to
- 22 Costa Rica (Foote et al. 1993). This is the only important *Anastrepha* species that ranges more into
- 23 subtropical regions, occupying the more northern portion of the range of the genus and extending
- southward only at higher elevations; the fly is said to be able to withstand freezing weather well
- 25 (Weems 1963). Primary hosts are *Citrus* spp. (Rutaceae), *Mangifera indica* (Anacardiaceae), and *Prunus*
- 26 *persica* (Rosaceae) (CABI 2006). Other hosts include *Annona* spp. (Annonaceae), *Coffea arabica*
- 27 (Rubiaceae), Passiflora edulis (Passifloraceae), Carica papaya (Caricaceae), Mammea americana
- 28 (Clusiaceae), Musa sp. (Musaceae), Opuntia sp. (Cactaceae), Persea americana (Lauraceae), Pouteria
- 29 *sapota* (Sapotaceae), *Psidium guajava* (Myrtaceae), *Cucurbita* sp. (Cucurbitaceae), and *Inga* spp.
- 30 (Fabaceae) (Norrbom and Kim 1988), several of which are economically or otherwise important in
- 31 Hawai'i.
- 32 Fecundity is reported to range between 40 and 1,600 eggs per female (Liedo and Carey 1996). There are
- four to eight generations per year (Aluja 1993). A flight range of at least 36 km (22 miles) has been
- reported, and the regular appearance of adults in Texas at least 135 km (84 miles) from known breeding
- 35 sites in Mexico suggests that the migratory powers of the species are considerably greater (Fletcher
- 36 1989b). Similar to other *Anastrepha* species, the major means of dispersal to previously uninfested areas
- is the transport of fruit, such as citrus and mango, and to a lesser extent peaches and guava, containing
- larvae (CABI 2006). Because of its broad host range, including fruits of considerable economic
- 39 importance, such as grapefruit and orange, *A. ludens* is considered to be the most economically
- 40 important Anastrepha species threatening the United States (Foote et al. 1993). In an early study,

- 1 potential production losses caused by this and three other fruit fly species were conservatively
- 2 estimated to be 26.7 million boxes of citrus at a value of \$70.1 million (1975 farm-level prices) (Andrew
- et al. 1977); losses at current price levels would be significantly higher. The fly is considered to be a key
- 4 pest of guava (Gould and Raga 2002). Quarantine treatments, such as hot water (Sharp et al. 1989a) and
- 5 irradiation (Hallman and Martinez 2001), have been developed to disinfest fruit, potentially increasing
- 6 production costs. *Anastrepha ludens* is a quarantine pest for Argentina, Brazil, Chile, Paraguay, Uruguay,
- 7 Turkey, China, and eastern and southern Africa (EPPO 2005a). Its introduction into Hawai'i, therefore,
- 8 could result in a loss of domestic or foreign markets for various commodities, such as citrus, mango,
- 9 papaya, and avocado, and could lead to the initiation of biological control programs, as has occurred in
- 10 response to the introduction of other *Anastrepha* species (Clausen 1978b).

11 A21.1.5 Anastrepha obliqua (Macquart) (Diptera: Tephritidae)

- 12 One of the most widespread of Anastrepha species (Foote et al. 1993), A. obliqua, ranges from Mexico
- 13 to Argentina and across the Caribbean (CABI 2006). This fruit fly has been recorded on more than 60
- 14 plant species in 24 families (Foote et al. 1993). The main wild hosts are *Spondias* spp. (Anacardiaceae);
- 15 *Mangifera indica* (Anacardiaceae) is the major commercial host (CABI 2006). Other hosts include citrus
- 16 (Rutaceae), Annona spp. (Annonaceae), Carica papaya (Caricaceae), Coffea arabica (Rubiaceae),
- 17 *Phaseolus* sp. (Fabaceae), *Prunus* spp. (Rosaceae), *Brosimum alicastrum* (Moraceae), *Eugenia* spp.
- 18 (Myrtaceae), *Diospyros* spp. (Ebenaceae), *Vitis vinifera* (Vitaceae), and *Pouteria* spp. (Sapotaceae)
- 19 (Norrbom and Kim 1988). Guava is among the natural hosts of the fly (Aluja et al. 1987), which suggests
- 20 that the plant also is a primary host.
- Fecundity may exceed 1,300 eggs per female in the laboratory (Liedo and Carey 1996), but 500 to 700 is
- the normal range under field conditions (Toledo and Lara 1996). There are four to eight generations per
- 23 year (Aluja, 1993). Similar to other *Anastrepha* species, the major means of dispersal to previously
- uninfested areas is the transport of fruit, such as mango and, to a lesser extent, citrus and guava,
- containing larvae. The species has been intercepted in France on mangoes from Mexico (CABI 2006).
- 26 Anastrepha obliqua is one of the most important fruit fly pests of mango (Foote et al. 1993). In Brazil,
- 27 infestations ranging from 7 to 88% in commercial crops of *Malpighia punicifolia* (Malpighiaceae) were
- observed, leading to a downgrading of fruit quality (Ohashi et al. 1997). The fly is a major pest of
- 29 Eugenia stipitata in Peru, causing reductions in yield and fruit quality (Couturier et al. 1996), and a major
- 30 pest of guava (Gould and Raga 2002). Establishment of this pest in Hawai'i could cause a loss of
- domestic or foreign markets. The species is a quarantine pest for Argentina, Uruguay, China, Taiwan,
- 32 Indonesia, Korea, New Zealand, Namibia, South Africa, Turkey, eastern and southern Africa, and the
- 33 European Union (EPPO 2005a; PRF 2007). It also represents a potential threat to native plants in Hawai'i,
- 34 such as *Eugenia koolauensis*. Its introduction likely would stimulate the initiation of control programs.
- 35 For example, biological control is employed in Brazil to suppress populations of this species in mango
- 36 orchards (e.g., Montoya et al. 2000).

37 A21.1.6 Anastrepha serpentina (Wiedemann) (Diptera: Tephritidae)

- 38 This fruit fly occurs in most countries of Central America and in South America south to Brazil and
- Argentina (Foote et al. 1993; CABI 2006). At least 40 species in 13 plant families have been recorded as

- 1 hosts of *A. serpentina* (Foote et al. 1993). Species of Sapotaceae appear to be the favored hosts. Other
- 2 hosts include Citrus spp. (Rutaceae), Mammea americana (Clusiaceae), Spondias spp. (Anacardiaceae),
- 3 Malus domestica and Prunus persica (Rosaceae), Solanum lycopersicum (Solanaceae), Persea americana
- 4 (Lauraceae), Annona glabra (Annonaceae), Ficus sp. (Moraceae), Byrsonima crassifolia (Malpighiaceae),
- 5 and Eugenia uniflora and Psidium guajava (Myrtaceae) (Eskafi and Cunningham 1987; Norrbom and Kim
- 6 1988).
- 7 Average fecundity ranges from about 80 to 100 eggs per female (CABI 2006), although a maximum of
- 8 almost 900 eggs per female has been recorded (Liedo and Carey 1996). There are four to eight
- 9 generations per year (Aluja 1993). Long-distance dispersal is accomplished by the transport of immature
- stages in fruit or packaging (CABI 2006). *Anastrepha serpentina* is an important pest of sapote
- 11 (*Calocarpum* spp.), sapodilla (*Manilkara zapota*), *Lucuma salicifolia*, and other fruits in Mexico;
- 12 infestations in tree-ripened fruit are said frequently to be so high that growers are forced to harvest
- early and ripen fruit artificially, which lowers its quality (Weems 1969). It also is considered a key pest of
- 14 guava (Gould and Raga 2002). Hot-water quarantine treatments have been developed for mango
- 15 infested with this pest (Sharp et al. 1989b), which increase production costs. Establishment of the fly in
- 16 Hawai'i could lead to the loss of domestic or foreign markets for commodities, such as citrus and
- 17 avocado. The fly is a quarantine pest for Argentina, Uruguay, New Zealand, Indonesia, and Taiwan (EPPO
- 18 2005a; PRF 2007). Anastrepha serpentina is a potential threat to native plants in Hawai'i listed as
- 19 threatened or endangered (50 CFR § 17.12), such as *Eugenia koolauensis*, *Solanum incompletum*, and *S*.
- 20 *sandwicense*. Its introduction into Hawai'i also could stimulate the initiation of biological control
- 21 programs, as has occurred in response to the introduction of other fruit fly pests (e.g., Clausen 1978b).

22 A21.1.7 Anastrepha striata Schiner (Diptera: Tephritidae)

- 23 This species is found throughout Central America, in South America south to Bolivia and Brazil, and in
- the Netherlands Antilles (CABI 2006). *Psidium guajava* is the primary host (Aluja et al. 1987; CABI 2006).
- 25 Secondary hosts include Citrus sinensis (Rutaceae), Annona muricata (Annonaceae), Chrysophyllum
- 26 cainito (Sapotaceae), Prunus persica (Rosaceae), Mangifera indica (Anacardiaceae), Persea americana
- 27 (Lauraceae), *Terminalia catappa* (Combretaceae) (CABI 2006); *Manihot esculenta* (Euphorbiaceae)
- 28 (White and Elson-Harris 1992); Solanum macranthum (Solanaceae), Eugenia uniflora (Myrtaceae), and
- 29 *Passiflora edulis* (Passifloraceae) (Norrbom and Kim 1988).
- 30 Fecundity ranges from 100 to 800 eggs per female; there are four to eight generations per year (Aluja
- 1993). As in other *Anastrepha* species, long-distance dispersal is accomplished by the movement of
- 32 immature stages present in consignments of infested fruit (CABI 2006). Little detailed information is
- 33 available concerning the economic impact of *A. striata*. Although Weems (1982) stated that the species
- is not considered to be of primary economic importance, it is reported to be an important pest of guava
- in Venezuela (Marín 1973). It is listed in Gould and Raga (2002) as a key pest of guava. Norrbom (2003)
- also considered the species to be an important pest of guava and other myrtaceous fruits. Because it is a
- 37 quarantine pest for New Zealand (EPPO 2005a), establishment of A. striata could result in a loss of that
- 38 market, as well as domestic markets, for Hawai'ian-grown commodities, such as citrus, mango, and
- avocado. Anastrepha striata has the potential to attack federally listed (50 CFR § 17.12) native plants in

1 Hawai'i (e.g., Eugenia koolauensis, Solanum incompletum, and S. sandwicense). Because it represents a

2 potential threat to citrus and other cultivated fruit crops, biological control programs could be initiated

- 3 against the species, as has occurred in response to the introduction of other fruit fly pests (e.g., Clausen
- 4 1978b).

5 A21.1.8 Bactrocera depressa (Shiraki) (Diptera: Tephritidae)

- 6 The geographic distribution of *B. depressa* is within temperate to tropical East Asia. It ranges from
- 7 Hokkaido, south through the remaining islands of Japan and the Ryukyu Archipelago, to mainland China
- 8 (Sichuan) and Taiwan (White and Elson-Harris 1992; Carrol et al. 2002). The species is widely distributed
- 9 in Korea (Han et al. 1994). Hosts are predominantly Cucurbitaceae. The fly has been recorded on
- 10 Cucurbita moschata and C. maxima, Cucumis metuliferus and C. sativus, Citrullus lanatus, Lagenaria
- 11 siceraria, and Trichosanthes kirilowii (White and Elson-Harris 1992; Mun et al. 2003). Larvae of B.
- 12 *depressa* are reported to infest fruit of tomato (*Solanum lycopersicum* [Solanaceae]) in Korea (Han et al.
- 13 1994) and Japan (Okadome 1962). Because *B. depressa* has been found in areas (e.g., mountainous
- regions of the Ryukyu Islands), from which cucurbits are absent, White and Elson-Harris (1992)
- 15 suggested that the species probably had additional, non-cucurbit hosts.
- 16 No information is available on reproduction in *B. depressa*. If its biology is similar to that of other
- 17 Bactrocera species (Fletcher 1989a; CABI 2006), a high fecundity (e.g., greater than 1,000 eggs per
- 18 female) may be indicated, as is typical of the polyphagous dacine Tephritidae (Fletcher 1987). Migratory
- movements are exhibited by several species of *Bactrocera*, in which flights up to 94 km (58 miles) (*B.*
- 20 *tryoni* [Froggatt]) have been reported (Fletcher 1989b). However, investigations into the population
- 21 structure of *B. depressa* by Mun et al. (2003) indicated that the frequency of long-distance dispersal in
- 22 this species is extremely low. Long-distance dissemination could occur via movement in infested fruit,
- and the species potentially could be introduced into Hawai'i in commodities, such as cucurbits or
- tomato. *Bactrocera depressa* is said to be a significant pest of *Cucurbita moschata* (pumpkin or winter
- squash) and *C. maxima* (Hubbard squash) in Korea and Japan (Mun et al. 2003). In their survey, Han et
- al. (1994) reported severe damage to *C. moschata* (≥ 31% of fruits); lesser damage (10 to 30%) to
- 27 Citrullus lanatus (watermelon), Lagenaria siceraria (bottle gourd), and ornamental pumpkin (Cucurbita
- 28 spp.); and "mild" damage (≤ 10%) in tomato and melon. Damage is caused by larvae tunneling through
- and macerating fruit tissue (Fletcher 1987). As *Bactrocera* spp. are quarantine pests for numerous
- 30 countries, including French Polynesia, New Caledonia, Turkey, Madagascar, Argentina, Brazil, New
- 31 Zealand, Syria, Uruguay, and Chile (PRF 2007), introduction of *B. depressa* into Hawai'i could result in a
- loss of foreign, as well as domestic, markets for commodities, such as tomato and cucurbits. As a pest of
- tomato, the fly represents a potential threat to the endemic *Solanum incompletum* and *S. sandwicense*.
- 34 Further, its introduction likely would result in the initiation of chemical or biological control programs
- 35 similar to those targeting other tephritid pests (Roessler 1989; Sivinski 1996).

36 A21.1.9 Bactrocera passiflorae (Froggatt) (Diptera: Tephritidae)

- This tephritid is restricted to the tropical South Pacific (Fiji, Niue, Tonga, Wallis and Futuna) (CABI 2006).
- 38 It has been recorded on at least 55 plant species in 42 genera (SPC 2002a). Hosts include *Artocarpus*
- 39 altilis (Moraceae), Mangifera indica (Anacardiaceae), Passiflora spp. (Passifloraceae), Carica papaya

- 1 (Caricaceae), Citrus spp. (Rutaceae), Persea americana (Lauraceae), Theobroma cacao (Sterculiaceae),
- 2 *Ochrosia oppositifolia* (Apocynaceae) (SPC 2002a; CABI 2006); *Eugenia malaccensis, Psidium guajava,*
- 3 and P. cattleianum (Myrtaceae), Coffea liberica (Rubiaceae), Pometia pinnata (Sapindaceae), Santalum
- 4 yasi (Santalaceae), Gossypium barbadense (Malvaceae), Inocarpus edulis (Fabaceae) (Simmonds 1936);
- 5 and *Chrysobalanus icaco* (Chrysobalanaceae) (Clausen et al. 1965).

6 No information is available on the reproductive or dispersal potentials of *B. passiflorae*. If its biology is

- 7 similar to that of other *Bactrocera* species (Fletcher 1989a; b), it may exhibit a high degree of fecundity
- 8 and mobility. The transport of infested fruit would be a major pathway for the pest to be introduced
- 9 into new regions (CABI 2006). The fly's association with plants, such as common guava and strawberry
- 10 guava, which are widespread in Hawai'i (Wagner et al. 1999), likely would facilitate its rapid spread
- throughout the islands. What little information is available concerning the economic impact of this species indicates that its potential impact may be significant. White and Elson-Harris (1992, p. 221)
- referred to it as a "potential pest," probably because of its restricted distribution. In Fiji, infestation
- 14 levels have been reported to be as high as 60% in *Fortunella japonica* (kumquat), 40 to 90% in guava,
- 15 62% in *Syzygium malaccense*, and 20 to 25% in mango (SPC 2002a). Control measures include the
- 16 bagging of fruit, field sanitation, and trapping (SPC 2002a), which tend to increase production costs. The
- 17 species is regarded as a serious plant quarantine threat to other Pacific islands (it is a quarantine pest for
- 18 French Polynesia and New Caledonia [PRF 2007]), and to countries in Australasia and the Asian mainland
- 19 (CABI 2006). Thus, its introduction into Hawai'i could result in further losses of foreign, as well as
- 20 domestic, markets for such fruit fly host fruits as mango, citrus, avocado, and papaya. As it attacks
- 21 closely related host species, its introduction into Hawai'i also could put at risk native plants, such as
- 22 Eugenia koolauensis, Ochrosia kilaueaensis (holei), Santalum freycinetianum var. lanaiense (iliahi), and
- 23 Solanum incompletum and S. sandwicense, all listed as endangered in 50 CFR § 17.12. Its introduction
- also could spur the initiation of biological control programs, as has occurred elsewhere (e.g., Wharton
- 25 1989).

26 A21.1.10 Bactrocera tau (Walker) (Diptera: Tephritidae)

- 27 The geographic distribution of *B. tau* is restricted to temperate to tropical countries of the Oriental
- 28 Region. The fly occurs in Bangladesh, Bhutan, Brunei, Burma, Cambodia, China, India, Indonesia, Laos,
- 29 Malaysia, Nepal, the Philippines, Sri Lanka, Taiwan, Thailand, and Vietnam (Narayanan and Batra 1960;
- 30 White and Elson-Harris 1992; Waterhouse 1993b; Huque 2006). Although preferred hosts appear to be
- 31 species of Cucurbitaceae, such as Cucumis sativus, Luffa acutangula, Cucurbita maxima, Trichosanthes
- 32 *anguina, Benincasa hispida,* and *Momordica charantia,* the fly has been recorded on hosts in several
- other families (Narayanan and Batra 1960; Batra 1968; Syed 1970; White and Elson-Harris 1992; Allwood
- et al. 1999). These include *Mangifera foetida* and *M. indica* (Anacardiaceae), *Muntingia calabura*
- 35 (Elaeocarpaceae), Citrus maxima (Rutaceae), Solanum lycopersicum (Solanaceae), Borassus flabellifer
- 36 (Arecaceae), *Phaseolus vulgaris* (Fabaceae), *Strychnos* spp. (Loganiaceae), *Ficus racemosa* (Moraceae),
- 37 Psidium guajava and Syzygium samarangense (Myrtaceae), Myxopyrum smilacifolium (Oleaceae),
- 38 Manilkara zapota (Sapotaceae), and Tetrastigma lanceolarium (Vitaceae).

- 1 The fly thus poses a potential threat to several important crops in Hawai'i. Depending on cucurbit host,
- 2 mean fecundity ranged from 666 to 911 eggs per female (Liu and Lin 2001). The fly is said to exhibit
- 3 several overlapping generations throughout summer in India; there is no diapause (Batra 1968). Two
- 4 generations per year in Taiwan are indicated (Chen 2001). The species is reported to make migratory
- 5 flights (Fletcher 1989b). It has been intercepted in Japan in fresh fruits from Southeast Asia (Takeishi
- 6 1992), indicating that it is readily transported long distances by human agency. *Bactrocera tau* is an
- 7 important pest of various fruit crops, such as pumpkin, watermelon, mango, sapodilla, citrus, and
- 8 tomato, in India (Kapoor 1989) and China (Zhou et al. 1993), presumably causing significant yield losses.
- 9 In China, insecticides, such as BHC, diazinon, and trichlorfon, are applied to control the pest (Zhou et al.
- 10 1993; Yang et al. 1994), a practice that increases production costs. As the fly is a quarantine pest for
- 11 Korea (PRF 2007), its introduction could result in a loss of that market for various Hawai'i fruit crops.
- 12 Bactrocera tau represents a potential threat to native plants in Hawai'i listed as endangered in 50 CFR §
- 13 17.12, such as *Solanum incompletum* and *S. sandwicense*. As it is a pest of economically important crops
- 14 (e.g., cucurbits, citrus, mango, guava, tomato), introduction of the fly into Hawai'i likely would result in
- 15 the initiation of chemical or biological control programs, which have proven to be effective against it and
- 16 other species of fruit fly elsewhere (Clausen 1978b; Zhou et al. 1993).

17 A21.1.11 Bactrocera tryoni (Froggatt) (Diptera: Tephritidae)

- 18 This fruit fly is found throughout the eastern half of Queensland, eastern New South Wales, and the
- 19 extreme east of Victoria in Australia (CABI 2006). There also have been short-lived outbreaks in South
- 20 Australia. Adventive populations occur in the Austral and Society Islands and New Caledonia. The fly has
- 21 been recorded on plants in numerous families (CABI 2006). Hosts include Mangifera indica
- 22 (Anacardiaceae), Annona spp. (Annonaceae), Carica papaya (Caricaceae), Terminalia aridicola
- 23 (Combretaceae), Artocarpus odoratissima (Moraceae), Coffea arabica (Rubiaceae), Eugenia uniflora,
- 24 *Psidium guajava*, and *P. cattleianum* (Myrtaceae), *Olea europaea* (Oleaceae), *Nerium oleander*
- 25 (Apocynaceae), Averrhoa carambola (Oxalidaceae), Passiflora spp. (Passifloraceae), Prunus persica
- 26 (Rosaceae), Diospyros kaki (Ebenaceae), Dimocarpus longan and Litchi chinensis (Sapindaceae),
- 27 Momordica charantia (Cucurbitaceae), Musa x paradisiaca (Musaceae), Citrus spp. (Rutaceae), Persea
- 28 *americana* (Lauraceae), *Manilkara zapota* (Sapotaceae), *Solanum* spp. (Solanaceae), and *Vitis* spp.
- 29 (Vitaceae).
- 30 An average fecundity of 415 eggs per female has been reported under laboratory conditions;
- populations under such conditions increased at more than 90% per week (Fitt 1990), indicating a
- 32 considerable biotic potential. There are four to five generations per year (Hely et al. 1982). The adults
- 33 are strong fliers. Adult flight and the transport of infested fruit are the major means of long-distance
- dispersal (CABI 2006). The fly's association with plants, such as common guava, strawberry guava, and
- bitter melon, which are widespread in Hawai'i (Wagner et al. 1999), likely would facilitate its rapid
- 36 spread throughout the islands. *Bactrocera tryoni* is the most serious insect pest of fruit and vegetable
- 37 crops in Australia, infesting all commercial fruit crops other than pineapple and strawberry (CABI 2006).
- Larvae damage fruit directly by their feeding and indirectly by facilitating entry by organisms of decay. In
- 39 certain fruits, such as citrus, yield losses are overshadowed by the negative economic impact of lost
- 40 markets due to quarantine barriers (Hely et al. 1982). In Australia, potential losses to fruit flies in the

- absence of control measures have been estimated at A\$100 million per year, and most of this is
- 2 attributable to B. tryoni (CABI 2006). As it is known to attack closely related hosts, B. tryoni is a potential
- 3 threat to endangered or threatened native plants in Hawai'i, such as Eugenia koolauensis, Solanum
- 4 *incompletum*, and *S. sandwicense*. Because of its status as a pest of a wide variety of crops economically
- 5 or otherwise important to Hawai'i, including papaya, coffee, eggplant, tomato, mango, lychee, avocado,
- 6 and citrus (CABI 2006), introduction of *B. tryoni* likely would trigger the initiation of control programs.
- 7 Biological control has proved to be at least partially effective is suppressing population densities of other
- 8 dacine fruit flies (Clausen 1978b).

9 A21.1.12 Ceratitis rosa Karsch (Diptera: Tephritidae)

- 10 The geographic distribution of *C. rosa* is restricted to subtropical and tropical Africa, the species
- apparently being less tolerant of cold temperatures than is *Ceratitis capitata* (CABI/EPPO 1997c). It has
- 12 been reported from Angola, Ethiopia, Kenya, Malawi, Mali, Mauritius, Mozambique, Nigeria, Réunion,
- 13 Rwanda, South Africa, Swaziland, Tanzania, Uganda, Zaire, Zambia, and Zimbabwe. Hosts include *Prunus*
- spp. (Rosaceae), *Persea americana* (Lauraceae), *Citrus* spp. (Rutaceae), *Ficus carica* (Moraceae), *Vitis*
- 15 vinifera (Vitaceae), Litchi chinensis (Sapindaceae), Mangifera indica (Anacardiaceae), Carica papaya
- 16 (Caricaceae) (CABI/EPPO 1997c); Averrhoa carambola (Oxalidaceae), Coffea arabica (Rubiaceae),
- 17 Annona reticulata (Annonaceae), Passiflora sp. (Passifloraceae), Manilkara zapota (Sapotaceae), Eugenia
- 18 *uniflora* and *Psidium* spp. (Myrtaceae) (Grové 2001); *Strychnos spinosa* (Loganiaceae) (Weems 1966);
- 19 Carissa macrocarpa (Apocynaceae), Ziziphus zizyphus (Rhamnaceae), Theobroma cacao (Sterculiaceae),
- 20 Garcinia mangostana (Clusiaceae), Musa sp. (Musaceae), Diospyros virginiana (Ebenaceae), Opuntia
- 21 spp. (Cactaceae), *Dovyalis caffra* (Flacourtiaceae), *Solanum lycopersicum* and *S. auriculatum*
- 22 (Solanaceae), Cecropiaceae, Euphorbiaceae, and Podocarpaceae (White and Elson-Harris 1992).
- 23 In the laboratory, fecundity averaged 520 eggs per female (Monty 1973). Depending on climatic
- conditions, there may be as many as 12 generations per year (Hill 1983). Adult flight and the transport of
- 25 infested fruit are the primary means of long-distance dispersal and spread to previously uninfested
- areas (CABI/EPPO 1997c). *Ceratitis rosa* is a major pest of mango (Joubert et al. 2000) and avocado in
- 27 South Africa, resulting in a cull rate in the latter of 1.9% (Dennill and Erasmus 1992). Lychee fruit,
- although a poor host, is damaged by organisms of decay introduced by ovipositing females (de Villiers
- 29 1990). In South Africa, infestation rates of 50 to 100% have been reported in plum (Weems 1966). After
- 30 its introduction into Mauritius, *C. rosa* displaced *C. capitata* from many of their shared hosts (Fitt 1989),
- and a similar phenomenon may have occurred in Zimbabwe (Anonymous 1963), suggesting the potential
- for *C. rosa* to become as serious a pest as *C. capitata*. Control routinely is achieved by the application of
- 33 insecticides (de Villiers 1978), which increases production costs. Like *C. capitata*, *C. rosa* is an
- 34 international quarantine pest with the potential to restrict international trade in fruit (Barnes et al.
- 2000). For example, the fly is an A1 quarantine pest for Europe, and considered by the European and
- 36 Mediterranean Plant Protection Organization (EPPO) the most important of all *Ceratitis* species
- 37 (CABI/EPPO 1997c). Its establishment in Hawai'i thus could result in a further loss of domestic or foreign
- 38 markets for various commodities. *Ceratitis rosa* is a potential threat to plants in Hawai'i listed as
- 39 threatened or endangered, such as Eugenia koolauensis, Solanum incompletum, and S. sandwicense. Its
- 40 introduction into Hawai'i likely would result in the initiation of chemical or biological control programs,

- as has occurred in response to the entry elsewhere of other tephritid species (Roessler 1989; Wharton
 1989).
- 3 A21.1.13 Ceroplastes japonicus Green (Homoptera: Coccidae)
- 4 This soft scale insect is native to the Old World. It has been reported from Armenia, Azerbaijan, China,
- 5 Georgia, Japan, Korea, and Nepal in Asia, and, in Europe, England, France, Italy, Russia, Slovakia, and
- 6 Slovenia (CABI 2003; Ben-Dov et al. 2006). In China, it ranges from the temperate zone to the tropics
- 7 (Hua 2000). The species has been recorded on plants in at least 26 families (Ben-Dov et al. 2006). Hosts
- 8 include *Diospyros kaki* (Ebenaceae), *Acer* spp. (Aceraceae), *Nerium oleander* (Apocynaceae), *Ilex* spp.
- 9 (Aquifoliaceae), Berberis sp. (Berberidaceae), Buxus sempervirens (Buxaceae), Cycas revoluta
- 10 (Cycadaceae), *Magnolia grandiflora* (Magnoliaceae), *Ficus carica* (Moraceae), *Ziziphus* sp.
- 11 (Rhamnaceae), *Prunus* spp. (Rosaceae), *Citrus* spp. (Rutaceae), and Punica granatum (Punicaceae).
- 12 Several of these plants are, or are related to economically or aesthetically valuable, or endemic species
- 13 in Hawai'i, such as *D. kaki* (Japanese persimmon), *N. oleander* (oleander), *Cycas* spp. (cycads, sago-
- palms), and *Buxus* and *Ziziphus* spp. (Imada et al. 2005; NASS 2006b), and thus are potentially
- 15 threatened by the introduction of *C. japonicus*.
- 16 An average fecundity as high as 1,540 eggs per female has been reported for the scale (Jiang and Gu
- 17 1988). There is one generation per year (CABI 2006). Natural dispersal is accomplished by first-instar
- 18 nymphs (crawlers), which may be carried on wind or other animals; all stages may be transported long
- 19 distances in consignments of plant material and produce (CABI 2006). *Ceroplastes japonicus* is reported
- 20 to be an important pest of several crops, including citrus, mulberry, jujube, pomegranate, tea, apple,
- and persimmon (Dzhashi 1971; Konstantinova 1976; Luo et al. 1994; Swirski et al. 1997; CABI 2006; Ma
- and Bai 2004). Konstantinova and Gura (1986) found the scale to infest deciduous fruits, although
- 23 Pfeiffer (1997) considered it to be only a minor pest in such crops. No information is available specifically
- on the magnitude of damage (e.g., yield losses) attributed to the pest. Infestation results in reduced
- vigor and general debility of the host, premature leaf drop and dieback of stems, and the secreted
- 26 honeydew may serve as a medium for the growth of sooty molds, which interfere with photosynthesis
- and may lower the market value of fruit (CABI 2006). The species is a quarantine pest for Belarus,
- 28 Ukraine, New Zealand, and Peru (EPPO 2005a; PRF 2007), suggesting that its introduction could result in
- 29 a loss of domestic or foreign markets for Hawai'i-grown commodities. Its introduction into Hawai'i could
- result in the initiation of chemical or biological control programs, as has occurred elsewhere (e.g., Xia et
- al, 1985; Swirski et al. 1997; Zhou et al. 2003), thus potentially impacting native ecosystems.

- Mooney, H.A. 2005. Invasive alien species: the nature of the problem, pp. 1-15. In H.A. Mooney, R.N.
- 35 Mack, J.A. McNeely, L.E. Neville, P.J. Schei, and J.K. Waage (eds.). Invasive Species: A New Synthesis
- 36 (SCOPE 63). Washington, D.C.: Island Press.

Monty, J. 1973. Rearing the Natal fruit-fly *Ceratitis (Pterandrus) rosa* Karsch (Diptera, Trypetidae) in the
 laboratory. Revue Agricole et Sucrière de l'île Maurice 52(3): 133-135.

- Mooney, H.A. and E.E. Cleland. 2001. The evolutionary impact of invasive species. Proceedings of the
 National Academy of Sciences 98(10): 5446-5451.
- 3 Mooney, H.A. and J.A. Drake. 1989. Biological invasions: a SCOPE program overview, pp. 491-506. In J.A.
- Drake, H.A. Mooney, F. di Castri, R.H. Groves, F.J. Kruger, M. Rejmánek, and M. Williamson (eds.).
 Biological Invasions: A Global Perspective (SCOPE 37). Chichester, U.K.: John Wiley & Sons.
- Moore, D. 2001. Insects of palm flowers and fruits, pp. 233-266. In F.W. Howard, D. Moore, R.M. Giblin Davis, and R.G. Abad (eds.). Insects on Palms. Wallingford, U.K.: CABI Publ.
- Mordue, J.E.M. and P. Holliday. 1971. *Pestalotiopsis palmarum*. IMI Descriptions of Pathogenic Fungi
 and Bacteria Set 32: Number 319.
- 10 Morton, J.F. 1987. Fruits of Warm Climates. Miami, FL: Julia F. Morton.
- 11 Mound, L.A. and S.H. Halsey. 1978. Whitefly of the World: A Systematic Catalogue of the Aleyrodidae
- (Homoptera) with Host Plant and Natural Enemy Data. Chichester, U.K.: British Museum (Natural
 History)/John Wiley & Sons.
- Mudge, A.D., J.R. LaBonte, K.J.R. Johnson, and E.H. LaGasa. 2001. Exotic woodboring Coleoptera
 (Micromalthidae, Scolytidae) and Hymenoptera (Xiphydriidae) new to Oregon and Washington.
 Proceedings of the Entomological Society of Washington 103(4): 1011-1019.
- Mullin, B.H., L.W.J. Anderson, J.M. DiTomaso, R.E. Eplee, and K.D. Getsinger. 2000. Invasive plant
 species. CAST Issue Paper (13): 1-18.

Mun, J., A.J. Bohonak, and G.K. Roderick. 2003. Population structure of the pumpkin fruit fly *Bactrocera depressa* (Tephritidae) in Korea and Japan: Pliocene allopatry or recent invasion? Molecular Ecology 12(11): 2941-2951.

- Nafus, D. and I. Schreiner. 1999. "Insect Pests of Micronesia." Mangilao: University of Guam. Retrieved
 February 2007, from http://www.crees.org/plantprotection/AubWeb/bugweb/bugroot.htm.
- Nair, M.R.G.K. 1975. Insects and Mites of Crops in India. New Delhi: Indian Council of Agricultural
 Research.
- Nakahara, S. 1982. Checklist of the Armored Scales (Homoptera: Diaspididae) of the Conterminous
 United States. USDA-APHIS-PPQ.
- 28 Nakamura, M., D.N. Suprapta, H. Iwai, and K. Arai. 2001. Comparison of endo-polygalacturonase
- 29 activities of citrus and non-citrus races of *Geotrichum candidum*, and cloning and expression of the
- 30 corresponding genes. Molecular Plant Pathology 2(5): 265-274.

31

1 A21.1.14 Conogethes punctiferalis (Guenée) (Lepidoptera: Pyralidae)

- 2 The geographic distribution of *C. punctiferalis* extends from temperate to tropical Asia and into
- 3 Australasia (Australia, Papua New Guinea) (CABI 2006). This polyphagous species has been recorded on
- 4 plants in at least 20 families (CABI 2006). Hosts include Carica papaya (Caricaceae), Gossypium
- 5 *herbaceum* (Malvaceae), *Helianthus annuus* (Asteraceae), *Prunus persica* (Rosaceae), *Zea mays*
- 6 (Poaceae), Citrus nobilis (Rutaceae), Punica granatum (Punicaceae), Vitis vinifera (Vitaceae), Zingiber
- 7 officinale (Zingiberaceae), Ricinus communis (Euphorbiaceae), Morus alba (Moraceae), Psidium guajava
- 8 (Myrtaceae), Macadamia integrifolia (Proteaceae) (CABI 2006); Diospyros kaki (Ebenaceae) (Umeya and
- 9 Okada 2003); *Quercus* spp. (Fagaceae) (Park et al. 1998b); *Mangifera indica* (Anacardiaceae) (Nair 1975);
- 10 Dimocarpus longan (Sapindaceae) (Huang et al. 2000); Pinus massoniana (Pinaceae) (Hua 2005); and
- 11 Durio zibethinus (Bombacaceae) (Brown 1997). Several of these (e.g., papaya, guava, macadamia,
- 12 mango, and Japanese persimmon) are economically important crops in Hawai'i (NASS 2006b).
- 13 Female *C. punctiferalis* lay an average of 20 to 30 eggs on the surface of fruits or on the ear silk and
- 14 tassels of corn (CABI 2006). Five generations per year have been reported (Wang and Cai 1997).
- 15 Demographic studies indicated that, under ideal conditions, populations may increase by a factor of
- almost 21 times per generation (Bilapate 1977). Long distance dispersal may be effected via the
- 17 transport of commercial consignments of fruit. For example, pear fruits from Korea were found to be
- 18 infested with larvae of *C. punctiferalis* at a Canadian port-of-entry (Lee et al, 2000). Since 1984, the moth
- 19 has been intercepted at U.S. ports on at least 79 occasions (PIN 309a). *Conogethes punctiferalis* is one of
- 20 the most destructive pests of peach in China and of cotton and grain sorghum in Australia, in which
- 21 latter country infestations of 27% of bolls and 100% of seed heads, respectively, have been reported
- 22 (Anonymous 1957). In grains, stems bored by the moth are easily broken down by the wind and farming
- practices, resulting in decreased yields (CABI 2006). Yield losses were as high as 42% in castor bean
- 24 (Kapadia 1996), 49% in plum (Wang and Cai 1997), and 50% in grape (Ram et al, 1997). In persimmon,
- the pest may be present as eggs and larvae on or in fruit at harvest (Tomomatsu et al. 1995). Losses in
- persimmon crops of almost 2% have been reported, and may continue until harvest (Kim et al. 1997).
- 27 Annual losses in chestnut crops in parts of Zhejiang Province, China, have been estimated at 120 tonnes
- at a value of almost \$121,000 (Xu et al. 2001). In fruit crops, injury generally occurs when fruit is nearly
- ripe (Hely et al. 1982). Larval tunneling and attack by secondary organisms of decay may render fruit
- valueless (Clausen 1931). As the species is a quarantine pest for countries, such as Canada, Chile, New
- 31 Zealand, and Peru (EPPO 2005a; PRF 2007), its introduction could result in a loss of domestic or foreign
- 32 markets for various agricultural commodities grown in Hawai'i. Introduction of the pest into the state
- 33 likely would result in the initiation of chemical or biological control programs similar to those carried out
- in other countries (e.g., Choo et al. 1995; Wang et al. 2002), again potentially putting native Hawai'ian
- 35 ecosystems further at risk.

36 A21.1.15 Copitarsia decolora (Guenée) (Lepidoptera: Noctuidae)

- 37 This moth is reported to occur in Mexico, Guatemala, Costa Rica, Venezuela, Uruguay, Peru, Colombia,
- Ecuador, Chile, Argentina, and Bolivia (Liberman 1986; Angulo and Olivares 2003). It has been recorded
- 39 on Medicago sativa (Fabaceae), Capsicum frutescens and Solanum tuberosum (Solanaceae), Cynara

- 1 scolymus and Helianthus sp. (Asteraceae), Allium spp. (Liliaceae), Fragaria ananassa, Malus pumila, and
- 2 Rubus sp. (Rosaceae), Simmondsia chinensis (Simmondsiaceae), Zea mays and Triticum sp. (Poaceae),
- 3 Pistacia vera (Anacardiaceae), Beta vulgaris (Chenopodiaceae), Brassica oleracea (Brassicaceae),
- 4 Dianthus caryophyllus (Caryophyllaceae), Feijoa sellowiana (Myrtaceae), Actinidia deliciosa
- 5 (Actinidiaceae), Vitis vinifera (Vitaceae) (Angulo and Olivares 2003); and Amaranthus cruentus
- 6 (Amaranthaceae) (Guerrero et al. 2000).

7 Copitarsia decolora exhibited an average fecundity of 1,038 eggs per female under laboratory conditions

- 8 (Larraín 1996). At least four generations per year have been reported (Urra and Apablaza 2005). Long-
- 9 distance spread of the moth is accomplished via the movement of infested plant materials in commerce.
- 10 *Copitarsia* spp. frequently are intercepted on produce and cut flowers at U.S. ports (Venette and Gould
- 11 2006). *Copitarsia decolora* has been intercepted at U.S. ports on grape and apple from Chile (Santacroce
- 12 1993). In Peru, *C. decolora* is a major pest of potato (Alcala 1978), and is one of a complex of pests
- 13 (including Spodoptera eridania Stoll and agromyzid leafminers) of broad bean (Vicia faba), which
- reduces yield by 50 to 60% (Gomez 1972). Defoliation on the order of 60% has been reported in rape
- 15 (Brassica napus var. napus), although with no appreciable effect on yield (Larraín 1996). The noctuid
- 16 may also constitute a significant pest of quinoa (*Chenopodium quinoa*) in Chile (Lamborot et al. 1999).
- 17 Gonzalez (1983) identified the moth (as *C. consueta* [Walker]) as an occasional pest in vineyards. It
- 18 occasionally is found on fruit trees, and the larvae may bore into immature fruits (Santacroce 1993).
- 19 Copitarsia decolora poses a potential threat to listed (50 CFR § 17.12) native plant species in Hawai'i,
- 20 such as *Solanum incompletum* and *S. sandwicense*. As it is known to attack cultivated crops that are
- valuable in Hawai'i, such as brassicas and grape, its introduction could result in the initiation of chemical
- 22 control programs, as have targeted the pest elsewhere (e.g., Gonzalez 1983).

23 A21.1.16 Cryptophlebia leucotreta (Meyrick) (Lepidoptera: Tortricidae)

- 24 The distribution of *C. leucotreta* is restricted to subtropical and tropical Africa, where it is widespread
- 25 (CABI 2006). This pest attacks host plants in numerous families, including Ananas comosus
- 26 (Bromeliaceae), Camellia sinensis (Theaceae), Citrus spp. (Rutaceae), Annona muricata (Annonaceae),
- 27 Averrhoa carambola (Oxalidaceae), Ceiba pentandra (Bombacaceae), Coffea arabica (Rubiaceae), Litchi
- 28 chinensis (Sapindaceae), Mangifera indica (Anacardiaceae), Olea europaea (Oleaceae), Persea
- 29 americana (Lauraceae), Punica granatum (Punicaceae), Ricinus communis (Euphorbiaceae), Zea mays
- 30 (Poaceae) (CABI 2006); Prunus spp. (Rosaceae), Quercus sp. (Fagaceae), Juglans sp. (Juglandaceae),
- 31 *Macadamia integrifolia* (Proteaceae), *Vitis vinifera* (Vitaceae) (Annecke and Moran 1982);
- 32 Bequaertiodendron magalismontanum (Sapotaceae), Calotropis procera (Asclepiadaceae), Capparis
- 33 *tomentosa* (Capparaceae), *Catha edulis* (Celastraceae), *Cola nitida* (Sterculiaceae), *Combretum* spp.
- 34 (Combretaceae), *Diospyros* spp. (Ebenaceae), *Eugenia uniflora* and *Psidium guajava* (Myrtaceae), *Ficus*
- 35 *capensis* (Moraceae), *Garcinia mangostana* (Clusiaceae), *Abutilon* spp. and *Hibiscus* spp. (Malvaceae),
- 36 Musa x paradisiaca (Musaceae), Phaseolus spp. (Fabaceae), Podocarpus falcatus (Podocarpaceae),
- 37 *Schotia afra* (Caesalpiniaceae), *Triumfetta* spp. (Tiliaceae), *Ximenia caffra* (Olacaceae), and *Ziziphus* spp.
- 38 (Rhamnaceae) (Whittle 1984). Many of these are economically or otherwise important in Hawai'i.

- 1 Depending on temperature, average fecundity was reported to range from 87 to 456 eggs per female
- 2 (Daiber 1980). There may be as many as five generations per year (van den Berg 2001). The capacity for
- 3 long-distance flight by adults is indicated by records of migrants found in Sweden, thousands of
- 4 kilometers beyond the natural range of the species (Svensson 2002). Dispersal over long distances also
- 5 may be facilitated by the transport of fruit infested with larvae (CABI 2006). The species has been
- 6 intercepted at U.S. ports in various fruits on more than 166 occasions (Whittle 1984; PIN 309a). In South
- 7 Africa, *C. leucotreta* is a major pest of citrus, guava, lychee, and avocado, in which crop losses may reach
- 8 80% (van den Berg 2001). The moth occasionally is an important pest of cotton (Whittle 1984), causing
- 9 yield losses as high as 90% (CABI 2006). Losses of up to 28% in peach crops also have been reported
- 10 (CABI 2006). Primary damage is caused by larvae boring into fruits (Hill, 1983). Opportunistic secondary
- 11 fungal and bacterial rots may cause further damage to fruits or bolls (van der Geest et al. 1991). Larvae
- 12 attacking the young, green fruits of guava, although unable to penetrate the skin, produce blemishes
- 13 (van den Berg 2001), which likely lowers market price. The moth is a quarantine pest for Korea,
- Paraguay, Uruguay, Argentina, Brazil, Chile, New Zealand, and Indonesia (PRF 2007), suggesting that its
- 15 introduction could result in a loss of domestic or foreign markets for various Hawai'ian-grown
- 16 commodities, such as citrus, pineapple, mango, mangosteen, macadamia, lychee, and avocado.
- 17 Introduction of this pest into Hawai'i also poses a potential threat to native plants listed as threatened
- 18 or endangered, such as Eugenia koolauensis, Abutilon eremitopetalum, A. menziesii (kooloaula), and A.
- 19 sandwicense, and Hibiscus arnottianus ssp. immaculatus (kokio keokeo), H. brackenridgei (mao hau
- 20 hele), *H. clayi*, and *H. waimeae* ssp. *hannerae* (kokio keokeo).

21 A21.1.17 Eotetranychus cendanai Rimando (Acari: Tetranychidae)

- 22 Except for an adventive population in Guam (Nafus and Schreiner 1999), *E. cendanai* is restricted to East
- and Southeast Asia. It occurs in Cambodia, the Philippines, Taiwan, and Thailand (Bolland et al. 1998). In
- 24 addition to various *Citrus* species, the mite has been recorded on *Sesbania grandiflora* (Fabaceae) and
- 25 Zoysia japonica (Poaceae) (Bolland et al. 1998).
- 26 Thongtab et al. (2002) studied the reproductive biology of the mite in the laboratory. Fecundity on *C*.
- 27 *maxima* averaged 26 eggs per female; population densities tended to increase rapidly. The calculated
- intrinsic rate of natural increase was 0.156, indicating that the average population was growing at
- almost 16% per day. Several generations per year are indicated (Barrion and Corpuz-Raros 1975;
- Thongtab et al. 2002). Tetranychid mites may disperse over considerable distances naturally by
- 31 "ballooning" on air currents (Jeppson et al. 1975). The disjunct distribution of *E. cendanai*, with a
- 32 population established in Guam far from the presumed Asian center of origin of the species, suggests
- that it has significant spread potential. The mite is listed in Waterhouse (1993b) as a widespread and
- 34 important pest in Thailand; although, because of its limited distribution, Gerson (2003) considered its
- overall, global pest status to be minor. On citrus, feeding injury results in leaf and fruit drop, and fruit
- russetting, resulting in a downgrading of its quality (Thongtab et al, 2002). The mite thus is a potential
- threat to *Citrus* spp. in Hawai'i, which not only are commercially important (NASS 2006a), but are
- popular as ornamental and fruit trees in residential plantings (Neal 1965). *Eotetranychus cendanai* poses
- 39 a potential threat to Sesbania tomentosa, listed in 50 CFR § 17.12 as endangered in Hawai'i. Its

- 1 introduction into the islands could spur the initiation of biological control programs of the kind presently
- 2 being considered elsewhere (e.g., Thongtab et al. 2001).

3 A21.1.18 Gymnandrosoma aurantianum Lima (Lepidoptera: Tortricidae)

- 4 This tortricid is known from the American tropics. It has been reported from Argentina, Brazil, Peru,
- 5 Ecuador, Venezuela, Colombia, French Guiana, and Surinam in South America, throughout Central
- 6 America, Mexico, and from Cuba, Dominica, Puerto Rico, and Trinidad and Tobago in the Caribbean
- 7 (White 1999; Adamski and Brown 2001). Hosts include *Cupania vernalis* and *Litchi chinensis*
- 8 (Sapindaceae), Cojoba arborea (Fabaceae), Theobroma cacao (Sterculiaceae), Citrus spp. (Rutaceae),
- 9 Macadamia integrifolia (Proteaceae), Prunus persica (Rosaceae), Punica sp. (Punicaceae), Psidium
- 10 guajava (Myrtaceae) (Adamski and Brown 2001); Simarouba amara (Simaroubaceae) (White and Tuck
- 11 1993); *Cocos nucifera* (Arecaceae), *Musa acuminata* (Musaceae), and *Annona* spp. (Annonaceae) (Bento
- 12 et al. 2001).
- 13 Fecundity ranges from about 150 to 200 eggs per female (Bento et al. 2001); eggs apparently are
- 14 deposited on mature fruit (White and Tuck 1993). The life cycle may be completed within 36 days
- 15 (Blanco et al. 1993). Field data indicate at least three generations per year (White 1999). Rapid, long-
- 16 distance dispersal probably is accomplished by larvae within fruit transported in commerce, as is
- 17 suggested by the record of species of *Gymnandrosoma* or *Ecdytolopha* (a closely related genus)
- 18 intercepted at U.S. and foreign ports in cargo or baggage (Adamski and Brown 2001; PIN 309a).
- 19 *Gymnandrosoma aurantianum* is an important pest of citrus in Brazil (Bento et al. 2001). Yield losses
- 20 have been estimated to be as high as 50% in infested areas, and total losses to the industry may reach
- 21 \$50 million per year. The moth also is considered to be a major pest of macadamia in Costa Rica, causing
- reductions in yield and nut quality (Coto 1999). Damage is caused by caterpillars boring through fruits
- and consuming seeds (Adamski and Brown 2001). Control measures typically consist of insecticidal
- treatments (e.g., Scarpellini and dos Santos 1997), which increase costs of production. Because this pest
- reportedly is difficult to control (Faria et al. 1998; Bento et al. 2001), its introduction could cause a loss
- 26 of domestic or foreign markets for Hawai'ian-produced citrus, macadamia, or lychee. *Gymnandrosoma*
- spp. are quarantine pests for New Zealand and Venezuela (PRF 2007). *Gymnandrosoma aurantianum*
- also has the potential to attack plants in Hawai'i of considerable aesthetic value, such as coconut (Neal
- 29 1965). As it represents a potential threat to citrus and macadamia production, its introduction could
- 30 stimulate the initiation of control programs. The pest is a candidate for biological control in Brazil
- 31 (Molina et al. 2005).

32 A21.1.19 Helicoverpa assulta (Guenée) (Lepidoptera: Noctuidae)

- 33 This moth is distributed from the temperate zone to the tropics of the Old World (CABI 2006). It occurs
- in sub-Saharan Africa, throughout South, Southeast, and East Asia, and ranges south through Oceania to
- 35 Australasia. *Helicoverpa assulta* appears mainly to attack members of the Solanaceae, including
- 36 Nicotiana spp., Datura stramonium, Solanum lycopersicum, S. melongena, Capsicum annuum, and
- 37 *Physalis* spp.; other hosts are *Cucurbita moschata* (Cucurbitaceae), *Zea mays* (Poaceae), *Crocosmia* sp.
- 38 (Iridaceae), Perilla sp. (Labiatae), Vigna unguiculata and Pisum sativum (Fabaceae), and Piper sp.
- 39 (Piperaceae) (Zhang 1994; Robinson et al. 2001; CABI 2006).

Appendix A: APHIS Terrestrial Risk Assessments

- 1 Fecundity ranging from 423 to 505 eggs per female has been reported, and may be influenced by host
- 2 plant (Nandihalli and Lee 1995a). Up to three generations per year have been reported in Japan (CABI
- 3 2006). Helicoverpa spp. (e.g., H. zea) are strong fliers, and may disperse long distances (Metcalf and
- 4 Metcalf 1993). Larvae of *H. assulta* may be moved internationally in infested commodities. The pest has
- 5 been intercepted at U.S. ports on at least 21 occasions, most commonly on cut flowers (PIN 309a).
- 6 Damage is caused by larvae boring into the fruits of hosts, which not only causes direct damage, but also
- 7 may facilitate the entry of bacteria causing soft rots (Park et al. 1998a). In Korea, the moth is the most
- 8 serious insect pest of *Capsicum annuum* (Kim et al. 2002). Yields of *C. frutescens* were reduced 10 to
- 9 15% in the absence of control measures (Wei 1987). Rates of damage in unprotected tobacco crops
- 10 exceeded 23% (Nandihalli and Lee 1995b). The species also is reported to be a major pest of corn in
- 11 Indonesia (Chu 1979). Insecticidal applications are a prevalent control tactic (Yang et al. 2004), which
- 12 raises production costs and may impact non-target arthropods. The insect represents a potential threat
- 13 to crops in Hawai'i, such as cucurbits, eggplant, tomato, peppers, and corn. It is a quarantine pest for
- 14 New Zealand (PRF 2007), suggesting that its introduction could result in the loss of that market, as well
- as domestic markets, for Hawai'ian agricultural products. Outbreaks on crops in Hawai'i could trigger
- 16 biological or chemical control programs, similar to those that have been initiated against the pest
- 17 elsewhere (e.g., Hirai et al. 1996; Yang et al. 2004). *Helicoverpa assulta* also represents a potential threat
- 18 to the endangered, native Hawai'ian plants, *Vigna o-wahuensis*, *Solanum incompletum*, and *S*.
- 19 sandwicense.

20 A21.1.20 Hemiberlesia diffinis (Newstead) (Homoptera: Diaspididae)

- 21 This is a tropical species, known from Central and South America, and the Caribbean (Miller and
- 22 Davidson 1998). Plants in at least 20 families have been recorded as hosts of *H. diffinis*, including
- 23 Psidium guajava (Myrtaceae), Persea sp. (Lauraceae), Prunus domestica (Rosaceae), Cocos sp.
- 24 (Arecaceae), *Hibiscus* sp. (Malvaceae), *Maniho*t sp. (Euphorbiaceae), *Theobroma* sp. (Sterculiaceae),
- 25 Nerium oleander (Apocynaceae), Ficus sp. (Moraceae), and Punica sp. (Punicaceae) (Miller and Davidson
- 26 1998; Ben-Dov et al. 2006). At least some hosts recorded in the United States (e.g., Nakahara 1982)
- 27 apparently should be considered those of a closely related species, *H. neodiffinis* Miller and Davidson,
- 28 which is strictly temperate in distribution and with which *H. diffinis* has long been confused (Miller and
- 29 Davidson 1998).
- 30 No information is available concerning the biology or ecology of *H. diffinis*. The reproductive potentials
- of related species, such as *H. rapax* (Comstock), H. lataniae (Signoret), and *H. pitysophila* Takagi, vary,
- with fecundities ranging between 6 and 30 to 50 eggs per female with generations numbering from 2 to
- 6 or more per year, depending on latitude (Kosztarab 1996; CABI 2006). If the reproductive biology of *H*.
- 34 *diffinis* is similar, a high reproductive potential for this species may be indicated. Long-distance dispersal
- 35 may be accomplished on plant materials transported in trade, as evidenced by several interceptions of
- 36 *Hemiberlesia* spp., including *H. diffinis*, on various fruits in cargo (PIN 309a). *Hemiberlesia diffinis* is
- 37 considered a minor pest of guava (Gould and Raga 2002). The scale is a potential threat to avocado and
- 38 guava production in Hawai'i, and has the potential to attack plants of aesthetic value, such as coconut
- and oleander (Neal 1965), as well as the endemics, *Hibiscus arnottianus* ssp. immaculatus, *H.*
- 40 brackenridgei, H. clayi, and H. waimeae ssp. hannerae, listed as endangered in 50 CFR § 17.12. Its

Appendix A: APHIS Terrestrial Risk Assessments

1 introduction also could stimulate the initiation of biological control programs, similar to what has

- 2 occurred in response to the introduction of numerous other invasive diaspidid scales (e.g., Rosen and
- 3 DeBach 1978).

4 A21.1.21 Icerya aegyptiaca (Douglas) (Homoptera: Margarodidae)

5 The geographic distribution of *I. aegyptiaca* is tropical to subtropical. Its range extends from Africa
6 (Egypt, Kenya, Zanzibar), eastward through the Middle East (Israel, Yemen), South, Southeast, and East

Asia (China, Japan, Taiwan), and south through the Pacific to Australia (Ben-Dov et al. 2006). This species

- 8 is highly polyphagous. Hosts include *Artocarpus* spp. and *Ficus* spp. (Moraceae), *Annona* spp.
- 9 (Annonaceae), Citrus spp. (Rutaceae), Cocos nucifera and Phoenix dactylifera (Arecaceae), Pandanus
- 10 odoratissimus (Pandanaceae), Mangifera indica (Anacardiaceae), Achras sapota (Sapotaceae), Eugenia
- 11 spp., *Psidium guajava*, and *P. cattleianum* (Myrtaceae), *Solanum* spp. (Solanaceae), *Acacia* spp. and
- 12 *Vigna marina* (Fabaceae), *Euphorbia* sp. (Euphorbiaceae), *Hibiscus* sp. (Malvaceae), *Ochrosia* spp.

13 (Apocynaceae), *Casuarina equisetifolia* (Casuarinaceae), *Carica papaya* (Caricaceae), *Punica granatum*

14 (Punicaceae), Zea mays (Poaceae), Musa spp. (Musaceae), Scaevola spp. (Goodeniaceae), Bidens pilosa

15 (Asteraceae), Malus pumila (Rosaceae), Dodonaea viscosa (Sapindaceae), Plumbago capensis

16 (Plumbaginaceae), Tectona grandis (Verbenaceae), Vitis vinifera (Vitaceae) (Ben-Dov et al. 2006); Piper

17 nigrum (Piperaceae), Persea americana (Lauraceae), Coffea spp. (Rubiaceae), Colocasia esculenta

18 (Araceae) (CABI 2006); *Ipomoea tuba* (Convolvulaceae) (Williams and Watson 1990); and *Camellia*

19 sinensis (Theaceae) (Gentry 1965).

20 Depending on temperature, mean fecundity has been reported to range from 70 to 143 (maximum: 247) 21 eggs per female; there are at least two generations per year (Azab et al. 1968). Females are largely 22 sedentary, moving only when disturbed; long distance dispersal is accomplished on infested fruit, 23 cuttings, and leaves of hosts (CABI 2006). Icerya aegyptiaca has been reported to be a serious pest of 24 citrus, fig, and shade trees in Egypt, although it is now largely controlled by natural enemies (CABI 2006). 25 It also is a pest of breadfruit, avocado, banana, citrus, and ornamentals in the South Pacific; annona, 26 jackfruit, sapote (Pouteria sapota), mulberry, and guava in India; and breadfruit in the Maldive Islands. 27 Its status in relation to these hosts in Hawai'i likely would be the same. Damage to the plant is caused by 28 sap depletion; shoots dry up and die, and defoliation occurs (Waterhouse 1993a). In addition, copious 29 quantities of honeydew are produced by the scales, which may foster the growth of sooty molds over 30 the surfaces of leaves, reducing photosynthesis. Heavy infestations of breadfruit on Pacific atolls have 31 been reported to kill even mature trees, but, more often, trees are partially defoliated, reducing crop 32 yields, sometimes by 50 to 100%. Introduction of *I. aegyptiaca* could result in a loss of foreign, as well as 33 domestic, markets for Hawai'ian-grown agricultural commodities. The scale is a quarantine pest for 34 several countries other than the United States, including Syria, French Polynesia, Chile, and Korea (PRF 35 2007). As it represents a potential threat to several plants that are culturally or economically important 36 to Hawai'i, including Pandanus tectorius (hala), taro, citrus, mango, papaya, breadfruit, palms, koa, 37 avocado, and banana, its introduction could result in the initiation of biological control programs, which 38 have proved successful against it elsewhere (Waterhouse 1993a). The scale also poses a threat to listed 39 (50 CFR § 17.12) endemic plants in Hawai'i, such as Scaevola coriacea (dwarf naupaka), Eugenia 40 koolauensis, Solanum incompletum and S. sandwicense, Vigna o-wahuensis, Euphorbia haeleeleana

1 (akoko), Ochrosia kilaueaensis, Bidens micrantha ssp. kalealaha (kookoolau) and B. wiebkei (kookoolau),

2 and Hibiscus arnottianus ssp. immaculatus, H. brackenridgei, H. clayi, and H. waimeae ssp. hannerae.

3 A21.1.22 Lobesia aeolopa Meyrick (Lepidoptera: Tortricidae)

4 The geographic distribution of this widespread species extends across four biogeographic regions: the

- 5 Ethiopian, Palearctic, Oriental (Razowski 2000), and Australasian (Robinson et al. 2007), from the cold
- 6 temperate zone to the tropics. Countries where it is reported to occur include: in Africa–Kenya,
- 7 Madagascar, Uganda, and Zimbabwe; in Asia–China, India, Indonesia, Japan, Korea, Malaysia, Sri Lanka,
- 8 Taiwan, and Thailand; and in Australasia–New Guinea and Norfolk Island (Zhang 1994; Smithers 1998;
- 9 Hua 2005; Robinson et al. 2007). *Lobesia aeolopa* has been recorded on a wide range of plants in several
- 10 families, among which are some of economic and ecological importance to Hawai'i. Hosts include
- 11 Diospyros kaki (Ebenaceae), Hibiscus sp. (Malvaceae), Quercus acutissima (Fagaceae), Prunus yedoensis
- 12 (Rosaceae), Solidago canadensis and Vernonia sp. (Asteraceae), Caesalpinia sp. (Fabaceae), Actinidia
- 13 chinensis (Actinidiaceae), Citrus sp. (Rutaceae), Camellia sinensis and Ternstroemia gymnanthera
- 14 (Theaceae), Coffea arabica (Rubiaceae), Ilex integerrima (Aquifoliaceae), Litchi chinensis (Sapindaceae),
- 15 Mangifera indica (Anacardiaceae), Melochia spp. (Sterculiaceae), Lantana camara (Verbenaceae),
- 16 *Ricinus communis* (Euphorbiaceae), *Lindera* sp. (Lauraceae), *Ulmus parvifolia* (Ulmaceae), *Vitis* spp.
- 17 (Vitaceae), Zea mays (Poaceae) (Robinson et al. 2007); and Eucalyptus spp. (Myrtaceae) (Nasu et al.
- 18 2004).
- 19 No information is available on the reproductive biology of *L. aeolopa*. In the related species, *L. botrana*
- 20 (Denis and Schiffermüller), fecundity may exceed 300 eggs per female; there may be four generations
- 21 per year (Avidov and Harpaz 1969). If reproduction in *L. aeolopa* is similar, its biotic potential could be
- high. The occurrence of the species in remote areas, such as Norfolk Island (Smithers 1998),
- 23 demonstrates its capacity to disperse over long distances. Little information is available on the economic
- 24 impact of *L. aeolopa*. It is reported to be a pest of eucalyptus (Nasu et al. 2004) and tea (Sonan 1939) in
- 25 Japan; although, in the latter case, damage was said to be slight. Plant reproductive organs, as well as
- leaves, are attacked. Larvae have been found in fruit of *Leucas cephalotes, Lantana camara*, and coffee
- 27 (van der Geest et al. 1991; Robinson et al. 2001), which would lower yields. As the species is a
- 28 quarantine pest for South Africa (DEAT 2005), its introduction could result in a loss of that market for
- Hawai'ian-grown commodities, such as lychee, mango, and corn. *Lobesia aeolopa* has the potential to
- 30 attack endemic plants in Hawai'i listed as endangered or threatened (50 CFR § 17.12), and which are
- 31 close relatives of its known hosts, such as *Hibiscus arnottianus* ssp. immaculatus, *H. brackenridgei*, *H.*
- 32 *clayi*, and *H. waimeae* ssp. hannerae, and *Caesalpinia kavaiense* (uhiuhi). As a potential pest of corn, its
- introduction could result in the initiation of chemical control programs; insecticidal use is common in
- that crop throughout the United States (Wright and Van Duyn 1999). Other management options might
- include biological control programs, which have proven effective against other tortricid pests in the
- 36 United States and elsewhere (Clausen 1978c).

37 A21.1.23 Lobesia botrana (Denis & Schiffermüller) (Lepidoptera: Tortricidae)

- 38 This moth is widespread in Europe (ranging as far north as Germany), occurs in Africa as far south as
- 39 Kenya, and ranges through the Near East into central Asia; its distribution in East Asia is restricted to

- 1 Japan, where it occurs on all of the main islands (Whittle 1985). Disjunct populations have been
- 2 reported from the south Pacific (Samoa and Tuvalu; Hopkins 1927). Although polyphagous, *L. botrana*
- 3 prefers Vitis spp. (Vitaceae) (Whittle 1985; CABI 2006). Other hosts include Berberis vulgaris
- 4 (Berberidaceae), Clematis vitalba (Ranunculaceae), Galium mollugo (Rubiaceae), Olea europaea
- 5 (Oleaceae), *Prunus* and *Rubus* spp. (Rosaceae), *Rhus glabra* (Anacardiaceae), *Ribes* spp.
- 6 (Grossulariaceae), Silene vulgaris (Caryophyllaceae), Solanum tuberosum (Solanaceae), Medicago sativa
- 7 and Trifolium pratense (Fabaceae), Ziziphus jujuba (Rhamnaceae) (Whittle 1985); Actinidia chinensis
- 8 (Actinidiaceae), Dianthus sp. (Asteraceae), Diospyros kaki (Ebenaceae) (CABI 2006); Hypericum
- 9 *calycinum* (Hypericaceae), and *Punica granatum* (Punicaceae) (Robinson et al. 2001).
- 10 Fecundity may exceed 300 eggs per female; a maximum of four generations per year has been recorded
- 11 (Avidov and Harpaz 1969). Mobility of adults apparently is limited. Schmitz et al. (1996) found dispersal
- 12 of virgin females within vineyards rarely to exceed 80 meters. However, larvae may be moved long
- distances within fruit in baggage or cargo; the moth has been intercepted at U.S. ports-of-entry more
- 14 than 80 times since 1975 (Whittle 1985; PIN 309a). *Lobesia botrana* is an important pest of grape, in
- 15 which losses of 80% have been reported (Whittle 1985). Apart from the direct impact of larval feeding or
- 16 tunneling, a major contributor to yield loss is infection of damaged berries by opportunistic saprophytes
- 17 or pathogens, particularly *Botrytis cinerea* (Roehrich and Boller 1991; CABI 2006). Further losses stem
- 18 from the time and labor spent in cleaning grape bunches of the silk webbing and feces deposited by
- 19 larvae, which may account for 30 to 40% of the harvesting effort (Avidov and Harpaz 1969). In
- 20 viticulture, the damage caused, particularly fungal contamination, interferes with the wine-making
- 21 process and may result in a product of low quality (Rousseau et al. 2005). *Lobesia botrana* thus
- represents a potential threat to Hawai'i's growing winemaking industry (e.g., Shimabukuro 2004).
- 23 Damage to other fruit crops, such as persimmon and pome and stone fruit, may be significant (Ben-
- 24 Yehuda et al. 1999), and may result from larvae feeding and developing within fruit (e.g., Maison and
- 25 Pargade 1967). The species is a quarantine pest for South Africa, Brazil, China, Egypt, Jordan, Paraguay,
- 26 Uruguay, Argentina, Canada, and Chile (EPPO 2005a; PRF 2007), suggesting that its introduction could
- 27 result in a loss of domestic or foreign markets for Hawai'ian-grown fruits. Because it is known to feed on
- 28 close relatives of plants listed as threatened or endangered in Hawai'i, *L. botrana* represents a potential
- 29 threat to Silene alexandri, S. hawaiiensis, S. lanceolata, and S. perlmanii, and Solanum incompletum and
- 30 *S. sandwicense*. As the moth is a pest of grape and other fruit crops, its introduction could result in the
- inauguration of biological control programs, which have proven effective against other tortricid pests in
- 32 the United States and elsewhere (Clausen 1978c).

33 A21.1.24 Mamestra brassicae (L.) (Lepidoptera: Noctuidae)

- 34 This species occurs throughout Europe, ranging into temperate and subtropical Asia, and northern Africa
- 35 (Carter 1984). *Mamestra brassicae* is highly polyphagous, attacking crops in several families, including
- 36 Brassicaceae (particularly varieties of *Brassica oleracea*), Asteraceae (*Lactuca sativa*, *Chrysanthemum*
- 37 sp.), Chenopodiaceae (*Beta vulgaris*), Fabaceae (*Pisum sativum*, *Phaseolus vulgaris*), Liliaceae (*Allium*
- 38 sativum), Solanaceae (Solanum lycopersicum, S. tuberosum, Nicotiana tabacum), Rosaceae (Prunus
- 39 *persica*), Caryophyllaceae (*Dianthus caryophyllus*), Poaceae (*Zea mays*), Vitaceae (*Vitis vinifera*),
- 40 Fagaceae (*Quercus* sp.), and Polygonaceae (*Rheum* sp.) (Carter 1984; Zhang 1994; CABI 2006). Although

- 1 brassicas are said to be the most preferred hosts (CABI 2006), Rojas et al. (2001) found no significant
- 2 difference in the mean number of eggs deposited on cabbage and tomato by females in choice tests.
- 3 Fecundity averages 500 to 1,500 eggs per female; there may be three generations per year (CABI, 2006).
- 4 Adults are said to be "sedentary" (Bues et al. 1988) and "non-migratory" (Poitout and Bues 1976),
- 5 indicating a low natural potential for long-distance dispersal. However, the pest has been intercepted at
- 6 U.S. ports on more than 1,100 occasions on various commodities in cargo (PIN 309a), indicating its
- 7 potential to move long distances rapidly by human agency. *Mamestra brassicae* is considered to be a
- 8 serious pest of many crops, in which even small larval populations may be quite damaging (Hill 1987).
- 9 Damage is caused by larvae defoliating and tunneling into the interiors of plants or plant organs,
- 10 including fruits, such as apple and tomato (Carter 1984; CABI 2006). Feeding damage of 50% has been
- 11 recorded in sugar beet (Onodera 1998). Cabbage crops may suffer losses of up to 80% (CABI 2006).
- 12 Under certain cropping systems, damage may be too great to produce a commercially viable cabbage
- 13 crop (Brandsaeter et al. 1998). Control typically involves the application of insecticides (Steene 1995;
- Beltrami et al. 2004), which increases costs of production. As the moth is a quarantine pest for New
- 15 Zealand, the former states of Yugoslavia, and Southern Africa (EPPO 2005a; PRF 2007), its introduction
- 16 could result in a loss of foreign, as well as domestic, markets for Hawai'i agricultural commodities, such
- as tomato, cabbage, and corn. Introduction into Hawai'i also could result in the initiation of biological
- 18 control programs, as has occurred elsewhere (e.g., Rost 1997), and could put at risk endangered, native
- 19 plants, such as *Solanum incompletum* and *S. sandwicense*.

20 A21.1.25 Parlatoria blanchardi (Targioni Tozzetti) (Homoptera: Diaspididae)

- 21 This scale is widespread in tropical and subtropical areas of Europe, Asia, and Africa (Watson 2005; Ben-
- 22 Dov et al. 2006). It also occurs in South America (Argentina, Bolivia, Brazil), parts of the Caribbean, and
- 23 Australia. Hosts are predominantly species of palms (Arecaceae), such as *Hyphaene thebiaca*, *Latania*
- sp., Neowashingtonia sp., Phoenix spp., Pritchardia filifera, and Washingtonia filifera, but the insect has
- 25 been recorded on plants in other families, such as *Vinca major* (Apocynaceae), *Jasminum* spp.
- 26 (Oleaceae), and Ziziphus mauritiana (Rhamnaceae) (Ben-Dov et al. 2006).
- 27 Fecundity averages about 10 eggs per female, with a maximum of 29 recorded (Howard 2001). There are
- three to five overlapping generations annually (Watson 2005). Dispersal of this species may occur locally
- via wind, birds, or insects, or long distances in the transport of infested plants. High scale densities
- towards the end of the season may result in infestation of fruit just prior to harvest (Howard 2001), also
- facilitating spread. The scale was introduced into the United States in 1890 on date palm offshoots from
- Algeria and Egypt, but later eradicated (Carpenter and Elmer 1978). Since 1984, it has been intercepted
- at U.S. ports on more than 1,300 occasions (PIN 309a). Howard (2001) and Watson (2005) summarized
- 34 the damage caused by this pest. Heavy infestations weaken the tree by increasing transpiration,
- 35 depleting nutrients and destroying chlorophyll, thus impairing photosynthesis and productivity. Feeding
- 36 on fronds causes necrosis of tissues and dieback. Heavily infested offshoots become stunted; attacked
- fruit shrivels, resulting in downgrading or rejection. Yield losses as high as 70 to 80% have been
- reported. Palms 5 to 10 years of age may be killed outright. *Parlatoria blanchardi* is the most serious
- insect pest of date palm, *Phoenix dactylifera*, in Australia, and has been a factor in hindering the

- 1 development of a significant date industry in that country (Knihinicki and Flechtmann 1999). The scale
- 2 poses a threat to various ornamental palms in Hawai'i, which are important aesthetically and otherwise
- 3 to the state (Neal 1965). It also represents a potential threat to Hawai'i's endangered (50 CFR § 17.12),
- 4 native *Pritchardia palms* (loulu, wahane). Its introduction could spur the initiation of chemical or
- 5 biological control programs, as has occurred elsewhere (Carpenter and Elmer 1978).

6 A21.1.26 Planococcus lilacinus (Cockerell) (Homoptera: Pseudococcidae)

This tropical species ranges from South Asia through Southeast and East Asia into Melanesia and some
of the other island groups (Marianas, Carolines) of the Pacific. It occurs in East Africa, and has a limited
distribution in the Americas (CABI 1995; Ben-Dov et al. 2006). It is reported from Fujian and Guangxi in

- 10 China, and is established in Taiwan (Hua 2000). The host range of *P. lilacinus* includes species in at least
- 11 35 families, including *Mangifera indica* (Anacardiaceae), *Annona* spp. (Annonaceae), *Cordia myxa*
- 12 (Boraginaceae), *Rhododendron* sp. (Ericaceae), *Euphorbia pyrifolia* (Euphorbiaceae), *Arachis hypogaea*
- 13 and *Erythrina* spp. (Fabaceae), *Artocarpus* spp. (Moraceae), *Psidium guajava* and *Eugenia* spp.
- 14 (Myrtaceae), Citrus spp. (Rutaceae), Pandanus sp. (Pandanaceae), Cocos nucifera (Arecaceae), Gardenia
- 15 *jasminoides* (Rubiaceae), *Litchi* sp. (Sapindaceae), *Punica granatum* (Punicaceae), *Zizyphus jujuba*
- 16 (Rhamnaceae), Manilkara zapota (Sapotaceae), Solanum spp. (Solanaceae), Theobroma cacao
- 17 (Sterculiaceae), *Vitis vinifera* (Vitaceae) (Ben-Dov et al. 2006); and *Santalum album* (Santalaceae)
- 18 (Rostaman 1997).
- 19 Fecundity has been reported to range from 55 to 152 eggs per female (Loganathan and Suresh 2001).
- 20 Two or three generations per year have been suggested (Ooi et al. 2002). Similar to other species of
- 21 Coccoidea (scale insects) (Gullan and Kosztarab 1997), local dispersal would be accomplished by newly
- 22 emerged crawlers. Longer-distance movement would be effected via the transport of infested plant
- 23 materials. The mealybug has been introduced accidentally into continental Africa within the past three
- decades (Williams et al. 2001). Since 1984, *P. lilacinus* has been intercepted on various commodities at
- U.S. ports on almost 1,700 occasions (PIN 309a). *Planococcus lilacinus* is a serious pest of various fruit
- 26 and other crops in Asia, including guava, lemon, ber, pomegranate, lychee, coffee, and cocoa (Williams
- 27 2004). Infestations in citrus and coffee result in premature fruit drop and heavy losses in the latter crop.
- 28 Feeding in coconut palm results in drying of the inflorescence and button shedding (Moore 2001). The
- 29 mealybug also transmits a cocoa virus in Sri Lanka (Schmutterer 1977). It has been reported to infest
- fruit for sale in southern Asia (Williams et al. 2001). Infested fruit may be downgraded in quality or
- become unmarketable (Ooi et al. 2002). In India, insecticides are applied to control the mealybug in
- 32 coffee (Williams 2004), a practice that increases production costs. Miller et al. (2002) considered the
- 33 species to be a major threat to U.S. agriculture. As it is a quarantine pest for Paraguay, Uruguay,
- 34 Argentina, Brazil, Korea, and southern Africa (EPPO 2005a; PRF 2007), its introduction could result in a
- loss of domestic or foreign markets for Hawai'i crops, such as mango, eggplant, *Annona* spp., and lychee.
- 36 Other valued plants, such as hala, coconut, and *Erythrina sandwicensis* (wiliwili) (Neal 1965), potentially
- 37 could be at risk. This pest poses a potential threat to listed native plants in Hawai'i, such as *Eugenia*
- 38 koolauensis, Euphorbia haeleeleana, Gardenia brighamii (nau) and G. mannii (nanu), Santalum
- 39 freycinetianum var. lanaiense, and Solanum incompletum and S. sandwicense. Its introduction could

- 1 result in the initiation of biological control programs, similar to what has occurred elsewhere (e.g., India;
- 2 Reddy et al. 1992).

3 A21.1.27 Planococcus minor (Maskell) (Homoptera: Pseudococcidae)

4 This mealybug ranges from South Asia, through parts of Southeast and East Asia (Taiwan), and into

- 5 several island groups of the South Pacific to Australia (Ben-Dov et al. 2006). It also is widespread in
- 6 South America (from southern Argentina to Guyana), southern North America (Costa Rica, Guatemala,
- 7 Honduras, Mexico), and the Caribbean. The species is extremely polyphagous, having been recorded on
- 8 plants in at least 69 families (Ben-Dov et al. 2006). Hosts include *Colocasia esculenta* (Araceae), *Abutilon*
- 9 sp. and *Hibiscus* spp. (Malvaceae), *Solanum* spp. (Solanaceae), *Harrisia portoricensis* (Cactaceae),
- 10 Theobroma cacao (Sterculiaceae), Citrus spp. (Rutaceae), Coffea spp. and Gardenia jasminoides
- 11 (Rubiaceae), Mangifera indica (Anacardiaceae), Musa spp. (Musaceae), Cyperus rotundus (Cyperaceae),
- 12 Cordia alliodora (Boraginaceae), Eugenia spp. and Psidium guajava (Myrtaceae), Vitis vinifera (Vitaceae),
- 13 *Ziziphus* sp. (Rhamnaceae), *Amaranthus* sp. (Amaranthaceae), *Annona* spp. (Annonaceae), *Helianthus* sp.
- 14 and Bidens pilosa (Asteraceae), Euphorbia spp. and Manihot esculenta (Euphorbiaceae), Persea
- 15 *americana* (Lauraceae), *Ipomoea* spp. (Convolvulaceae), *Brassica* spp. (Brassicaceae), *Cucurbita* spp.
- 16 (Cucurbitaceae), Zea mays (Poaceae), Arachis hypogaea and Erythrina sp. (Fabaceae), Artocarpus spp.
- 17 (Moraceae), Cocos nucifera (Arecaceae), Pandanus spp. (Pandanaceae), Pyrus pyrifolia (Rosaceae), and
- 18 Asparagus plumosus (Liliaceae).
- 19 Reported fecundity ranges from about 200 to over 500 eggs per female, depending on host plant; there
- 20 may be as many as 10 generations per year (Maity et al. 1998; Martinez and Suris, 1998; Sahoo et al.,
- 21 1999). As in other species of Coccoidea (Gullan and Kosztarab 1997), local dispersal would be
- 22 accomplished by newly emerged crawlers. Longer-distance movement would be effected via the
- transport of infested plant materials. The mealybug has been intercepted in Japan in shipments of
- banana fruit from the Philippines (Sugimoto 1994). It has been intercepted at U.S. ports on more than
- 4,400 occasions on commodities from various countries (PIN 309a). *Planococcus minor* is an important
- 26 pest of coffee in India (Reddy et al. 1997). It is a pest of durian (*Durio zibethinus*) in Thailand, causing
- 27 loss of yield and reduction in market value (Anonymous 2003). Infestations in other fruits may result in a
- 28 downgrading of quality or unmarketable fruit (Ooi et al. 2002). The mealybug is a vector of banana
- 29 streak virus in Cuba (González et al. 2002). Insecticidal applications provide good control of the
- 30 mealybug (e.g., Shukla and Tandon 1984), but increase crop production costs. Miller et al. (2002)
- considered the species to be a major threat to U.S. agriculture. As it is a quarantine pest for Korea (PRF
- 32 2007), introduction of *P. minor* into Hawai'i could result in the loss of that market for important crops,
- 33 such as mango, avocado, banana, and cucurbits. Because it is known to feed on closely related hosts, the
- 34 mealybug is a potential threat to listed native plants in Hawai'i, such as *Amaranthus brownii*, *Hibiscus*
- 35 *arnottianus* ssp. immaculatus, *H. brackenridgei*, *H. clayi*, and *H. waimeae* ssp. hannerae, *Solanum*
- 36 incompletum and S. sandwicense, Bidens micrantha ssp. kalealaha and B. wiebkei, Abutilon
- 37 eremitopetalum, A. menziesii, and A. sandwicense, Eugenia koolauensis, Euphorbia haeleeleana,
- 38 Gardenia brighamii and G. mannii, and Cyperus trachysanthos (puukaa). Because it represents a
- 39 potentially serious threat to economically or aesthetically valuable crops (e.g., avocado, banana, citrus,
- 40 coffee, mango, guava, hala, wiliwili, coconut, corn, brassicas, cucurbits), its introduction likely would

- 1 spur the initiation of control programs. It has been the target of a biological control program in India
- 2 (Reddy et al, 1997); other species of *Planococcus* have been targeted for biological control in the United
- 3 States and elsewhere (Bartlett 1978).

4 A21.1.28 Pseudaonidia trilobitiformis (Green) (Hemiptera: Diaspididae)

5 This scale occurs primarily in subtropical and tropical regions of Australasia, the Orient, Africa, Central 6 and South America, the Caribbean, and Florida in the United States, but also has been reported from 7 more temperate areas, such as the Republic of Georgia and Japan (Ben-Dov et al. 2006). It is extremely 8 polyphagous, having been recorded on plants in at least 47 families (Ben-Dov et al. 2006). Hosts include 9 Agave mexicana (Agavaceae), Mangifera indica (Anacardiaceae), Carica papaya (Caricaceae), Diospyros 10 kaki (Ebenaceae), Quercus sp. (Fagaceae), Persea americana (Lauraceae), Hibiscus sp. (Malvaceae), 11 Artocarpus spp. (Moraceae), Punica granatum (Punicaceae), Coffea spp. (Rubiaceae), Litchi sinensis 12 (Sapindaceae), Psidium guajava and Eugenia spp. (Myrtaceae), Cocos nucifera (Arecaceae), Ziziphus 13 spina-christi (Rhamnaceae), Citrus spp. (Rutaceae), Santalum austro-caledonicum (Santalaceae),

- 14 *Capsicum* spp. (Solanaceae), *Prunus domestica* (Rosaceae), and *Vitis vinifera* (Vitaceae).
- 15 No information is available on the biology of the scale. A related species, *P. duplex* (Cockerell), exhibits
- three generations per year in Louisiana; fecundity of *P. paeoniae* (Cockerell), also known from the
- southern United States, ranges from 30 to 50 eggs per female (Kosztarab 1996). If the biology of *P*.
- 18 *trilobitiformis* is similar, its reproductive potential could be high. Long-distance dispersal of *P*.
- 19 *trilobitiformis* likely is accomplished by transport on infested plant materials, as evidenced by numerous
- 20 interceptions of the species at U.S. ports (PIN 309a). *Pseudaonidia trilobitiformis* is regarded as a minor
- 21 pest of avocado, cacao, citrus, coconut, coffee, mango, and passion fruit (Hill 1983). The scale is a pest of
- 22 cashew in Brazil, requiring treatment with insecticides for its control (Silva et al. 1977), which increases
- 23 costs of production and may impact non-target species. It is a quarantine pest for Korea and New
- Zealand (PRF 2007), suggesting that its introduction into Hawai'i could result in a loss of domestic or
- 25 foreign markets for commodities, such as mango, papaya, avocado, and lychee. *Pseudaonidia*
- 26 *trilobitiformi* has the potential to attack plants listed as endangered or threatened in Hawai'i, such as
- 27 Hibiscus arnottianus ssp. immaculatus, H. brackenridgei, H. clayi, and H. waimeae ssp. hannerae, and
- 28 *Eugenia koolauensis*. Since it poses a potential threat to citrus and other economically important crops,
- its introduction into Hawai'i could stimulate the initiation of biological control programs, similar to those
- 30 that have occurred in response to the introduction of other diaspidid scales (e.g., Rosen and DeBach
- 31 1978).

32 A21.1.29 Tetranychus lambi Pritchard & Baker (Acari: Tetranychidae)

- 33 With the exception of two disjunct populations reported from Asia (Iran and Taiwan), the geographic
- range of *T. lambi* is restricted to islands of the South Pacific, Australia, and New Zealand (Bolland et al.
- 1998). This polyphagous species has been recorded on plants in several families. Hosts include Abutilon
- tubulosum (Malvaceae), Acaena sp. and Prunus persica (Rosaceae), Euphorbia sp. and Manihot esculenta
- 37 (Euphorbiaceae), Arenga engleri (Arecaceae), Aspidistra sp. (Liliaceae), Calathea crocata (Marantaceae),
- 38 Carica papaya (Caricaceae), Galactia tenuiflora (Fabaceae), Colocasia esculenta (Araceae), Cucurbita
- 39 spp. (Cucurbitaceae), Goodenia ovata (Goodeniaceae), Homalocladium platycladum (Polygonaceae),

- 1 Lobelia heterophylla (Campanulaceae), Morus alba (Moraceae), Musa spp. (Musaceae), Solanum
- 2 melongena (Solanaceae), Oxalis spp. (Oxalidaceae), Panicum maximum (Poaceae), Poncirus trifoliata
- 3 (Rutaceae), *Quercus alba* (Fagaceae), and *Stephania japonica* (Menispermaceae) (Bolland et al. 1998).
- 4 Bonato and Gutierrez (1999) reported mean fecundity in a population reared on green bean, *Phaseolus*
- 5 *vulgaris,* to be approximately 134 eggs per female. The calculated net replacement rate (the number of
- 6 times a population increases in a generation) was 69.5, indicating considerable biotic potential. In
- 7 Australia, there are said to be many overlapping generations annually (Pinese and Elder 2004). As in all
- 8 spider mites (Tetranychidae), long-distance dispersal occurs by wind-borne individuals and in the
- 9 movement of infested plant materials (Jeppson et al. 1975). Little information is available on the
- 10 economic importance of *T. lambi*. It is considered a major pest of agriculture in much of the southern
- and western Pacific (Waterhouse 1997). It is one of three spider mites that are significant pests of cotton
- 12 in Australia, causing bronzing and desiccation of leaves (OGTR 2002). In banana, attack is concentrated
- 13 on leaves, although, in severe outbreaks, mites may move to the fruit (Gold et al. 2002). Feeding
- 14 produces areas of discoloration on the fruit surface that may later dry out and crack. As indicated by its
- reported host range, *T. lambi* is a potential threat to economically or culturally important plants in
- 16 Hawai'i, such as papaya, taro, cucurbits, banana, and eggplant. The mite also is a potential threat to
- 17 endemic Hawai'ian plants, such as *Abutilon eremitopetalum*, *A. menziesii*, and *A. sandwicense*, *Acaena*
- 18 *exigua* (liliwai), *Euphorbia haeleeleana*, *Lobelia gaudichaudii* ssp. koolauensis, *L. monostachya*, *L.*
- 19 *niihauensis*, and *L. oahuensis*, *Panicum fauriei* var. carteri and *P. niihauense* (lauehu), and *Solanum*
- 20 *incompletum* and *S. sandwicense*, all listed as endangered (50 CFR § 17.12). Its introduction into Hawai'i
- 21 could result in the initiation of biological control programs. Natural enemies of the pest are known (e.g.,
- 22 Chazeau 1983), and could prove effective at regulating its numbers.

23 A21.1.30 Unaspis yanonensis (Kuwana) (Homoptera: Diaspididae)

- 24 This armored scale is widespread in East and Southeast Asia, from Pakistan to Japan and south to
- Indonesia (Ben-Dov et al. 2006). Adventive populations also occur in Armenia, Australia, Fiji, France, and
- 26 Italy. Hosts are predominantly Rutaceae, in particular, species of Citrus (e.g., C. aurantium, C. deliciosa,
- 27 *C. maxima, C. medica, C. natsudaidai, C. nobilis*), *Fortunella japonica*, and *Poncirus trifoliata*, but also
- 28 include *Damnacanthus* sp. (Rubiaceae) (Ben-Dov et al, 2006).
- 29 Fecundity averages 177 to 196 eggs per female; there are as many as three generations per year 30 (Blackburn and Miller 1984). Although U. yanonensis is said to have a low inherent dispersal potential 31 (CABI/EPPO 1997j), it has spread over long distances in the international movement of plant materials 32 (e.g., to southern France; Burger and Ulenberg 1990). The scale also has been intercepted at U.S. ports 33 on more than 2,800 occasions since 1984, mainly on citrus fruit (PIN 309a). Unaspis yanonensis is said to 34 do more damage to citrus crops in Japan than any other pest (Kukhtina 1970). Twigs, leaves, and fruits 35 may be heavily attacked, and severe infestations often result in the death of trees (Rosen and DeBach 1978). An inordinate amount of damage seems to be caused relative to the numbers of scales feeding 36 37 (Clausen, 1933). Feeding causes circular, yellowish blotches on leaves, eventually resulting in almost
- total necrosis, and severe distortion of fruit (Blackburn and Miller 1984). Affected fruits lose their
- 39 commercial value (CABI/EPPO 1997j). Unaspis yanonensis is said to replace the closely related U. citri as

- 1 an important citrus pest in China, Taiwan, and Japan (Smith and Peña 2002). It thus is a potential threat
- 2 to *Citrus* spp. in Hawai'i, which not only are commercially important (NASS 2006a), but are valued as
- 3 ornamental and fruit trees in residential plantings (Neal 1965). The scale is a quarantine pest for Turkey,
- 4 Syria, Tunisia, Peru, Belarus, and East and southern Africa (EPPO 2005a; PRF 2007), suggesting that its
- 5 introduction could result in the loss of domestic or foreign markets for Hawai'ian-grown citrus. As U.
- 6 *yanonensis* represents a significant threat to citrus production, its introduction likely would result in the
- 7 initiation of chemical or biological control programs, similar to those that have occurred elsewhere. For
- 8 example, routine insecticidal applications have been required to control the pest in Japan and France
- 9 (Blackburn and Miller 1984). The scale is under apparently successful biological control in Japan (Rosen
- 10 1990).

11 A21.2 PLANT PATHOGENS

- 12 As indicated by the recent detection of the fungus, *Puccinia psidii* Winter (Urediniomycetes: Uredinales),
- 13 which produces a rust disease in the native myrtaceous plants, *Metrosideros polymorpha* (ohia lehua)
- and the federally listed (50 CFR § 17.12) *Eugenia koolauensis* (Uchida et al. 2006), Hawai'i is vulnerable
- 15 to the introduction of potentially devastating invasive plant pathogens. The fungus causing ohia rust has
- 16 been established in Florida for many years (Burnett and Schubert 1985), and possibly entered Hawai'i on
- 17 plant material imported from that state. A sampling of pathogens that represent potential threats to
- 18 Hawai'i's plant resources is discussed below.

19 A21.2.1"*Candidatus Liberobacter asiaticum*" Jagoueix et al. (Alphaproteobacteria:

20 Rhizobiales)

21 This bacterium exhibits a primarily Asian distribution, ranging from Saudi Arabia and Yemen in the west 22 to Taiwan and Japan (Ryukyu Islands) in the east (EPPO 2005d). It also occurs in Mauritius and Réunion 23 in Africa. Recently, it has been introduced into Florida (EPPO 2005b) and New Guinea (Davis et al. 2005). 24 Hosts are restricted to Rutaceae, and include *Citrus* spp. and *Fortunella* spp. (CABI/EPPO 1997d). Natural 25 infection of plants in other rutaceous genera (e.g., Severinia, Feronia) is said to be possible (Timmer et 26 al. 2000). Liberobacter asiaticum is spread from host to host by grafting or by an insect vector, the 27 psyllid, Diaphorina citri Kuwayama (Timmer et al. 2000; CABI 2006), which now occurs in Hawai'i (HDOA 28 2006). However, both graft- and insect-transmission apparently are not highly efficient. Graft-29 transmission rates are variable because of the irregular distribution of the bacterium within hosts; most 30 vector-aided spread occurs when psyllid population densities are high and succulent growth is present 31 on both donor and receptor plants (Timmer et al. 2000). Moreover, some hosts may be more resistant 32 to the bacterium than others. For example, Schwartz et al. (1973) found that, even in areas of high 33 disease incidence, pummelo, lemon, and lime (C. aurantiifolia) crops maintained acceptable fruit yields 34 despite infection. Pummelo and lime are said to show some of the weakest symptoms among *Citrus* spp. 35 (CABI/EPPO 1997d). Rapid, long-distance dispersal would be facilitated most likely by the movement of 36 infected plant propagative material (CABI/EPPO 1997d). Its introduction into Florida and New Guinea 37 (where infected planting material was found; Davis et al. 2005) suggests that it is spread widely by

38 human agency.

- 1 This bacterium causes the disease known as greening or Huanglongbing (Timmer et al. 2000), which is
- 2 one of the most devastating diseases of citrus (Garnsey 1999). According to Garnsey, no other disease so
- 3 completely limits citrus production or is so difficult to control. Yield losses of 30 to 100% have been
- 4 reported, and the impact of the disease may be so severe that large areas of citrus cultivation must be
- 5 abandoned (CABI/EPPO 1997d). Chronically infected trees show extensive defoliation and twig dieback;
- 6 fruits tend to be undersized, misshapen, and poorly colored, often with a bitter taste (Timmer et al.
- 7 2000), and thus are likely to be of below-market quality. In South Africa, citrus trees routinely are
- 8 treated with antibiotics (CABI/EPPO 1997d), which increases production costs. As the pathogen is a
- 9 quarantine pest for countries, such as Argentina, Brazil, Chile, Jamaica, Korea, Paraguay, Uruguay, and
- 10 the European Union (EPPO 2005a; PRF 2007), its introduction could result in a loss of foreign, as well as
- domestic, markets for Hawai'ian-grown citrus. Citrus also is valued in Hawai'i as an ornamental and fruit
- 12 tree in residential plantings (Neal 1965). Spread of the bacterium from Florida or Asia to Hawai'i could
- 13 have an indirect environmental impact, spurring the initiation of chemical or biological control programs
- 14 targeting its vector, *D. citri*, similar to what has occurred elsewhere (CABI 2006). The survival of Hawai'i's
- 15 endemic *Trioza psyllids* (Zimmerman 1948) could thereby be jeopardized.

A21.2.2 Xanthomonas axonopodis pv. citri (Hasse) Vauterin et al. (Gammaproteobacteria: Xanthomonadales)

- 18 This bacterium is widespread in tropical and subtropical Asia, ranging from Saudi Arabia in the west to
- 19 Taiwan and Japan in the east, and south to Indonesia (EPPO 2005e). It also occurs in New Guinea and
- 20 Australia, parts of Oceania, Africa, and South America, and in Florida, where it is under official control (7
- 21 CFR § 301.75-1). Natural hosts are species of Rutaceae, and include *Citrus* spp., *Poncirus* trifoliata,
- 22 *Fortunella* spp., *Severinia buxifolia*, and *Swinglea glutinosa* (Bradbury 1986; CABI/EPPO 1997k).
- 23 Of the several forms of the bacterium, the Asian strain (A strain) is the most virulent and polyphagous
- 24 (CABI/EPPO 1997k). Evidence suggests a high reproductive rate for the species. For example, following
- initial infection and multiplication, bacteria may emerge from leaf stomatal openings in as few as 5 days
- to provide inoculum for further disease development (Graham et al. 2004). In experimental citrus plots,
- 27 Gottwald et al. (1988) found infection to increase as much as 0.9% per day, suggesting a rather high
- 28 biotic potential. Natural spread of the pathogen is achieved locally through the transport of propagules
- in rain splash and on the wind; longer-distance dispersal may be effected by severe storms, such as
- 30 tornadoes and hurricanes (Gottwald et al., 1997). The calculated maximal distance of natural spread
- ranged from 12 m (39 feet) to 3.5 km (2 miles) over a 4-month period (Gottwald et al. 2002b).
- 32 Dissemination also may occur via the movement of infected propagative material and planting stock,
- 33 such as budwood and rootstock seedlings (CABI/EPPO 1997k), and probably has been the predominant
- 34 means of spread to other continents from the species' presumed center of origin in tropical Asia (Das
- 2003). The pathogen has been intercepted at U.S. ports on more than 60 occasions since 1988 (PIN
- 36 309a).
- 37 Citrus canker, the disease caused by this pathogen, is considered one of the most damaging to
- commercial citrus crops, affecting both the appearance and flavor of fruits (Anonymous 1982b).
- 39 Infection causes necrotic lesions on leaves, stems, and fruit; trees may suffer defoliation, badly

- 1 blemished fruit, secondary fruit rots, premature fruit drop, twig dieback, and general decline
- 2 (CABI/EPPO 1997k; Schubert and Sun 2003). For example, 83 to 97% of diseased fruit in grapefruit crops
- 3 has been reported; canker lesions may make fresh fruit unmarketable (Das 2003). In less severe cases,
- 4 lesions on fruit may reduce its market value (Timmer et al. 2000; Wang et al. 2004). Control measures
- 5 commonly include the application of copper-based bactericides (e.g., Graham et al., 2004), which may
- 6 significantly increase production costs. For example, Gottwald et al. (2002a) predicted that, should the
- 7 disease become endemic in Florida, the high costs of chemical and other controls might make
- 8 impossible the profitable cultivation of some of the more susceptible citrus species, such as grapefruit.
- 9 These authors also estimated that establishment of the pathogen would result in severe curtailment of
- 10 interstate and international trade in fresh fruit, which currently represents approximately 20% of the
- 11 state's \$9-billion commercial citrus industry. As the bacterium is a quarantine pest for numerous
- 12 countries, including Argentina, Ukraine, New Zealand, Peru, Chile, Turkey, Uruguay, Thailand, and the
- 13 European Union (EPPO 2005a; PRF 2007), Hawai'i's citrus exports could be similarly affected. Given the
- 14 importance of *Citrus* spp. as fruit and ornamental trees, the spread of *X. axonopodis* pv. *citri* to Hawai'i
- 15 could result in initiation or expansion of chemical control programs employing the copper-based
- 16 compounds typically used against crop-infecting bacteria (Timmer et al. 2000). Long-term use of these
- 17 bactericides may result in accumulation of high levels of copper in soils, with potential phytotoxic and
- 18 other environmental consequences (Graham et al. 2004). Although research is still in a preliminary
- 19 stage, the efficacy of biological control of citrus canker, involving the release of strains of bacterial
- 20 species antagonistic to X. axonopodis pv. citri, also has been considered (Das 2003).

21 A21.2.3 Guignardia citricarpa Kiely (Ascomycetes: Dothideales)

22 This fungus is thought to have originated in Southeast Asia, subsequently spreading to other tropical and 23 subtropical regions, including Australia, Africa, and South America (CABI/EPPO 1997f). In East Asia, the 24 fungus ranges from Zhejiang Province in China to Taiwan (EPPO 2005c). Potential global distribution 25 apparently is limited by cold and dry conditions (Paul et al. 2005). Hosts are principally or exclusively 26 species of Citrus (Rutaceae), including C. maxima, C. sinensis, C. paradisi, C. limon, C. aurantiifolia, and C. 27 reticulata; records of the fungus on non-citrus plants are considered doubtful, and may involve other 28 Guignardia species (CABI/EPPO 1997f; Farr et al. 2006). Guignardia citricarpa may be established in an 29 area for many years before symptoms of disease appear, and a further 5 to 30 years may pass until the disease reaches epidemic proportions (Anonymous 1982a). Local spread within orchards occurs 30 31 primarily through the dissemination of ascospores in water and on the wind, whereas long-distance 32 dispersal is achieved by the movement of infected plant materials or nursery stock (CABI/EPPO 1997f). 33 The broad distribution of the fungus, showing establishment on four continents (EPPO 2005c), suggests 34 that it is readily dispersed via the international transport of citrus propagative material. It has been 35 intercepted on more than 6,300 occasions at U.S. ports on various citrus organs, including living plants, 36 from numerous countries (PIN 309a). Disease is caused by the anamorphic form of the fungus, 37 Phyllosticta citricarpa (McAlpine) van der Aa, which invades the fruit rind without harming the pulp 38 (Timmer et al. 2000). Characteristic symptoms involve the appearance of black spots on the fruit surface, which range from 1 to 25 mm in diameter and may number more than 1,000; spots may 39 40 coalesce to affect most of the surface (Anonymous 1982a; Seymour and Burnett 1982). Severe infection

41 often causes premature fruit drop (Timmer et al. 2000). Losses exceeding 80% have been reported

- 1 (Seymour and Burnett 1982; CABI/EPPO 1997f). Affected fruits that mature to harvest-stage are
- 2 unmarketable as fresh fruit, and suitable only for lower value end uses, such as processing (Anonymous
- 3 1982a; Timmer et al. 2000). Ironically, although infection renders fruits unmarketable for cosmetic
- 4 reasons, it may improve their eating quality by making them sweeter (Anonymous 1988). The pathogen
- 5 is a quarantine pest for several countries, including Turkey, Peru, Uruguay, Chile, New Zealand, and the
- 6 European Union (PRF 2007), suggesting that its introduction could result in a loss of foreign, as well as
- 7 domestic, markets for Hawai'ian-grown citrus fruit.

8 A21.2.4 Helicobasidium mompa Tanaka (Urediniomycetes)

- 9 This fungus occurs in Asia (China, India, Indonesia, Japan, Korea, Malaysia, Taiwan) and Africa (Malawi,
- 10 South Africa, Uganda) (CABI 2006; Farr et al, 2006). It is known to attack at least 104 plant species in 44
- 11 families (Uetake et al. 2001). Hosts include Asparagus officinalis (Liliaceae), Beta vulgaris
- 12 (Chenopodiaceae), *Brassica oleracea* (Brassicaceae), *Citrus* sp. (Rutaceae), *Daucus carota* (Apiaceae),
- 13 Diospyros kaki (Ebenaceae), Ficus spp. (Moraceae), Ipomoea batatas (Convolvulaceae), Glycine max
- 14 (Fabaceae), *Pyrus* sp. (Rosaceae), *Sesamum orientale* (Pedaliaceae), *Solanum tuberosum* (Solanaceae),
- 15 Gossypium sp. (Malvaceae), Camellia sinensis (Theaceae) (Farr et al. 2006); Vitis sp. (Vitaceae) (Clark and
- 16 Moyer, 1988); and *Medicago sativa* (Fabaceae) (Sakuma et al. 1984).
- 17 This pathogen is dispersed in irrigation water and in infested manure, and, more commonly, by the
- 18 movement of infested soil, such as that eroded by heavy rains or adhering to transplants from infested
- 19 nurseries (Clark and Moyer 1988). Although it is primarily soilborne, infecting plants in the field, it also
- 20 causes a rot that continues to develop on the roots in storage, and, thus, could be transported rapidly in
- 21 the international root crop trade. The fungus is said to be highly virulent, exhibiting an infection rate in
- apple of greater than 33% within 6 months in experimental field tests (Uetake et al. 2001). This fungus,
- 23 the causal agent of violet root rot, is known to cause serious losses in sweetpotato crops in Asia during
- 24 years that favor disease development (Clark and Moyer 1988). Decay of the fibrous roots progresses
- 25 from the tips, and may destroy the entire root system. Foliage of severely infected plants becomes
- 26 chlorotic; older leaves may fall prematurely. In Korea, infection rates in apple were somewhat greater
- than 5% (Lee et al. 1995). Mortality of apple stocks in Japan was reported to be about 8% under
- experimental conditions (Uetake et al, 2001). Soil fumigation is one means employed for control (e.g.,
- 29 Sakuma et al. 1984), which increases production costs. Establishment of the pathogen in Hawai'i could
- 30 cause a loss of foreign or domestic markets for root crops, such as sweetpotato. It is a quarantine pest
- for New Zealand (PRF 2007). *Helicobasidium mompa* also poses a potential threat to endemic Hawai'ian
- 32 plants listed as threatened or endangered, such as *Solanum incompletum* and *S. sandwicense*.

33 A21.2.5 Scutellonema bradys (Steiner & Le Hew) Andrássy (Tylenchida: Hoplolaimidae)

- 34 This nematode is native to West Africa, but has spread to other regions of the world (CABI 2006). It has a
- 35 scattered distribution in the New World between the southern United States (Arkansas, Florida,
- 36 Louisiana) and Brazil, and in parts of the Caribbean (including Puerto Rico) (CABI 2006; Handoo 2007). In
- Asia, it occurs in India, Pakistan, and Korea; and possibly Taiwan (Tsay 1997). Primary hosts are species
- of *Dioscorea* (Dioscoreaceae); other hosts include *Hibiscus* spp. (Malvaceae), *Cucurbita melo*
- 39 (Cucurbitaceae), Sesamum indicum (Pedaliaceae), Sorghum bicolor (Poaceae), Manihot esculenta

- 1 (Euphorbiaceae), Cocos nucifera (Arecaceae), Corchorus olitorius (Tiliaceae), Solanum lycopersicum
- 2 (Solanaceae), Synedrella nodiflora (Asteraceae), Pachyrhizus erosus (yam bean; Fabaceae) (CABI 2006);
- 3 *Citrus sinensis* (Rutaceae) (Mead 1987); and Convolvulaceae (Kermarrec et al. 1987). Jatala and Bridge
- 4 (1990) listed *Scutellonema* spp. among nematode pests of sweetpotato.

5 Scutellonema bradys exhibits high reproductive and dispersal potentials. In stored tubers of Dioscorea 6 spp. (yam), populations may increase as much as 14-fold in a 5 to 6-month period (Jatala and Bridge 7 1990). The nematode is a migratory endoparasite of roots and tubers, and may also be present in soils 8 around host plants (CABI 2006). In Florida, Scutellonema spp. are widespread in field and greenhouse 9 soils (O'Bannon and Duncan 1990). Imported nursery stock thus is a potential pathway for entry of S. 10 bradys into Hawai'i. Infested tubers also are known to be a major means of long-range dispersal of the 11 pest. It has moved among the islands of the Caribbean in recent decades (e.g., Degras and Kermarrec 1976; Kermarrec et al. 1987), and has been intercepted at U.S. ports (PIN 309²⁸) in vam tubers. 12 13 Scutellonema bradys causes a decay of yam known as "dry rot disease," resulting in blackening and 14 cracking of the skin of the tuber (Jatala and Bridge 1990). This condition causes a significant reduction in 15 the quality and marketable value of tubers. Preharvest damage to yams by S. bradys was as high as 40% 16 in Nigeria; losses in storage may run 80 to 100%. The nematode is a quarantine pest for French Polynesia 17 and Thailand (PRF 2007), and an A2 quarantine pest for the Caribbean Plant Protection Commission 18 (EPPO 2005a). Its introduction into Hawai'i, therefore, could result in a loss of foreign, as well as 19 domestic, markets for commodities, such as sweetpotato. As it represents a potential threat to plants, 20 such as citrus, sweetpotato, cucurbits, tomato, and coconut, its introduction also could result in the 21 increased use of nematicides, which are employed for the control of *Scutellonema* spp. elsewhere (e.g., 22 Ogbuji 1983). Because it is known to attack related hosts, S. bradys represents a potential threat to

- native plants in Hawai'i, such as *Hibiscus arnottianus* ssp. immaculatus, *H. brackenridgei*, *H. clayi*, and *H.*
- 24 *waimeae* ssp. hannerae, and *Solanum incompletum* and *S. sandwicense*, all listed as endangered in 50
- 25 CFR § 17.12.

²⁸ Records from the USDA-APHIS-PPQ Port Information Network (PIN 309). Last accessed February 2007.

1 A22 ACKNOWLEDGMENTS

- 2 This report was the result of a team effort, and could not have been completed without the kindly
- 3 assistance and cooperation of the following individuals:
- 4 **USDA-APHIS-PPQ**: D. Alontaga, D. Berringer, V. Harrington, A. Nakamura, N. Nakamura, J. Pasek, T.
- 5 Richardson, M. Simon, M. Tanner, C. Toguchi
- 6 USDA-APHIS-WS: B. Raphael
- 7 Guam Department of Agriculture: R. Campbell
- 8 HDOA Market News Section: R. Vierra
- 9 HDOA Plant Industry Division: P. Conant, R. Heu, L. Iseke, D. Nagatani, D. Oishi, M. Onaga, C. Okada, R.
- 10 Tong, L. Wong
- 11 USDHS-CBP: C. Higa, J. Kosciuk, H. Montoya, J. Sawyer, L. Witmer
- 12 USDOD: L. Bookless, A. Buckman, J. Burger, P. Egan, A. Hebshi, J. Johnson, S. Lee, M. Patton
- 13 USDOI Geological Survey: L. Loope
- 14 USDOT Federal Aviation Administration, Airport Division: M. Seguin
- 15 U.S. Navy: QM1 D. Alvarado, Cmdr. C. Carter, QM1 J. Sloane, Lt. A. Torres

1 A23 AUTHORS

2 This pathway analysis was conducted by:

3 Thomas W. Culliney

- 4 Entomologist, USDA-APHIS-PPQ, Center for Plant Health Science & Technology (CPHST), Plant
- 5 Epidemiology & Risk Analysis Laboratory (PERAL)

6 Heike E. Meissner

7 Entomologist, USDA-APHIS-PPQ, CPHST, PERAL

8 Andrea V. Lemay

9 Plant Pathologist, USDA-APHIS, Planning & Policy Development, Risk Analysis Systems

10 Alison D. Neeley

11 Entomologist, USDA-APHIS-PPQ, CPHST, PERAL

12 Lynn J. Garrett

13 Agricultural Economist, USDA-APHIS-PPQ, CPHST, Director's Office

14 Brian M. Spears

15 Entomologist, USDA-APHIS-PPQ, CPHST, PERAL

16 Nicanor J. Liquido

17 Entomologist, USDA-APHIS-PPQ, CPHST, PERAL

18

1 A24 LITERATURE CITED

- Adamski, D. and J.W. Brown. 2001. Systematic revision of the *Ecdytolopha* group of genera (Lepidoptera:
 Tortricidae: Grapholitini) in the New World. Entomologica Scandinavica Supplement (58): 1-86.
- Agnello, A.M., S.M. Spangler, S.M. Reissig, D.S. Lawson, and R.W. Weires. 1992. Seasonal development
 and management strategies for Comstock mealybug (Homoptera: Pseudococcidae) in New York pear
 orchards. Journal of Economic Entomology 85(1): 212-225.
- Alcala C., P. 1978. Tachinid parasites of *Copitarsia turbata* Herr.-Schäff. in the Mantaro Valley. Revista
 Peruana de Entomologia 21(1): 126.
- 9 Allwood, A.J., A. Chinajariyawong, R.A.I. Drew, E.L. Hamacek, D.L. Hancock, C. Hengsawad, J.C. Jipanin,
- 10 M. Jirasurat, C. Kong Krong, S. Kritsaneepaiboon, C.T.S. Leong, and S. Vijaysegaran. 1999. Host plant
- records for fruit flies (Diptera: Tephritidae) in South East Asia. Raffles Bulletin of Zoology Supplement
 (7): 1-92.
- Alonso-Zarazaga, M.A. 2004. "*Xylechinus pilosus* (Ratzeburg 1837)." Fauna Europaea, vers. 1.3. Retrieved
 June 2007, from http://www.faunaeur.org/full_results.php?id=249995.
- Aluja, M., J. Guillén, G. de la Rosa, M. Cabrera, H. Celedonio, P. Liedo, and J. Hendrichs. 1987. Natural
 host plant survey of the economically important fruit flies (Diptera: Tephritidae) of Chiapas, Mexico.
 Florida Entomologist 70(3): 329-338.
- 18 Aluja Schuneman, M. 1993. Manejo Integrado de la Mosca de la Fruta. México, D.F.: Editorial Trillas.
- Alvindia, D.G., T. Kobayashi, Y. Yaguchi, and K.T. Natsuaki. 2002. Pathogenicity of fungi isolated from
 "non-chemical bananas." Japanese Journal of Tropical Agriculture 46(4): 215-223.
- 21 American Association of Port Authorities. 2006. "Port Industry Statistics: North American Port Container
- 22 Traffic 2006." Retrieved 1 June, 2007, from http://www.aapa-
- 23 ports.org/Industry/content.cfm?ItemNumber=900&navItemNumber=551.
- Anderson, D.L. and J.W.H. Trueman. 2000. *Varroa jacobsoni* (Acari: Varroidae) is more than one species.
 Experimental and Applied Acarology 24(3): 165-189.
- Andrew, C.O., J.C. Cato, and F.J. Prochaska. 1977. Potential economic impact of a fruit fly infestation on
 the U.S. citrus industry. Proceedings of the Florida State Horticultural Society 90: 29-32.
- Angulo, A.O. and T.S. Olivares. 2003. Taxonomic update of the species of *Copitarsia* Hampson 1906,
 (Lepidoptera: Noctuidae: Cuculliinae). Gayana 67(1): 33-38.
- Annecke, D.P. and V.C. Moran. 1982. Insects and Mites of Cultivated Plants in South Africa. Durban:
 Butterworths & Co.

- 1 Anonymous. 1957. Insects not known to occur in the United States: yellow peach moth (*Dichocrocis*
- *punctiferalis* Guen.). USDA-ARS Plant Pest Control Division Cooperative Economic Insect Report 7(34):
 697-698.
- Anonymous. 1958. Insects not known to occur in the United States: peach fruit moth (*Carposina niponensis* Walsingham). USDA-ARS Plant Pest Control Division Cooperative Economic Insect Report
 8(34): 751-752.
- Anonymous. 1963. Insects not known to occur in the United States: Natal fruit fly (*Ceratitis rosa* Karsch).
 USDA-ARS Plant Pest Control Division Cooperative Economic Insect Report 13(1): 14-16.
- Anonymous. 1982a. Citrus black spot. Pests Not Known to Occur in the United States or of Limited
 Distribution No. 28. USDA-APHIS, PPQ.
- Anonymous. 1982b. Citrus canker. Pests Not Known to Occur in the United States or of Limited
 Distribution No. 27. USDA-APHIS, PPQ.
- Anonymous. 1988. Sweeter fruit with black spot. Citrus and Subtropical Fruit Research Institute
 Information Bulletin (192): 11-12.
- 15 Anonymous. 2003. "Mealybugs." IPM DANIDA. Ministry of Agriculture and Cooperatives,
- 16 Thailand/Danish International Development Assistance. Retrieved February 2007, from
- 17 http://www.ipmthailand.org/en/Pests/Mealybugs.htm.
- 18 Anonymous. 2006. Honolulu Harbor is the largest and most important of the State's commercial
- 19 harbors. Voice of Business No. 10.2006. Honolulu: Chamber of Commerce of Hawai'i.
- Anonymous. 2007. "Formosan Subterranean Termites." New Orleans, LA: Tulane University. Retrieved
 May 2007, from http://www.tulane.edu/~mrbc/2001/MRB%20Project/termite.htm.
- 22 Anonymous airline pilots ("Answerer 8" and "Answerer 11"). 2007. "Yahoo! Answers How long does the
- temperature of the hold get when unheated in aircraft?" Retrieved 2007 from,
- 24 http://in.answers.yahoo.com/question/index?qid=20070615054343AAg3srk.
- AQAS. 2007. "Agricultural Quarantine Activity System: PPQ280 Plant and Plant Product Imports
 Database." USDA-APHIS. Retrieved 15 April, 2007.
- Area Port of Honolulu. 2005. Standard operating procedures: AQIM monitoring activities for air cargo
 (Agriculture) FY 2005.
- Area Port of Honolulu. 2006. Standard operating procedures: AQIM monitoring activities for air cargo
 (Agriculture) FY 2006.
- 31 Avidov, Z. and I. Harpaz. 1969. Plant Pests of Israel. Jerusalem: Israel Universities Press.

- Azab, A.K., M.F.S. Tawfik, and A.I. Ezz. 1968. Studies on *Icerya aegyptiaca* (Douglas) (Homoptera:
 Margarodidae). Bulletin de la Societe Entomologique d'Egypte 52: 155-178.
- Bailey, L. and B.V. Ball. 1991. Honey Bee Pathology, 2nd ed. London: Academic Press.
- Baker, H.G. 1986. Patterns of plant invasion in North America, pp. 44-57. *In* H.A. Mooney and J.A. Drake
 (eds.). Ecology of Biological Invasions of North America and Hawai'i. New York: Springer-Verlag.
- 6 Banko, P.C., P.T. Oboyski, J.W. Slotterback, S.J. Dougill, D.M. Goltz, L. Johnson, M.E. Laut, and T.C.
- 7 Murray. 2002. Availability of food resources, distribution of invasive species, and conservation of a
- 8 Hawai'ian bird along a gradient of elevation. Journal of Biogeography 29(5/6): 789-808.
- 9 Barrion, A.T. and L.A. Corpuz-Raros. 1975. Studies on citrus mites (Acarina): biology of *Eotetranychus*
- 10 *cendanai* Rimando (Tetranychidae) and population trends in *Brevipalpus obovatus* Donnadieu 11 (Terringlaidae) Philipping Estempla sitt 2(1): 20, 45
- 11 (Tenuipalpidae). Philippine Entomologist 3(1): 30-45.
- 12 Bartell, S.M. and S.K. Nair. 2003. Establishment risks for invasive species. Risk Analysis 24(4): 833-845.
- Bartlett, B.R. 1978. Pseudococcidae, pp. 137-170. *In* C.P. Clausen (ed.). Introduced parasites and
 predators of arthropod pests and weeds: a world review. USDA Agriculture Handbook No. 480.
- Basio, R.G., P.J. Johnson, D.R. Pua, H.T. Bergonia, C.C. Diloy, and E.L. Villegas. 1994. Mango pulp weevil
 (*Sternochetus frigidus* (Fabr.)) (Curculionidae, Coleoptera) found in Palawan. Philippine Entomologist
 9(3): 350-351.
- Basio, R.G., M.J. Prudencio, and I.E. Chanco. 1970. Notes on the aerial transportation of mosquitoes and
 other insects at the Manila International Airport. Philippine Entomologist 1(5): 407-408.
- Batra, H.N. 1968. Biology and bionomics of *Dacus (Zeugodacus) hageni* de Meijere (–D. caudatus Fabr.).
 Indian Journal of Agricultural Science 38(6): 1015-1020.
- Beard, K.H. and W.C. Pitt. 2005. Potential consequences of the coqui frog invasion in Hawai'i. Diversity
 and Distributions 11(5): 427-433.
- Beardsley, J.W. 1962. On accidental immigration and establishment of terrestrial arthropods in Hawai'i
 during recent years. Proceedings of the Hawai'ian Entomological Society 18(1): 99-109.
- Beardsley, J.W. 1991. Introduction of arthropod pests into the Hawai'ian Islands. Micronesica
 Supplement 3: 1-4.
- Beardsley, J.W., Jr. 1955. Fluted scales and their biological control in United States administered
 Micronesia. Proceedings of the Hawai'ian Entomological Society 15(3): 391-399.
- Beardsley, J.W., Jr. 1979. New immigrant insects in Hawai'i: 1962 through 1976. Proceedings of the
 Hawai'ian Entomological Society 23(1): 35-44.

- Beltrami, G., M. Piazzi, and A. Vacchi. 2004. How to combat defoliating noctuids in beet. Informatore
 Agrario 60(18): 103-106.
- Ben-Dov, Y., D.R. Miller, and G.A.P. Gibson. 2006. ScaleNet; http://198.77.169.79/scalenet/scalenet.htm.
- Ben-Yehuda, S., M. Shofet, M. Zilberstein, A. Schahaff, and Z. Mendel. 1999. The European grape berry
 moth *Lobesia botrana* as a pest of deciduous fruit plantations in Israel. Alon Hanotea 53(1): 29-37.
- Bento, J.M.S., J.R.P. Parra, E.F. Vilela, J.M. Walder, and W.S. Leal. 2001. Sexual behavior and diel activity
 of citrus fruit borer *Ecdytolopha aurantiana*. Journal of Chemical Ecology 27(10): 2053-2065.
- 8 Benton, N. 2006. "Fountain Grass: *Pennisetum setaceum*." Plant Conservation Alliance's Alien Plant
 9 Working Group. Retrieved May 2007, from http://www.nps.gov/plants/alien/fact/pese1.htm.
- Bilapate, G.G. 1977. Studies on the life fecundity tables of *Dichocrocis punctiferalis* Guen. on castor.
 Journal of Maharashtra Agricultural Universities 2(3): 246-248.
- Blackburn, V.L. and D.R. Miller. 1984. Arrowhead scale: *Unaspis yanonensis* (Kuwana). Pests Not Known
 to Occur in the United States or of Limited Distribution No. 45. USDA-APHIS-PPQ.
- Blanco, H., A. Watt, and D. Cosens. 1993. Life cycle and oviposition behavior of the macadamia nut borer
 Ecdytolopha torticornis (Lepidoptera: Tortricidae). Manejo Integrado de Plagas (29): 36.
- Bolland, H.R., J. Guitierrez, and C.H.W. Flechtmann. 1998. World Catalogue of the Spider Mite Family
 (Acari: Tetranychidae). Leiden, Netherlands: E.J. Brill.
- Bonato, O. and J. Gutierrez. 1999. Effect of mating status on the fecundity and longevity of four spider
 mite species (Acari: Tetranychidae). Experimental and Applied Acarology 23(8): 623-632.
- 20 Bookless, L. 2007. Telephone communication regarding Marine Corps Base Hawai'i.
- Borror, D.J., C.A. Triplehorn, and N.F. Johnson. 1989. An Introduction to the Study of Insects, 6th ed. Fort
 Worth, TX: Saunders College Publ.
- 23 Bradbury, J.F. 1986. Guide to Plant Pathogenic Bacteria. Slough, U.K.: CAB International.
- Brandsaeter, L.O., J. Netland, and R. Meadow. 1998. Yields, weeds, pests and soil nitrogen in a white
 cabbage-living mulch system. Biological Agriculture and Horticulture 16(3): 291-309.
- 26 Bright, C. 1998. Invasive species: pathogens of globalization. Foreign Policy (116): 50-60, 62-64.
- Brodie, B.B. 1993. Probability of *Globodera rostochiensis* spread on equipment and potato tubers.
 Journal of Nematology 25(2): 291-296.
- 29 Brooks, F. 2006. List of plant diseases in American Samoa 2006. Land Grant Technical Report No. 44.

- Brooks, M.L., C.M. D'Antonio, D.M. Richardson, J.B. Grace, J.E. Keeley, J.M. DiTomaso, R.J. Hobbs, M.
 Pellant, and D. Pyke. 2004. Effects of invasive alien plants on fire regimes. BioScience 54(7): 677-688.
- Brown, M.J. 1997. *Durio*—A Bibliographic Review. New Delhi: International Plant Genetic Resources
 Institute.
- 5 Bues, R., H.S. Poitout, and J.F. Toubon. 1988. Utilization in the framework of reasoned control, sex
- pheromones of four species of Noctuidae (*Mamestra brassicae* L., *Scotia segetum* Schiff., *Scotia ipsilon* Hfn., *Heliothis armigera* Hbn.). Collogues de l'INRA (46): 139-156.
- 8 Bureau of Transportation Statistics. 2006. "Air carrier statistics: T-100 International Segment Data."
 9 Washington, D.C.: U.S. Department of Transportation.
- Bureau of Transportation Statistics. 2007. "Air carrier statistics: T-100 Domestic Market Data. Available
 at: BTS-TransStat, http://www.transtats.bts.gov." Retrieved 20 June, 2007.
- 12 Burger, H.C. and S.A. Ulenberg. 1990. Quarantine problems and procedures, pp. 313-327. In D. Rosen
- (ed.). Armored Scale Insects: Their Biology, Natural Enemies and Control (World Crop Pests, Vol. 4B).
 Amsterdam: Elsevier.
- Burger, J. 2007. Telephone communication regarding the Pacific Missile Range Facility on the Island of
 Kauai.
- Burnett, H.C. and T.S. Schubert. 1985. *Puccinia psidii* on allspice and related plants. Florida Department
 of Agriculture & Consumer Services, Division of Plant Industry Plant Pathology Circular No. 271.
- CAB. 1968. Aonidiella aurantii (Mask.). Distribution Maps of Pests, Series A (Agricultural) No. 2 (revised).
 London: Commonwealth Agricultural Bureaux.
- CAB. 1972. *Tiracola plagiata* (Wlk.). Distribution Maps of Pests, Series A (Agricultural) No. 303. London:
 Commonwealth Agricultural Bureaux.
- CAB. 1978. *Peronospora destructor* (Berk.) Casp. Distribution Maps of Plant Diseases No. 76, Edition 4.
 London: Commonwealth Agricultural Bureaux.
- CAB. 1979. *Erwinia amylovora* (Burrill) Winslow et al. Distribution Maps of Plant Diseases No. 2, Edition
 6. London: Commonwealth Agricultural Bureaux.
- CAB. 1984. *Urocystis cepulae* Frost. Distribution Maps of Plant Diseases No. 12, Edition 5. London:
 Commonwealth Agricultural Bureaux.
- CAB. 1985. Stromatium barbatum (Fabricius). Distribution Maps of Pests, Series A (Agricultural) No. 469.
 London: Commonwealth Agricultural Bureaux.

- CABI. 1995. *Planococcus lilacinus* (Cockerell). Distribution Maps of Pests, Series A: No. 101. Wallingford,
 U.K.: CAB International.
- CABI. 1997. *Aonidiella citrina* (Coquillett). Distribution Maps of Plant Pests No. 349, 1st revision.
 Wallingford, U.K.: CAB International.
- CABI. 2000. *Monilinia fructigena* (Aderh. and Ruhl.) Honey. Distribution Maps of Plant Diseases No. 22,
 Edition 6. Wallingford, U.K.: CAB International.
- CABI. 2002. *Liriomyza huidobrensis* (Blanchard). Distribution Maps of Plant Pests No. 568, 1st revision.
 Wallingford, U.K.: CAB International.
- 9 CABI. 2003. *Ceroplastes japonicus*. Distribution Maps of Plant Pests No. 645. Wallingford, U.K.: CAB
 10 International.
- 11 CABI. 2006. Crop Protection Compendium, 2006 ed. Wallingford, U.K.: CAB International.
- 12 CABI/EPPO. 1997a. Data sheets on quarantine pests: *Aonidiella citrina*, pp. 81-85. *In* I.M. Smith, D.G.
- McNamara, P.R. Scott, and M. Holderness (eds.). Quarantine Pests for Europe, 2nd ed. Wallingford,
 U.K.: CAB International.
- 15 CABI/EPPO. 1997b. Data sheets on quarantine pests: *Bactrocera tsuneonis*, pp. 113-116. *In* I.M. Smith,
- 16 D.G. McNamara, P.R. Scott, and M. Holderness (eds.). Quarantine Pests for Europe, 2nd ed.
- 17 Wallingford, U.K.: CAB International.
- 18 CABI/EPPO. 1997c. Data sheets on quarantine pests: *Ceratitis rosa*, pp. 159-162. *In* I.M. Smith, D.G.
- McNamara, P.R. Scott, and M. Holderness (eds.). Quarantine Pests for Europe, 2nd ed. Wallingford,
 U.K.: CAB International.
- 21 CABI/EPPO. 1997d. Data sheets on quarantine pests: citrus greening bacterium, pp. 971-976. *In* I.M.
- Smith, D.G. McNamara, P.R. Scott, and M. Holderness (eds.). Quarantine Pests for Europe, 2nd ed.
 Wallingford, U.K.: CAB International.
- CABI/EPPO. 1997e. Data sheets on quarantine pests: *Globodera rostochiensis* and *Globodera pallida*, pp.
 601-606. *In* I.M. Smith, D.G. McNamara, P.R. Scott, and M. Holderness (eds.). Quarantine Pests for
 Europe, 2nd ed. Wallingford, U.K.: CAB International.
- 27 CABI/EPPO. 1997f. Data sheets on quarantine pests: Guignardia citricarpa, pp. 773-781. In I.M. Smith,
- 28 D.G. McNamara, P.R. Scott, and M. Holderness (eds.). Quarantine Pests for Europe, 2nd ed.
- 29 Wallingford, U.K.: CAB International.
- 30 CABI/EPPO. 1997g. Data sheets on quarantine pests: *Helicoverpa armigera*, pp. 289-294. *In* I.M. Smith,
- 31 D.G. McNamara, P.R. Scott, and M. Holderness (eds.). Quarantine Pests for Europe, 2nd ed.
- 32 Wallingford, U.K.: CAB International.

- 1 CABI/EPPO. 1997h. Data sheets on quarantine pests: *Liriomyza bryoniae*, pp. 358-362. *In* I.M. Smith, D.G.
- 2 McNamara, P.R. Scott, and M. Holderness (eds.). Quarantine Pests for Europe, 2nd ed. Wallingford,
- 3 U.K.: CAB International.
- CABI/EPPO. 1997i. Data sheets on quarantine pests: *Liriomyza huidobrensis*, pp. 363-368. *In* I.M. Smith,
 D.G. McNamara, P.R. Scott, and M. Holderness (eds.). Quarantine Pests for Europe, 2nd ed.
 Wallingford, U.K.: CAB International.
- CABI/EPPO. 1997j. Data sheets on quarantine pests: *Unaspis yanonensis*, pp. 565-567. *In* I.M. Smith, D.G.
 McNamara, P.R. Scott, and M. Holderness (eds.). Quarantine Pests for Europe, 2nd ed. Wallingford,
 U.K.: CAB International.
- CABI/EPPO. 1997k. Data sheets on quarantine pests: *Xanthomonas axonopodis* pv. *citri*, pp. 1101-1108.
 In I.M. Smith, D.G. McNamara, P.R. Scott, and M. Holderness (eds.). Quarantine Pests for Europe, 2nd
 ed. Wallingford, U.K.: CAB International.
- 13 Canyon, D., R. Speare, I. Naumann, and K. Winkel. 2002. Environmental and economic costs of
- invertebrate invasions in Australia, pp. 45-66. *In* D. Pimentel (ed.). Biological Invasions: Economic and
 Environmental Costs of Alien Plant, Animal, and Microbe Species. Boca Raton, FL: CRC Press.
- 16 Cao-Van, P. and N.M. Chau. 1999. Deciduous fruit production in Vietnam, pp. 90-96. In M.K.
- 17 Papademetriou and E.M. Herath (eds.). Deciduous Fruit Production in Asia and the Pacific (RAP Publ.
- 18 1999/10). Bangkok: Regional Office for Asia and the Pacific. Food & Agriculture Organization of the
- 19 United Nations.
- Carlsson, N.O.L., C. Brönmark, and L.-A. Hansson. 2004. Invading herbivory: the golden apple snail alters
 ecosystem functioning in Asian wetlands. Ecology 85(6): 1575-1580.
- Carpenter, J.B. and H.S. Elmer. 1978. Pests and diseases of the date palm. USDA Agriculture Handbook
 No. 527.
- Carrol, L.E., I.M. White, A. Friedberg, A.L. Norrbom, M.J. Dallwitz, and F.C. Thompson. 2002. "*Bactrocera depressa* (Shiraki)." Pest Fruit Flies of the World. Retrieved March 2007, from http://delta-intkey.com/ffa/www/bac_depr.htm.
- Carson, H.L. 1998. Evolution, pp. 107-110. *In* S.P. Juvik and J.O. Juvik (eds.). Atlas of Hawai'i, 3rd ed.
 Honolulu: University of Hawai'i Press.
- Carter, D.J. 1984. Pest Lepidoptera of Europe with Special Reference to the British Isles. Dordrecht,
 Netherlands: Dr W. Junk.
- Catling, H.D., S.C. Lee, D.K. Moon, and H.S. Kim. 1977. Towards the integrated control of Korean citrus
 pests. Entomophaga 22(4): 335-343.

- 1 Caton, B. 2003. Quantitative Analysis of Insect Pest Risks from the International Cargo Aircraft Pathway
- to Miami. Raleigh, NC: USDA-APHIS-PPQ, Center for Plant Health Science and Technology, Plant
 Epidemiology and Risk Analysis Laboratory. 43 pp.
- Caton, B.P., T.T. Dobbs, and C.F. Brodel. 2006. Arrivals of hitchhiking insect pests on international cargo
 aircraft at Miami International Airport. Biological Invasions 8(4): 765-785.
- 6 Cave, G. and S. Redlin. 1996. Importation of Chinese Penjing into the United States with Particular
- 7 Reference to *Buxus sinica*. Raleigh, NC: USDA-APHIS-PPQ, Center for Plant Health Science and
- 8 Technology, Plant Epidemiology and Risk Analysis Laboratory. 32 pp.
- 9 Cazier, M.A. and L. Lacey. 1952. The Cerambycidae of the Bahama Islands, British West Indies
 10 (Coleoptera). American Museum Novitates (1588): 1-55.
- 11 Centers for Disease Control. 2007. "Traveler's Health. Available at:
- 12 http://www2.ncid.cdc.gov/travel/yb/utils/ybGet.asp?section=transportation&obj=sprayair.htm."
- 13 Retrieved 1 May, 2007.
- Chazeau, J. 1983. Deux prédateurs de Tetranychidae en Nouvelle-Guinée: *Stethorus exspectatus* n.sp. et
 Stethorus exsultabilis n.sp. (Col.: Coccinellidae). Entomophaga 28(4): 373-378.
- Chen, S.C. 2001. The development and reproduction of pumpkin fly (*Bactrocera tau* [Walker]) (Diptera,
 Tryphritidae [sic]) and field occurrence investigation. Plant Protection Bulletin 43(3): 137-152.
- Cherepanov, A.I. 1988. Cerambycidae of Northern Asia. Vol. 2. Cerambycinae, Part II. New Delhi:
 Oxonian Press.
- Cho, H.S. and S.H. Yu. 1998. *Stemphylium vesicarium* on garlic and other *Allium* spp. in Korea. Korean
 Journal of Plant Pathology 14(6): 567-570.
- Choi, K.-H., S.-W. Lee, D.-H. Lee, D.-A. Kim, S.-J. Suh, and Y.-J. Kwon. 2004. Recent occurrence status of
 Tortricidae pests in apple orchards in Geoungbuk Province. Korean Journal of Applied Entomology
 43(3): 189-194.
- Choo, D.K. 2004. Unwanted: dead or alive: how invasive species could kill our economy. Hawai'i Business
 49(10): 20-26, 28.
- 27 Choo, H.Y., S. M. Lee, B. K. Chung, Y. D. Park, and H. H. Kim. 1995. Pathogenicity of Korean
- entomopathogenic nematodes (Steinernematidae and Heterorhabditidae) against local agricultural
 and forest insect pests. Korean Journal of Applied Entomology 34(4): 314-320.

Chu, Y.I. 1979. Insect pests of corn at Kediri, Jawa Timur, Indonesia. Plant Protection Bulletin 21(4): 397 402.

- Cintas, N.A. and R.K. Webster. 2001. Effects of rice straw management on Sclerotium oryzae inoculum,
 stem rot severity, and yield of rice in California. Plant Disease 85(11): 1140-1144.
- Clague, D.A. 1998. Geology, pp. 37-46. *In* S.P. Juvik and J.O. Juvik (eds.). Atlas of Hawai'i, 3rd ed.
 Honolulu: University of Hawai'i Press.
- 5 Clark, C.A. and J.W. Moyer. 1988. Compendium of Sweet Potato Diseases. St. Paul, MN: APS Press.
- 6 Clark, S.L. and M. Weismantle. 2003. Employment status: 2000. Census 2000 Brief No. C2KBR-18. U.S.
 7 Census Bureau.
- 8 Claudi, R. 2002. Environmental and Economic Costs of Alien Invasive Species in Canada. Picton, ON: RNT
 9 Consulting Inc.
- 10 Clausen, C.P. 1931. Insects injurious to agriculture in Japan. USDA Circular No. 168.
- 11 Clausen, C.P. 1933. The citrus insects of tropical Asia. USDA Circular No. 266.
- Clausen, C.P. 1978a. Aleyrodidae, pp. 27-35. *In* C.P. Clausen (ed.). Introduced parasites and predators of
 arthropod pests and weeds: a world review. USDA Agric. Handbk. No. 480.
- 14 Clausen, C.P. 1978b. Tephritidae (Trypetidae, Trupaneidae), pp. 320-335. *In* C.P. Clausen (ed.).
- Introduced parasites and predators of arthropod pests and weeds: a world review. USDA Agric.
 Handbk. No. 480.
- Clausen, C.P. 1978c. Tortricidae, pp. 236-240. *In* C.P. Clausen (ed.). Introduced parasites and predators
 of arthropod pests and weeds: a world review. USDA Agric. Handbk. No. 480.
- Clausen, C.P., D.W. Clancy, and Q.C. Chock. 1965. Biological control of the oriental fruit fly (*Dacus dorsalis* Hendel) and other fruit flies in Hawai'i. USDA Technical Bulletin No. 1322.
- 21 Cognato, A. 2004a. Euwallacea validus (Eichhoff) 1875 (Xyleborus). Holistic Insect Systematics
- 22 Laboratory. Dept. of Entomology. Texas A&M University;
- 23 http://xyleborini.tamu.edu/query.php?tax_id=636.
- 24 Cognato, A. 2004b. *Xyleborus eurygraphus* (Ratzeburg) 1837 (*Bostrichus*). Holistic Insect Systematics
- 25 Laboratory. Dept. of Entomology. Texas A&M University;
- 26 http://xyleborini.tamu.edu/query.php?tax_id=1185.
- Cole, F.R., A.C. Medeiros, L.L. Loope, and W.W. Zuehlke. 1992. Effects of the Argentine ant on arthropod
 fauna of Hawai'ian high-elevation shrubland. Ecology 73(4): 1313-1322.
- Conant, S. 1998. Birds, pp. 130-134. *In* S.P. Juvik and J.O. Juvik (eds.). Atlas of Hawai'i, 3rd ed. Honolulu:
 University of Hawai'i Press.

- Constantino, R. 1998. Catalog of the living termites of the New World (Insecta: Isoptera). Arquivos de
 Zoologia 35(2): 135-231.
- Cordell, S., R.J. Cabin, S.G. Weller, and D.H. Lorence. 2002. Simple and cost-effective methods control
 fountain grass in dry forest (Hawai'i). Ecological Restoration 20(2): 139-140.
- Coto, D. 1999. Insect pests of macadamia in the Atlantic zone of Costa Rica. Manejo Integrado de Plagas
 (52): 74-79.
- Couturier, G., E. Tanchiva, J. Gonzales, R. Cardenas, and H. Inga. 1996. Preliminary observations on the
 insect pests of araza (*Eugenia stipitata* McVaugh, Myrtaceae), a new fruit crop in Amazonia. Fruits
 51(4): 229-239.
- Cowie, R.H. 1998. Patterns of introduction of non-indigenous non-marine snails and slugs in the
 Hawai'ian Islands. Biodiversity and Conservation 7(3): 349-368.
- 12 Cowie, R.H. 2002. Apple snails (Ampullariidae) as agricultural pests: their biology, impacts and
- management, pp. 145-192. *In* G.M. Barker (ed.). Molluscs as Crop Pests. Wallingford, U.K.: CAB
 International.
- Cox, G.W. 1999. Alien Species in North America and Hawai'i: Impacts on Natural Ecosystems.
 Washington, D.C.: Island Press.
- Cronk, Q.C.B. and J.L. Fuller. 1995. Plant Invaders: The Threat to Natural Systems. London: Chapman &
 Hall.
- Crooks, J.A. 2002. Characterizing ecosystem-level consequences of biological invasions: the role of
 ecosystem engineers. Oikos 97(2): 153-166.
- CTAHR. 2006. "Control of Coqui Frogs in Hawai'i." Honolulu: College of Tropical Agriculture and Human
 Resources, University of Hawai'i at Manoa. Retrieved May 2007, from
- 23 http://www.ctahr.hawaii.edu/coqui/index.asp.
- Culliney, T.W. 2002. The aliens have landed: invasive species threaten Hawai'i agriculture. Agriculture
 Hawai'i 3(1): 6-9.
- Culliney, T.W. 2003. Survey for parasitic honey bee mites in Hawai'i (Acariformes: Tarsonemidae;
 Parasitiformes: Laelapidae, Varroidae). Proceedings of the Hawai'ian Entomological Society 36: 103 109.
- Daehler, C.C. 2001. Two ways to be an invader, but one is more suitable for ecology. Bulletin of the
 Ecological Society of America 82(1): 101-102.

- Daiber, C.C. 1980. A study of the biology of the false codling moth *Cryptophlebia leucotreta* (Meyr.): the
 adult and generations during the year. Phytophylactica 12(4): 187-193.
- Dale, P.S. and P.A. Maddison. 1984. Transport services as an aid to insect dispersal in the South Pacific,
 pp. 225-256. *In* M. Laird (ed.). Commerce and the Spread of Pests and Disease Vectors. New York:
- 5 Praeger Publishers.
- 6 Das, A.K. 2003. Citrus canker a review. Journal of Applied Horticulture 5(1): 52-60.
- Davis, M.A. and K. Thompson. 2000. Eight ways to be a colonizer; two ways to be an invader: a proposed
 nomenclature scheme for invasion ecology. Bulletin of the Ecological Society of America 81(3): 226230.
- 10 Davis, R.I., T.G. Gunua, M.F. Kame, D. Tenakanai, and T.K. Ruabete. 2005. Spread of citrus
- Huanglongbing (greening disease) following incursion into Papua New Guinea. Australasian Plant
 Pathology 34(4): 517-524.
- 13 De Jong, D. 1990. Mites: varroa and other parasites of brood. In R.A. Morse and R. Nowogrodzki (eds.).
- 14 Honey Bee Pests, Predators, and Diseases, 2nd ed. Ithaca, NY: Comstock Publishing Associates.
- De Jong, D., R.A. Morse, and G.C. Eickwort. 1982. Mite pests of honey bees. Annual Review of
 Entomology 27: 229-252.
- 17 de Villiers, E.A. 1978. Guava pests. Farming in South Africa No. H-1.
- de Villiers, E.A. 1990. The control of fruit flies on litchi. Litchi Yearbook 3: 29-30.
- DEAT. 2005. "Section 67 Quarantine. Biodiversity Act Regulations Site." South Africa Department of
 Environmental Affairs & Tourism. Retrieved February 2007, from
- 21 http://www.invasive.species.sanbi.org/Invertebrates/SECTION%2067%20SPP.%20QUARANTINE.pdf.
- Degras, L. and A. Kermarrec. 1976. Introduction, nématodes et bouturage des ignames. Nouvelles
 Agronomiques des Antilles et de la Guyane 2(1): 1-13.
- Dempewolf, M. 2004. Arthropods of Economic Importance: Agromyzidae of the World. Zoological
 Museum Amsterdam (University of Amsterdam);
- 26 http://ip30.eti.uva.nl/bis/agromyzidae.php?menuentry=inleiding
- Dennill, G.B. and M.J. Erasmus. 1992. The insect pests of avocado fruits—increasing pest complex and
 changing pest status. Journal of the Entomological Society of Southern Africa 55(1): 51-57.
- Dinic, M.W. 2007. Microsoft Excel table of transient data for aircraft at Marine Corps Base Hawai'i
 during 2006.

- Dobbs, T.T. and C.F. Brodel. 2004. Cargo aircraft as a pathway for the entry of nonindigenous pests into
 South Florida. Florida Entomologist 87(1): 65-78.
- BoD. 2004. "Department of Defense FY 2004 List of U.S. Military Installations." Retrieved October 11,
 2006, from http://standeyo.com/News_Files/Military/Mil_Install.html.
- 5 DoD and APHIS. 2006. Memorandum of Understanding between the Department of Defense and the
- 6 United States Department of Agriculture Animal and Plant Health Inspection Service: Military
- 7 Agricultural Pre-clearance/Inspection Program. 16 pp.
- Drew, R.A.I. and D.L. Hancock. 1994. The *Bactrocera dorsalis* complex of fruit flies (Diptera: Tephritidae:
 Dacinae) in Asia. Bulletin of Entomological Research Supplement Series Supplement 2: 1-68.
- Dzhashi, V.S. 1971. Tea plant pests in the Soviet subtropics. XIII Mezhdunarodnyi Entomologicheskii
 Kongress 2, pp. 325-326.
- Egan, P.J. 2007. Telephone communication regarding the effectiveness of self-inspections for householdgoods.
- Ehrlich, P.R. 1986. Which animal will invade?, pp. 79-95. *In* H.A. Mooney and J.A. Drake (eds.). Ecology of
 Biological Invasions of North America and Hawai'i. New York: Springer-Verlag.
- Eldredge, L.G. 2006. Numbers of Hawai'ian species for 2003-2005. Bishop Museum Occasional Papers
 (88): 62-79.
- Ellis, M.B. and P. Holliday. 1972. *Alternaria radicina*. CMI Descriptions of Pathogenic Fungi and Bacteria
 Set 35: Number 346.
- 20 EPPO. 2005a. EPPO Plant Quarantine Information Retrieval System (PQR), Ver. 4.4. Paris: European &
 21 Mediterranean Plant Protection Organization.
- 22 EPPO. 2005b. First report of Liberibacter asiaticus [sic] in USA. EPPO Reporting Service 2005(6): 2.
- EPPO. 2005c. *Guignardia citricarpa*. Distribution Maps of Quarantine Pests for Europe No. 194. Paris:
 European and Mediterranean Plant Protection Organization.
- EPPO. 2005d. *Liberobacter asiaticum*. Distribution Maps of Quarantine Pests for Europe No. 151. Paris:
 European and Mediterranean Plant Protection Organization.
- EPPO. 2005e. *Xanthomonas axonopodis* pv. *citri*. Distribution Maps of Quarantine Pests for Europe No.
 1. Paris: European and Mediterranean Plant Protection Organization.
- Eskafi, F.M. and R.T. Cunningham. 1987. Host plants of fruit flies (Diptera: Tephritidae) of economic
 importance in Guatemala. Florida Entomologist 70(1): 116-123.

- Evans, B.R., C.R. Joyce, and J.E. Porter. 1963. Mosquitoes and other arthropods found in baggage
 compartments of international aircraft. Mosquito News 23(1): 9-12.
- FAO. 1987. Insect pests of economic significance affecting major crops of the countries in Asia and the
 Pacific Region. Technical Document No. 135. Bangkok: Regional Office for Asia and the Pacific. Food
 & Agriculture Organization of the United Nations.
- FAO. 2006a. FAOSTAT: Core Production Data. Food & Agriculture Organization of the United Nations;
 http://faostat.fao.org/site/340/DesktopDefault.aspx?PageID=340
- FAO. 2006b. FAOSTAT: Data Archives. Food & Agriculture Organization of the United Nations;
 http://faostat.fao.org/site/408/DesktopDefault.aspx?PageID=408
- Faria, J.T., V. Arthur, T.A. Wiendl, and F.M. Wiendl. 1998. Gamma radiation effects on immature stages
 of the orange fruit borer, *Ecdytolopha aurantiana* (Lima). Journal of Nuclear Agriculture and Biology
 27(1): 52-56.
- Farr, D.F., A.Y. Rossman, M.E. Palm, and E.B. McCray. 2006. Fungal Databases. USDA-ARS Systematic
 Botany & Mycology Laboratory; http://nt.ars-grin.gov/fungaldatabases/index.cfm.
- Fitt, G.P. 1989. The role of interspecific interactions in the dynamics of tephritid populations, pp. 281 300. *In* A.S. Robinson and G. Hooper (eds.). Fruit Flies: Their Biology, Natural Enemies and Control
 (World Crop Pests, Vol. 3B). Amsterdam: Elsevier.
- Fitt, G.P. 1990. Comparative fecundity, clutch size, ovariole number and egg size of *Dacus tryoni* and *D. jarvisi*, and their relationship to body size. Entomologia Experimentalis et Applicata 55(1): 11-21.
- 20 Fletcher, B.S. 1987. The biology of dacine fruit flies. Annual Review of Entomology 32: 115-144.
- Fletcher, B.S. 1989a. Life history strategies of tephritid fruit flies, pp. 195-208. *In* A.S. Robinson and G.
 Hooper (eds.). Fruit Flies: Their Biology, Natural Enemies and Control (World Crop Pests, Vol. 3B).
 Amsterdam: Elsevier.
- Fletcher, B.S. 1989b. Movements of tephritid fruit flies, pp. 209-219. *In* A.S. Robinson and G. Hooper
 (eds.). Fruit Flies: Their Biology, Natural Enemies and Control (World Crop Pests, Vol. 3B).
 Amsterdam: Elsevier.
- Foote, R.H., F.L. Blanc, and A.L. Norrbom. 1993. Handbook of the Fruit Flies (Diptera: Tephritidae) of
 America North of Mexico. Ithaca, NY: Comstock Publ. Assoc.
- 29 Fuller, P. 2003. Freshwater aquatic vertebrate introductions in the United States: patterns and
- pathways, pp. 123-151. *In* G.M. Ruiz and J.T. Carlton (eds.). Invasive Species: Vectors and
- 31 Management Strategies. Washington, D.C.: Island Press.

- 1 Gadgil, P.D., L.S. Bulman, R. Crabtree, K.L. Glassey, J.C. O'Neil, and R.N. Watson. 2000. Significance to
- New Zealand forestry of contaminants on the external surfaces of shipping containers. New Zealand
 Journal of Forestry Science 30(3): 341-358.
- Gadgil, P.D., L.S. Bulman, and K.L. Glassey. 2002. Quarantine risk associated with air cargo containers.
 New Zealand Journal of Forestry Science 32(1): 28-42.
- 6 Gagné, W.C. 1988. Conservation priorities in Hawai'ian natural systems. BioScience 38(4): 264-271.
- Gambino, P. 1992. Yellowjacket (*Vespula pensylvanica*) predation at Hawai'i Volcanoes and Haleakala
 National Parks: identity of prey items. Proceedings of the Hawai'ian Entomological Society 31: 157 164.
- Gambino, P., A.C. Medeiros, and L.L. Loope. 1987. Introduced vespids *Paravespula pensylvanica* prey on
 Maui's endemic arthropod fauna. Journal of Tropical Ecology 3(3): 169-170.
- Garnsey, S.M. 1999. Systemic diseases, pp. 95-106. *In* L.W. Timmer and L.W. Duncan (eds.). Citrus Health
 Management. St. Paul, MN: APS Press.
- 14 Gentry, J.W. 1965. Crop insects of northeast Africa-southwest Asia. USDA Agriculture Handbook No. 273.
- Gerson, U. 2003. Acarine pests of citrus: overview and non-chemical control. Systematic and Applied
 Acarology 8: 3-12.
- Giambelluca, T.W. and T.A. Schroeder. 1998. Climate, pp. 49-59. *In* S.P. Juvik and J.O. Juvik (eds.). Atlas
 of Hawai'i, 3rd ed. Honolulu: University of Hawai'i Press.
- Gillespie, R.G. and G.K. Roderick. 2002. Arthropods on islands: colonization, speciation, and
 conservation. Annual Review of Entomology 47: 595-632.
- Glanznig, A. 2003. Weeds and pests: eradicating the invasive threat. Position Paper No. 03/01. Sydney:
 WWF Australia.
- Goh, K.T., S.K. Ng, and S. Kumarapathy. 1985. Disease-bearing insects brought in by international aircraft
 into Singapore. Southeast Asian Journal of Tropical Medicine and Public Health 16(1): 49-53.
- 25 Gold, C.S., B. Pinese, and J.E. Peña. 2002. Pests of banana, pp. 13-56. *In* J.E. Peña, J.L. Sharp, and M.
- Wysoki (eds.). Tropical Fruit Pests and Pollinators: Biology, Economic Importance, Natural Enemies
 and Control. Wallingford, U.K.: CAB International.
- Gomez Tovar, J. 1972. Leafmining flies in crops of broad beans (*Vicia faba* L.) in the central sierra of
 Peru. Revista Peruana de Entomologia 15(2): 239-243.
- González Arias, G., C. Font, and E. Miranda. 2002. *Planococcus minor* (Markell) [sic], vector del virus
 estriado del plátano (BSV). Fitosanidad 6(2): 47-48.

- Gonzalez, R.H. 1983. Manejo de plagas de la vid. Publicaciones en Ciencias Agricolas No. 13. Santiago:
 Universidad de Chile Facultad de Ciencias Agrarias, Veterinarias y Forestales.
- Gotoh, A. and Y. Ohshima. 1963. *Pratylenchus*-Arten und ihre geographische Verbreitung in Japan
 (Nematoda: Tylenchida). Japanese Journal of Applied Entomology and Zoology 7(3): 187-199.
- Gottwald, T.R., J.H. Graham, and T.S. Schubert. 2002a. Citrus canker: the pathogen and its impact. Plant
 Health Progress, DOI: 10.1094/PHP-2002-0812-01-RV;
- 7 http://www.plantmanagementnetwork.org/pub/php/review/citruscanker/
- Gottwald, T.R., J.H. Graham, and T.S. Schubert. 1997. An epidemiological analysis of the spread of citrus
 canker in urban Miami, Florida, and synergistic interaction with the Asian citrus leafminer. Fruits
 52(6): 383-390.
- Gottwald, T.R., R.G. McGuire, and S. Garran. 1988. Asiatic citrus canker: spatial and temporal spread in
 simulated new planting situations in Argentina. Phytopathology 78(6): 739-745.
- Gottwald, T.R., X. Sun, T. Riley, J.H. Graham, F. Ferrandino, and E.L. Taylor. 2002b. Geo-referenced
 spatiotemporal analysis of the urban citrus canker epidemic in Florida. Phytopathology 92(4): 361 377.
- Gould, W.P. and A. Raga. 2002. Pests of guava, pp. 295-313. *In* J.E. Peña, J.L. Sharp, and M. Wysoki
 (eds.). Tropical Fruit Pests and Pollinators: Biology, Economic Importance, Natural Enemies and
 Control. Wallingford, U.K.: CAB International.
- Graham, J.H., T.R. Gottwald, J. Cubero, and D.S. Achor. 2004. *Xanthomonas axonopodis* pv. *citri*: factors
 affecting successful eradication of citrus canker. Molecular Plant Pathology 5(1): 1-15.
- Gray, B. and F.R. Wylie. 1974. Forest tree and timber insect pests in Papua New Guinea. II. Pacific Insects
 16(1): 67-115.
- Grové, T. 2001. Family Tephritidae, pp. 293-302. *In* M.A. van den Berg, E.A. de Villiers, and P.H. Joubert
 (eds.). Pests and Beneficial Arthropods of Tropical and Non-citrus Subtropical Crops in South Africa.
- 25 Nelspruit, S.A.: ARC-Institute for Tropical and Subtropical Crops.
- 26 Guerrero, M.A., L. Lamborot, and J.E. Araya. 2000. Biological observations of *Achryra similalis* (Guenée)
- 27 (Lepidoptera: Pyralidae) and other lepidopterans on amaranthus, Amaranthus cruentus L.
- (Amaranthaceae), in the Metropolitan Region of Chile. Boletin de Sanidad Vegetal, Plagas 26(4): 591598.
- 30 Gul, H. and G.A. Bajwa. 1997. Screening and economics of some pyrethroid insecticides against powder 31 post beetles. Pakistan Journal of Forestry 47(1/4): 81-88.

- Gullan, P.J. and M. Kosztarab. 1997. Adaptations in scale insects. Annual Review of Entomology 42: 23 50.
- Haack, R.A. 2001. Intercepted Scolytidae (Coleoptera) at U.S. ports of entry: 1985-2000. Integrated Pest
 Management Reviews 6(3/4): 253-282.
- Haack, R.A. 2006. Exotic bark- and wood-boring Coleoptera in the United States: recent establishments
 and interceptions. Canadian Journal of Forest Research 36(2): 269-288.
- Hadfield, M.G. and B.S. Mountain. 1980. A field study of a vanishing species, *Achatinella mustelina*(Gastropoda, Pulmonata), in the Waianae Mountains of Oahu. Pacific Science 34(4): 345-358.
- Hallman, G.J. and L.R. Martinez. 2001. Ionizing irradiation quarantine treatment against Mexican fruit fly
 (Diptera: Tephritidae) in citrus fruits. Postharvest Biology and Technology 23(1): 71-77.
- Han, M.-J., S.-H. Lee, S.-B. Ahn, J.-Y. Choi, and K.-M. Choi. 1994. Distribution, damage and host plants of
 pumpkin fruit fly, *Paradacus depressus* (Shiraki). RDA Journal of Agricultural Science 36(1): 346-350.
- Handoo, Z.A. 2007. USDA Nematode Collection. USDA-ARS Plant Sciences Institute; http://nt.ars grin.gov/nematodes/search.cfm.
- Hao, S. 2007. \$650,000 is appropriated to attack mite killing bees. Honolulu Advertiser, May 4, 2007.
- 16 Harris, E.J. 1989. Hawai'ian Islands and North America, pp. 73-81. *In* A.S. Robinson and G. Hooper (eds.).
- 17 Fruit Flies: Their Biology, Natural Enemies and Control (World Crop Pests, 3A). Amsterdam: Elseiver.
- 18 Hawai'iWeb. 2007. "Honolulu Harbor." Retrieved 6 June, 2007, from
- 19 http://www.hawaiiweb.com/html/honolulu_harbor.html.
- 20 HDBEDT. 2005a. "2005 State of Hawai'i Data Book." Honolulu: Hawai'i Department of Business,
- 21 Economic Development and Tourism. Retrieved June 2007, from
- 22 http://www.hawaii.gov/dbedt/info/economic/databook/db2005/.
- 23 HDBEDT. 2005b. "State of Hawai'i Department of Business, Economic Development and Tourism Annual
- 24 Visitor Research Report." Honolulu: Hawai'i Department of Business, Economic Development and
- 25 Tourism. Retrieved March 23, 2007, from http://www.hawaii.gov/dbedt/info/visitor-stats/visitor-
- 26 research/2005-annual-visitor.xls.
- 27 HDBEDT. 2007. "State of Hawai'i Facts & Figures." Honolulu: Hawai'i Department of Business, Economic
- 28 Development & Tourism. Retrieved March 2007, from
- 29 http://www.hawaii.gov/dbedt/info/economic/library/facts/state.

- 1 HDLNR. 2007. "Hawai'i's Most Invasive Horticultural Plants: An Introduction." Honolulu: Hawai'i
- 2 Department of Land and Natural Resources, Division of Forestry and Wildlife. Retrieved May 2007,
- 3 from http://www.state.hi.us/dlnr/dofaw/hortweeds/.
- 4 HDOA. 2002. Kahului Airport Pest Risk Assessment. Honolulu: Hawai'i Department of Agriculture Plant
 5 Quarantine Branch.
- HDOA. 2006. Hawai'i Department of Agriculture Annual Report—Fiscal Year 2006. Honolulu: Hawai'i
 Department of Agriculture.
- 8 HDOA. 2007a. "Coqui Frog Information." Honolulu: Hawai'i Department of Agriculture. Retrieved May
 2007, from http://www.hawaii.gov/hdoa/pi/pq/coqui.
- HDOA. 2007b. Pathway Risk Analysis: Risk of Exotic Species Introduction into Hawai'i (internal
 document).
- HDOA. 2007c. Pest Interception Databases: Arthropod Intercept Database and Pathogen Intercept
 Database. Honolulu: Hawai'i Department of Agriculture.
- HDOA. 2007d. Report to the Twenty-fourth Legislature Regular Session of 2007 Relating to Invasive
 Species. Honolulu: Hawai'i Department of Agriculture Division of Plant Industry.
- 16 HDOT. 2002. Report to the Governor 2002. Honolulu: Hawai'i Department of Transportation.
- 17 HDOT. 2006. A Guide to Port Hawai'i. Honolulu: Hawai'i Department of Transportation.
- HEAR. 2007. "Invasive species committees & councils of Hawai'i." Hawai'ian Ecosystems at Risk Project.
 Retrieved June 2007, from http://www.hear.org/alliscs/.
- Hely, P.C., G. Pasfield, and J.G. Gellatley. 1982. Insect Pests of Fruit and Vegetables in NSW. Melbourne,
 Australia: Inkata Press.
- Hendrichs, J. 1996. Action programs against fruit flies of economic importance, pp. 513-519. *In* Bruce A.
 McPheron and Gary J. Steck (eds.). Fruit Fly Pests: A World Assessment of their Biology and
 Management. Delray Beach, FL: St. Lucie Press.
- Hernández-Ortiz, V. and R. Pérez-Alonso. 1993. The natural host plants of *Anastrepha* (Diptera:
 Tephritidae) in a tropical rain forest of Mexico. Florida Entomologist 76(3): 447-460.
- Higa, C. 2004. Standard Operating Procedures: AQI Results Monitoring Project (AQIM) Honolulu
 Foreign Maritime Cargo. USDA-APHIS-PPQ Honolulu Maritime Port.
- Hill, D.S. 1983. Agricultural Insect Pests of the Tropics and Their Control, 2nd ed. Cambridge: Cambridge
 Univ. Press.

- Hill, D.S. 1987. Agricultural Insect Pests of Temperate Regions and Their Control. Cambridge: Cambridge
 Univ. Press.
- Hirai, K., Y. Miyakawa, and H. Takeuchi. 1996. Parasitization efficacy and movement distance by
 Trichogramma dendrolimi Matsumura on green peppers in a vinyl house. Proceedings of the Kanto Tosan Plant Protection Society (43): 217-219.
- Hoddle, M.S., C.D. Stosic, and L.A. Mound. 2006. Populations of North American bean thrips, *Caliothrips fasciatus* (Pergande) (Thysanoptera: Thripidae: Panchaetothripinae) not detected in Australia.

8 Australian Journal of Entomology 45(2): 122–129.

- Hoebeke, E.R. 1999. Japanese cedar longhorned beetle in the eastern United States. USDA-APHIS Pest
 Alert No. APHIS 81-35-004.
- Hoebeke, E.R., D.A. Haugen, and R.A. Haack. 2005. *Sirex noctilio*: discovery of a Palearctic siricid
 woodwasp in New York. Newsletter of the Michigan Entomological Society 50(1/2): 24-25.
- 13 Hoffman, B. 2006. "*Pheidole megacephala*." Global Invasive Species Database. Invasive Species Specialist
- 14 Group (ISSG). Retrieved May 2007, from
- 15 http://www.issg.org/database/species/ecology.asp?si=132&fr=1&sts=sss.
- Honda, H., T. Ishiwatari, and Y. Matsumoto. 1988. Fungal volatiles as oviposition attractants for the
 yellow peach moth, *Conogethes punctiferalis* (Guenée) (Lepidoptera: Pyralidae). Journal of Insect
 Physiology 34(3): 205-211.
- 19 Hooker, W.J. (ed.). 1988. Compendium of Potato Diseases. St. Paul, MN: APS Press.
- Hopkins, G.H.E. 1927. Pests of economic plants in Samoa and other island groups. Bulletin of
 Entomological Research 18(1): 23-32.
- Hoskovec, M. and M. Rejzek. 2006. "Longhorn Beetles (Cerambycidae) of the West Palaearctic Region."
 Retrieved June 2007, from http://www.uochb.cas.cz/~natur/cerambyx/ps.htm.
- Howard, F.W. 2001. Sap-feeders on palms, pp. 109-232. *In* F.W. Howard, D. Moore, R.M. Giblin-Davis,
 and R.G. Abad (eds.). Insects on Palms. Wallingford, U.K.: CABI Publ.
- Howard, J.D., C.E. Vuono, and L.D. Welch. 1992. Quarantine Regulations of the Armed Forces. Army
 Regulation 40-12; SECNAVINST 6210.2A; AFR 161-4: 10 pp.
- Howarth, F.G. 1985. Impacts of alien land arthropods and mollusks on native plants and animals in
- Hawai'i, pp. 149-179. *In* C.P. Stone and J.M. Scott (eds.). Hawai'i's Terrestrial Ecosystems:
- 30 Preservation and Management. Honolulu: Cooperative National Park Resources Studies
- 31 Unit/University of Hawai'i.

- Howarth, F.G. 1991. Environmental impacts of classical biological control. Annual Review of Entomology
 36: 485-509.
- Howarth, F.G., S.L. Montgomery, and W.P. Mull. 1998. Insects and their kin, pp. 140-143. *In* S.P. Juvik
 and J.O. Juvik (eds.). Atlas of Hawai'i, 3rd ed. Honolulu: University of Hawai'i Press.
- 5 Howarth, F.G., G.M. Nishida, and N.L. Evenhuis. 2001. Insects and other terrestrial arthropods, pp. 41-
- 6 62. In G.W. Staples and R.H. Cowie (eds.). Hawai'i's Invasive Species. Honolulu: Mutual
- 7 Publishing/Bishop Museum Press.
- 8 Hua, L.-z. 2000. List of Chinese Insects. Vol. I. Guangzhou, China: Zhongshan (Sun Yat-sen) Univ. Press.
- 9 Hua, L.-z. 2002. List of Chinese Insects. Vol. II. Guangzhou, China: Zhongshan (Sun Yat-sen) Univ. Press.
- 10 Hua, L.-z. 2005. List of Chinese Insects. Vol. III. Guangzhou, China: Sun Yat-sen Univ. Press.
- Huang, Y., X. Zhang, H. Wei, Q. Hu, and Z. Zhan. 2000. Studies on the *Dichocrocis punctiferalis* Guenée
 and its enemies. Acta Agriculturae Universitatis Jiangxiensis 22(4): 523-525.
- Huber, D.M., M.E. Hugh-Jones, M.K. Rust, S.R. Sheffield, D. Simberloff, and C.R. Taylor. 2002. Invasive
 pest species: impacts on agricultural production, natural resources, and the environment. CAST Issue
 Paper (20): 1-18.
- 16 Huenneke, L.F. 1997. Outlook for plant invasions: interactions with other agents of global change, pp.
- 95-103. *In* J.O. Luken and J.W. Thieret (eds.). Assessment and Management of Plant Invasions. New
 York: Springer-Verlag.
- Hughes, R.F. and J.S. Denslow. 2005. Invasion by a N₂-fixing tree alters function and structure in wet
 lowland forests of Hawai'i. Ecological Applications 15(5): 1615-1628.
- Huque, R. 2006. Comparative studies on the susceptibility of various vegetables to *Bactrocera tau* (Diptera: Tephritidae). Pakistan Journal of Biological Sciences 9(1): 93-95.
- Imada, C.T., G.W. Staples, and D.R. Herbst. 2005. "Annotated Checklist of Cultivated Plants of Hawai'i."
 Honolulu: Bishop Museum. Retrieved February 2007, from
- 24 Honoldid. Bishop Museum. Ketheved February 2007, Hom
- 25 http://www2.bishopmuseum.org/HBS/botany/cultivatedplants/?pg=search.
- 26 IPPC. 2006. Guidelines for regulating wood packaging material in international trade (2002) with
- 27 modifications to Annex I (2006). International Standards for Phytosanitary Measures No. 15. Rome:
- Secretariat of the International Plant Protection Convention, United Nations Food and AgricultureOrganization.
- Jacobi, J.D. and F.R. Warshauer. 1992. Distribution of six alien plant species in upland habitats on the
 island of Hawai'i, pp. 155-188. *In* C.P. Stone, C.W. Smith, and J.T. Tunison (eds.). Alien Plant Invasions

- 1 in Native Ecosystems of Hawai'i: Management and Research. Honolulu: University of Hawai'i
- 2 Cooperative National Park Resources Studies Unit.
- 3 James, D.G. and J. Whitney. 1993. Mite populations on grapevines in south-eastern Australia:
- 4 implications for biological control of grapevine mites (Acarina: Tenuipalpidae, Eriophyidae).
- 5 Experimental and Applied Acarology 17(4): 259-270.
- Jang, E. and E.J. Harris (eds.). 2005. A History of Fruit Fly Research by the Agricultural Research Service in
 Hawai'i. Hilo, HI: USDA Pacific Basin Agricultural Research Center.
- Jatala, P. and J. Bridge. 1990. Nematode parasites of root and tuber crops, pp. 137-180. In M. Luc, R.A.
 Sikora, and J. Bridge (eds.). Plant Parasitic Nematodes in Subtropical and Tropical Agriculture.
 Wallingford, U.K.: CAB International.
- Jeppson, L.R., H.H. Keifer, and E.W. Baker. 1975. Mites Injurious to Economic Plants. Berkeley: Univ. of
 California Press.
- Jiang, H. and H. Gu. 1988. The bionomics of *Ceroplastes japonicus* Green and its parasitoids. Insect
 Knowledge 25(3): 154.
- Johnson, M.T. and J.S. Denslow. 2005. Biological control of weeds in Hawai'i: history and prospects.
 Research Update (June 2005). USDA Forest Service, Pacific Southwest Research Station, Institute of
 Pacific Islands Forestry.
- 18 Jones, E. 2007. Significance of sample size.
- Joubert, P.H., M.S. Daneel, T. Grove, S. Subhadrabandhu, and A. Pichakum. 2000. Progress towards
 integrated pest management (IPM) on mangoes in South Africa. Acta Horticulturae (509): 811-817.
- Juvik, J.O. 1998. Biogeography, pp. 103-106. *In* S.P. Juvik and J.O. Juvik (eds.). Atlas of Hawai'i, 3rd ed.
 Honolulu: University of Hawai'i Press.
- Kairo, M.T.K., V.F. Lopez, G.V. Pollard, and R. Hector. 2001. Biological control of the coconut whitefly,
 Aleurodicus pulvinatus, in Nevis. Biocontrol News and Information 22(2): 45N-50N.
- Kaiser, B., K. Burnett, and J. Rousmasset. 2006. Control of Invasive Species: Lessons from Miconia in
 Hawai'i. Working Paper No. 06-8. Honolulu: University of Hawai'i.
- Kaiser, B., N. Krause, D. Mecham, J. Wooley, and J. Roumasset. 1999. Environmental valuation and the
 Hawai'ian economy. UHERO Research Report (September 1999): 1-133.
- Kaiser, B.A. 2006. Economic impacts of non-indigenous species: *Miconia* and the Hawai'ian economy.
 Euphytica 148(1/2): 135-150.

- Kang, C.-H., S.-M. Lee, Y.-J. Chung, K.-S. Choi, and C.-G. Park. 2004. Overwintering ecology of the peach
 pyralid moth, *Dichocrosis punctiferalis* in southern regions of Korea. Korean Journal of Applied
 Entomology 43(3): 201-209.
- Kapadia, M.N. 1996. Estimation of losses due to pod borers in oilseed crops. Journal of Oilseeds
 Research 13(1): 139-140.
- Kapoor, V.C. 1989. Indian sub-continent, pp. 59-62. *In* A.S. Robinson and G. Hooper (eds.). Fruit Flies:
 Their Biology, Natural Enemies and Control (World Crop Pests, Vol. 3A). Amsterdam: Elsevier Sci.
 Publ.
- Kaul, V. and Y.K. Kesar. 2003. Incidence and management of lepidopteran fruit borers of guava (*Psidium guajava* L.) in Jammu, India. Journal of Asia-Pacific Entomology 6(2): 201-205.
- 11 Kawai, M., E. Shoda-Kagaya, T. Maehara, Z. Zhou, C. Lian, R. Iwata, A. Yamane, and T. Hogetsu. 2006.

12 Genetic structure of pine sawyer *Monochamus alternatus* (Coleoptera: Cerambycidae) populations in

northeast Asia: consequences of the spread of pine wilt disease. Environmental Entomology 35(2):
 569-579.

- Kelly, J.L. 1998a. Agriculture, pp. 246-251. In S.P. Juvik and J.O. Juvik (eds.). Atlas of Hawai'i, 3rd ed.
 Honolulu: University of Hawai'i Press.
- Kelly, J.L. 1998b. The military, pp. 255-257. *In* S.P. Juvik and J.O. Juvik (eds.). Atlas of Hawai'i, 3rd ed.
 Honolulu: University of Hawai'i Press.
- 19 Kermarrec, A., P. Castagnone-Sereno, L. Degras, A. Anais, and D. Denon. 1987. New distribution of
- 20 *Scutellonema bradys* (Tylenchida: Hoplolaiminae) in the Caribbean: the case of the French Antilles.
- 21 Mededlingen van de Faculteit Landbouwwetenschappen, Rijksuniversiteit (Gent) 52(2a): 617-624.
- Kevan, P.G., T.M. Laverty, and H.A. Denmark. 1990. Association of *Varroa jacobsoni* with organisms
 other than honeybees and implications for its dispersal. Bee World 71(3): 119-121.
- KFS. 2004. "*Plagionotus christophi* (Kraatz)." Insect. Nature. Korea Forest Service. Retrieved June 2007,
 from

26 http://www.nature.go.kr/insect/specimen/results_read.jsp?i_sp_no=YNUE0211152045&returnUrl=

- %2Finsect%2Fspecimen%2Fresults_list.jsp%3Ffamily_id%3D%26size%3D10%26org_cd%3DYNUE%26
 order_cd%3D%26insect_cd%3D%26start%3D1097.
- Kim, I.-S., K.-J. Hong, M.-J. Han, and M.-H. Lee. 1997. Survey on the occurrence of quarantine pests for
 export in major non-astringent persimmon (*Diospyros kaki*; Thunb.) production areas in Korea. RDA
- 31 Journal of Crop Protection 39(2): 67-71.

- 1 Kim, T.-S., M.-S. Kwon, B.-S. Park, and H.-G. Park. 2002. Development of hot pepper lines resistant to
- oriental tobacco budworm (*Heliothis assulta*) by transformation of modified cry1Ac gene. Journal of
 the Korean Society for Horticultural Science 43(1): 34-38.
- 4 Kinsey, G.C. 2002. *Phoma leveillei*. IMI Descriptions of Fungi and Bacteria Set 151: Number 1502.
- Kious, W.J. and R.I. Tilling. 1996. This Dynamic Earth: The Story of Plate Tectonics. Washington, D.C.: U.S.
 Geological Survey.
- Kishinami, C.H. 2001. Mammals, pp. 17-20. *In* G.W. Staples and R.H. Cowie (eds.). Hawai'i's Invasive
 Species. Honolulu: Mutual Publishing/Bishop Museum Press.
- 9 Knihinicki, D.K. and C.H.W. Flechtmann. 1999. A new species of spider mite, Oligonychus calicicola
- 10 (Acari: Tetranychidae), damaging date fruit, *Phoenix dactylifera* L. (Arecaceae), in Australia.
- 11 Australian Journal of Entomology 38(3): 176-178.
- 12 Konstantinova, G.M. 1976. Coccids pests of apple. Zashchita Rastenii 1976(12): 49-50.
- 13 Konstantinova, G.M. and N.A. Gura. 1986. Harmful coccids (Homoptera: Coccinea) and their quarantine
- importance. Bolletino del Laboratorio di Entomologia Agraria 'Filippo Silvestri', Portici
 43(Supplement): 161-165.
- Korytkowski G., C. and D. Ojeda Peña. 1968. Especies del genero *Anastrepha* Schiner 1868 en el nor oeste Peruano. Revista Peruana de Entomologia 11(1): 32-70.
- Kosciuk, J. 2007. Port procedures (conference call: June 14, 2007). U.S. Department of Homeland
 Security Customs and Border Protection.
- Kosztarab, M. 1996. Scale Insects of Northeastern North America: Identification, Biology, and
 Distribution (Virginia Museum of Natural History Special Publication No. 3). Martinsville: Virginia
- 22 Museum of Natural History.
- Kraus, B. and R.E. Page, Jr. 1995. Effect of *Varroa jacobsoni* (Mesostigmata: Varroidae) on feral *Apis mellifera* (Hymenoptera: Apidae) in California. Environmental Entomology 24(6): 1473-1480.
- Kraus, F. 2003. Invasion pathways for terrestrial vertebrates, pp. 68-92. *In* G.M. Ruiz and J.T. Carlton
 (eds.). Invasive Species: Vectors and Management Strategies. Washington, D.C.: Island Press.
- 27 Krushelnycky, P. 2006. "*Linepithema humile*" Global Invasive Species Database. Invasive Species
- 28 Specialist Group (ISSG). Retrieved May 2007, from
- 29 http://www.issg.org/database/species/ecology.asp?si=127&fr=1&sts=sss
- Krushelnycky, P.D., L.L. Loope, and N.J. Reimer. 2005. The ecology, policy, and management of ants in
 Hawai'i. Proceedings of the Hawai'ian Entomological Society 37: 1-25.

- Kubán, V. 2004. "*Melanophila cuspidata* (Klug 1829)." Fauna Europaea, vers. 1.3. Retrieved June 2007,
 from http://www.faunaeur.org/full results.php?id=101865.
- Kukhtina, A.V. 1970. Oriental citrus scale (*Unaspis yanonensis* Kuw.), pp. 84-85. In N.N. Shutova (ed.). A
 Handbook of Pests, Diseases, and Weeds of Quarantine Significance, 2nd ed. Moscow: Kolos Publ.
 [translated from Russian by Amerind Publ. Co., New Delhi, 1978].
- 6 Kulinich, O.A. and P.D. Orlinskii. 1998. Distribution of conifer beetles (Scolytidae, Curculionidae,
- Cerambycidae) and wood nematodes (*Bursaphelenchus* spp.) in European and Asian Russia. EPPO
 Bulletin 28(1/2): 39-52.
- 9 Kwon, G.-M. and M.-J. Han. 2003. Scale insects (Sternorrhyncha) occurred on fruit trees in Korea. Korean
 10 Journal of Applied Entomology 42(4): 279-288.
- Lai, P.Y., Tamashiro M., J.R. Yates, N.Y. Su, J.K. Fujii, and R.H. Ebesu. 1983. Living plants in Hawai'i
 attacked by *Coptotermes formosanus*. Proceedings of the Hawai'ian Entomological Society 24(2/3):
- 13 283-286.
- Lamborot, L., M.A. Guerrero, and J.E. Araya. 1999. Lepidopterans associated with quinoa (*Chenopodium quinoa* Willdenow), in the central zone of Chile. Boletin de Sanidad Vegetal, Plagas 25(2): 203-207.
- Larraín S., P. 1996. Biologia de *Copitarsia turbata* (Lep. Noctuidae) bajo ambiente controlado.
 Agricultura Técnica 56(3): 220-223.
- Leblanc, L. and R. Putoa. 2000. Fruit flies in French Polynesia and Pitcairn Islands. Secretariat of the
 Pacific Community Plant Protection Service Pest Advisory Leaflet No. 29.
- 20 Lee, H.-K., C.-N. Woo, S.-B. Namkoong, Y.-S. Seo, J.-H. La, Y.-I. Kim, K.-G. Kim, and B.-K. Kim. 2000.
- Quarantine pest occurrence in exporting pear fruits (*Pyrus pyrifolia* Nakai cv. Whangkeumbae) during
 cold storage. Korean Journal of Horticultural Science & Technology 18(1): 22-27.
- Lee, J.C., S.L. Smith, and S.J. Seybold. 2005. Mediterranean pine engraver. USDA Forest Service Pest Alert
 No. R5-PR-016.
- Lee, K.-C., C.-G. Park, H.Y. Choo, D.W. Lee, K.-S. Woo, and C.-H. Kang. 2002. Occurrence of Japanese gall forming thrips, *Ponticulothrips diospyrosi* Haga et Okajima (Thysanoptera: Phlaeothripidae) in Korea.
 Korean Journal of Applied Entomology 41(1): 1-4.
- Lee, S.-B., B.-K. Chung, H.-I. Jang, K.-H. Kim, and Y.-M. Choi. 1995. Incidence of soil-borne diseases in
 apple orchards in Korea. Korean Journal of Plant Pathology 11(2): 132-138.
- Lesne, P. 1900. Revision des Coléoptères de la famille des Bostrychides, 4^e Mémoire. Annales de la
 Société Entomologique de France 69: 473-639.

- 1 Levin, P. 2006. Statewide Strategic Control Plan for Apple Snail (*Pomacea canaliculata*) in Hawai'i.
- 2 Wailuku, HI: Hawai'i Land Restoration Institute.
- Levine, J.M., M. Vilà, C.M. D'Antonio, J.S. Dukes, K. Grigulis, and S. Lavorel. 2003. Mechanisms
 underlying the impacts of exotic plant invasions. Proceedings of the Royal Society of London B 270:
 775-781.
- Li, N.C., M.Z. Fan, Y.L. Guo, K.S. Wang, and L.Q. Cheng. 1989. Tests on fumigating against chestnut seed
 pests. Forest Pest and Disease (1): 28-30.
- Liberman Cruz, M. 1986. The environmental impact of present-day land use in the southern Bolivian
 plateau with emphasis on the cultivation of *Chenopodium quinoa* Willd. Rivista di Agricoltura
 Subtropicale e Tropicale 80(4): 509-538.
- Lieberz, S.M. 2005. Germany citrus trade data 2005. USDA Foreign Agricultural Service GAIN Report No.
 GM5039.
- Liedo, P. and J.R. Carey. 1996. Demography of fruit flies and implications to action programs, pp. 299-
- 308. *In* B.A. McPheron and G.J. Steck (eds.). Fruit Fly Pests: A World Assessment of their Biology and
 Management. Delray Beach, FL: St. Lucie Press.
- Lim, T.-K. and S. Sangchote. 2003. Diseases of mangosteen, pp. 365-372. In R. Ploetz (ed.). Diseases of
 Tropical Fruit Crops. Wallingford, U.K.: CABI Publ.
- Liu, Y.-C. and M.-Y. Lin. 2001. The development, longevity, fecundity and population parameters of
 Bactrocera tau (Diptera: Tephritidae) on various host fruits and artificial diet, and the female's
 oviposition behavior. Formosan Entomologist 21(3): 221-236.
- Löbl, I. and A. Smetana (eds.). 2006. Catalogue of Palaearctic Coleoptera. Vol. 3. Scarabaeoidea,
 Scirtoidea, Dascilloidea, Buprestoidea, Byrrhoidea. Stenstrup, Denmark: Apollo Books.
- Lodge, D.M. and K. Shrader-Frechette. 2003. Nonindigenous species: ecological explanation,
 environmental ethics, and public policy. Conservation Biology 17(1): 31-37.
- Loganathan, M. and S. Suresh. 2001. A record of mealybug, *Planococcus lilacinus* (Cockrell) [sic]
 (Pseudococcidae: Hemiptera) on cauliflower. Insect Environment 7(1): 11-12.
- Loope, L. and E. VanGelder. 2005. Appendix E: Tropical Working Group report—invasive species. Pacific
 Island Network Vital Signs Monitoring Plan: Phase III Report. U.S. Department of the Interior National
 Park Service.
- 30 Loope, L.L. 1998. Hawai'i and the Pacific islands, pp. 747-774. In M.J. Mac, P.A. Opler, C.E. Puckett
- Haecker, and P.D. Doran (eds.). Status and Trends of the Nation's Biological Resources. Vol. 2.
- 32 Reston, VA: U.S. Department of the Interior, U.S. Geological Survey.

- Luo, C., H. Wu, W. Fang, D. He, H. He, and J. Ding. 1994. Control of *Ceroplastes japonicus* by spreading
 insecticide on twigs and branches of jujube trees. Plant Protection 20(4): 32-33.
- Ma, J. and H. Bai. 2004. The main pests in the pomegranate producing areas of Sichuan Province and
 their integrated control. South China Fruits 33(5): 70-71.
- Mack, M.C. and C.M. D'Antonio. 1998. Impacts of biological invasions on disturbance regimes. Trends in
 Ecology & Evolution 13(5): 195-198.
- Mack, R.N. and W.M. Lonsdale. 2001. Humans as global plant dispersers: getting more than we
 bargained for. BioScience 51(2): 95-102.
- Mack, R.N., D. Simberloff, W.M. Lonsdale, H. Evans, M. Clout, and F.A. Bazzaz. 2000. Biotic invasions:
 causes, epidemiology, global consequences, and control. Ecological Applications 10(3): 689-710.
- Magnacca, K.N. and B.N. Danforth. 2006. Evolution and biogeography of native Hawai'ian *Hylaeus* bees
 (Hymenoptera: Colletidae). Cladistics 22(5): 393-411.
- Maison, P. and P. Pargade. 1967. Le piegeage sexuel de l'Eudemis au service de l'avertissement agricole.
 Phytoma (19): 9-13.
- Maity, D.K., A.K. Sahoo, and S.K. Mandal. 1998. Evaluation of laboratory hosts for rearing and mass
 multiplication of *Planococcus minor* (Maskell) (Pseudococcidae: Hemiptera). Environmental Ecology
 16(3): 530-532.
- Mani, M. 1995. Studies on the natural enemies of oriental mealybug, *Planococcus lilacinus* (Ckll.)
 (Homoptera: Pseudococcidae) in India. Journal of Entomological Research 19(1): 61-70.
- 20 Manson, D.C.M. 1980. Recent interceptions of significance. Weta 3(2): 23.
- Marín Acosta, J.C. 1973. Lista preliminar de plagas de Annonaceae, nispero (*Achras zapota* L.) y guayaba
 (*Psidium guajava* L.) en Venezuela. Agronomia Tropical 23(2): 205-216.
- Martin, J.H. and G.W. Watson. 1998. *Aleurodicus pulvinatus* (Maskell) (Homoptera: Aleyrodidae), and its
 emergence as a pest of coconut in the Caribbean. Journal of Natural History 32(1): 85-98.
- 25 Martin Kessing, J.L. and R.F.L. Mau. 1993. "Aleurodicus dispersus (Russell)." Crop Knowledge Master.
- 26 Honolulu: University of Hawai'i, Department of Entomology. Retrieved May 2007, from
- 27 http://www.extento.hawaii.edu/kbase/Crop/Type/a_disper.htm
- 28 Martinez de los A., M. and M. Suris. 1998. Biology of *Planococcus minor* Maskell (Homoptera:
- 29 Pseudococcidae) under laboratory conditions. Revista de Proteccion Vegetal 13(3): 199-201.
- 30 McGregor, A.M. 2004. An Economic Evaluation of the Hawai'i Fruit Fly Area-Wide Pest Management
- 31 Program: An Interim Report. Suva, Fiji: Trade and Development Office.

- 1 McNeely, J.A. 2006. As the world gets smaller, the chances of invasion grow. Euphytica 148(1/2): 5-15.
- 2 Mead, F.W. 1987. Bureau of Nematology. Tri-ology Technical Report 26(1): 5-6.
- 3 Meijerman, L. and S.A. Ulenberg. 2000. Arthropods of Economic Importance: Eurasian Tortricidae.
- 4 Zoological Museum Amsterdam (University of Amsterdam);
- 5 http://ip30.eti.uva.nl/bis/tortricidae.php?menuentry=inleiding.
- 6 Meissner, H., A. Lemay, T. Kalaris, J. Vilá, R. Duncan, R. Olive, and B. Parker. 2003. Mexican Border Risk
- Analysis. Raleigh, N.C.: USDA-APHIS-PPQ, Center for Plant Health Science and Technology, Plant
 Epidemiology and Risk Analysis Laboratory.
- 9 Metcalf, R.L. and R.A. Metcalf. 1993. Destructive and Useful Insects: Their Habits and Control, 5th ed.
 10 New York: McGraw-Hill, Inc.
- 11 Michener, C.D. 2007. The Bees of the World, 2nd ed. Baltimore, MD: Johns Hopkins University Press.
- 12 Miller, D.R. and J.A. Davidson. 1998. A new species of armored scale (Hemiptera: Coccoidea:
- 13 Diaspididae) previously confused with *Hemiberlesia diffinis* (Newstead). Proceedings of the
- 14 Entomological Society of Washington 100(2): 193-201.
- 15 Miller, D.R., G.L. Miller, and G.W. Watson. 2002. Invasive species of mealybugs (Hemiptera:
- Pseudococcidae) and their threat to U.S. agriculture. Proceedings of the Entomological Society of
 Washington 104(4): 825-836.
- 18 Miller, S. and A. Holt. 1992. The Alien Pest Species Invasion in Hawai'i: Background Study and
- Recommendations for Interagency Planning. Honolulu: The Nature Conservancy of Hawai'i/Natural
 Resources Defense Council.
- Moleas, T. 1988. Lobesia botrana Den. et Schiff. (Tortricidae-Lepidoptera), a potential danger to kiwifruit
 (Actinidia chinensis Planchon). Informatore Fitopatologico 38(12): 71-73.
- 23 Molina, R.M.S., V. Fronza, and J.R.P. Parra. 2005. Seleção de *Trichogramma* spp., para o controle de
- Ecdytolopha aurantiana, com base na biologia e exigências térmicas. Revista Brasileira de
 Entomologia 49(1): 152-158.
- Monaco, T.J., S.C. Weller, and F.M. Ashton. 2002. Weed Science: Principles and Practices, 4th ed. New
 York: John Wiley & Sons.
- 28 Montoya, P., P. Liedo, B. Benrey, J. Cancino, J.F. Barrera, J. Sivinski, and M. Aluja. 2000. Biological control
- 29 of *Anastrepha* spp. (Diptera: Tephritidae) in mango orchards through augmentative releases of
- 30 Diachasmimorpha longicaudata (Ashmead) (Hymenoptera: Braconidae). Biological Control 18(3):
- 31 216-224.

- 1 Nandihalli, B.S. and J.-H. Lee. 1995a. Effect of host food plants on the biology of the host, *Helicoverpa*
- *assulta* (Guenée), and its parasitoid, *Campoletis chlorideae* Uchida. Advances in Agricultural Research
 in India (3): 22-32.
- 4 Nandihalli, B.S. and J.-H. Lee. 1995b. Seasonal occurrence of *Campoletis chlorideae* Uchida and its
 5 control efficacy on the oriental tobacco budworm, *Helicoverpa assulta* (Guenée), in tobacco fields in
 6 Suwon. Korean Journal of Applied Entomology 34(2): 147-153.
- Narayanan, E.S. and H.N. Batra. 1960. Fruit Flies and Their Control. New Delhi: Indian Council of
 Agricultural Research.
- 9 Nardi, G. 2004. "*Xylothrips flavipes* (Illiger 1801)." Fauna Europaea, vers. 1.3. Retrieved June 2007, from
 10 http://www.faunaeur.org/full_results.php?id=101095.
- 11 NASS. 2006a. "Hawai'i Fruits: Annual Summary." Honolulu: Hawai'i Field Office. USDA National
- 12 Agricultural Statistics Service. Retrieved February 2007, from
- 13 http://www.nass.usda.gov/hi/fruit/fruit.pdf.
- 14 NASS. 2006b. "Statistics of Hawai'i Agriculture 2005." Honolulu: Hawai'i Field Office. USDA National
- 15 Agricultural Statistics Service. Retrieved February 2007, from
- 16 http://www.nass.usda.gov/hi/stats/t_of_c.htm.
- NASS. 2007. Noncitrus fruits and nuts: 2006 preliminary summary. USDA National Agricultural Statistics
 Service No. FrNt 1-3 (07).
- Nasu, Y., Y. Arita, M. Kimura, and A. Ogata. 2004. Some lepidopterous pests of eucalyptus trees from
 Japan. Japanese Journal of Applied Entomology and Zoology 48(2): 123-133.
- Naylor, R.L., S.L. Williams, and D.R. Strong. 2001. Aquaculture—a gateway for exotic species. Science
 294: 1655-1656.
- Neal, M.C. 1965. In Gardens of Hawai'i, rev. ed. (B.P. Bishop Museum Special Publication 50). Honolulu:
 Bishop Museum Press.
- NISC. 2001. Meeting the Invasive Species Challenge: Management Plan. National Invasive Species
 Council.
- 27 NISC. 2006. "Invasive Species Definition Clarification and Guidance White Paper." National Invasive
- 28 Species Council. Retrieved November 2006, from
- 29 http://www.invasivespeciesinfo.gov/docs/council/isacdef.pdf
- 30 Nishida, G.M. 2002. "Bishop Museum Hawai'ian Arthropod Checklist [Version: 9 April 2002]." Honolulu:
- 31 Bishop Museum. Retrieved 15 June, 2007, from
- 32 http://www2.bishopmuseum.org/HBS/checklist/query.asp?grp=Arthropod

- 1 Norrbom, A.L. 2003. "Anastrepha striata Schiner." Fruit Fly (Diptera: Tephritidae) Taxonomy Pages. The
- 2 Diptera Site. USDA-ARS Systematic Entomology Laboratory. Retrieved March 2007, from
- 3 http://www.sel.barc.usda.gov/diptera/tephriti/Anastrep/striata.htm.
- 4 Norrbom, A.L. and K.C. Kim. 1988. A list of the reported host plants of the species of *Anastrepha* 5 (Diptera: Tephritidae) (APHIS 81-52). USDA-APHIS-PPQ.
- 6 NRC. 2002. Predicting Invasions of Nonindigenous Plants and Plant Pests. Washington, D.C.: National
 7 Academies Press.
- O'Bannon, J.H. and L.W. Duncan. 1990. *Scutellonema* species as crop damaging parasitic nematodes.
 Florida Department of Agriculture & Consumer Services, Division of Plant Industry Nematology
 Circular No. 179.
- 11 Oboyski, P.T., J.W. Slotterback, and P.C. Banko. 2004. Differential parasitism of seed-feeding *Cydia*
- 12 (Lepidoptera: Tortricidae) by native and alien wasp species relative to elevation in subalpine *Sophora*
- 13 (Fabaceae) forests on Mauna Kea, Hawai'i. Journal of Insect Conservation 8(2/3): 229-240.
- Ogbuji, R.O. 1983. Nematode damage to crops affects decision making of the Nigerian farmer and
 consumer. GeoJournal 7(3): 279-282.
- OGTR. 2002. "The Biology and Ecology of Cotton (*Gossypium hirsutum*) in Australia." Australian
 Government Department of Health and Ageing, Office of the Gene Technology Regulator. Retrieved
 March 2007, from http://www.ogtr.gov.au/pdf/ir/biologycotton.pdf
- 19 Ohashi, O.S., R. Dohara, R.A. Zucchi, and D.N.A. Canal. 1997. Ocorrência de *Anastrepha obliqua*
- 20 (Macquart) (Diptera:Tephritidae) em acerola *Malpighia punicifolia* L. no Estado do Pará. Anais da
- 21 Sociedade Entomológica do Brasil 26(2): 389-390.
- Ohno, S. 1990. The Scolytidae and Platypodidae (Coleoptera) from Borneo found in logs at Nagoya port
 I. Research Bulletin of the Plant Protection Service, Japan (26): 83-94.
- 24 Oishi, D. 2007. HDOA port procedures (conference call: June 14, 2007).
- Okadome, T. 1962. Morphological characters of the Japanese trypetid-larvae (I) (Diptera: Trypetidae).
 Publications of the Entomological Laboratory, Osaka Prefecture University (7): 43-48.
- Olckers, T. 1999. Introduction, pp. 1-2. *In* T. Olckers and M.P. Hill (eds.). Biological Control of Weeds in
 South Africa (1990-1998) (African Entomology Memoir No. 1). Entomological Society of Southern
 Africa.
- Onodera, K. 1998. Effective control of cabbage army worm, *Mamestra brassicae*, on sugarbeet. Bulletin
 of Hokkaido Prefectural Agricultural Experiment Stations (75): 81-87.

1 Ooi, P.A.C., A. Winotai, and J.E. Peña. 2002. Pests of minor tropical fruits, pp. 315-330. *In* J.E. Peña, J.L.

- Sharp, and M. Wysoki (eds.). Tropical Fruit Pests and Pollinators: Biology, Economic Importance,
 Natural Enemies and Control. Wallingford, U.K.: CAB International.
- Ooka, J. and B. Brennan. 2000. "Crop Profile for Taro in Hawai'i." USDA Crop Profiles. Retrieved July
 2007, from http://www.ipmcenters.org/cropprofiles/docs/hitaro.html
- OTA. 1993. Harmful Non-Indigenous Species in the United States (U.S. Congress Office of Technology
 Assessment OTA-F-565). Washington, D.C.: U.S. Government Printing Office.
- Ozawa, T., A. Ohwaki, and K. Okumura. 2003. Isolation and characterization of diazotrophic bacteria
 from the surface-sterilized roots of some legumes. Scientific Report of the Graduate School of
 Agriculture and Biological Sciences, Osaka Prefecture University 55: 29-36.
- Palomar, M.K., R.P. Gloria, and C.M. Napiere. 1983. Incidence, symptom development and transmission
 of taro feathery mosaic disease. Annals of Tropical Research 5(3/4): 102-109.
- Park, D.H., Y.S. Kim, S.G. Heu, I.S. Myung, and C.-K. Lim. 1998a. Bacterial soft rot of pepper caused by
 Erwinia carotovora subsp. *carotovora*. Korean Journal of Plant Pathology 14(6): 738-740.
- Park, J.-D., S.-G. Lee, C.-S. Kim, and B.-K. Byun. 1998b. Bionomics of the oak nut weevil, *Mechoris ursulus* (Roelofs) (Coleoptera: Attelabidae) and the insect pests of the acorn in Korea. FRI Journal of Forest
 Science (57): 151-156.
- Pasek, J.E. 2000. Pest Risk Assessment for Importation of Solid Wood Packing Materials into the United
 States. USDA-APHIS/USDA Forest Service.
- Paul, I., A.S. van Jaarsveld, L. Korsten, and V. Hattingh. 2005. The potential global geographical
 distribution of citrus black spot caused by *Guignardia citricarpa* (Kiely): likelihood of disease
 establishment in the European Union. Crop Protection 24(4): 297-308.
- Peck, S.B., P. Wigfull, and G. Nishida. 1999. Physical correlates of insular species diversity: the insects of
 the Hawai'ian Islands. Annals of the Entomological Society of America 92(4): 529-536.
- Pemberton, C.E. 1964. Highlights in the history of entomology in Hawai'i 1778-1963. Pacific Insects 6(4):
 689-729.
- Pfeiffer, D.G. 1997. Deciduous fruit trees, pp. 293-322. *In* Y. Ben-Dov and C.J. Hodgson (eds.). Soft Scale
 Insects: Their Biology, Natural Enemies and Control (World Crop Pests, Vol. 7B). Amsterdam: Elsevier
 Sci. Publ. B.V.
- 30 Pimentel, D., L. Lach, R. Zuniga, and D. Morrison. 2000. Environmental and economic costs of
- nonindigenous species in the United States. BioScience 50(1): 53-65.

- 1 Pimentel, D., S. McNair, J. Janecka, J. Wightman, C. Simmonds, C. O'Connell, E. Wong, L. Russel, J. Zern,
- T. Aquino, and T. Tsomondo. 2001. Economic and environmental threats of alien plant, animal, and
 microbe invasions. Agriculture, Ecosystems & Environment 84(1): 1-20.
- 4 Pinese, B. and R. Elder. 2004. "Spider mite & two-spotted mite in bananas." DPI&F Note. Queensland
- 5 Department of Primary Industries and Fisheries. Retrieved March 2007, from
- 6 http://www2.dpi.qld.gov.au/horticulture/5514.html
- Plaza, P., J. Usall, N. Teixidó, and I. Viñas. 2004. Effect of water activity and temperature on competing
 abilities of common postharvest citrus fungi. International Journal of Food Microbiology 90(1): 75-82.
- Poitout, S. and R. Bues. 1976. The incidence of adult migration in relation to the degree and structural
 variability of genetic heterogeneity in natural populations of Lepidoptera Noctuidae. Annales de
 Zoologie, Ecologie Animale 8(1): 69-81.
- 12 PRF. 2007. Export Certification Project (EXCERPT) Database. Purdue Research Foundation.
- Price, J.P. 2004. Floristic biogeography of the Hawai'ian Islands: influences of area, environment and
 paleogeography. Journal of Biogeography 31(3): 487-500.
- Raabe, R.D., I.L. Conners, and A.P. Martinez. 1981. Checklist of plant diseases in Hawai'i. HITAHR/CTAHR
 University of Hawai'i Information Text Series No. 022.
- 17 Rabaglia, R.J., S.A. Dole, and A.I. Cognato. 2006. Review of American Xyleborina (Coleoptera:
- 18 Curculionidae: Scolytinae) occurring north of Mexico, with an illustrated key. Annals of the 19 Entomological Society of America 99(6): 1034-1056.
- Rainwater, H.I. 1963. Agricultural insect pest hitchhikers on aircraft. Proceedings of the Hawai'ian
 Entomological Society 18(2): 303-309.
- Ram, K.T., P.S. Hugar, Somasekhar, and B.V. Patil. 1997. Record of *Conogethes punctiferalis* (Guenée) on
 grapes. Pest Management in Horticultural Ecosystems 3(1): 37.
- Raut, S.K. and G.M. Barker. 2002. *Achatina fulica* Bowdich and other Achatinidae as pests in tropical
 agriculture, pp. 55-114. *In* G.M. Barker (ed.). Molluscs as Crop Pests. Wallingford, UK: CAB
- 26 International.
- Ray, R.C. and V. Ravi. 2005. Post harvest spoilage of sweetpotato in tropics and control measures.
 Critical Reviews in Food Science and Nutrition 45(7): 623-644.
- Razowski, J. 2000. Tortricidae (Lepidoptera) collected in Taiwan, with description of one new genus and
 eight new species, and a comparison with some regional faunas. Zoological Studies 39(4): 319-327.

1 Reaser, J.K., L.A. Meyerson, Q. Cronk, M. De Poorter, L.G. Eldrege [sic], E. Green, M. Kairo, P. Latasi, R.N.

- 2 Mack, J. Mauremootoo, D. O'Dowd, W. Orapa, S. Sastroutomo, A. Saunders, C. Shine, S. Thrainsson,
- and L. Vaiutu. 2007. Ecological and socioeconomic impacts of invasive alien species. Environmental

4 Conservation 34(2): 1-14.

- Reddy, K.B., P.K. Bhat, and R. Naidu. 1997. Suppression of mealybugs and green scale infesting coffee
 with natural enemies in Karnataka. Pest Management and Economic Zoology 5(2): 119-121.
- 7 Reddy, K.B., C.B. Prakasan, P.K. Bhat, and A.C. Kumar. 1992. Establishment of *Leptomastix dactylopii*
- How. (Hym.: Encyrtidae) in Karnataka for control of *Planococcus citri* (Risso) (Hom.: Pseudococcidae)
 of coffee. Journal of Coffee Research 22(1): 37-44.
- Reichard, S.E. and P. White. 2001. Horticulture as a pathway of invasive plant introductions in the United
 States. BioScience 51(2): 103-113.
- 12 Rejmánek, M., D.M. Richardson, M.G. Barbour, M.J. Crawley, G.F. Hrusa, P.B. Moyle, J.M. Randall, D.
- Simberloff, and M. Williamson. 2002. Biological invasions: politics and the discontinuity of ecological
 terminology. Bulletin of the Ecological Society of America 83(2): 131-133.
- Reyes, C.P. and G.S. Rillon. 1994. Occurrence and succession of thrips fauna and their predators on
 irrigated, transplanted rice. Philippine Entomologist 9(3): 245-253.
- 17 Richardson, D.M., P. Pyšek, M. Rejmánek, M.G. Barbour, F.D. Panetta, and C.J. West. 2000.
 18 Naturalization and invasion of alien plants: concepts and definitions. Diversity and Distributions 6(2):
 19 93-107.
- 20 Robinson, G.S., P.R. Ackery, I.J. Kitching, G.W. Beccaloni, and L.M. Hernández. 2001. Hostplants of the
- 21 Moth and Butterfly Caterpillars of the Oriental Region. London: The Natural History Museum.
- Robinson, G.S., P.R. Ackery, I.J. Kitching, G.W. Beccaloni, and L.M. Hernández. 2007. HOSTS a database
 of the hostplants of the world's Lepidoptera. London: The Natural History Museum;
 http://www.nhm.ac.uk/entomology/hostplants/
- Rockwell, H.W., Jr. 2003. Summary of a Survey of the Literature on the Economic Impact of Aquatic
 Weeds. Flint, MI: Aquatic Ecosystem Restoration Foundation.
- Rodríguez, E., M. Campos, A.J. Sánchez Raya, and A. Peña. 2003. Effect of the combined treatment of
 insecticides and an attractant for the control of *Phloeotribus scarabaeoides*, a pest of Olea europea.
 Pest Management Science 59(3): 339-346.
- 30 Roehrich, R. and E. Boller. 1991. Tortricids in vineyards, pp. 507-514. *In* L.P.S. van der Geest and H.H.
- Evenhuis (eds.). Tortricid Pests: Their Biology, Natural Enemies and Control (World Crop Pests, Vol.
- 32 5). Amsterdam: Elsevier Sci. Publ. B.V.

1 Roessler, Y. 1989. Insecticidal bait and cover sprays, pp. 329-336. *In* A.S. Robinson and G. Hooper (eds.).

- Fruit Flies: Their Biology, Natural Enemies and Control (World Crop Pests, Vol. 3B). Amsterdam:
 Elsevier.
- Rojas, J.C., T.D. Wyatt, and M.C. Birch. 2001. Oviposition by *Mamestra brassicae* (L.) (Lep., Noctuidae) in
 relation to age, time of day and host plant. Journal of Applied Entomology 125(3): 161-163.
- Rosen, D. 1990. Biological control: selected case histories, pp. 497-505. *In* D. Rosen (ed.). Armored Scale
 Insects: Their Biology, Natural Enemies and Control (World Crop Pests, Vol. 4B). Amsterdam: Elsevier.
- Rosen, D. and P. DeBach. 1978. Diaspididae, pp. 78-128. *In* C.P. Clausen (ed.). Introduced parasites and
 predators of arthropod pests and weeds: a world review. USDA Agriculture Handbook No. 480.
- 10 Rost, M. 1997. *Trichogramma* for the biological control of the cabbage moth. Pflanzenschutz 13(2): 4.
- Rostaman. 1997. Pests and diseases of sandalwood in Kabupaten Kupang. Duta Rimba 23(209/210): 41 48.
- Rousseau, J., L. Blateyron, J.B. Drouillard, and N. Bonnet. 2005. Berry moth, mould and wine quality.
 Phytoma (587): 13-16.
- Ruiz, G.M., T.K. Rawlings, F.C. Dobbs, L.A. Drake, T. Mullady, A. Huq, and R.R. Colwell. 2000. Global
 spread of microorganisms by ships. Nature 408: 49-50.
- Russell, R.C. 1987. Survival of insects in the wheel bays of a Boeing 747B aircraft on flights between
 tropical and temperate airports. Bulletin of the World Health Organization 65(5): 659-662.
- 19 Saddler, G.S. 1994. *Burkholderia cepacia*. IMI Descriptions of Fungi and Bacteria Set 122: Number 1216.
- Sahoo, A.K., A.B. Ghosh, S.K. Mandal, and D.K. Maiti. 1999. Study on the biology of the mealybug,
 Planococcus minor (Maskell) Pseudococcidae: Hemiptera. Journal of Interacademicia 3(1): 41-48.
- Sakuma, T., H. Miyagawa, and H. Koganezawa. 1984. Effect of chloropicrin applied mechanically for
 controlling *Helicobasidium mompa*, the fungus causing apple violet root rot, and its evaluation using
 a susceptible plant, *Medicago sativa*. Bulletin of the Fruit Tree Research Station, C (11): 39-47.
- 25 Sala, O.E., F.S. Chapin III, J.J. Armesto, E. Berlow, J. Bloomfield, R. Dirzo, E. Huber-Sanwald, L.F.
- 26 Huenneke, R.B. Jackson, A. Kinzig, R. Leemans, D.M. Lodge, H.A. Mooney, M. Oesterheld, N.L. Poff,
- 27 M.T. Sykes, B.H. Walker, M. Walker, and D.H. Wall. 2000. Global biodiversity scenarios for the year
- 28 2100. Science 287: 1770-1774.
- 29 Salas, A.R. 2007. Brown Treesnake Monthly Reports. USDA-APHIS Wildlife Services.
- 30 Sammataro, D., U. Gerson, and G. Needham. 2000. Parasitic mites of honey bees: life history,
- 31 implications, and impact. Annual Review of Entomology 45: 519-548.

1	Sanford, M.T. 1998. Varroa resistance to fluvalinate: evaluating current status. APIS 16(4): 1-2.
2 3	Santacroce, N. 1993. Chile Technical Packet: Pre-clearance Inspection Guide for the Detection and Quarantine Action for Important Pests. USDA-APHIS-PPQ.
4	SAS Institute. 2007. "SAS Online Documentation (for version 9.1)." from http://www.sas.com/.
5 6	Scarpellini, J.R. and J.C.C. dos Santos. 1997. Chemical control of <i>Ecdytolopha aurantiana</i> Lima, 1927 (Lepidoptera – Olethreutidae) in a citrus orchard. Ecossistema 22: 27-28.
7	Schabel, H.G. 2006. Forest Entomology in East Africa: Forest Insects of Tanzania. Dordrecht: Springer.
8 9 10	Scheffer, S.J. and M.L. Lewis. 2001. Two nuclear genes confirm mitochondrial evidence of cryptic species within <i>Liriomyza huidobrensis</i> (Diptera: Agromyzidae). Annals of the Entomological Society of America 94(5): 648-653.
11 12 13	Schlosser, E. 1975. Role of saponins in antifungal resistance. III. Tomatin dependent development of fruit rot organisms on tomato fruits. Zeitschrift für Pflanzenkrankheiten und Pflanzenschutz 82(8/9): 476- 484.
14 15	Schmitt, R.C. 1998. Population, pp. 183-197. <i>In</i> S.P. Juvik and J.O. Juvik (eds.). Atlas of Hawai'i, 3rd ed. Honolulu: University of Hawai'i Press.
16 17 18	Schmitz, V., R. Roehrich, and J. Stockel. 1996. Dispersal of marked and released adults of <i>Lobesia botrana</i> in an isolated vineyard and the effect of synthetic sex pheromone on their movements. Journal International des Sciences de la Vigne et du Vin 30(2): 67-72.
19 20	Schmutterer, H. 1977. Other injurious Coccoidea, pp. 369-370. <i>In</i> J. Kranz, H. Schmutterer, and W. Koch (eds.). Diseases, Pests and Weeds in Tropical Crops. Berlin: Verlag Paul Parey.
21 22	Schneider, W.D., M.O. Harris, and J.R. Miller. 1985. Onion maggot feeding and development on heterogeneous sections of the onion bulb. Entomologia Experimentalis et Applicata 38(2): 151-155.
23 24	Schreiner, I.H. 1991. Sources of new insects established on Guam in the post World War II period. Micronesica Supplement 3: 5-13.
25 26	Schubert, T.S. and X. Sun. 2003. Bacterial citrus canker. Florida Department of Agriculture & Consumer Services, Division of Plant Industry Plant Pathology Circular No. 377.
27 28	Schwartz, R.E., L.C. Knorr, and M. Prommintara. 1973. Presence of citrus greening and its psylla vector in Thailand. FAO Plant Protection Bulletin 21(6): 132-138.
29 30 31	Seymour, C.P. and H.C. Burnett. 1982. Black spot of citrus, <i>Guignardia citricarpa</i> (<i>Phyllostictina citricarpa</i>). Florida Department of Agriculture & Consumer Services, Division of Plant Industry Plant Pathology Circular No. 239.

- 1 Sharma, N., U. Verma, and P. Awasthi. 2006. A combination of the yeast *Candida utilis* and chitosan
- 2 controls fruit rot in tomato caused by *Alternaria alternata* (Fr.) Keissler and *Geotrichum candidum*
- Link ex Pers. Journal of Horticultural Science and Biotechnology 81(6): 1052-1056.
- Sharp, J.L. and H. Picho Martinez. 1990. Hot-water quarantine treatment to control fruit flies in mangoes
 imported into the United States from Peru. Journal of Economic Entomology 83(5): 1940-1943.
- Sharp, J.L., M.T. Ouye, S.J. Ingle, and W.G. Hart. 1989a. Hot-water quarantine treatment for mangoes
 from Mexico infested with Mexican fruit fly and West Indian fruit fly (Diptera: Tephritidae). Journal of
- 8 Economic Entomology 82(6): 1657-1662.
- 9 Sharp, J.L., M.T. Ouye, S.J. Ingle, W.G. Hart, H.W.R. Enkerlin, H.H. Celedonio, J. Toledo, L. Stevens, E.
- 10 Quintero, F.J. Reyes, and A. Schwarz. 1989b. Hot-water quarantine treatment for mangoes from the
- 11 state of Chiapas, Mexico, infested with Mediterranean fruit fly and *Anastrepha serpentina*
- 12 (Wiedemann) (Diptera: Tephritidae). Journal of Economic Entomology 82(6): 1663-1666.
- Shimabukuro, B. 2004. Maui in a bottle: the Valley Island's vineyards and winery are coming of age.
 Honolulu Star-Bulletin, July 28, 2004.
- Shiraki, T. 1952. Catalogue of injurious insects in Japan (exclusive of animal parasites). Economic and
 Scientific Section Natural Resource Division Preliminary Study No. 71. Vol. III. Tokyo: General
 Headquarters, Supreme Commander for the Allied Powers.
- Shukla, R.P. and P.L. Tandon. 1984. Use of insecticides for the control of *Planococcus pacificus* Cox, a
 mealy bug on custard apple. Entomon 9(3): 181-183.
- Silva, Q.M.A.E., R.D. Cavalcante, M.L.S. Cavalcante, and Z.B. de Castro. 1977. The cashew scale –
 Pseudaonidia trilobitiformis Green (Hom. Diaspididae) in the State of Ceara, Brazil. Fitossanidade
 2(1): 19.
- Simberloff, D. 1995. Why do introduced species appear to devastate islands more than mainland areas?
 Pacific Science 49(1): 87-97.
- 25 Simmonds, H.W. 1936. Fruit fly investigations, 1935. Fiji Department of Agriculture Bulletin (19): 1-18.
- Simon, C. 1987. Hawai'ian evolutionary biology: an introduction. Trends in Ecology & Evolution 2(7):
 175-178.
- Simon, M. 2006a. Air Force data for pest interceptions on cargo arriving in the United States from 2003
 to 2006.
- Simon, M. 2006b. Telephone communication regarding the military section of the Hawai'i pathway riskassessment.

- Sinden, J., R. Jones, S. Hester, D. Odom, C. Kalisch, R. James, and O. Cacho. 2004. The economic impact
 of weeds in Australia. CRC for Australian Weed Management Technical Series No. 8.
- Singh, P. and R.S. Bhandari. 1987. Insect pests of *Acacia tortilis* in India. Indian Forester 113(11): 734743.
- Singh Rathore, M.P. 1995. Insect pests in agroforestry. International Centre for Research in Agroforestry
 Working Paper No. 70.
- Sivanesan, A. and J.M. Waller. 1974. *Venturia inaequalis*. CMI Descriptions of Pathogenic Fungi and
 Bacteria Set 41: Number 401.
- 9 Sivinski, J.M. 1996. The past and potential of biological control of fruit flies, pp. 369-375. *In* B.A.
- McPheron and G.J. Steck (eds.). Fruit Fly Pests: A World Assessment of their Biology and
 Management. Delray Beach, FL: St. Lucie Press.
- Sloane, J.A. 2007. Origin of foreign ship arrivals at Pearl Harbor Naval Base from January 1, 2003 to May
 20, 2007.
- Smith, A. and I.D. Carter. 1984. International transportation of mosquitoes of public health importance,
 pp. 1-21. *In* M. Laird (ed.). Commerce and the Spread of Pests and Disease Vectors. New York:
 Praeger Publishers.
- Smith, C. 1998. "Hawai'ian Alien Plant Studies." Honolulu: University of Hawai'i Botany Department.
 Retrieved May, 2007, from http://www.botany.hawaii.edu/faculty/cw_smith/aliens.htm.
- 19 Smith, C.W. 1985. Impact of alien plants on Hawai'i's native biota, pp. 180-250. *In* C.P. Stone and J.M.
- Scott (eds.). Hawai'i's Terrestrial Ecosystems: Preservation and Management. Honolulu: Cooperative
 National Park Resources Studies Unit/University of Hawai'i.
- Smith, D. and J.E. Peña. 2002. Tropical citrus pests, pp. 57-101. In J.E. Peña, J.L. Sharp, and M. Wysoki
 (eds.). Tropical Fruit Pests and Pollinators: Biology, Economic Importance, Natural Enemies and
- 24 Control. Wallingford, U.K.: CAB International.
- Smithers, C.N. 1998. A species list and bibliography of the insects recorded from Norfolk Island.
 Technical Reports of the Australian Museum (13): 1-55.
- Sommeijer, M.J. 1975. Outbreaks and new records: *Anastrepha bahiensis* in Trinidad. FAO Plant
 Protection Bulletin 23(1): 26-27.
- Sonan, J. 1939. Insects injurious to the seeds of tea plants. Formosan Agricultural Review 35(1): 38-45.

- Song, J.H., A.W. Meats, K.Z. Riu, and G.A.C. Beattie. 2006. Optimum sample size and spatial dispersion of
 red scale, *Aonidiella aurantii* on an orange orchard in Australia. Journal of Asia-Pacific Entomology
 9(1): 49-54.
- SPC. 2002a. "Pacific Fruit Fly Web: Species Profiles." Secretariat of the Pacific Community. Retrieved
 June 2007, from http://www.spc.int/pacifly/
- SPC. 2002b. "Regional Management of Fruit Flies in the Pacific." Secretariat of the Pacific Community.
 Retrieved May 2007, from http://www.spc.int/pacifly/Project_docs/Project_description.htm
- 8 Spears, B.M. 2007. Notes from April 2007 trip to Hawai'i and Guam.
- Stanaway, M.A., M.P. Zalucki, P.S. Gillespie, C.M. Rodriguez, and G.V. Maynard. 2001. Pest risk
 assessment of insects in sea cargo containers. Australian Journal of Entomology 40(2): 180-192.
- Staples, G.W. 2001. Plants, pp. 76-99. *In* G.W. Staples and R.H. Cowie (eds.). Hawai'i's Invasive Species.
 Honolulu: Mutual Publishing/Bishop Museum Press.
- Staples, G.W. and R.H. Cowie (eds.). 2001. Hawai'i's Invasive Species. Honolulu: Mutual
 Publishing/Bishop Museum Press.
- Staples, G.W., D.R. Herbst, and C.T. Imada. 2000. Survey of invasive or potentially invasive cultivated
 plants in Hawai'i. Bishop Museum Occasional Papers (65): 1-35.
- Staples, G.W., D.R. Herbst, and C.T. Imada. 2006. New Hawai'ian plant records for 2004. Bishop Museum
 Occasional Papers (88): 6-9.
- Steel, R.G.D., J.H. Torrie, and D.A. Dickey. 1997. Principles and Procedures of Statistics: A Biometrical
 Approach. New York: McGraw-Hill.
- Steene, F. van de. 1995. Evolution of the occurrence and control of insect pests in Brussels sprouts over
 the last decade. Parasitica 51(2/3): 103-113.
- Stone, C.P. 1985. Alien animals in Hawai'i's native ecosystems: toward controlling the adverse effects of
 introduced vertebrates, pp. 251-297. In C.P. Stone and J.M. Scott (eds.). Hawai'i's Terrestrial
 Ecosystems: Preservation and Management. Honolulu: Cooperative National Park Resources Studies
 Unit/University of Hawai'i.
- 27 Sugayama, R.L., A. Malavasi, I. Nora, and E.S. Branco. 1996. Ovipositional responses to apple in a caged
- tree by *Anastrepha fraterculus* in southern Brazil, pp. 67-69. In B.A. McPheron and G.J. Steck (eds.).
- 29 Fruit Fly Pests: A World Assessment of their Biology and Management. Delray Beach, FL: St. Lucie
- 30 Press.

1 Sugimoto, S. 1994. Scale insects intercepted on banana fruits from Mindanao Is., the Philippines

- 2 (Coccoidea: Homoptera). Research Bulletin of the Plant Protection Service, Japan (30): 115-121.
- Svensson, I. 2002. Remarkable records of Microlepidoptera in Sweden during 2001. Entomologisk
 Tidskrift 123(1/2): 1-11.
- Swain, R.B. 1952. How insects gain entry, pp. 350-355. In A. Stefferud (ed.). Insects: The Yearbook of
 Agriculture 1952. Washington, D.C.: U.S. Government Printing Office.
- Swiff, S. A, K. Gebhardt, K.N. Kirkpatrick, and S.S. Swiff. 2010. Potential economic damage from Brown
 Tree Snakes, *Boiga irregularis* (Reptilia: Colubridae) to the Islands of Hawai'i. Pacific Science 64(1): 1 10.
- Swirski, E., Y. Ben-Dov, and M. Wysoki. 1997. Persimmon, pp. 265-270. In Y. Ben-Dov and C.J. Hodgson
 (eds.). Soft Scale Insects: Their Biology, Natural Enemies and Control (World Crop Pests, Vol. 7B).
 Amsterdam: Elsevier Sci. Publ. B.V.
- Syed, R.A. 1970. Studies on trypetids and their natural enemies in West Pakistan: *Dacus* species of lesser
 importance. Pakistan Journal of Zoology 2(1): 17-24.
- Takahashi, S. 1984. Survey on accidental introductions of insects entering Japan via aircraft, pp. 65-79. *In* M. Laird (ed.). Commerce and the Spread of Pests and Disease Vectors. New York: Praeger
 Publishers.
- 18 Takeishi, H. 1992. A study on the fruit flies (Diptera: Tephritidae) found in the fresh fruits carried by
- passengers from Thailand to Narita Airport, Japan. Research Bulletin of the Plant Protection Service,
 Japan (28): 75-78.
- Takimoto, S. 1941. On the *Pythium* causing damping-off of seedling and fruit rot of cucumber. Annals of
 the Phytopathological Society of Japan 11(2): 89-91.
- Talekar, N.S., R.T. Opeña, and P. Hanson. 2006. *Helicoverpa armigera* management: a review of AVRDC's
 research on host plant resistance in tomato. Crop Protection 25(5): 461-467.
- 25 Tavares, K. 1998. Big Island Melastome Action Committee: *Miconia calvescens* control program
- 26 overview, pp. 52-64. In J.-Y Meyer and C.W. Smith (eds.). Proceedings of the First Regional
- 27 Conference on Miconia Control, August 26-29, 1997. Papeete, Tahiti, French Polynesia:
- 28 Gouvernement de Polynésie française/University of Hawai'i at Manoa/Centre ORSTOM de Tahiti.
- Teixeira, É., J.P.S. Novo, and E.B. Filho. 2002. First record of *Sinoxylon anale* Lesne and *Sinoxylon senegalensis* (Karsch) (Coleoptera: Bostrichidae) in Brazil. Neotropical Entomology 31(4): 651-652.

- 1 Thongtab, T., A. Chandrapatya, and G.T. Baker. 2001. Biology and efficacy of the predatory mite,
- 2 Amblyseius longispinosus (Evans) (Acari, Phytoseiidae) as a biological control agent of *Eotetranychus*
- 3 *cendanai* Rimando (Acari, Tetranychidae). Journal of Applied Entomology 125(9/10): 543-549.
- Thongtab, T., A. Chandrapatya, and G.T. Baker. 2002. Bionomics of the citrus yellow mite, *Eotetranychus cendanai* Rimando. Systematic and Applied Acarology 7: 57-68.
- Timmer, L.W., S.M. Garnsey, and J.H. Graham (eds.). 2000. Compendium of Citrus Diseases, 2nd ed. St.
 Paul, MN: APS Press.
- Toledo A., J. and J.R. Lara V. 1996. Comparison of the biology of *Anastrepha obliqua* reared in mango
 (Mangifera indica L.) and in mombin (Spondias mombin) infested under field conditions, pp. 359-362.
 In B.A. McPheron and G.J. Steck (eds.). Fruit Fly Pests: A World Assessment of their Biology and
 Management. Delray Beach, FL: St. Lucie Press.
- 12 Tomomatsu, S., T. Sakaguchi, T. Ogino, T. Hiramatsu, T. Matsuoka, K. Taniguchi, F. Dote, T. Misumi, and
- 13 F. Kawakami. 1995. Methyl bromide fumigation for quarantine control of persimmon fruit moth and
- yellow peach moth on Japanese persimmons. Research Bulletin of the Plant Protection Service, Japan(31): 67-73.
- Tsay, T.T. 1997. Introductive occasions of exotic plant-parasitic nematodes into Taiwan and the retarding
 strategies. Plant Protection Bulletin 39(1): 33-61.
- 18 Tunison, J.T. 1992. Fountain grass control in Hawai'i Volcanoes National Park: management
- 19 considerations and strategies, pp. 376-393. *In* C.P. Stone, C.W. Smith, and J.T. Tunison (eds.). Alien
- 20 Plant Invasions in Native Ecosystems of Hawai'i: Management and Research. Honolulu: University of
- 21 Hawai'i Cooperative National Park Resources Studies Unit.
- U.S. Army Corps of Engineers. 2005a. Waterborne commerce of the United States. Part 4. Waterways
 and harbors: Pacific coast, Alaska and Hawai'i. Alexandria, VA: Department of the Army Corps of
 Engineers, Institute for Water Resources.
- U.S. Army Corps of Engineers. 2005b. Waterborne commerce of the United States. Part 5: National
 summaries. Alexandria, VA: Department of the Army Corps of Engineers, Institute for Water
 Resources.
- Uchida, J., S. Zhong, and E. Killgore. 2006. First report of a rust disease on ohia caused by *Puccinia psidii* in Hawai'i. Plant Disease 90(4): 524.
- Uetake, Y., H. Nakamura, M. Arakawa, I. Okabe, and N. Matsumoto. 2001. A root box method to
 estimate virulence of *Helicobasidium mompa* using carrots and its comparison with the conventional
 method using apple stocks. Journal of General Plant Pathology 67(3): 175-181.

- Umeya, K. and T. Okada (eds.). 2003. Agricultural Insect Pests in Japan. Tokyo: Zenkoku Nöson Kyöiku
 Kyökai.
- Urra, F. and J. Apablaza. 2005. Temperatura base y constante térmica de desarrollo de *Copitarsia decolora* (Lepidoptera: Noctuidae). Ciencia e Investigación Agraria 32(1): 19-23.
- 5 USCB. 2006. "Statistical Abstract of the United States: 2007." Washington, D.C.: Commerce Dept.,
- 6 Economics and Statistics Administration, Census Bureau. Retrieved March 2007, from
- 7 http://www.census.gov/prod/2006pubs/07statab/geo.pdf
- USDA. 2000. Guidelines for Pathway-Initiated Pest Risk Assessments, Version 5.02. USDA-APHIS-PPQ;
 http://oars.aphis.usda.gov/ppq/pra/commodity/cpraguide.pdf
- 10 USDA. 2002. Training for Military Cooperators. USDA-APHIS-PPQ Professional Development Center.
- 11 USDA. 2003a. Agricultural Guidelines for Military Cooperators. USDA-APHIS-PPQ.
- 12 USDA. 2003b. "Memorandum of Agreement Between the United Stated Department of Homeland
- 13 Security (DHS) and the United States Department of Agriculture." Retrieved April 2007, from
- 14 http://www.aphis.usda.gov/plant_health/moa_dhs/index.shtml.
- 15 USDA. 2004. PPQ 523 attachment foreign soil treatment options. USDA-APHIS-PPQ.
- 16 USDA. 2006a. Agricultural Quarantine Insection Monitoring (AQIM) Handbook. USDA-APHIS-PPQ.
- USDA. 2006b. "Alien species prevention." USDA APHIS Activities in Hawai'i. USDA-APHIS. Retrieved
 November 2006, from http://permanent.access.gpo.gov/lps3025/hialien.html.
- 19 USDA. 2006c. Manual for Agricultural Clearance. USDA-APHIS-PPQ.
- 20 USDA. 2007a. Agricultural Quarantine Activity Systems Pest ID. USDA-APHIS-PPQ;
- 21 https://mokcs14.aphis.usda.gov/aqas/login.jsp
- USDA. 2007b. Agricultural Quarantine Activity Systems WADS. USDA-APHIS-PPQ;
 https://mokcs14.aphis.usda.gov/aqas/login.jsp
- 24 USDA. 2007c. Fresh Fruits and Vegetables Import Manual. USDA-APHIS-PPQ.
- USPACOM. 1998. Hawai'i Military Installations and Training Areas. United States Pacific Command,
 Camp H.M. Smith, Hawai'i.
- 27 USTC. 2006a. Defense Transportation Regulation (DTR) DoD Regulation 4500.9-R-Part V DoD Customs
- 28 and Border Clearance Policies and Procedures Chapter 505 agricultural cleaning and inspection
- 29 requirements. Office of Public Affairs, United States Transportation Command, Scott Air Force Base,

30

IL.

1 USTC. 2006b. Defense Transportation Regulation (DTR) DoD Regulation 4500.9-R-Part V DoD Customs

- 2 and Border Clearance Policies and Procedures Chapter 506 DoD pre-clearance program customs and
- 3 agricultural inspections. Office of Public Affairs, United States Transportation Command, Scott Air
- 4 Force Base, IL.
- USTC. 2006c. Defense Transportation Regulation (DTR) DoD Regulation 4500.9-R-Part V DoD Customs
 and Border Clearance Policies and Procedures Chapter 507 military customs inspectors-excepted
 (MCI-E). Office of Public Affairs, United States Transportation Command, Scott Air Force Base, IL.

8 van den Berg, M.A. 2001. *Cryptophlebia leucotreta* (Meyrick): false codling moth, pp. 320-325. In M.A.

- 9 van den Berg, E.A. de Villiers, and P.H. Joubert (eds.). Pests and Beneficial Arthropods of Tropical and
 10 Non-citrus Subtropical Crops in South Africa. Nelspruit, S.A.: ARC-Institute for Tropical and
- 11 Subtropical Crops.
- van der Geest, L.P.S., C.H. Wearing, and J.S. Dugdale. 1991. Tortricids in miscellaneous crops, pp. 563 577. In L.P.S. van der Geest and H.H. Evenhuis (eds.). Tortricid Pests: Their Biology, Natural Enemies
 and Control (World Crop Pests, Vol. 5). Amsterdam: Elsevier Sci. Publ. B.V.
- van Riper, C. III, S.G. van Riper, M.L. Goff, and M. Laird. 1986. The epizootiology and ecological
 significance of malaria in Hawai'ian land birds. Ecological Monographs 56(4): 327-344.
- van Wilgen, B.W., D.M. Richardson, D.C. Le Maitre, C. Marais, and D. Magadlela. 2001. The economic
 consequences of alien plant invasions: examples of impacts and approaches to sustainable
 management in South Africa. Environment, Development and Sustainability 3(2): 145-168.
- Vargas, R.I., S.L. Peck, G.T. McQuate, C.G. Jackson, J.D. Stark, and J.W. Armstrong. 2001. Potential for
 areawide integrated management of Mediterranean fruit fly (Diptera: Tephritidae) with a braconid
- 22 parasitoid and a novel bait spray. Journal of Economic Entomology 94(4): 817-825.
- Venette, R.C. and J.R. Gould. 2006. A pest risk assessment for *Copitarsia* spp., insects associated with
 importation of commodities into the United States. Euphytica 148(1/2): 165-183.
- Vierra, R. 2007. Hawai'i Agricultural Market News Reports, 2004 to 2006. Honolulu: Hawai'i Department
 of Agriculture, Market News Section.
- 27 Vitousek, P.M. 1992. Effects of alien plants on native ecosystems, pp. 29-41. In C.P. Stone, C.W. Smith,
- and J.T. Tunison (eds.). Alien Plant Invasions in Native Ecosystems of Hawai'i: Management and
- 29 Research. Honolulu: University of Hawai'i Cooperative National Park Resources Studies Unit.
- Vitousek, P.M., C.M. D'Antonio, L.L. Loope, M. Rejmánek, and R. Westbrooks. 1997. Introduced species:
 a significant component of human-caused global change. New Zealand Journal of Ecology 21(1): 1-16.
- Vitousek, P.M., C.M. D'Antonio, L.L. Loope, and R. Westbrooks. 1996. Biological invasions as global
 environmental change. American Scientist 84(5): 468-478.

- Vitousek, P.M., L.R. Walker, L.D. Whiteaker, D. Mueller-Dombois, and P.A. Matson. 1987. Biological
 invasion by *Myrica faya* alters ecosystem development in Hawai'i. Science 238: 802-804.
- Wagner, W.L., D.R. Herbst, and S.H. Sohmer. 1999. Manual of the Flowering Plants of Hawai'i, rev. ed.
 (Bishop Museum Special Publication 97). Honolulu: University of Hawai'i Press/Bishop Museum
 Press.
- Walker, K. 2006. "Auger beetle: *Sinoxylon crassum* Lesne (Coleoptera: Bostrichidae: Bostrichinae)." Pest
 and Diseases Image Library. Museum Victoria. Retrieved June 2007, from
- 8 http://www.padil.gov.au/viewPest.aspx?id=333
- 9 Wang, D., Z. Lou, P. Li, and Z. Gao. 2002. The main diseases and pests of pomegranate in Huaiyuan area
 and their control. China Fruits 2002(1): 36-38.
- Wang, H., F. Yang, and W. Xu. 2004. The occurrence of citrus canker on Tiancao mandarin cultivar and its
 control. South China Fruits 33(3): 12.
- Wang, Y. and R. Cai. 1997. The emergence and control of *Dichocrocis punctiferalis* Guen. for Younai plum
 variety. South China Fruits 26(3): 45.
- Warner, R.E. 1968. The role of introduced diseases in the extinction of the endemic Hawai'ian avifauna.
 Condor 70(2): 101-120.
- Waterhouse, D.F. 1993a. Biological Control: Pacific Prospects—Supplement 2 (ACIAR Monograph Series
 No. 20). Canberra, Australia: Australian Centre for International Agricultural Research.
- 19 Waterhouse, D.F. 1993b. The Major Arthropod Pests and Weeds of Agriculture in Southeast Asia:
- Distribution, Importance and Origin (ACIAR Monograph Series No. 21). Canberra, Australia: Australian
 Centre for International Agricultural Research.
- 22 Waterhouse, D.F. 1997. The Major Invertebrate Pests and Weeds of Agriculture and Plantation Forestry
- in the Southern and Western Pacific (ACIAR Monograph Series No. 44). Canberra, Australia:
- 24 Australian Centre for International Agricultural Research.
- Watson, G.W. 2005. Arthropods of Economic Importance: Diaspididae. Zoological Museum Amsterdam
 (University of Amsterdam); http://ip30.eti.uva.nl/bis/diaspididae.php?menuentry=inleiding
- Weddell, J.A. 1930. Field notes on the banana fruit-eating caterpillar (*Tiracola plagiata* Walk.).
 Queensland Agricultural Journal 33(3): 186-201.
- 29 Weems, H.V., Jr. 1963. Mexican fruit fly (Anastrepha ludens [Loew]) (Diptera: Tephritidae). Florida
- 30 Department of Agriculture, Division of Plant Industry Entomology Circular No. 16.

- Weems, H.V., Jr. 1966. Natal fruit fly (*Ceratitis rosa* Karsch) (Diptera: Tephritidae). Florida Department of
 Agriculture, Division of Plant Industry Entomology Circular No. 51.
- Weems, H.V., Jr. 1969. Anastrepha serpentina (Wiedemann) (Diptera: Tephritidae). Florida Department
 of Agriculture & Consumer Services, Division of Plant Industry Entomology Circular No. 91.
- Weems, H.V., Jr. 1982. *Anastrepha striata* Schiner (Diptera: Tephritidae). Florida Department of
 Agriculture & Consumer Services, Division of Plant Industry Entomology Circular No. 245.
- Wei, Z. 1987. A three-year experiment on releasing *Trichogramma confusum* against the tobacco
 budworm, *Heliothis assulta*, on hot pepper. Chinese Journal of Biological Control 3(2): 78-80.
- 9 Westbrooks, R.G. 1998. Invasive Plants: Changing the Landscape of America—Fact Book. Washington,
 10 D.C.: Federal Interagency Committee for the Management of Noxious and Exotic Weeds.

11 Wharton, R.A. 1989. Classical biological control of fruit-infesting Tephritidae, pp. 303-313. *In* A.S.

12 Robinson and G. Hooper (eds.). Fruit Flies: Their Biology, Natural Enemies and Control (World Crop

- 13 Pests, Vol. 3B). Amsterdam: Elsevier.
- White, G.L. 1999. Sapindus saponaria L. (Sapindaceae), a new host of Ecdytolopha aurantianum (Lima)
 (Lepidoptera: Tortricidae: Olethreutinae). International Journal of Pest Management 45(4): 287-291.
- White, G.L. and K.R. Tuck. 1993. Outbreak of *Ecdytolopha aurantianum* (Lima) on citrus in Trinidad. FAO
 Plant Protection Bulletin 41(2): 130-132.
- White, I.M. and M.M. Elson-Harris. 1992. Fruit Flies of Economic Importance: Their Identification and
 Bionomics. Wallingford, U.K.: CAB International.
- Whittle, K. 1984. False codling moth: *Cryptophlebia leucotreta* (Meyrick). Pests Not Known to Occur in
 the United States or of Limited Distribution No. 48. USDA-APHIS-PPQ.
- Whittle, K. 1985. European grape vine moth: Lobesia botrana (Denis & Schiffermüller). Pests Not Known
 to Occur in the United States or of Limited Distribution No. 60. USDA-APHIS-PPQ.
- Whittle, K. 1986. Silver y moth: *Autographa gamma* (L.). Pests Not Known to Occur in the United States
 or of Limited Distribution No. 75. USDA-APHIS-PPQ.
- Wilcove, D.S., D. Rothstein, J. Dubow, A. Phillips, and E. Losos. 1998. Quantifying threats to imperiled
 species in the United States. BioScience 48(8): 607-615.
- 28 Williams, D.J. 2004. Mealybugs of Southern Asia. London: The Natural History Museum.
- 29 Williams, D.J., D. Matile-Ferrero, and J.H. Martin. 2001. The mealybug *Planococcus lilacinus* (Cockerell) in

30 Africa (Hemiptera, Coccoidea, Pseudococcidae). Bulletin de la Société Entomologique de France

31 106(3): 259-260.

- Williams, D.J. and G.W. Watson. 1990. The Scale Insects of the Tropical South Pacific Region. Part 3. The
 Soft Scales (Coccidae) and Other Families. Wallingford, U.K.: CAB International.
- 3 Williams, P.A. and S. Timmins. 2002. Economic impacts of weeds in New Zealand, pp. 175-184. *In* D.
- Pimentel (ed.). Biological Invasions: Economic and Environmental Costs of Alien Plant, Animal, and
 Microbe Species. Boca Raton, FL: CRC Press.
- 6 Wilson, E.O. 1996. Hawai'i: a world without social insects. Bishop Museum Occasional Papers (45): 3-7.
- 7 Wood, S.L. 1960. Coleoptera: Platypodidae and Scolytidae. Insects of Micronesia 18(1): 1-73.
- Woodrow, R.J., J.K. Grace, and J.R. Yates III. 1999. Hawai'i's termites—an identification guide. University
 of Hawai'i CTAHR Household and Structural Pests No. HSP-1.
- Woods, K.D. 1997. Community response to plant invasion, pp. 56-68. *In* J.O. Luken and J.W. Thieret
 (eds.). Assessment and Management of Plant Invasions. New York: Springer-Verlag.
- 12 Wright, R.J. and J.W. Van Duyn. 1999. Corn insect management, pp. 10-16. In K.L. Steffey, M.E. Rice, J.
- All, D.A. Andow, M.E. Gray, and J.W. Van Duyn (eds.). Handbook of Corn Insects. Lanham, MD:
 Entomological Society of America.
- Xia, B., Y. Zhang, and B. Shen. 1985. Bionomics of *Chilocorus kuwanae* Silverstri [sic] and its utilization in
 biological control. Acta Entomologica Sinica 28(4): 454-455.
- Xu, Y., H. Luo, J. He, M. Xu, and M. Hong. 2001. Occurrence rhythm and control of *Dichocrocis punctiferalis* in Fuyang City. Journal of Zhejiang Forestry Science and Technology 21(3): 53-55.
- Yang, C.-Y., H.-Y. Jeon, M.-R. Cho, D.-S. Kim, and M.-S. Yiem. 2004. Seasonal occurrence of oriental
 tobacco budworm (Lepidoptera: Noctuidae) male and chemical control at red pepper fields. Korean
 Journal of Applied Entomology 43(1): 49-54.
- Yang, P., J.R. Carey, and R.V. Dowell. 1994. Tephritid fruit flies in China: historical background and
 current status. Pan-Pacific Entomologist 70(2): 159-167.
- Yasuda, F., T. Kobayashi, H. Watanabe, and H. Izawa. 2003. Addition of *Pestalotiopsis* spp. to leaf spot
 pathogens of Japanese persimmon. Journal of General Plant Pathology 69(1): 29-32.
- 26 Yates, J.R. III. 1992. "Coptotermes formosanus (Shiraki)." Urban Knowledge Master. Honolulu: University
- of Hawai'i College of Tropical Agriculture and Human Resources. Retrieved May 2007, from
- 28 http://www.extento.hawaii.edu/kbase/urban/site/structural/formterm.htm.
- 29 Yunus, A. and T.H. Ho. 1980. List of economic pests, host plants, parasites and predators in West
- 30 Malaysia (1920 1978). Malaysia Ministry of Agriculture Bulletin No. 153.

- Zedler, J.B. and S. Kercher. 2004. Causes and consequences of invasive plants in wetlands: opportunities,
 opportunists, and outcomes. Critical Reviews in Plant Sciences 23(5): 431-452.
- 3 Zelazny, B. 1985. Susceptibility of two coconut pests, *Oryctes rhinoceros* (Col.: Scarabaeidae) and
- *Tirathaba rufivena* (Lep.: Pyralidae), to the entomoparasitic nematode *Steinernema feltiae* (=
 Neoaplectana carpocapsae). Entomophaga 30(2): 121-124.
- 6 Zhang, B.-C. (comp.). 1994. Index of Economically Important Lepidoptera. Wallingford, U.K.: CAB
 7 International.
- Zhou, L., H. Sheng, M. Yang, and J. Liu. 2003. The integrated management for the main jujube pests and
 diseases in Henan Province. China Fruits 2003(2): 42-43, 50.
- Zhou, S., G. Li, Z. Qiu, Z. Li, and X. Li. 1993. A study on the bionomics and control of *Dacus (Zeugadacus)* [sic] *tau* (Walker). Plant Protection 19(5): 11-12.
- Ziegler, A.C. 2002. Hawai'ian Natural History, Ecology, and Evolution. Honolulu: University of Hawai'i
 Press.
- 14 Zimmerman, E.C. 1948. Insects of Hawai'i. Vol. 1. Introduction. Honolulu: University of Hawai'i Press.
- Zimmerman, E.C. 1970. Adaptive radiation in Hawai'i with special reference to insects. Biotropica 2(1):
 32-38.
- 17 Zucchi, R.A., N.M. da Silva, and S. Silveira Neto. 1996. *Anastrepha* species from the Brazilian Amazon:
- distribution, hosts, and lectotype designations, pp. 259-264. *In* B.A. McPheron and G.J. Steck (eds.).
- 19 Fruit Fly Pests: A World Assessment of their Biology and Management. Delray Beach, FL: St. Lucie
- 20 Press.
- 21

1 A25 SUPPORTING DATA TABLES

Table A25-1: Shipments of Fresh Agricultural Commodities of Foreign Origin Entered Hawai'i during the Period January 1, 2004 and December 31, 2006

Origin	Pathway	Ctype ^a	Commodity	# of ship. ^b	Quantity	Units	Reportable Pests Intercepted ^c
American Samoa	Airport	CF	Alyxia	3	68	Stems	Baggage: Ceroplastes rubens (arthropod), Orchamoplatus mammaeferus (arthropod)
American Samoa	PIS	MC	Permit Pathogen	1	100	Each	
American Samoa	PIS	PM	Anthurium sp.	1	7	Plant unit	
American Samoa	PIS	PM	Gardenia sp.	1	8	Plant unit	
American Samoa	PIS	PM	Metroxylon sp.	1	1.5	kg	
American Samoa	PIS	PM	Metroxylon sp.	not given	25	Plant unit	
American Samoa	PIS	PM	Zingiber sp.	1	6	Plant unit	
Argentina	PIS	PM	Zea mays	1	2.5	kg	
Australia	Airport	CF	Banksia	1	1,200	Stems	
Australia	Airport	CF	Protea	3	6,641	Stems	
Australia	Airport	FV	Blueberry	1	60	kg	
Australia	Airport	FV	Cassava	1	1	kg	
Australia	Airport	FV	Mango	4	4,648	kg	
Australia	Airport	FV	Strawberry	1	770	kg	
Australia	Airport	PM	Anigozanthos sp.	2	1,144	Plant unit	
Australia	Airport	PM	Anthurium sp.	1	2,686	Plant unit	
Australia	Airport	PM	Arachis sp.	1	10	kg	
Australia	Airport	PM	Gossypium sp.	1	54	kg	
Australia	Airport	PM	Linum usitatissimum	1	410	kg	
Australia	Airport	PM	Orchidaceae (Unknown Genus)	1	33,200	Plant unit	
Australia	Airport	PM	Zygopetalum sp.	1	3,900	Plant unit	
Australia	Maritime	FV	Macadamia	15	221,941	kg	
Australia	Maritime	FV	Orange	2	44,800	kg	Baggage: species of Diaspididae (arthropod)
Australia	PIS	PM	Adansonia sp.	1	0.01	kg	
Australia	PIS	PM	Alloxylon sp.	1	3	Plant unit	
Australia	PIS	PM	Alpinia sp.	1	2	Plant unit	
Australia	PIS	PM	Anigozanthos sp.	2	1,248	Plant unit	

Origin	Pathway	Ctype ^a	Commodity	# of ship. ^b	Quantity	Units	Reportable Pests Intercepted ^c
Australia	PIS	PM	Arachis sp.	1	10	kg	
Australia	PIS	PM	Araucaria sp.	1	8.5	kg	
Australia	PIS	PM	Brachychiton sp.	1	31	Plant unit	Permit cargo: <i>Alternaria</i> sp. (pathogen)
Australia	PIS	PM	Bromelia sp.	1	317	Plant unit	
Australia	PIS	PM	Brownea sp.	1	1	Plant unit	
Australia	PIS	PM	Callistemon sp.	2	32	Plant unit	
Australia	PIS	PM	Calyptrocalyx sp.	1	0.075	kg	
Australia	PIS	PM	Carpoxylon macrospermum	1	7	kg	
Australia	PIS	PM	Carpoxylon macrospermum	not given	7	Plant unit	
Australia	PIS	PM	Clerodendrum sp.	1	1	Plant unit	
Australia	PIS	PM	Cordyline sp.	1	1	Plant unit	
Australia	PIS	PM	Corypha sp.	1	1	kg	
Australia	PIS	PM	Cymbidium sp.	2	29	Flask	
Australia	PIS	PM	Cynodon sp.	1	100	kg	
Australia	PIS	PM	Dendrobium sp.	1	11	Flask	
Australia	PIS	PM	Dendrobium sp.	not given	8	Plant unit	
Australia	PIS	PM	Drymophloeus sp.	1	0.5	kg	
Australia	PIS	PM	<i>Dypsis</i> sp.	1	101	Plant unit	Permit cargo: Palmicultor browni (arthropod)
Australia	PIS	PM	Eremophila sp.	1	2	Plant unit	
Australia	PIS	PM	Etlingera sp.	1	23	Plant unit	
Australia	PIS	PM	Eucalyptus sp.	1	12	Plant unit	
Australia	PIS	PM	Fagraea sp.	1	1	Plant unit	
Australia	PIS	PM	Ficus sp.	1	1	Plant unit	
Australia	PIS	PM	Gardenia sp.	1	13	Plant unit	Permit cargo: species of Aleyrodidae (arthropod)
Australia	PIS	PM	Geonoma sp.	1	0.01	kg	
Australia	PIS	PM	<i>Grevillea</i> sp.	3	17	Plant unit	Permit cargo: <i>Phoma</i> sp. (pathogen)
Australia	PIS	PM	Heliconia sp.	1	24	Plant unit	
Australia	PIS	PM	Heterospathe sp.	1	0.5	kg	
Australia	PIS	PM	Howea sp.	41	789,000	Plant unit	
Australia	PIS	PM	Hydriastele sp.	1	15	Plant unit	
Australia	PIS	PM	Kentia - Use (=) Gronophyllum	7	108,000	Plant unit	
Australia	PIS	PM	Leptospermum sp.	1	1	Plant unit	

Origin	Pathway	Ctype ^a	Commodity	# of ship. ^b	Quantity	Units	Reportable Pests Intercepted ^c
Australia	PIS	PM	Leucaena sp.	1	44	kg	_
Australia	PIS	PM	Licuala sp.	1	0.025	kg	
Australia	PIS	PM	Livistona sp.	1	0.01	kg	
Australia	PIS	PM	Lophanthera	1	2	Plant unit	
			sp.				
Australia	PIS	PM	Maniltoa sp.	1	1	Plant unit	
Australia	PIS	PM	Melaleuca sp.	1	1	Plant unit	
Australia	PIS	PM	Michelia sp.	1	50	Plant unit	
Australia	PIS	PM	Murraya paniculata	1	1	Plant unit	
Australia	PIS	PM	, Murraya sp.	2	40	Plant unit	
Australia	PIS	PM	Mussaenda sp.	1	1	Plant unit	
Australia	PIS	PM	Nepenthes sp.	9	2,147	Plant unit	
Australia	PIS	PM	Phalaenopsis sp.	1	1	Flask	
Australia	PIS	PM	Plumeria sp.	1	2	Plant unit	
Australia	PIS	PM	Polyalthia sp.	1	1	Plant unit	
Australia	PIS	PM	Psidium sp.	1	7	Plant unit	
Australia	PIS	PM	Pterocarpus sp.	1	7	Plant unit	
Australia	PIS	PM	Rhododendron sp.	2	376	Plant unit	
Australia	PIS	PM	Saraca sp.	1	2	Plant unit	
Australia	PIS	PM	Syzygium sp.	2	16	Plant unit	
Australia	PIS	PM	Toona sp.	1	0.1	kg	
Australia	PIS	PM	Urochloa sp.	1	250	kg	
Australia	PIS	PM	Vanilla sp.	1	200	Plant unit	
Australia	PIS	PM	Wodyetia	1	90	kg	
Australia	FIJ	FIVI	bifurcata	1	50	۳g	
Australia	PIS	PM	Xanthostemon sp.	1	23	Plant unit	
Australia	PIS	PM	Zingiber sp.	1	2	Plant unit	
Australia	USPS	PM	Araucaria sp.	1	9	kg	
Brazil	PIS	MC	Permit Pathogen	1	29.092	kg	
Canada	Airport	FV	Blueberry	2	5,020	kg	
Canada	Airport	FV	Cherry	5	3,638	kg	
Canada	Airport	FV	Mushroom	17	1,291	kg	
Canada	Airport	FV	Pepper	2	30	kg	
Canada	Airport	FV	Tomato	9	3,462	kg	
Canada	Airport	PM	Wasabia sp.	1	7	Plant unit	
Canada	PIS	PM	Acalypha spp.	1	96	Plant unit	
Canada	PIS	PM	Adiantum sp.	2	255	Plant unit	
Canada	PIS	PM	Aeschynanthus sp.	3	600	Plant unit	
Canada	PIS	PM	Agave sp.	1	15	Plant unit	
Canada	PIS	PM	Aphelandra sp.	21	4,140	Plant unit	1
Canada	PIS	PM	Aralia sp.	1	240	Plant unit	
Canada	PIS	PM	Argyranthemum	1	336	Plant unit	
Canada	PIS	PM	sp. Azalea - Use	6	1,161	Plant unit	

Origin	Pathway	Ctype ^a	Commodity	# of ship. ^b	Quantity	Units	Reportable Pests Intercepted ^c
			Rhododendron				
Canada	PIS	PM	<i>Begonia</i> sp.	233	66,238	Plant unit	
Canada	PIS	PM	<i>Bixa</i> sp.	2	345	Plant unit	
Canada	PIS	PM	Blechnum sp.	2	96	Plant unit	
Canada	PIS	PM	Bolbitis sp.	1	5	Plant unit	
Canada	PIS	PM	Bracteantha sp.	1	210	Plant unit	
Canada	PIS	PM	Calathea sp.	22	1,026	Plant unit	
Canada	PIS	PM	Calceolaria sp.	8	1,371	Plant unit	
Canada	PIS	PM	Calluna sp.	1	153	Plant unit	
Canada	PIS	PM	Capsicum sp.	13	3,750	Plant unit	
Canada	PIS	PM	Chamaedorea sp.	4	1,080	Plant unit	
Canada	PIS	PM	Chlorophytum sp.	3	750	Plant unit	
Canada	PIS	PM	Chrysanthemum sp.	170	30,849	Plant unit	
Canada	PIS	PM	Cineraria sp.	6	1,116	Plant unit	
Canada	PIS	PM	<i>Crassula</i> sp.	4	662	Plant unit	
Canada	PIS	PM	Crinum sp.	1	5	Plant unit	
Canada	PIS	PM	Crocus sp.	25	3,865	Plant unit	
Canada	PIS	PM	Cryptocoryne sp.	1	15	Plant unit	
Canada	PIS	PM	Cupressus sp.	8	2,568	Plant unit	
Canada	PIS	PM	Cyclamen sp.	96	18,471	Plant unit	
Canada	PIS	PM	<i>Cyperus</i> sp.	2	310	Plant unit	
Canada	PIS	PM	Dahlia sp.	1	210	Plant unit	
Canada	PIS	PM	Dalea sp.	2	312	Plant unit	
Canada	PIS	PM	Dianthus sp.	6	1,440	Plant unit	
Canada	PIS	PM	Dieffenbachia sp.	34	6,720	Plant unit	
Canada	PIS	PM	Dizygotheca sp.	1	96	Plant unit	
Canada	PIS	PM	Dracaena sp.	7	1,290	Plant unit	
Canada	PIS	PM	Echeveria sp.	2	106	Plant unit	
Canada	PIS	PM	Echinodorus sp.	1	5	Plant unit	
Canada	PIS	PM	Euphorbia pulcherrima	31	181,153	Plant unit	
Canada	PIS	PM	Euphorbia sp.	32	169,585	Plant unit	
Canada	PIS	PM	Exacum sp.	15	2,888	Plant unit	
Canada	PIS	PM	Ficus sp.	19	5,020	Plant unit	
Canada	PIS	PM	Fittonia sp.	3	440	Plant unit	
Canada	PIS	PM	Gerbera sp.	54	10,458	Plant unit	
Canada	PIS	PM	Gloxinia sp.	3	563	Plant unit	
Canada	PIS	PM	Graptopetalum sp.	1	15	Plant unit	
Canada	PIS	PM	<i>Gynura</i> sp.	11	1,743	Plant unit	
Canada	PIS	PM	Hedera sp.	21	1,765	Plant unit	
Canada	PIS	PM	Hemigraphis sp.	7	1,095	Plant unit	1
Canada	PIS	PM	Hoya sp.	3	143	Plant unit	1
Canada	PIS	PM	Hyacinthus sp.	25	3,746	Plant unit	

Origin	Pathway	Ctype ^a	Commodity	# of ship. ^b	Quantity	Units	Reportable Pests Intercepted ^c
Canada	PIS	PM	Hygrophila sp.	1	15	Plant unit	
Canada	PIS	PM	Hypericum sp.	1	40	Plant unit	
Canada	PIS	PM	Hypoestes sp.	30	7,070	Plant unit	
Canada	PIS	PM	Iris sp.	16	2,500	Plant unit	
Canada	PIS	PM	Juglans sp.	1	5	Plant unit	
Canada	PIS	PM	Kalanchoe sp.	253	97,064	Plant unit	
Canada	PIS	PM	Lilium sp.	56	10,306	Plant unit	
Canada	PIS	PM	Ludwigia sp.	1	5	Plant unit	
Canada	PIS	PM	Microlepia sp.	1	255	Plant unit	
Canada	PIS	PM	Microsorum sp.	1	20	Plant unit	
Canada	PIS	PM	Narcissus sp.	28	3,862	Plant unit	
Canada	PIS	PM	Nematanthus sp.	1	40	Plant unit	
Canada	PIS	PM	Oxalis sp.	5	1,134	Plant unit	
Canada	PIS	PM	Panax	1	1.363	kg	
			quinquefolius			U	
Canada	PIS	PM	Pelargonium sp.	1	35	Plant unit	
Canada	PIS	PM	Pellaea sp.	2	216	Plant unit	
Canada	PIS	PM	Peperomia sp.	28	6,355	Plant unit	
Canada	PIS	PM	Philodendron sp.	2	226	Plant unit	
Canada	PIS	PM	Pilea sp.	8	1,800	Plant unit	
Canada	PIS	PM	Pinus sp.	1	312	Plant unit	
Canada	PIS	PM	Podocarpus sp.	6	1,200	Plant unit	
Canada	PIS	PM	Polianthes sp.	1	168	Plant unit	
Canada	PIS	PM	Polyanthus = Primula X Polyantha	1	204	Plant unit	
Canada	PIS	PM	Portulacaria sp.	1	19	Plant unit	
Canada	PIS	PM	Pothos sp.	20	2,999	Plant unit	
Canada	PIS	PM	Primula sp.	17	3,342	Plant unit	
Canada	PIS	PM	Pteris sp.	7	1,740	Plant unit	
Canada	PIS	PM	Radermachera sp.	1	240	Plant unit	
Canada	PIS	PM	Ranunculus sp.	5	900	Plant unit	
Canada	PIS	PM	Rhododendron sp.	15	2,643	Plant unit	
Canada	PIS	PM	Rosa sp.	245	72,313	Plant unit	
Canada	PIS	PM	Rosmarinus officinalis	1	90	Plant unit	
Canada	PIS	PM	Rosmarinus sp.	1	120	Plant unit	
Canada	PIS	PM	Rudbeckia sp.	2	360	Plant unit	
Canada	PIS	PM	Saintpaulia sp.	141	31,043	Plant unit	
Canada	PIS	PM	Sansevieria sp.	12	2,496	Plant unit	
Canada	PIS	PM	Schefflera sp.	3	465	Plant unit	
Canada	PIS	PM	Schlumbergera sp.	21	7,326	Plant unit	
Canada	PIS	PM	Scindapsus sp.	11	2,994	Plant unit	
Canada	PIS	PM	Sedum sp.	2	49	Plant unit	
Canada	PIS	PM	Selaginella sp.	1	160	Plant unit	

Origin	Pathway	Ctype ^a	Commodity	# of ship. ^b	Quantity	Units	Reportable Pests Intercepted ^c
Canada	PIS	PM	Sempervivum sp.	1	15	Plant unit	
Canada	PIS	PM	Senecio sp.	13	1,923	Plant unit	
Canada	PIS	PM	Sinningia sp.	10	1,714	Plant unit	
Canada	PIS	PM	Stapelia sp.	1	15	Plant unit	
Canada	PIS	PM	Syngonium sp.	2	450	Plant unit	
Canada	PIS	PM	Tulipa sp.	19	2,697	Plant unit	
Canada	PIS	PM	<i>Viola</i> sp.	8	2,091	Plant unit	
Canada	PIS	PM	Zamioculcas sp.	7	420	Plant unit	
Canada	PIS	PM	Zamioculcas zamiifolia	3	216	Plant unit	
Canada	PIS	PM	Zygocactus sp.	9	3,252	Plant unit	
Chile	Maritime	FV	Apple	11	229,494	kg	
Chile	PIS	PM	Zea mays	7	1,317.5	kg	
Chile	USPS	PM	Allium sp.	1	22	kg	
China	Airport	FV	Dasheen	1	2	kg	
China	Airport	FV	Mushroom	80	20,180	kg	
China	Airport	FV	Soybean	1	2	kg	
China	Maritime	FV	Arrowhead	4	5,877	kg	
China	Maritime	FV	Arrowroot	4	3,230	kg	
China	Maritime	FV	Burdock	2	720	kg	
China	Maritime	FV	Chestnut	2	1,130	kg	
China	Maritime	FV	Ginger, Root	4	84,660	kg	
China	Maritime	FV	Lily Bulb	1	300	kg	
China	Maritime	FV	Lotus Root	5	3,565	kg	
China	Maritime	FV	Onion	1	1,250	kg	
China	Maritime	FV	Shallot	5	4,114	kg	
China	Maritime	FV	Waterchestnut	5	3,092	kg	
China	Maritime	FV	Dasheen	3	5,535	kg	
China	Maritime	FV	Soybean	2	20,350	kg	
China	Maritime	PM	Allium sp.	1	30	kg	
China	Maritime	PM	Amaranthus sp.	1	50	kg	
China	Maritime	PM	Brassica sp.	1	137	kg	
China	Maritime	PM	Chrysanthemum sp.	1	13	kg	
China	Maritime	PM	Coriandrum sp.	1	13	kg	
China	Maritime	PM	Cycas revoluta	1	32,000	Plant unit	
China	Maritime	PM	Narcissus sp.	7	38,913	Plant unit	
China	Maritime	PM	Phaseolus sp.	3	61,661	kg	
China	Maritime	PM	Raphanus sp.	1	25	kg	
China	Maritime	PM	<i>Vigna</i> sp.	1	100	kg	
China	PIS	PM	Adenium sp.	6	550	Plant unit	Mail: <i>Planococcus</i> <i>minor</i> (arthropod)
China	PIS	PM	Allium fistulosum	1	4	kg	
China	PIS	PM	Brassica sp.	2	50	kg	
China	PIS	PM	Camellia sp.	2	260	kg	
China	PIS	PM	Carmona sp.	3	1,255	Plant unit	1
China	PIS	PM	Coriandrum sp.	1	60	kg	

Origin	Pathway	Ctype ^a	Commodity	# of ship. ^b	Quantity	Units	Reportable Pests Intercepted ^c
China	PIS	PM	Cycas revoluta	1	32,000	Plant unit	·
China	PIS	PM	Cymbidium sp.	1	5,000	Plant unit	
China	PIS	PM	Dracaena sp.	1	4,600	Plant unit	Permit cargo:
							Colletotrichum
							sp. (pathogen);
							Polydrusus sp.
							(arthropod)
China	PIS	PM	Ficus sp.	1	3	Plant unit	
China	PIS	PM	<i>llex</i> sp.	1	200	Plant unit	
China	PIS	PM	Lactuca sp.	1	50	kg	
China	PIS	PM	Lagerstroemia	1	3	Plant unit	
			sp.				
China	PIS	PM	<i>Magnolia</i> sp.	1	1,980	Plant unit	
China	PIS	PM	Oncidium sp.	2	1,290	Flask	
China	PIS	PM	Pachira aquatica	1	8	Plant unit	
China	PIS	PM	Pachira sp.	1	150	kg	
China	PIS	PM	Pachira sp.	not	3	Plant unit	
				given			
China	PIS	PM	Pachira sp.	2	13	Plant unit	
China	PIS	PM	Paphiopedilum	1	594	Flask	
-			sp.				
China	PIS	PM	Phalaenopsis sp.	1	6,000	Plant unit	
China	PIS	PM	Phalaenopsis sp.	3	1,867	Flask	
China	PIS	PM	Rhapis sp.	1	21	kg	
China	PIS	PM	Rhapis sp.	3	2,205	Plant unit	
China	PIS	PM	Sabina sp.	1	16	Plant unit	
China	PIS	PM	Sansevieria sp.	1	2	Plant unit	
China	PIS	PM	Serissa sp.	3	2,430	Plant unit	
China	PIS	PM	Washingtonia	2	750	Plant unit	
	- DIG	514	sp.		700		
China	PIS	PM	Wodyetia	2	700	Plant unit	
China	PIS	PM	<i>bifurcata</i> Zelkova sp.	1	400	Plant unit	
	-			1	490		
China	PIS	PM	<i>Zygopetalum</i> sp.	1	80	Not specified	
China	USPS	PM	Allium sp.	4	153	kg	
China	USPS	PM	Brassica sp.	25	573	kg	
China	USPS	PM	Chrysanthemum	1	2	kg	
China	0515		sp.	-	2	16	
China	USPS	PM	Lactuca sp.	1	1	kg	
China	USPS	PM	Raphanus sp.	1	30	kg	
China	USPS	PM	<i>Spinacia</i> sp.	1	5	kg	
China	USPS	PM	<i>Vigna</i> sp.	1	44	kg	
Colombia	Airport	CF	Rosa sp.	1	720	Stems	

				# of			Reportable Pests
Origin	Pathway	Ctype ^a	Commodity	ship. ^b	Quantity	Units	Intercepted ^c
Cook Islands	Airport	CF	Alyxia	202	62,920	Stems	Permit cargo:
							Phyllachora
							alyxiae
							(pathogen),
							Orchamoplatus
							mammaeferus
							(arthropod),
							Eremopeas tukeri
							(mollusc); General cargo:
							Ceroplastes
							rubens
							(arthropod);
							Baggage:
							Phyllachora
							alyxiae
							(pathogen),
							Ceroplastes
							rubens
							(arthropod),
							Orchamoplatus
							mammaeferus
							(arthropod),
							Sassetia sp.
							(arthropod), Tettagoniidae
							species
Cook Islands	Airport	FV	Dasheen	2	2,316	kg	
Costa Rica	PIS	MC	Permit Pathogen	1	30	Each	
Costa Rica	PIS	PM	<i>Elaeis</i> sp.	1	3,060	Plant unit	
Denmark	USPS	PM	Spinacia sp.	1	1	kg	
Dominican	PIS	PM	Pseudophoenix	1	1	kg	
Republic			sp.				
Ecuador	Airport PIS	CF MC	<i>Rosa</i> sp. Permit Pathogen	1	1,115 2	Stems Each	
Egypt Fiji	Airport	CF	Pandanus	1	750	Stems	
Fiji	Airport	FV	Cassava	1	60	kg	
Fiji	Airport	FV	Dasheen	56	105,869	kg	
Fiji	Airport	FV	Kava	13	2,793	kg	
Fiji	Maritime	FV	Breadfruit	2	5,495	kg	
Fiji	Maritime	FV	Ginger, Root	1	20,520	kg	
Fiji	Maritime	FV	Cassava	3	20,184	kg	
Fiji	Maritime	FV	Dasheen	73	768,870	kg	
Fiji	PIS	PM	Carpodetus sp.	1	6.1	kg	
Fiji	PIS	PM	Carpoxylon	1	9	kg	
_			macrospermum				
France	Airport	PM	Zea mays	2	621	kg	
France	PIS	PM	Zea mays	7	1,249	kg	
Germany	Airport	PM	Dendrobium sp.	1	2,500	Plant unit	

Origin	Pathway	Ctype ^a	Commodity	# of ship. ^b	Quantity	Units	Reportable Pests Intercepted ^c
Germany	PIS	PM	Agave sp.	1	100	Plant unit	•
Germany	PIS	PM	Agave victoriae- reginae	1	100	Plant unit	
Germany	PIS	PM	Arenga sp.	1	400	Plant unit	
Germany	PIS	PM	Arisaema sp.	1	0.004	kg	
Germany	PIS	PM	Bismarckia sp.	1	0.4	kg	
Germany	PIS	PM	Borassus sp.	1	1	kg	
Germany	PIS	PM	<i>Butia</i> sp.	1	0.01	kg	
Germany	PIS	PM	Calyptrogyne sp.	2	0.07	kg	
Germany	PIS	PM	Carpoxylon macrospermum	1	2.3	kg	
Germany	PIS	PM	Caryota sp.	1	1	kg	
Germany	PIS	PM	Chamaerops sp.	2	11.01	kg	
Germany	PIS	PM	Clinostigma sp.	1	0.01	kg	
Germany	PIS	PM	Cyrtostachys sp.	1	2,000	Plant unit	
Germany	PIS	PM	Cyrtostachys sp.	3	0.47	kg	
Germany	PIS	PM	Dictyosperma sp.	1	1,000	Plant unit	
Germany	PIS	PM	Dictyosperma sp.	2	0.77	kg	
Germany	PIS	PM	<i>Dypsis</i> sp.	2	2,000	Plant unit	
Germany	PIS	PM	<i>Dypsis</i> sp.	7	5.03	kg	
Germany	PIS	PM	<i>Elaeis</i> sp.	1	0.1	kg	
Germany	PIS	PM	Ensete sp.	1	100	Plant unit	
Germany	PIS	PM	Euterpe sp.	1	0.12	kg	
Germany	PIS	PM	<i>Gronophyllum</i> sp.	1	0.1	kg	
Germany	PIS	PM	Heliconia sp.	1	0.8	kg	
Germany	PIS	PM	<i>Heliconia</i> sp.	not given	300	Plant unit	
Germany	PIS	PM	Heterospathe sp.	1	0.1	kg	
Germany	PIS	PM	Howea sp.	2	0.4	kg	
Germany	PIS	PM	Hydriastele sp.	1	0.9	kg	
Germany	PIS	PM	Hyophorbe sp.	2	0.51	kg	
Germany	PIS	PM	Jubaea sp.	1	1	kg	
Germany	PIS	PM	Latania sp.	1	0.4	kg	
Germany	PIS	PM	<i>Licuala</i> sp.	4	1.76	kg	
Germany	PIS	PM	<i>Lilium</i> sp.	1	0.02	kg	
Germany	PIS	PM	<i>Lobelia</i> sp.	2	0.04	kg	
Germany	PIS	PM	<i>Marojejya</i> sp.	1	0.4	kg	
Germany	PIS	PM	<i>Musa</i> sp.	1	1,100	Plant unit	
Germany	PIS	PM	Nannorrhops ricthiana	1	0.1	kg	
Germany	PIS	PM	<i>Nolina</i> sp.	1	1,100	Plant unit	
Germany	PIS	PM	Phoenix sp.	1	1	kg	
Germany	PIS	PM	Pholidostachys sp.	1	0.3	kg	
Germany	PIS	PM	Pseudophoenix sp.	2	0.61	kg	
Germany	PIS	PM	Ptychosperma	2	3.52	kg	

Origin	Pathway	Ctype ^a	Commodity	# of ship. ^b	Quantity	Units	Reportable Pests Intercepted ^c
			sp.				
Germany	PIS	PM	Ravenala sp.	1	0.01	kg	
Germany	PIS	PM	Ravenea sp.	1	0.01	kg	
Germany	PIS	PM	<i>Rhapis</i> sp.	1	4,000	Plant unit	
Germany	PIS	PM	Rhopalostylis sp.	1	0.06	kg	
Germany	PIS	PM	Roystonea sp.	2	0.11	kg	
Germany	PIS	PM	<i>Strelitzia</i> sp.	2	0.06	kg	
Germany	PIS	PM	Syagrus sp.	1	0.01	kg	
Germany	PIS	PM	Trachycarpus sp.	3	1.07	kg	
Germany	PIS	PM	Welwitschia mirabilis	1	0.007	kg	
Germany	PIS	PM	Wodyetia bifurcata	1	0.01	kg	
Germany	USPS	PM	Agave sp.	1	1	kg	
Ghana	PIS	PM	Argyreia sp.	1	21	kg	
Guam	PIS	PM	Bromelia sp.	1	25	Plant unit	
Guam	PIS	PM	Euphorbia sp.	1	10	Plant unit	
Guam	PIS	PM	Sorghum sp.	1	120	Plant unit	
Guatemala	PIS	PM	Pothos sp.	2	12,000	Plant unit	
Honduras	PIS	PM	Acrocarpus sp.	1	100	Gram	
Honduras	PIS	PM	Azadirachta sp.	1	200	Gram	
Honduras	PIS	PM	Cajanus sp.	1	200	Gram	
Honduras	PIS	PM	Dalbergia sp.	2	550	Gram	
Honduras	PIS	PM	Eucalyptus sp.	1	0.025	kg	
Honduras	PIS	PM	<i>Gliricidia</i> sp.	1	0.05	kg	
Honduras	PIS	PM	Ochroma sp.	1	50	Gram	
Honduras	PIS	PM	Pterocarpus sp.	1	50	Gram	
Honduras	PIS	PM	Swietenia humilis	1	1	kg	
Honduras	PIS	PM	Tectona sp.	1	1	kg	
Hong Kong	PIS	PM	Allium fistulosum	1	2	kg	
Hong Kong	PIS	PM	Allium sp.	2	45.46	kg	
Hong Kong	PIS	PM	Brassica sp.	1	12	kg	
Hong Kong	PIS	PM	Coriandrum sp.	1	2	kg	
Hong Kong	PIS	PM	Cucumis sp.	1	2	kg	
Hong Kong	PIS	PM	Rhapis sp.	1	5,000	Plant unit	
Hong Kong	USPS	PM	Allium sp.	3	52	kg	
Hong Kong	USPS	PM	Amaranthus sp.	1	3	kg	
Hong Kong	USPS	PM	Apium sp.	1	1	kg	
Hong Kong	USPS	PM	Brassica sp.	15	245	kg	
Hong Kong	USPS	PM	Coriandrum sp.	1	10	kg	
Hong Kong	USPS	PM	Momordica sp.	1	1	kg	1
Hong Kong	USPS	PM	Raphanus sp.	1	3	kg	
Hong Kong	USPS	PM	Solanum sp.	1	1	kg	
India	PIS	PM	Camellia sp.	1	36	kg	1
India	PIS	PM	Vanilla sp.	1	500	Plant unit	1
Indonesia	PIS	LU	Potamogeton Sp.	2	150	Plant unit	1
Indonesia	PIS	PM	Acorus sp.	12	335	Plant unit	1

Origin	Pathway	Ctype ^a	Commodity	# of ship. ^b	Quantity	Units	Reportable Pests Intercepted ^c
Indonesia	PIS	PM	Aglaonema sp.	1	7	Plant unit	
Indonesia	PIS	PM	Alocasia sp.	1	7	Plant unit	
Indonesia	PIS	PM	Alternanthera sessilis	6	155	Plant unit	
Indonesia	PIS	PM	Alternanthera sp.	54	11,349	Plant unit	
Indonesia	PIS	PM	Alyssoides sp.	1	2	kg	
Indonesia	PIS	PM	Amherstia sp.	1	3	Plant unit	
Indonesia	PIS	PM	Ammannia sp.	28	1,735	Plant unit	
Indonesia	PIS	PM	Ammocharis sp.	1	25	Plant unit	
Indonesia	PIS	PM	Ammoricia sp.	7	225	Plant unit	
Indonesia	PIS	PM	Amordica sp.	7	705	Plant unit	
Indonesia	PIS	PM	Anubias sp.	60	6,372	Plant unit	
Indonesia	PIS	PM	Aponogeton sp.	50	5,622	Plant unit	
Indonesia	PIS	PM	Aquilaria malaccensis	1	1	kg	
Indonesia	PIS	PM	Aquilaria malaccensis	not given	10	Plant unit	
Indonesia	PIS	PM	Arenga sp.	1	0.08	kg	
Indonesia	PIS	PM	Artocarpus heterophyllus	2	13	Plant unit	
Indonesia	PIS	PM	Asplenium sp.	1	7	Plant unit	
Indonesia	PIS	PM	Bacopa sp.	56	9,932	Plant unit	
Indonesia	PIS	PM	Barringtonia sp.	1	1.3	kg	
Indonesia	PIS	PM	Barringtonia sp.	not given	2	Plant unit	
Indonesia	PIS	PM	Bauhinia sp.	1	10	Plant unit	
Indonesia	PIS	PM	<i>Blyxa</i> sp.	50	7,314	Plant unit	
Indonesia	PIS	PM	Cabomba sp.	56	50,572	Plant unit	
Indonesia	PIS	PM	Callitris sp.	1	1	Plant unit	
Indonesia	PIS	PM	Calyptrocalyx sp.	1	0.2	kg	
Indonesia	PIS	PM	Calyptrocalyx sp.	not given	150	Plant unit	
Indonesia	PIS	PM	Cardamine sp.	13	750	Plant unit	
Indonesia	PIS	PM	Caryota sp.	1	0.04	kg	
Indonesia	PIS	PM	<i>Ceratophyllum</i> sp.	5	205	Plant unit	
Indonesia	PIS	PM	Ceratopteris sp.	28	1,665	Plant unit	
Indonesia	PIS	PM	Chlorophytum sp.	36	3,165	Plant unit	
Indonesia	PIS	PM	Cordyline sp.	15	639	Plant unit	
Indonesia	PIS	PM	Crassula sp.	39	3,320	Plant unit	1
Indonesia	PIS	PM	Croton sp.	1	50	Plant unit	
Indonesia	PIS	PM	Cryptocoryne sp.	58	31,912	Plant unit	
Indonesia	PIS	PM	<i>Cupressus</i> sp.	1	19	Plant unit	
Indonesia	PIS	PM	Cyperus sp.	12	730	Plant unit	
Indonesia	PIS	PM	<i>Cyrtosperma</i> sp.	1	2	Plant unit	
Indonesia	PIS	PM	Dahlia sp.	1	1	Plant unit	
Indonesia	PIS	PM	Dalbergia sp.	1	3	Plant unit	

Origin	Pathway	Ctype ^a	Commodity	# of ship. ^b	Quantity	Units	Reportable Pests Intercepted ^c
Indonesia	PIS	PM	Dracaena sanderiana	2	75	Plant unit	
Indonesia	PIS	PM	Dracaena sp.	56	3,597	Plant unit	
Indonesia	PIS	PM	Drymophloeus	1	0.04	kg	
muonesia	115	1 1 1 1	sp.	-	0.04	16	
Indonesia	PIS	PM	Drynaria sp.	1	1	Plant unit	
Indonesia	PIS	PM	Durio sp.	1	1	kg	
Indonesia	PIS	PM	Durio sp.	not	58	Plant unit	
	-			given			
Indonesia	PIS	PM	Durio zibethinus	1	43	Plant unit	
Indonesia	PIS	PM	Echinodorus sp.	77	28,650	Plant unit	General cargo: <i>Cercospora</i> sp. (pathogen); Permit cargo: <i>Cercospora</i> sp. (pathogen), <i>Phoma</i> sp. (pathogen), species of Homoptera (arthropod), species of Insecta (arthropod), species of Pseudococcidae (arthropod)
Indonesia	PIS	PM	Echinopsis sp.	1	76	Plant unit	(artinopou)
Indonesia	PIS	PM	Egeria sp.	27	1,435	Plant unit	
Indonesia	PIS	PM	Eichhornia sp.	1	50	Plant unit	
Indonesia	PIS	PM	<i>Elatostema</i> sp.	1	5	Plant unit	
Indonesia	PIS	PM	Eleocharis sp.	54	38,020	Plant unit	
Indonesia	PIS	PM	Elodea sp.	38	5,980	Plant unit	
Indonesia	PIS	PM	Epiphyllum sp.	1	2	Plant unit	
Indonesia	PIS	PM	Etlingera sp.	1	2	Plant unit	
Indonesia	PIS	PM	Eusteralis sp.	30	3,375	Plant unit	
Indonesia	PIS	PM	Garcinia dulcis	1	0.1	kg	
Indonesia	PIS	PM	Garcinia dulcis	not	10	Plant unit	
				given			
Indonesia	PIS	PM	Garcinia	1	30	Plant unit	
			mangostana				
Indonesia	PIS	PM	Glossostigma sp.	35	578	Plant unit	
Indonesia	PIS	PM	Gronophyllum sp.	1	0.04	kg	
Indonesia	PIS	PM	Gronophyllum sp.	not given	200	Plant unit	
Indonesia	PIS	PM	Gymnocoronis sp.	27	1,050	Plant unit	
Indonesia	PIS	PM	Hemigraphis sp.	37	2,110	Plant unit	1
Indonesia	PIS	PM	Heteranthera sp.	39	3,505	Plant unit	1

Origin	Pathway	Ctype ^a	Commodity	# of ship. ^b	Quantity	Units	Reportable Pests Intercepted ^c
Indonesia	PIS	PM	Hydrocotyle sp.	39	3,105	Plant unit	
Indonesia	PIS	PM	Hygrophila sp.	67	14,546	Plant unit	Permit cargo: Phoma sp. (pathogen), species of Aleyrodidae, species of Aphididae, species of Pseudococcidae
Indonesia	PIS	PM	Lagarosiphon major	13	650	Plant unit	
Indonesia	PIS	PM	Lepisanthes sp.	1	2	kg	
Indonesia	PIS	PM	Lepisanthes sp.	not given	11	Plant unit	
Indonesia	PIS	PM	<i>Licuala</i> sp.	1	0.04	kg	
Indonesia	PIS	PM	<i>Licuala</i> sp.	not given	50	Plant unit	
Indonesia	PIS	PM	Lilaeopsis sp.	16	5,185	Plant unit	
Indonesia	PIS	PM	Limnophila sessiliflora	1	25	Plant unit	
Indonesia	PIS	PM	Limnophila sp.	25	1,395	Plant unit	
Indonesia	PIS	PM	Lindera sp.	2	75	Plant unit	
Indonesia	PIS	PM	Lindernia sp.	39	3,055	Plant unit	
Indonesia	PIS	PM	<i>Lobelia</i> sp.	47	2,160	Plant unit	Permit cargo: species of Hemiptera (arthropod)
Indonesia	PIS	PM	Ludwigia sp.	58	19,237	Plant unit	Permit cargo: species of Mollusca
Indonesia	PIS	PM	Lycopodium sp.	1	49	Plant unit	
Indonesia	PIS	PM	Lysimachia sp.	50	6,650	Plant unit	
Indonesia	PIS	PM	Mangifera indica	1	1	Plant unit	Baggage: Aulacaspis tubercularis (arthropod)
Indonesia	PIS	PM	Maniltoa sp.	1	900	Plant unit	
Indonesia	PIS	PM	<i>Marattia</i> sp.	1	1	Plant unit	
Indonesia	PIS	PM	<i>Marsilea</i> sp.	14	730	Plant unit	
Indonesia	PIS	PM	Mayaca fluviatilis	4	400	Plant unit	
Indonesia	PIS	PM	Mayaca sp.	55	5,351	Plant unit	
Indonesia	PIS	PM	<i>Micranthemum</i> Sp.	46	8,307	Plant unit	
Indonesia	PIS	PM	Microsorum sp.	57	21,540	Plant unit	Permit cargo: Herpetogramma sp. (arthropod), species of

Origin	Pathway	Ctype ^a	Commodity	# of ship. ^b	Quantity	Units	Reportable Pests Intercepted ^c
							Margarodidae
							(arthropod)
Indonesia	PIS	PM	<i>Myriophyllum</i> sp.	55	9,235	Plant unit	
Indonesia	PIS	PM	Nesaea sp.	36	3,685	Plant unit	
Indonesia	PIS	PM	Nomaphila sp.	46	10,585	Plant unit	Permit cargo: <i>Cladosporium</i> sp. (pathogen), <i>Planococcus</i> sp. (arthropod), species of Aleyrodidae (arthropod), species of Aphididae (arthropod), species of Pseudococcidae (arthropod)
Indonesia	PIS	PM	Nuphar sp.	41	1,437	Plant unit	(arthropod)
Indonesia	PIS	PM	Nymphaea sp.	13	777	Plant unit	
Indonesia	PIS	PM	Nymphoides sp.	8	517	Plant unit	
Indonesia	PIS	PM	Ophiopogon sp.	39	1,222	Plant unit	Permit cargo:
muonesia	FIJ	FIVI	opinopogon sp.	55	1,222		Succinea sp. (mollusc)
Indonesia	PIS	PM	Osmoxylon sp.	1	5	Plant unit	
Indonesia	PIS	PM	Ottelia alismoides	5	235	Plant unit	
Indonesia	PIS	PM	Pandanus sp.	1	13	Plant unit	Permit cargo: species of Pseudococcidae (arthropod)
Indonesia	PIS	PM	Philodendron sp.	1	25	Plant unit	
Indonesia	PIS	PM	Pinanga sp.	1	0.04	kg	
Indonesia	PIS	PM	Platycerium sp.	2	50	Plant unit	
Indonesia	PIS	PM	Pogostemon sp.	11	1,830	Plant unit	
Indonesia	PIS	PM	Potamogeton Sp.	41	5,710	Plant unit	
Indonesia	PIS	PM	Ptychosperma sp.	1	500	Plant unit	
Indonesia	PIS	PM	Rhapis sp.	1	400	Plant unit	
Indonesia	PIS	PM	<i>Riccia</i> sp.	1	1	kg	
Indonesia	PIS	PM	Riccia sp.	not given	1	Plant unit	
Indonesia	PIS	PM	Richea sp.	1	1	Plant unit	
Indonesia	PIS	PM	Rorippa nasturtium- aquaticum	1	60	Plant unit	
Indonesia	PIS	PM	<i>Rorippa</i> sp.	11	525	Plant unit	
Indonesia	PIS	PM	Rotala sp.	60	20,305	Plant unit	

Origin	Pathway	Ctype ^a	Commodity	# of ship. ^b	Quantity	Units	Reportable Pests Intercepted ^c
Indonesia	PIS	PM	Rothmannia sp.	1	610	Plant unit	
Indonesia	PIS	PM	Sagittaria sagittifolia	1	200	Plant unit	
Indonesia	PIS	PM	Sagittaria sp.	59	9,860	Plant unit	Permit cargo: <i>Cercospora</i> sp. (pathogen), species of Aphididae (arthropod)
Indonesia	PIS	PM	Saraca sp.	1	20	Plant unit	
Indonesia	PIS	PM	Saururus sp.	19	505	Plant unit	
Indonesia	PIS	PM	Schismatoglottis sp.	1	2	Plant unit	
Indonesia	PIS	PM	Spathiphyllum sp.	40	2,045	Plant unit	Permit cargo: Aleurothrixus sp. (arthropod), species of Pseudococcidae (arthropod), species of Tortricidae (arthropod)
Indonesia	PIS	PM	Stenocereus sp.	1	1	Plant unit	
Indonesia	PIS	PM	Syngonium sp.	15	425	Plant unit	
Indonesia	PIS	PM	<i>Synnema</i> sp.	29	2,310	Plant unit	
Indonesia	PIS	PM	Syzygium sp.	1	48	Plant unit	
Indonesia	PIS	PM	Tectona sp.	1	675	Plant unit	General cargo: <i>Cryptotermes</i> sp. (arthropod)
Indonesia	PIS	PM	Tectona sp.	2	60	kg	
Indonesia	PIS	PM	Thryptomene sp.	1	40	Plant unit	
Indonesia	PIS	PM	Thuja sp.	1	3	Plant unit	
Indonesia	PIS	PM	Tonina sp.	45	2,065	Plant unit	
Indonesia	PIS	PM	<i>Trapa</i> sp.	6	95	Plant unit	
Indonesia	PIS	PM	Trichocoronis sp.	6	532	Plant unit	
Indonesia	PIS	PM	Trichomanes sp.	28	1,140	Plant unit	
Indonesia	PIS	PM	Vallisneria sp.	60	40,696	Plant unit	Permit cargo: species of Mollusca
Indonesia	PIS	PM	<i>Vesicularia</i> - Use Moss - Bryophyta	12	23	Plant unit	
Indonesia	PIS	PM	Watsonia sp.	1	2	Plant unit	
Indonesia	PIS	PM	Wrightia sp.	1	2,000	Plant unit	
Ireland	PIS	PM	Astelia sp.	1	10	Plant unit	
Ireland	PIS	PM	Phormium sp.	4	156	Plant unit	
Israel	USPS	PM	Cucumis sativus	1	1	kg	
Italy	PIS	PM	Cordyline sp.	1	48	kg	
Italy	PIS	PM	Nymphaea sp.	1	0.2	kg	

Origin	Pathway	Ctype ^a	Commodity	# of ship. ^b	Quantity	Units	Reportable Pests Intercepted ^c
Japan	Airport	CF	Dendrobium sp.	247	302,895	Stems	
Japan	Airport	CF	Lotus	1	100	Stems	
Japan	Airport	CF	Oxypetalum	1	50	Stems	
Japan	Airport	CF	Paeonia	1	10	Stems	
Japan	Airport	CF	<i>Rosa</i> sp.	3	425	Stems	
Japan	Airport	CF	Stemona	1	60	Stems	
Japan	Airport	FV	Arrowroot	2	100	kg	
Japan	Airport	FV	Asparagus	1	40	kg	Permit cargo: Chrysodeixis eriosoma (arthropod)
Japan	Airport	FV	Burdock	120	1,615	kg	
Japan	Airport	FV	Carrot	108	1,423	kg	
Japan	Airport	FV	Cucumber	133	6,537	kg	
Japan	Airport	FV	Dasheen	6	76	kg	
Japan	Airport	FV	Eggplant	111	1,148	kg	
Japan	Airport	FV	Ginger, Bracts	339	903	kg	
Japan	Airport	FV	Leek	70	439	kg	
Japan	Airport	FV	Lily Bulb	1	5	kg	
Japan	Airport	FV	Lotus Root	63	254	kg	
Japan	Airport	FV	Melon	38	817	kg	
Japan	Airport	FV	Mushroom	592	33,059	kg	
Japan	Airport	FV	Onion	54	362	kg	
Japan	Airport	FV	Pepper	98	313	kg	
Japan	Airport	FV	Perilla	7	12	kg	
Japan	Airport	FV	Radish	208	10,942	kg	
Japan	Airport	FV	Sand Pear	3	147	kg	
Japan	Airport	FV	Strawberry	68	968	kg	
Japan	Airport	FV	Sweet Potato	1	100	kg	
Japan	Airport	FV	Tomato	109	1,253	kg	
Japan	Airport	FV	Wasabi	113	177	kg	
Japan	Airport	FV	Yam	176	3,099	kg	
Japan	Maritime	FV	Apple	4	102,810	kg	
Japan	Maritime	FV	Squash	5	2,301	kg	
Japan	Maritime	FV	Waterchestnut	3	1,350	kg	
Japan	Maritime	FV	Burdock	28	23,349.5	kg	
Japan	Maritime	FV	Dasheen	1	540	kg	
Japan	Maritime	FV	Onion	1	800	kg	
Japan	Maritime	FV	Sand Pear	11	141,825	kg	
Japan	Maritime	FV	Yam	89	48,950	kg	
Japan	Maritime	PM	Allium sp.	1	3	kg	
Japan Japan	Maritime	PM	Cucumis sp.	1	1	kg	
Japan	Maritime	PM	Raphanus sp.	1	1	kg	Permit cargo: Delia sp. (arthropod), Listroderes sp. (arthropod), species of

Origin	Pathway	Ctype ^a	Commodity	# of ship. ^b	Quantity	Units	Reportable Pests Intercepted ^c
							Aphididae (arthropod), species of Lepidoptera (arthropod), species of Pyraustinae (arthropod)
Japan	Maritime	PM	<i>Solanum</i> sp.	1	1	kg	Permit cargo: species of Aphididae (arthropod), species of Thripidae (arthropod), species of Thysanoptera (arthropod)
Japan	Maritime	PM	<i>Vigna</i> sp.	1	9	kg	
Japan	PIS	PM	Aerides sp.	1	5	Plant unit	
Japan	PIS	PM	Ascocentrum sp.	1	8	Plant unit	
Japan	PIS	PM	Camellia sp.	2	4,040	Plant unit	
Japan	PIS	PM	Cattleya sp.	1	2	Flask	
Japan	PIS	PM	Cattleya sp.	9	440	Plant unit	
Japan	PIS	PM	Coelogyne sp.	1	16	Plant unit	
Japan	PIS	PM	Cucurbita moschata	1	0.908	kg	
Japan	PIS	PM	Daucus carota	1	0.03	kg	
Japan	PIS	PM	Dendrobium sp.	3	6,503	Plant unit	
Japan	PIS	PM	Encyclia sp.	1	1	Plant unit	
Japan	PIS	PM	Epidendrum sp.	1	1	Plant unit	
Japan	PIS	PM	Ficinia Sp.	2	18	Plant unit	
Japan	PIS	PM	<i>Gardenia</i> sp.	1	3	Plant unit	Baggage: Thrips sp. (arthropod), Thrips florum (arthropod)
Japan	PIS	PM	<i>Laelia</i> sp.	1	3	Plant unit	
Japan	PIS	PM	Monochoria sp.	1	0.001	kg	
Japan	PIS	PM	Nelumbo nucifera	1	14	Plant unit	
Japan	PIS	PM	Nuphar sp.	1	16	Plant unit	
Japan	PIS	PM	Nymphaea sp.	2	47	Plant unit	
Japan	PIS	PM	Phalaenopsis sp.	2	405	Plant unit	
Japan	PIS	PM	Raphanus sativus	1	0.94	kg	Permit cargo: species of Plutellidae, species of Syrphidae, species of

Origin	Pathway	Ctype ^a	Commodity	# of ship. ^b	Quantity	Units	Reportable Pests Intercepted ^c
							Thysanoptera, species of Tortricidae; Mail: species of Aphididae
Japan	PIS	PM	Rhapis sp.	3	712	Plant unit	
Japan	PIS	PM	Salix sp.	1	19	Plant unit	
Japan	PIS	PM	Solanum melongena	1	1.362	kg	
Japan	PIS	PM	Sophronitis sp.	1	1	Plant unit	
Japan	PIS	PM	Spinacia oleracea	1	2.27	kg	
Japan	PIS	PM	Vanda sp.	1	42	Plant unit	
Japan	PIS	PM	Vigna unguiculata ssp. unguiculata	1	13.62	kg	
Japan	USPS	PM	Allium sp.	1	2	kg	
Japan	USPS	PM	Anthriscus sp.	1	10	kg	
Japan	USPS	PM	Benincasa sp.	1	7	kg.	
Japan	USPS	PM	Brassica sp.	10	62	kg	
Japan	USPS	PM	Chrysanthemum sp.	1	22	kg	
Japan	USPS	PM	Corchorus sp.	1	11	kg	
Japan	USPS	PM	Cucumis sativus	6	13	kg	Permit cargo: species of Crambidae
Japan	USPS	PM	Cucumis sp.	1	1	kg	
Japan	USPS	PM	Glycine max	2	72	kg	
Japan	USPS	PM	Lagenaria sp.	3	11	kg	
Japan	USPS	PM	Luffa sp.	1	3	kg	
Japan	USPS	PM	Momordica sp.	4	35	kg	
Japan	USPS	PM	Perilla sp.	1	55	kg	
Japan	USPS	PM	Raphanus sp.	5	149	kg	
Japan	USPS	PM	Spinacia sp.	2	77	kg	
Korea, South	Airport	FV	Grape	1	52	kg	
Korea, South	Airport	FV	Pear	1	17	kg	
Korea, South	Airport	FV	Persimmon	1	1,120	kg	
Korea, South	Airport	FV	Sand Pear	1	3,400	kg	Permit cargo: species of Carposinidae (arthropod), species of Pseudococcidae (arthropod), species of Tortricidae

Origin	Pathway	Ctype ^a	Commodity	# of ship. ^b	Quantity	Units	Reportable Pests Intercepted ^c
	-			-			(arthropod)
Korea,	Maritime	FV	Garlic	1	18,500	kg	
South	Wantine		Garne	1	18,500	мg	
Korea,	Maritime	FV	Grape	1	5,100	kg	
South					-,	0	
Korea,	Maritime	FV	Sand Pear	86	1,449,360	kg	
South						_	
Korea,	PIS	PM	Cymbidium sp.	1	7	Plant unit	
South							
Korea,	PIS	PM	Phalaenopsis sp.	1	30,000	Plant unit	
South							
Korea,	PIS	PM	Zea mays	2	80	kg	
South							
Korea,	USPS	PM	Allium sp.	2	4	kg	
South							
Korea,	USPS	PM	Capsicum sp.	1	1	kg	
South		DN 4	Cadananaiaan	1	1	li a	
Korea,	USPS	PM	Codonopsis sp.	1	1	kg	
South Korea,	USPS	PM	Cucumis sativus	1	1	ka	
South	03P3	PIVI		1	T	kg	
Korea,	USPS	PM	Lactuca sp.	2	2	kg	
South	0515	1 101		2	2	16	
Korea,	USPS	PM	Lycopersicon	1	1	kg	
South			esculentum			0	
Korea,	USPS	PM	Perilla sp.	1	2	kg	
South							
Korea,	USPS	PM	Platycodon sp.	1	1	kg	
South							
Korea,	USPS	PM	Raphanus sp.	1	2	kg	
South							
Korea,	USPS	PM	<i>Solanum</i> sp.	1	1	kg	
South							
Laos	PIS	PM	Tectona sp.	1	70	kg	
Malaysia	PIS	PM	Adenium sp.	2	11	Plant unit	
Malaysia	PIS	PM	Allamanda sp.	1	5	Plant unit	
Malaysia	PIS	PM	Alocasia sp.	1	20	Plant unit	
Malaysia	PIS	PM	Alpinia sp.	1	20	Plant unit	
Malaysia	PIS	PM	Annona sp.	1	19	Plant unit	
Malaysia	PIS	PM	Aquilaria	1	100	Plant unit	
Malaveia	DIC		malaccensis	2	020	Diant	
Malaysia	PIS	PM DM	Bauhinia sp.	3	820	Plant unit	
Malaysia	PIS	PM DM	Bougainvillea sp.	6	2,650	Plant unit	
Malaysia	PIS	PM DM	Caladium sp.	1	10	Plant unit	
Malaysia	PIS PIS	PM PM	Calamus sp.	1	10 5	Plant unit Plant unit	
Malaysia		-	Calliandra sp.	1			
Malaysia	PIS	PM DM	Canna sp.	1	60	Plant unit	
Malaysia	PIS	PM	Carica papaya	1	1	Gram	

.		c: a		# of	a		Reportable Pests
Origin	Pathway	Ctype ^a	Commodity	ship. ^b	Quantity	Units	Intercepted ^c
Malaysia	PIS	PM	Cassia sp.	1	25	Plant unit	
Malaysia	PIS	PM	Chamaedorea	1	2,000	Plant unit	
	DIG	514	sp.		20		
Malaysia	PIS	PM	Chrysalidocarpus	1	20	Plant unit	
Malavia	DIC	DN 4	sp.	2	140	Diantunit	
Malaysia	PIS	PM	Codiaeum sp.	2	140	Plant unit	
Malaysia	PIS	PM	Cordyline sp.	3	220	Plant unit	
Malaysia	PIS	PM	Costus sp.	2	30	Plant unit	
Malaysia	PIS	PM	Curcuma sp.	1	1,200	Plant unit	
Malaysia	PIS	PM	Cyrtostachys sp.	2	105	Plant unit	
Malaysia	PIS	PM	Dendrobium sp.	1	1	Flask	
Malaysia	PIS	PM	Dendrobium sp.	not	15	Plant unit	
				given			
Malaysia	PIS	PM	Dimocarpus longan	1	14	Plant unit	
Malaysia	PIS	PM	Dracaena	9	85,008	Plant unit	
malaysia	110		sanderiana	5	00,000		
Malaysia	PIS	PM	Dracaena sp.	10	62,093	Plant unit	Permit cargo:
				_	- ,		species of
							Diaspididae
							(arthropod)
Malaysia	PIS	PM	Dypsis sp.	4	1,270	Plant unit	
Malaysia	PIS	PM	Excoecaria sp.	3	405	Plant unit	
Malaysia	PIS	PM	Furcraea sp.	1	5	Plant unit	
Malaysia	PIS	PM	Gardenia sp.	2	15	Plant unit	
Malaysia	PIS	PM	Heliconia sp.	2	150	Plant unit	
Malaysia	PIS	PM	Hylocereus sp.	1	60	Plant unit	
Malaysia	PIS	PM	<i>Ixora</i> sp.	1	10	Plant unit	
Malaysia	PIS	PM	Jatropha sp.	2	10	Plant unit	
Malaysia	PIS	PM	Johannesteijsma	1	5	Plant unit	
,,			nnia sp.		-		
Malaysia	PIS	PM	Kopsia sp.	2	70	Plant unit	
Malaysia	PIS	PM	Lagerstroemia	1	10	Plant unit	
	-		indica		-		
Malaysia	PIS	PM	Lagerstroemia	1	10	Plant unit	
,			sp.				
Malaysia	PIS	PM	Lantana sp.	1	5	Plant unit	
Malaysia	PIS	PM	Mangifera indica	1	33	Plant unit	
Malaysia	PIS	PM	Manilkara	1	2	Plant unit	
			zapota				
Malaysia	PIS	PM	Maranta sp.	1	10	Plant unit	
Malaysia	PIS	PM	Mokara	1	10	Plant unit	1
Malaysia	PIS	PM	Monstera	1	5	Plant unit	1
	_		deliciosa		-		
Malaysia	PIS	PM	Monstera sp.	2	40	Plant unit	1
Malaysia	PIS	PM	Murraya sp.	1	50	Plant unit	1
Malaysia	PIS	PM	Mussaenda sp.	1	10	Plant unit	
Malaysia	PIS	PM	Nepenthes sp.	1	360	Plant unit	1
Malaysia	PIS	PM	Ophiopogon sp.	2	70	Plant unit	

Origin	Pathway	Ctype ^a	Commodity	# of ship. ^b	Quantity	Units	Reportable Pests Intercepted ^c
Malaysia	PIS	PM	Pachira aquatica	1	40	Plant unit	•
Malaysia	PIS	PM	Pachira sp.	1	100	Plant unit	
Malaysia	PIS	PM	Pandanus sp.	1	5	Plant unit	
Malaysia	PIS	PM	Peltophorum sp.	1	5	Plant unit	
Malaysia	PIS	PM	Philodendron sp.	1	5	Plant unit	
Malaysia	PIS	PM	Pleomele sp.	1	5	Plant unit	
Malaysia	PIS	PM	Plumeria sp.	1	10	Plant unit	
Malaysia	PIS	PM	Pouteria sp.	1	13	Plant unit	
Malaysia	PIS	PM	Pseuderanthemu m sp.	1	10	Plant unit	
Malaysia	PIS	PM	Ravenala sp.	1	10	Plant unit	
Malaysia	PIS	PM	Rhapis sp.	5	2,125	Plant unit	
Malaysia	PIS	PM	Rhodophiala sp.	1	5	Plant unit	
Malaysia	PIS	PM	Roystonea sp.	1	5	Plant unit	
Malaysia	PIS	PM	Samanea sp.	2	15	Plant unit	
Malaysia	PIS	PM	Sansevieria sp.	3	160	Plant unit	
Malaysia	PIS	PM	Veitchia sp.	2	2,100	Plant unit	
Malaysia	PIS	PM	Zamia sp.	1	5	Plant unit	
Malaysia	PIS	PM	Zephyranthes sp.	1	40	Plant unit	
Malaysia	PIS	PM	Zyzygium sp.	1	4	Plant unit	
Mexico	PIS	PM	Psidium guajava	1	0.5	kg	
Micronesia	Airport	FV	Betel-Nut	1	525	kg	
Micronesia	PIS	PM	Ageratum sp.	2	12	Plant unit	
Micronesia	PIS	PM	Aglaia sp.	1	5	Plant unit	
Micronesia	PIS	PM	Aleurites sp.	1	5	Plant unit	
Micronesia	PIS	PM	Alocasia sp.	1	5	Plant unit	
Micronesia	PIS	PM	Asplenium sp.	1	6	Plant unit	
Micronesia	PIS	PM	Barringtonia sp.	1	6	Plant unit	
Micronesia	PIS	PM	Cananga sp.	1	5	Plant unit	
Micronesia	PIS	PM	<i>Canavalia</i> sp.	1	5	Plant unit	
Micronesia	PIS	PM	Capsicum sp.	1	5	Plant unit	
Micronesia	PIS	PM	Carica papaya	1	5	Plant unit	
Micronesia	PIS	PM	Cinnamomum sp.	2	11	Plant unit	
Micronesia	PIS	PM	<i>Citrus</i> sp.	1	6	Plant unit	Baggage: <i>Aonidiella</i> sp. (arthropod)
Micronesia	PIS	PM	Clerodendrum sp.	1	6	Plant unit	
Micronesia	PIS	PM	Clinostigma sp.	1	5	Plant unit	
Micronesia	PIS	PM	Cordyline sp.	1	6	Plant unit	
Micronesia	PIS	PM	Curcuma sp.	1	6	Plant unit	
Micronesia	PIS	PM	Cyathea sp.	1	5	Plant unit	
Micronesia	PIS	PM	Cyperus sp.	2	11	Plant unit	
Micronesia	PIS	PM	Davallia sp.	3	15	Plant unit	
Micronesia	PIS	PM	Elaeocarpus sp.	2	10	Plant unit	
Micronesia	PIS	PM	Eleusine sp.	3	16	Plant unit	
Micronesia	PIS	PM	Eugenia sp.	1	5	Plant unit	

Origin	Pathway	Ctype ^a	Commodity	# of ship. ^b	Quantity	Units	Reportable Pests Intercepted ^c
Micronesia	PIS	PM	Eurya sp.	1	5	Plant unit	
Micronesia	PIS	PM	Ficus sp.	2	16	Plant unit	
Micronesia	PIS	PM	Garcinia sp.	2	10	Plant unit	
Micronesia	PIS	PM	Hedychium sp.	1	5	Plant unit	
Micronesia	PIS	PM	Hibiscus sp.	2	11	Plant unit	
Micronesia	PIS	PM	Hoya sp.	1	5	Plant unit	
Micronesia	PIS	PM	Hymenocallis sp.	1	6	Plant unit	
Micronesia	PIS	PM	Ipomoea sp.	2	11	Plant unit	
Micronesia	PIS	PM	Ixora sp.	2	17	Plant unit	
Micronesia	PIS	PM	Ludwigia sp.	1	6	Plant unit	
Micronesia	PIS	PM	Mammea sp.	1	5	Plant unit	
Micronesia	PIS	PM	Marattia sp.	2	10	Plant unit	
Micronesia	PIS	PM	Melastoma malabathricum	2	11	Plant unit	
Micronesia	PIS	PM	Metroxylon sp.	1	5	Plant unit	
Micronesia	PIS	PM	Microsorum sp.	2	11	Plant unit	
Micronesia	PIS	PM	Morinda sp.	2	11	Plant unit	
Micronesia	PIS	PM	Nephrolepis sp.	1	6	Plant unit	
Micronesia	PIS	PM	Phyllanthus sp.	1	6	Plant unit	
Micronesia	PIS	PM	Piper sp.	1	12	Plant unit	
Micronesia	PIS	PM	Premna sp.	2	11	Plant unit	
Micronesia	PIS	PM	Rhizophora sp.	2	10	Plant unit	
Micronesia	PIS	PM	Saccharum sp.	1	5	Plant unit	
Micronesia	PIS	PM	Scaevola sp.	1	5	Plant unit	
Micronesia	PIS	PM	Tacca sp.	1	5	Plant unit	
Micronesia	PIS	PM	Terminalia sp.	1	6	Plant unit	
Micronesia	PIS	PM	Thelypteris sp.	2	11	Plant unit	
Micronesia	PIS	PM	Zingiber sp.	1	6	Plant unit	
Netherlands	Airport	CF	Alpinia	1	60	Stems	Permit cargo: <i>Planococcus</i> sp. (arthropod)
Netherlands	Airport	CF	Alstroemeria	2	350	Stems	
Netherlands	Airport	CF	Amaryllis	2	67	Stems	
Netherlands	Airport	CF	Anthurium	2	934	Stems	
Netherlands	Airport	CF	Aralia	1	100	Stems	
Netherlands	Airport	CF	Aspidistra	2	7	Stems	
Netherlands	Airport	CF	Bouvardia	1	40	Stems	
Netherlands	Airport	CF	Chrysanthemum	1	240	Stems	
Netherlands	Airport	CF	Cymbidium	1	60	Stems	
Netherlands	Airport	CF	Delphinium sp.	1	40	Stems	
Netherlands	Airport	CF	Dendrobium	2	160	Stems	
Netherlands	Airport	CF	Dracaena	1	10	Stems	
Netherlands	Airport	CF	Echinops sp.	1	45	Stems	
Netherlands	Airport	CF	Heliconia	1	31	Stems	Permit cargo: species of Lycaenidae (arthropod)
Netherlands	Airport	CF	Hypericum sp.	1	600	Stems	, 1/

Origin	Pathway	Ctype ^a	Commodity	# of ship. ^b	Quantity	Units	Reportable Pests Intercepted ^c
Netherlands	Airport	CF	Leucospermum	1	160	Stems	
Netherlands	Airport	CF	<i>Liatris</i> sp.	1	40	Stems	
Netherlands	Airport	CF	Lilium sp.	2	380	Stems	
Netherlands	Airport	CF	Lysimachia	1	50	Stems	
Netherlands	Airport	CF	Monstera	2	140	Stems	
Netherlands	Airport	CF	Nerine	1	100	Stems	
Netherlands	Airport	CF	Ornithogalum	2	280	Stems	
Netherlands	Airport	CF	Philodendron sp.	1	10	Stems	
Netherlands	Airport	CF	Protea	1	40	Stems	
Netherlands	Airport	CF	<i>Rosa</i> sp.	1	280	Stems	
Netherlands	Airport	CF	Ruscus	2	80	Stems	
Netherlands	Airport	CF	Solidago sp.	1	50	Stems	
Netherlands	Airport	CF	Strelitzia	1	122	Stems	
Netherlands	Airport	CF	Zantedeschia	1	70	Stems	
Netherlands	Airport	PM	Dendrobium sp.	1	7,000	Plant unit	
Netherlands	PIS	PM	Anthurium sp.	3	7,000	Plant unit	
Netherlands	PIS	PM	Oxalis sp.	1	10,000	Plant unit	
New Zealand	Airport	CF	Cymbidium sp.	69	15,204	Stems	
New Zealand	Airport	FV	Apple	2	9	kg	
New Zealand	Airport	FV	Apricot	2	1,110	kg	
New Zealand	Airport	FV	Asparagus	9	10,671	kg	
New Zealand	Airport	FV	Blueberry	16	3,482.5	kg.	
New Zealand	Airport	FV	Cape Gooseberry	1	272	kg	
New Zealand	Airport	FV	Cherry	3	1,950	kg	
New Zealand	Airport	FV	Kiwi	1	118	kg	
New Zealand	Airport	FV	Onion	1	48,080	Each	
New Zealand	Airport	FV	Pumpkin	1	11,000	kg	
New Zealand	Airport	FV	Strawberry	57	51,917	kg	Permit cargo: species of Tortricidae (arthropod)
New Zealand	Airport	PM	Citrus sp.	1	1,000	Plant unit	
New Zealand	Maritime	FV	Macadamia	3	49,125	kg	
New Zealand	Maritime	FV	Pear	6	177,287	kg	
New Zealand	Maritime	FV	Sand Pear	4	62,922	kg	

				# of	.		Reportable Pests
Origin	Pathway	Ctype ^a	Commodity	ship. ^b	Quantity	Units	Intercepted ^c
New	Maritime	FV	Squash	22	316,760	kg	
Zealand							
New	Maritime	FV	Apple	46	2,990,291	kg	
Zealand							
New	Maritime	FV	Kiwi	11	189,852	kg	
Zealand							
New	Maritime	FV	Onion	not	11,129	kg	
Zealand				given			
New	Maritime	FV	Onion	60	2,518,205	kg	
Zealand							
New	PIS	PM	Agapanthus sp.	2	9,000	Plant unit	
Zealand							
New	PIS	PM	Agonis sp.	1	20	Plant unit	
Zealand							
New	PIS	PM	Blechnum sp.	1	55	Plant unit	
Zealand							
New	PIS	PM	Cedrus sp.	1	0.05	kg	
Zealand	1.10			-	0.05	10	
New	PIS	PM	Chamaelaucium	1	40	Plant unit	
Zealand	115	1 1 1 1		1	40	Thank unit	
	PIS	PM	sp.	1	0.23	ka	
New	P15	PIVI	Cryptomeria sp.	1	0.23	kg	
Zealand	DIC	DN 4		4	0.05	1	
New	PIS	PM	Cupressus sp.	1	0.05	kg	
Zealand							
New	PIS	PM	Cyathea sp.	1	32	Plant unit	
Zealand							
New	PIS	PM	Dicksonia sp.	1	10	Plant unit	
Zealand							
New	PIS	PM	<i>Erica</i> sp.	1	40	Plant unit	
Zealand							
New	PIS	PM	Grevillea sp.	1	60	Plant unit	
Zealand							
New	PIS	PM	Leucadendron	1	100	Plant unit	
Zealand			sp.				
New	PIS	PM	Passiflora sp.	1	0.6	kg	
Zealand							
New	PIS	PM	Phormium sp.	1	145	Plant unit	
Zealand							
New	PIS	PM	Protea sp.	1	120	Plant unit	
Zealand							
New	PIS	PM	<i>Telopea</i> sp.	1	120	Plant unit	
Zealand							
New	PIS	PM	Zephyranthes sp.	1	7	kg	1
Zealand	_						
Norfolk	PIS	PM	Howea sp.	4	28,000	Plant unit	
Island				-	_0,000		
Norfolk	PIS	PM	Rhapis sp.	1	100	Plant unit	
Island		1 1 1 1	1110pis sp.		100		
	PIS	PM	Allonhylus so	1	2	Plant unit	
Palau	P13	PIVI	Allophylus sp.	1	3		

Origin	Pathway	Ctype ^a	Commodity	# of ship. ^b	Quantity	Units	Reportable Pests Intercepted ^c
Palau	PIS	PM	Alpinia sp.	1	3	Plant unit	intercepted
Palau	PIS	PM	Averrhoa sp.	1	3	Plant unit	
Palau	PIS	PM	Barringtonia sp.	1	3	Plant unit	
Palau	PIS	PM	Callicarpa sp.	1	3	Plant unit	
Palau	PIS	PM	Cassytha sp.	1	3	Plant unit	
Palau	PIS	PM	Cordyline sp.	1	3	Plant unit	
Palau	PIS	PM	<i>Flacourtia</i> sp.	1	3	Plant unit	
Palau	PIS	PM	Hibiscus sp.	1	3	Plant unit	
Palau	PIS	PM	Lycopodium sp.	1	3	Plant unit	
Palau	PIS	PM	Morinda sp.	1	3	Plant unit	
Palau	PIS	PM	Mussaenda sp.	1	3	Plant unit	
Palau	PIS	PM	Poa sp.	1	3	Plant unit	
Palau	PIS	PM	Premna sp.	1	3	Plant unit	
Palau	PIS	PM	Psidium sp.	1	3	Plant unit	
Palau	PIS	PM	Scaevola sp.	1	3	Plant unit	
Palau	PIS	PM	Spondias sp.	1	3	Plant unit	
Palau	PIS	PM	Terminalia sp.	1	3	Plant unit	
Panama	PIS	PM	Calathea sp.	1	0.5	kg	
Panama	PIS	PM	Etlingera sp.	1	0.5	kg.	
Panama	PIS	PM	Heliconia sp.	1	0.5	kg	
Philippines	Airport	FV	Garlic	1	2	kg	
Philippines	Airport	FV	Ginger, Bracts	1	8	kg	
						kg	Baggage: <i>Aulacaspis</i> <i>tubercularis</i> (arthropod), <i>Sternochetus</i> <i>mangiferae</i> (arthropod), species of Diaspididae (arthropod), species of Pseudococcidae (arthropod)
Philippines	PIS	PM	Adiantum sp.	1	1	Plant unit	
Philippines	PIS	PM	Aglaomorpha sp.	1	1	Plant unit	
Philippines	PIS	PM	Aglaonema sp.	1	38	Plant unit	
Philippines	PIS	PM	Alocasia sp.	2	12	Plant unit	
Philippines	PIS	PM	Ananas comosus	79	11,781,45 0	Plant unit	
Philippines	PIS	PM	Angiopteris sp.	1	8	Plant unit	
Philippines	PIS	PM	Asplenium sp.	1	3	Plant unit	
Philippines	PIS	PM	<i>Begonia</i> sp.	1	6	Plant unit	
Philippines	PIS	PM	Blechnum sp.	1	1	Plant unit	
Philippines	PIS	PM	Bolbitis sp.	1	4	Plant unit	
Philippines	PIS	PM	Bougainvillea sp.	1	35	Plant unit	
Philippines	PIS	PM	Cordyline sp.	1	500	Plant unit	
Philippines	PIS	PM	Cryptanthus sp.	2	1,800	Plant unit	

Origin	Pathway	Ctype ^a	Commodity	# of ship. ^b	Quantity	Units	Reportable Pests Intercepted ^c
Philippines	PIS	PM	Davallia sp.	1	3	Plant unit	
Philippines	PIS	PM	Dieffenbachia sp.	1	8	Plant unit	
Philippines	PIS	PM	Diplazium sp.	1	5	Plant unit	
Philippines	PIS	PM	Dipteris sp.	1	1	Plant unit	
Philippines	PIS	PM	Dracaena	3	295	Plant unit	
			sanderiana				
Philippines	PIS	PM	Dracaena sp.	3	42	Plant unit	
Philippines	PIS	PM	Duranta sp.	1	300	Plant unit	
Philippines	PIS	PM	Elaphoglossum sp.	1	6	Plant unit	
Philippines	PIS	PM	Euphorbia sp.	1	1,200	Plant unit	
Philippines	PIS	PM	Goniophlebium sp.	1	1	Plant unit	
Philippines	PIS	PM	Hippeastrum sp.	1	14	Plant unit	
Philippines	PIS	PM	Hymenophyllum sp.	1	9	Plant unit	
Philippines	PIS	PM	Lecanopteris sp.	1	1	Plant unit	
Philippines	PIS	PM	Lycopodium sp.	2	57	Plant unit	
Philippines	PIS	PM	Microsorum sp.	1	4	Plant unit	
Philippines	PIS	PM	Ophiopogon sp.	1	4	Plant unit	
Philippines	PIS	PM	Pachira aquatica	2	220	Plant unit	
Philippines	PIS	PM	Platycerium sp.	1	45	Plant unit	
Philippines	PIS	PM	Polypodium sp.	1	1	Plant unit	
Philippines	PIS	PM	Pteris sp.	1	4	Plant unit	
Philippines	PIS	PM	Pyrrosia sp.	1	4	Plant unit	
Philippines	PIS	PM	Schismatoglottis sp.	1	2	Plant unit	
Philippines	PIS	PM	Selaginella sp.	1	12	Plant unit	
Philippines	PIS	PM	Spathiphyllum sp.	1	1	Plant unit	
Philippines	PIS	PM	Stenochlaena sp.	1	1	Plant unit	
Philippines	PIS	PM	Tectaria sp.	1	9	Plant unit	1
Philippines	PIS	PM	Thelypteris sp.	1	4	Plant unit	1
Philippines	PIS	PM	Zamioculcas sp.	1	6	Plant unit	1
Singapore	PIS	PM	Acorus sp.	1	25	Plant unit	1
Singapore	PIS	PM	Aglaonema sp.	1	25	Plant unit	
Singapore	PIS	PM	Alternanthera sessilis	3	105	Plant unit	
Singapore	PIS	PM	Alternanthera sp.	4	2,985	Plant unit	
Singapore	PIS	PM	Ammannia sp.	3	700	Plant unit	
Singapore	PIS	PM	Amordica sp.	1	75	Plant unit	
Singapore	PIS	PM	Amorphophallus sp.	1	7	Plant unit	
Singapore	PIS	PM	Annona sp.	1	1	Plant unit	
Singapore	PIS	PM	Anubias sp.	4	570	Plant unit	
Singapore	PIS	PM	Aponogeton sp.	4	520	Plant unit	
Singapore	PIS	PM	Aranda sp.	1	850	Plant unit	

Origin	Pathway	Ctype ^a	Commodity	# of ship. ^b	Quantity	Units	Reportable Pests Intercepted ^c
Singapore	PIS	PM	Areca sp.	1	0.5	kg	
Singapore	PIS	PM	Arenga sp.	1	0.5	kg	
Singapore	PIS	PM	Artocarpus sp.	3	54	Plant unit	
Singapore	PIS	PM	Baccaurea sp.	1	50	Gram	
Singapore	PIS	PM	Bacopa sp.	4	2,325	Plant unit	
Singapore	PIS	PM	Barclaya sp.	1	25	Plant unit	
Singapore	PIS	PM	Blyxa sp.	4	1,390	Plant unit	
Singapore	PIS	PM	Bolbitis sp.	2	300	Plant unit	
Singapore	PIS	PM	Cabomba sp.	4	6,830	Plant unit	
Singapore	PIS	PM	Ceratopteris sp.	2	75	Plant unit	
Singapore	PIS	PM	Chlorophytum sp.	3	190	Plant unit	
Singapore	PIS	PM	Crassula sp.	3	500	Plant unit	
Singapore	PIS	PM	Crinum sp.	1	125	Plant unit	
Singapore	PIS	PM	Cryptocoryne sp.	4	3,940	Plant unit	
Singapore	PIS	PM	Cyrtostachys sp.	1	0.5	kg	
Singapore	PIS	PM	Didiplis sp.	1	25	Plant unit	
Singapore	PIS	PM	Dimocarpus sp.	1	4	Plant unit	
Singapore	PIS	PM	Dracaena sp.	4	550	Plant unit	
Singapore	PIS	PM	Durio sp.	1	0.5	kg	
Singapore	PIS	PM	Durio sp.	2	46	Plant unit	
Singapore	PIS	PM	Echinodorus sp.	6	4,980	Plant unit	
Singapore	PIS	PM	Egeria sp.	4	475	Plant unit	
Singapore	PIS	PM	Elaeis sp.	1	0.1	kg	
Singapore	PIS	PM	Eleocharis sp.	4	6,075	Plant unit	
Singapore	PIS	PM	Elodea sp.	4	300	Plant unit	
Singapore	PIS	PM	Etlingera sp.	1	1	Plant unit	
Singapore	PIS	PM	Garcinia mangostana	1	2	Plant unit	
Singapore	PIS	PM	Garcinia sp.	1	0.01	kg	
Singapore	PIS	PM	<i>Garcinia</i> sp.	not given	8	Plant unit	
Singapore	PIS	PM	Glossostigma sp.	4	96	Plant unit	
Singapore	PIS	PM	<i>Gymnocoronis</i> sp.	3	175	Plant unit	
Singapore	PIS	PM	Hemigraphis sp.	4	590	Plant unit	
Singapore	PIS	PM	Heteranthera sp.	4	250	Plant unit	
Singapore	PIS	PM	Hydrocotyle sp.	4	1,100	Plant unit	
Singapore	PIS	PM	Hygrophila sp.	8	6,400	Plant unit	
Singapore	PIS	PM	Kaempferia sp.	1	2	Plant unit	
Singapore	PIS	PM	Lagarosiphon major	2	50	Plant unit	
Singapore	PIS	PM	<i>Licuala</i> sp.	1	0.5	kg	
Singapore	PIS	PM	Limnophila sessiliflora	1	25	Plant unit	
Singapore	PIS	PM	Limnophila sp.	1	50	Plant unit	
Singapore	PIS	PM	Lindernia sp.	4	300	Plant unit	İ.
Singapore	PIS	PM	Livistona sp.	1	0.5	kg	

Origin	Pathway	Ctype ^a	Commodity	# of ship. ^b	Quantity	Units	Reportable Pests Intercepted ^c
Singapore	PIS	PM	Lobelia sp.	4	460	Plant unit	•
Singapore	PIS	PM	Ludwigia sp.	4	3,525	Plant unit	
Singapore	PIS	PM	Lysimachia sp.	4	1,955	Plant unit	
Singapore	PIS	PM	Marsilea sp.	2	180	Plant unit	
Singapore	PIS	PM	Mayaca sp.	3	875	Plant unit	
Singapore	PIS	PM	Michelia sp.	1	1	Plant unit	
Singapore	PIS	PM	Micranthemum	3	1,188	Plant unit	
01			sp.		,		
Singapore	PIS	PM	Microsorum sp.	4	1,780	Plant unit	
Singapore	PIS	PM	Myriophyllum	4	2,090	Plant unit	
5.			sp.		-		
Singapore	PIS	PM	Nephelium sp.	3	16	Plant unit	
Singapore	PIS	PM	Nesaea sp.	4	1,425	Plant unit	
Singapore	PIS	PM	Normanbya	1	0.5	kg	
			normanbyi				
Singapore	PIS	PM	Nuphar sp.	3	135	Plant unit	
Singapore	PIS	PM	Nymphaea sp.	2	40	Plant unit	
Singapore	PIS	PM	Ophiopogon sp.	4	135	Plant unit	
Singapore	PIS	PM	Pinanga sp.	1	0.5	kg	
Singapore	PIS	PM	Pogostemon sp.	4	1,125	Plant unit	
Singapore	PIS	PM	Potamogeton sp.	4	1,850	Plant unit	
Singapore	PIS	PM	Pouteria sp.	1	1	Plant unit	
Singapore	PIS	PM	Psidium guajava	1	1	Plant unit	
Singapore	PIS	PM	Psidium sp.	1	3	Plant unit	
Singapore	PIS	PM	<i>Quisqualis</i> sp.	1	1	Plant unit	
Singapore	PIS	PM	<i>Rotala</i> sp.	4	2,675	Plant unit	
Singapore	PIS	PM	Sagittaria sp.	4	1,970	Plant unit	
Singapore	PIS	PM	Salacca sp.	1	12	Plant unit	
Singapore	PIS	PM	Saururus sp.	1	55	Plant unit	
Singapore	PIS	PM	Selaginella sp.	2	200	Plant unit	
Singapore	PIS	PM	<i>Spathiphyllum</i> sp.	4	70	Plant unit	
Singapore	PIS	PM	Spondias sp.	1	25	Plant unit	
Singapore	PIS	PM	Syzygium sp.	1	2	Plant unit	
Singapore	PIS	PM	Tonina sp.	4	295	Plant unit	
Singapore	PIS	PM	Trichomanes sp.	3	85	Plant unit	
Singapore	PIS	PM	Vallisneria sp.	4	5,280	Plant unit	
Solomon	PIS	PM	Metroxylon sp.	1	80	kg	
Islands	_					5	
Solomon	PIS	PM	<i>Rhapis</i> sp.	1	1.6	kg	
Islands South Africa	Airport	CF	Erythrina	2	50	Stome	
South Africa	Airport PIS	MC	Permit Pathogen	8	28.5	Stems kg	
	PIS			8 3		kg Plant unit	
South Africa	PIS	PM PM	Camellia sp. Erythrina sp.	3	2,600	Plant unit Plant unit	
South Africa South Africa	PIS	PM	Strelitzia sp.	1	1 22		
						kg kg	
South Africa	USPS	PM	Allium sp.	1	11	kg kg	
South Africa	USPS	PM	Asparagus sp.	2	16	kg	

Origin	Pathway	Ctype ^a	Commodity	# of ship. ^b	Quantity	Units	Reportable Pests Intercepted ^c
Spain	PIS	PM	Euterpe sp.	1	200	Gram	
Spain	PIS	PM	Hibiscus sp.	1	12	Plant unit	
Sri Lanka	PIS	PM	Areca sp.	1	1	kg	
Sri Lanka	PIS	PM	Nepenthes sp.	2	599	Plant unit	
Suriname	PIS	PM	Annona sp.	1	0.1	kg	
Suriname	PIS	PM	Areca sp.	2	4	kg.	
Suriname	PIS	PM	Euterpe sp.	2	0.3	kg	
Suriname	PIS	PM	Heliconia sp.	1	2	Plant unit	
Suriname	PIS	PM	Morinda sp.	1	0.1	kg	
Suriname	PIS	PM	Theobroma sp.	1	0.1	kg	
Sweden	PIS	PM	Hoya sp.	1	29	Plant unit	
Switzerland	PIS	PM	Zea mays	1	100	kg	
Tahiti	PIS	PM	Artocarpus sp.	1	73	Plant unit	
Taiwan	Airport	FV	Bamboo Shoot	10	638	kg	
Taiwan	Airport	FV	Burdock	1	20	kg	
Taiwan	Airport	FV	Mushroom	106	40,857	kg	
Taiwan	Airport	PM	Apium sp.	100	1	kg	
Taiwan	Airport	PM	Brassica sp.	1	31	kg	
Taiwan	Airport	PM	Cattleya sp.	2	8,520	Plant unit	
Taiwan	Airport	PM	<i>Chrysanthemum</i> sp.	1	3	kg	
Taiwan	Airport	PM	<i>Coriandrum</i> sp.	1	1	kg	
Taiwan	Airport	PM	Dendrobium sp.	20	671,175	Plant unit	
Taiwan	Airport	PM	Lactuca sp.	1	10	kg	
Taiwan	Airport	PM	Lycopersicon esculentum	1	1	kg	
Taiwan	Airport	PM	Oncidium sp.	2	84,420	Plant unit	
Taiwan	Airport	PM	Paphiopedilum sp.	3	7,300	Plant unit	
Taiwan	Airport	PM	Phalaenopsis sp.	10	291,280	Plant unit	
Taiwan	PIS	PM	Adenium sp.	1	0.001	kg	Mail: <i>Planococcus</i> sp. (arthropod)
Taiwan	PIS	PM	Adenium sp.	not given	16	Plant unit	
Taiwan	PIS	PM	Adenium sp.	23	1,383	Plant unit	
Taiwan	PIS	PM	Aerangis ellisii	1	10	Flask	
Taiwan	PIS	PM	Anoectochilus sp.	1	20	Flask	
Taiwan	PIS	PM	Arachis sp.	1	12	Plant unit	1
Taiwan	PIS	PM	Artocarpus sp.	1	0.2	kg	
Taiwan	PIS	PM	Brassica sp.	1	0.454	kg	1
Taiwan	PIS	PM	Camellia sp.	1	40	kg	1
Taiwan	PIS	PM	Carica papaya	2	1.5	kg	1
Taiwan	PIS	PM	Cattleya sp.	1	3,600	Plant unit	
Taiwan	PIS	PM	Cattleya sp.	11	5,548	Flask	
Taiwan	PIS	PM	<i>Chrysalidocarpus</i> sp.	1	0.4	kg	
Taiwan	PIS	PM	Citrullus lanatus	2	20.44	kg	

Origin	Pathway	Ctype ^a	Commodity	# of ship. ^b	Quantity	Units	Reportable Pests Intercepted ^c
Taiwan	PIS	PM	Cucumis melo	1	9.12	kg	
Taiwan	PIS	PM	Cycnoches sp.	4	151	Flask	
Taiwan	PIS	PM	Cymbidium sp.	1	250	Flask	
Taiwan	PIS	PM	Cymbidium sp.	2	5,800	Plant unit	
Taiwan	PIS	PM	Dendrobium sp.	1	37	Plant unit	
Taiwan	PIS	PM	Dendrobium sp.	7	1,469	Flask	
Taiwan	PIS	PM	Dracaena	2	62,640	Plant unit	
			sanderiana				
Taiwan	PIS	PM	Dracaena sp.	3	42,220	Plant unit	
Taiwan	PIS	PM	Epidendrum sp.	1	185	Flask	
Taiwan	PIS	PM	Ficus sp.	1	2,100	Plant unit	
Taiwan	PIS	PM	Garcinia sp.	1	0.86	kg	Baggage: species of Pseudococcidae (arthropod)
Taiwan	PIS	PM	Hyophorbe sp.	2	0.3	kg	
Taiwan	PIS	PM	Ipomoea aquatica	3	90.8	kg	
Taiwan	PIS	PM	Lycopersicon	1	0.03	kg	
Taiwaii	FIJ	FIVI	esculentum	1	0.05	мg	
Taiwan	PIS	PM	Oncidium sp.	15	5,224	Flask	
Taiwan	PIS	PM	Pachira sp.	15	23	Plant unit	
Taiwan	PIS	PM	Paphiopedilum	13	9,479	Flask	
laiwan	115	1 101	sp.	15	5,475	TIDSK	
Taiwan	PIS	PM	Phalaenopsis sp.	32	32,534	Flask	
Taiwan	PIS	PM	Phalaenopsis sp.	34	297,682	Plant unit	
Taiwan	PIS	PM	Phaseolus sp.	1	360,000	Plant unit	
Taiwan	PIS	PM	Raphanus	2	6.77	kg	
Taiwan	PIS	PM	sativus Bhanis cn	2	7.86	ka	
Taiwan	PIS		Rhapis sp.			kg Plant unit	
Taiwan Taiwan	PIS	PM PM	Rhapis sp. Rhynchostylis sp.	12 2	171,064 100	Flask	
Taiwan	PIS	PM	Vanda sp.	1	46	Flask	
	PIS	PM				Plant unit	
Taiwan	PIS	PM	Zephyranthes sp. Zygopetalum sp.	1	11 40	Flask	
Taiwan Taiwan	USPS	PM	Adenium sp.	1	3	Plant unit	
Taiwan	USPS	PM	Adenium sp.	2	2		
	USPS	PM	Allium sp.	22	416	kg ka	
Taiwan						kg ka	
Taiwan	USPS USPS	PM DM	Amaranthus sp.	2 2	2	kg ka	
Taiwan		PM DM	Asparagus sp.	5		kg ka	
Taiwan	USPS	PM DM	Benincasa sp.		4	kg ka	
Taiwan	USPS	PM DM	Brassica sp.	25	67	kg ka	
Taiwan	USPS	PM DM	Capsicum sp.	6	3	kg ka	
Taiwan	USPS	PM	Carica papaya	39	53	kg	
Taiwan	USPS	PM DN4	Citrullus sp.	19	99	kg	
Taiwan	USPS	PM DN4	Cucumis melo	9	7	kg	
Taiwan	USPS	PM	Cucumis sativus	8	24	kg	
Taiwan	USPS	PM	Cucumis sp.	2	3	kg	

USPS		Commodity	ship. ^b	Quantity	Units	Intercepted ^c
	PM	Cucurbita sp.	3	10	kg	
USPS	PM	Glycine max	1	1	kg	
USPS	PM	Іротоеа	13	460	kg	
		aquatica				
USPS	PM	Lactuca sp.	1	1	kg	
USPS	PM	Lagenaria sp.	9	10	kg	
USPS	PM	<i>Luffa</i> sp.	2	2	kg	
USPS	PM	Lycopersicon esculentum	4	4	kg	
USPS	PM	Momordica sp.	5	4	kg	
USPS	PM	Raphanus sp.	13	40	kg	
USPS	PM	Solanum sp.	8	8	kg	
USPS	PM	Spinacia sp.	1	1	kg	
USPS	PM	Vigna sp.	18	114.3	kg	
USPS	PM	Zea mays	1	3	kg	
PIS	MC	Permit Pathogen	2	8	kg	
Airport	CF	Anthurium sp.	1	50	Stems	
Airport	CF	Calotropis	1	20	Stems	
Airport	CF	Chrysanthemum	1	20	Stems	
Airport	CF	Cordyline	328	12,817	Stems	
Airport	CF	Dendrobium sp.	8946	10,385,36 5	Stems	
Airport	CF	Jasminum sp.	1	300	Stems	
Airport	CF	Lotus	107	5,778	Stems	
Airport	CF	Nelumbo sp.	5	530	Stems	
Airport	CF	Pandanus	129	13,011	Stems	
Airport	CF	Polypodium sp.	531	41,104	Stems	
Airport	CF	Polyscias	1	10	Stems	
Airport	CF	Rosa sp.	1	100	Stems	
Airport	FV	Betel-Nut	1	558	kg	
Airport	FV	Mushroom	7	574	kg	
Airport	PM	Angraecum sp.	1	800	Plant unit	
Airport	PM	Apium sp.	1	1	kg	
Airport	PM	Cattleya sp.	30	264,720	Plant unit	
Airport	PM	Citrullus sp.	1	17	kg	
Airport	PM	Coriandrum sp.	1	2	kg	
Airport	PM	Cucumis sp.	1	19	kg	
Airport	PM	Cucurbita sp.	1	10	kg	
Airport	PM	Cycnoches sp.	1	80	Plant unit	
Airport	PM	Cymbidium sp.	3	9,440	Plant unit	
Airport	PM	Dendrobium sp.	67	2,152,069	Plant unit	Permit cargo: Adoretus sinicus (arthropod), Contarinia sp. (arthropod), Helicoverpa armigera (arthropod),
	USPSUSPSUSPSUSPSUSPSUSPSUSPSUSPSUSPSUSPSUSPSUSPSAirport	USPSPMUSPSPMUSPSPMUSPSPMUSPSPMUSPSPMUSPSPMUSPSPMUSPSPMUSPSPMUSPSPMUSPSPMUSPSPMUSPSPMAirportCFAirportCFAirportCFAirportCFAirportCFAirportCFAirportCFAirportCFAirportCFAirportCFAirportCFAirportCFAirportCFAirportCFAirportCFAirportCFAirportFVAirportFVAirportFVAirportPM </td <td>USPSPMLactuca sp.USPSPMLagenaria sp.USPSPMLuffa sp.USPSPMLycopersicon esculentumUSPSPMMomordica sp.USPSPMRaphanus sp.USPSPMSolanum sp.USPSPMSolanum sp.USPSPMVigna sp.USPSPMZea maysPISMCPermit PathogenAirportCFCalotropisAirportCFCalotropisAirportCFCordylineAirportCFDendrobium sp.AirportCFDendrobium sp.AirportCFPandanusAirportCFPolypodium sp.AirportCFPolypodium sp.AirportCFPolypodium sp.AirportCFPolypodium sp.AirportCFPolypodium sp.AirportCFPolypodium sp.AirportCFPolypodium sp.AirportCFPolypodium sp.AirportCFRosa sp.AirportFVBetel-NutAirportFVBetel-NutAirportPMAngraecum sp.AirportPMCattleya sp.AirportPMCattleya sp.AirportPMCoriandrum sp.AirportPMCucurbita sp.AirportPMCucurbita sp.AirportPMCucurbita sp.AirportPMCucurbita sp.<td< td=""><td>USPSPMLactuca sp.1USPSPMLagenaria sp.9USPSPMLycopersicon esculentum4USPSPMMomordica sp.5USPSPMRaphanus sp.13USPSPMSolanum sp.8USPSPMSolanum sp.13USPSPMSolanum sp.14USPSPMSpinacia sp.1USPSPMVigna sp.18USPSPMZea mays1PISMCPermit Pathogen2AirportCFCalotropis1AirportCFCordyline328AirportCFDendrobium sp.8946AirportCFJasminum sp.1AirportCFPolypodium sp.5AirportCFPolypodium sp.5AirportCFPolypodium sp.531AirportCFPolypodium sp.531AirportCFRosa sp.1AirportCFRosa sp.1AirportFVMushroom7AirportFVMushroom7AirportPMApium sp.1AirportPMCattleya sp.30AirportPMCucumis sp.1AirportPMCucumis sp.1AirportPMCucurbita sp.1AirportPMCattleya sp.30AirportPMCucurbita sp.<td< td=""><td>USPSPMLactuca sp.11USPSPMLagenaria sp.910USPSPMLuffa sp.22USPSPMLycopersicon esculentum44USPSPMMomordica sp.54USPSPMRaphanus sp.1340USPSPMSolanum sp.88USPSPMSolanum sp.11USPSPMSpinacia sp.11USPSPMVigna sp.18114.3USPSPMZea mays13PISMCPermit Pathogen28AirportCFCalotropis120AirportCFCalotropis120AirportCFCordyline32812,817AirportCFDendrobium sp.1300AirportCFIosminum sp.1300AirportCFPolypodium sp.5530AirportCFPolypodium sp.53141,104AirportCFPolypodium sp.1100AirportCFRosa sp.1100AirportCFRosa sp.1100AirportFVMushroom7574AirportFVMushroom7574AirportPMCoriandrum sp.117AirportPMCoriandrum sp.110AirportPM</td><td>USPSPMLactuca sp.11kgUSPSPMLagenaria sp.910kgUSPSPMLuffa sp.22kgUSPSPMLycopersicon esculentum44kgUSPSPMMomordica sp.54kgUSPSPMRaphanus sp.1340kgUSPSPMRaphanus sp.1340kgUSPSPMSpinacia sp.11kgUSPSPMSpinacia sp.13kgUSPSPMVigna sp.18114.3kgUSPSPMZea mays13kgUSPSPMZea mays120StemsAirportCFCalotropis120StemsAirportCFCalotropis120StemsAirportCFDendrobium sp.894610,385,36StemsAirportCFJasminum sp.1300StemsAirportCFLotus1075,778StemsAirportCFPolypodium sp.5530StemsAirportCFPolypodium sp.1100StemsAirportCFRosa sp.1100StemsAirportCFPolypodium sp.1100StemsAirportCFRosa sp.1100StemsAirportCFRosa sp.1100<t< td=""></t<></td></td<></td></td<></td>	USPSPMLactuca sp.USPSPMLagenaria sp.USPSPMLuffa sp.USPSPMLycopersicon esculentumUSPSPMMomordica sp.USPSPMRaphanus sp.USPSPMSolanum sp.USPSPMSolanum sp.USPSPMVigna sp.USPSPMZea maysPISMCPermit PathogenAirportCFCalotropisAirportCFCalotropisAirportCFCordylineAirportCFDendrobium sp.AirportCFDendrobium sp.AirportCFPandanusAirportCFPolypodium sp.AirportCFPolypodium sp.AirportCFPolypodium sp.AirportCFPolypodium sp.AirportCFPolypodium sp.AirportCFPolypodium sp.AirportCFPolypodium sp.AirportCFPolypodium sp.AirportCFRosa sp.AirportFVBetel-NutAirportFVBetel-NutAirportPMAngraecum sp.AirportPMCattleya sp.AirportPMCattleya sp.AirportPMCoriandrum sp.AirportPMCucurbita sp.AirportPMCucurbita sp.AirportPMCucurbita sp.AirportPMCucurbita sp. <td< td=""><td>USPSPMLactuca sp.1USPSPMLagenaria sp.9USPSPMLycopersicon esculentum4USPSPMMomordica sp.5USPSPMRaphanus sp.13USPSPMSolanum sp.8USPSPMSolanum sp.13USPSPMSolanum sp.14USPSPMSpinacia sp.1USPSPMVigna sp.18USPSPMZea mays1PISMCPermit Pathogen2AirportCFCalotropis1AirportCFCordyline328AirportCFDendrobium sp.8946AirportCFJasminum sp.1AirportCFPolypodium sp.5AirportCFPolypodium sp.5AirportCFPolypodium sp.531AirportCFPolypodium sp.531AirportCFRosa sp.1AirportCFRosa sp.1AirportFVMushroom7AirportFVMushroom7AirportPMApium sp.1AirportPMCattleya sp.30AirportPMCucumis sp.1AirportPMCucumis sp.1AirportPMCucurbita sp.1AirportPMCattleya sp.30AirportPMCucurbita sp.<td< td=""><td>USPSPMLactuca sp.11USPSPMLagenaria sp.910USPSPMLuffa sp.22USPSPMLycopersicon esculentum44USPSPMMomordica sp.54USPSPMRaphanus sp.1340USPSPMSolanum sp.88USPSPMSolanum sp.11USPSPMSpinacia sp.11USPSPMVigna sp.18114.3USPSPMZea mays13PISMCPermit Pathogen28AirportCFCalotropis120AirportCFCalotropis120AirportCFCordyline32812,817AirportCFDendrobium sp.1300AirportCFIosminum sp.1300AirportCFPolypodium sp.5530AirportCFPolypodium sp.53141,104AirportCFPolypodium sp.1100AirportCFRosa sp.1100AirportCFRosa sp.1100AirportFVMushroom7574AirportFVMushroom7574AirportPMCoriandrum sp.117AirportPMCoriandrum sp.110AirportPM</td><td>USPSPMLactuca sp.11kgUSPSPMLagenaria sp.910kgUSPSPMLuffa sp.22kgUSPSPMLycopersicon esculentum44kgUSPSPMMomordica sp.54kgUSPSPMRaphanus sp.1340kgUSPSPMRaphanus sp.1340kgUSPSPMSpinacia sp.11kgUSPSPMSpinacia sp.13kgUSPSPMVigna sp.18114.3kgUSPSPMZea mays13kgUSPSPMZea mays120StemsAirportCFCalotropis120StemsAirportCFCalotropis120StemsAirportCFDendrobium sp.894610,385,36StemsAirportCFJasminum sp.1300StemsAirportCFLotus1075,778StemsAirportCFPolypodium sp.5530StemsAirportCFPolypodium sp.1100StemsAirportCFRosa sp.1100StemsAirportCFPolypodium sp.1100StemsAirportCFRosa sp.1100StemsAirportCFRosa sp.1100<t< td=""></t<></td></td<></td></td<>	USPSPMLactuca sp.1USPSPMLagenaria sp.9USPSPMLycopersicon esculentum4USPSPMMomordica sp.5USPSPMRaphanus sp.13USPSPMSolanum sp.8USPSPMSolanum sp.13USPSPMSolanum sp.14USPSPMSpinacia sp.1USPSPMVigna sp.18USPSPMZea mays1PISMCPermit Pathogen2AirportCFCalotropis1AirportCFCordyline328AirportCFDendrobium sp.8946AirportCFJasminum sp.1AirportCFPolypodium sp.5AirportCFPolypodium sp.5AirportCFPolypodium sp.531AirportCFPolypodium sp.531AirportCFRosa sp.1AirportCFRosa sp.1AirportFVMushroom7AirportFVMushroom7AirportPMApium sp.1AirportPMCattleya sp.30AirportPMCucumis sp.1AirportPMCucumis sp.1AirportPMCucurbita sp.1AirportPMCattleya sp.30AirportPMCucurbita sp. <td< td=""><td>USPSPMLactuca sp.11USPSPMLagenaria sp.910USPSPMLuffa sp.22USPSPMLycopersicon esculentum44USPSPMMomordica sp.54USPSPMRaphanus sp.1340USPSPMSolanum sp.88USPSPMSolanum sp.11USPSPMSpinacia sp.11USPSPMVigna sp.18114.3USPSPMZea mays13PISMCPermit Pathogen28AirportCFCalotropis120AirportCFCalotropis120AirportCFCordyline32812,817AirportCFDendrobium sp.1300AirportCFIosminum sp.1300AirportCFPolypodium sp.5530AirportCFPolypodium sp.53141,104AirportCFPolypodium sp.1100AirportCFRosa sp.1100AirportCFRosa sp.1100AirportFVMushroom7574AirportFVMushroom7574AirportPMCoriandrum sp.117AirportPMCoriandrum sp.110AirportPM</td><td>USPSPMLactuca sp.11kgUSPSPMLagenaria sp.910kgUSPSPMLuffa sp.22kgUSPSPMLycopersicon esculentum44kgUSPSPMMomordica sp.54kgUSPSPMRaphanus sp.1340kgUSPSPMRaphanus sp.1340kgUSPSPMSpinacia sp.11kgUSPSPMSpinacia sp.13kgUSPSPMVigna sp.18114.3kgUSPSPMZea mays13kgUSPSPMZea mays120StemsAirportCFCalotropis120StemsAirportCFCalotropis120StemsAirportCFDendrobium sp.894610,385,36StemsAirportCFJasminum sp.1300StemsAirportCFLotus1075,778StemsAirportCFPolypodium sp.5530StemsAirportCFPolypodium sp.1100StemsAirportCFRosa sp.1100StemsAirportCFPolypodium sp.1100StemsAirportCFRosa sp.1100StemsAirportCFRosa sp.1100<t< td=""></t<></td></td<>	USPSPMLactuca sp.11USPSPMLagenaria sp.910USPSPMLuffa sp.22USPSPMLycopersicon esculentum44USPSPMMomordica sp.54USPSPMRaphanus sp.1340USPSPMSolanum sp.88USPSPMSolanum sp.11USPSPMSpinacia sp.11USPSPMVigna sp.18114.3USPSPMZea mays13PISMCPermit Pathogen28AirportCFCalotropis120AirportCFCalotropis120AirportCFCordyline32812,817AirportCFDendrobium sp.1300AirportCFIosminum sp.1300AirportCFPolypodium sp.5530AirportCFPolypodium sp.53141,104AirportCFPolypodium sp.1100AirportCFRosa sp.1100AirportCFRosa sp.1100AirportFVMushroom7574AirportFVMushroom7574AirportPMCoriandrum sp.117AirportPMCoriandrum sp.110AirportPM	USPSPMLactuca sp.11kgUSPSPMLagenaria sp.910kgUSPSPMLuffa sp.22kgUSPSPMLycopersicon esculentum44kgUSPSPMMomordica sp.54kgUSPSPMRaphanus sp.1340kgUSPSPMRaphanus sp.1340kgUSPSPMSpinacia sp.11kgUSPSPMSpinacia sp.13kgUSPSPMVigna sp.18114.3kgUSPSPMZea mays13kgUSPSPMZea mays120StemsAirportCFCalotropis120StemsAirportCFCalotropis120StemsAirportCFDendrobium sp.894610,385,36StemsAirportCFJasminum sp.1300StemsAirportCFLotus1075,778StemsAirportCFPolypodium sp.5530StemsAirportCFPolypodium sp.1100StemsAirportCFRosa sp.1100StemsAirportCFPolypodium sp.1100StemsAirportCFRosa sp.1100StemsAirportCFRosa sp.1100 <t< td=""></t<>

				# of			Reportable Pests
Origin	Pathway	Ctype ^a	Commodity	ship. ^b	Quantity	Units	Intercepted ^c
				•			Nilaparvata
							lugens
							(arthropod),
							Nysius sp.
							(arthropod),
							Spodoptera litura
							(arthropod),
							Spodoptera sp.
							(arthropod),
							Succinea tenella
							(mollusc),
							Succinea cf.
							horticola
							(mollusc),
							Succinea sp.
							(mollusc), Thrips
							palmi
							(arthropod),
							species of
							Cicadellidae,
							species of
							Cydnidae, species
							of Lepidoptera
							(arthropod),
							species of
							Noctuidae; General cargo:
							Succinea tenella
							(mollusc), species
							of Noctuidae
							(arthropod);
							Baggage:
							Succinea tenella
							(mollusc), species
							of Formicidae
							(arthropod)
Thailand	Airport	PM	Epidendrum sp.	2	5,280	Plant unit	
Thailand	Airport	PM	Grammatophyllu	1	800	Plant unit	
			<i>m</i> sp.				
Thailand	Airport	PM	Lycopersicon sp.	1	2	kg	
Thailand	Airport	PM	Ocimum sp	1	3	kg	
Thailand	Airport	PM	Oncidium sp.	20	375,360	Plant unit	
Thailand	Airport	PM	Paphiopedilum	11	183,700	kg	
			sp.				
Thailand	Airport	PM	Phalaenopsis sp.	10	136,480	Plant unit	
Thailand	Airport	PM	Vanda sp.	3	5,580	Plant unit	
Thailand	PIS	PM	Acanthus sp.	1	12	Plant unit	
Thailand	PIS	PM	Acomis sp.	1	6	Plant unit	
Thailand	PIS	PM	Adenium sp.	1	110	Gram	
Thailand	PIS	PM	Adenium sp.	not	250	Plant unit	

Origin	Pathway	Ctype ^a	Commodity	# of ship. ^b	Quantity	Units	Reportable Pests Intercepted ^c
				given			
Thailand	PIS	PM	Adenium sp.	46	10,516	Plant unit	
Thailand	PIS	PM	Aeridovanda sp.	1	11	Plant unit	
Thailand	PIS	PM	Agave sp.	1	1	Plant unit	
Thailand	PIS	PM	Aglaia sp.	1	25	Plant unit	
Thailand	PIS	PM	Aglaonema sp.	9	703	Plant unit	
Thailand	PIS	PM	Allagoptera sp.	1	59	Plant unit	
Thailand	PIS	PM	Allamanda sp.	2	26	Plant unit	
Thailand	PIS	PM	Alocasia sp.	7	151	Plant unit	
Thailand	PIS	PM	Aloe sp.	1	1	Plant unit	
Thailand	PIS	PM	Alpinia sp.	8	21	Plant unit	
Thailand	PIS	PM	Alternanthera sp.	3	222	Plant unit	
Thailand	PIS	PM	Amherstia sp.	2	21	Plant unit	
Thailand	PIS	PM	Ammannia sp.	1	2	Plant unit	
Thailand	PIS	PM	Amorphophallus sp.	1	0.1	kg	
Thailand	PIS	PM	Amorphophallus sp.	not given	16	Plant unit	
Thailand	PIS	PM	Amorphophallus sp.	3	143	Plant unit	
Thailand	PIS	PM	Annona sp.	4	29	Plant unit	Baggage: <i>Planococcus</i> sp. (arthropod on. <i>A.</i> <i>cherimola</i>)
Thailand	PIS	PM	Annona sp.	2	0.101	kg	
Thailand	PIS	PM	Anthurium sp.	1	0.1	kg	
Thailand	PIS	PM	Anthurium sp.	2	10	Plant unit	
Thailand	PIS	PM	Anubias sp.	3	340	Plant unit	
Thailand	PIS	PM	Aphananthe sp.	1	2	Plant unit	
Thailand	PIS	PM	Aponogeton sp.	1	90	Plant unit	
Thailand	PIS	PM	Arachniodes sp.	1	2	Plant unit	
Thailand	PIS	PM	Archontophoenix sp.	1	4.1	kg	
Thailand	PIS	PM	Areca sp.	1	200	Gram	
Thailand	PIS	PM	Areca sp.	not given	16	Plant unit	
Thailand	PIS	PM	Areca sp.	2	1.6	kg	
Thailand	PIS	PM	Arenga sp.	1	1.7	kg	
Thailand	PIS	PM	Arenga sp.	not given	4	Plant unit	
Thailand	PIS	PM	Arenga sp.	2	230	Plant unit	
Thailand	PIS	PM	Aristolochia sp.	1	0.1	kg	
Thailand	PIS	PM	Artabotrys sp.	1	0.2	kg	
Thailand	PIS	PM	Artocarpus heterophyllus	3	133	Plant unit	
Thailand	PIS	PM	Artocarpus sp.	1	11	Plant unit	
Thailand	PIS	PM	Ascocenda sp.	6	171	Flask	
Thailand	PIS	PM	Ascocenda sp.	20	4,624	Plant unit	

Origin	Pathway	Ctype ^a	Commodity	# of ship. ^b	Quantity	Units	Reportable Pests Intercepted ^c
Thailand	PIS	PM	Ascocentrum sp.	1	9	Plant unit	
Thailand	PIS	PM	Ascocentrum sp.	2	16	Flask	
Thailand	PIS	PM	Asconopsis sp.	1	30	Plant unit	
Thailand	PIS	PM	Asparagus sp.	1	5	Plant unit	
Thailand	PIS	PM	Aspidistra sp.	1	7	Plant unit	
Thailand	PIS	PM	Asplenium sp.	1	3	Plant unit	
Thailand	PIS	PM	Attalea sp.	1	0.1	kg	
Thailand	PIS	PM	Averrhoa carambola	1	10	Plant unit	
Thailand	PIS	PM	Baccaurea sp.	1	0.1	kg	
Thailand	PIS	PM	Baccaurea sp.	5	94	Plant unit	
Thailand	PIS	PM	Bacopa sp.	2	291	Plant unit	
Thailand	PIS	PM	Bauhinia sp.	1	9	Plant unit	
Thailand	PIS	PM	Bauhinia sp.	2	1.001	kg	
Thailand	PIS	PM	Beaumontia sp.	1	1	Plant unit	
Thailand	PIS	PM	Begonia sp.	2	2	Plant unit	
Thailand	PIS	PM	Blyxa sp.	1	60	Plant unit	
Thailand	PIS	PM	Bouea sp.	1	1.8	kg	
Thailand	PIS	PM	Bouea sp.	3	113	Plant unit	
Thailand	PIS	PM	Bougainvillea sp.	2	609	Plant unit	
Thailand	PIS	PM	Brownea sp.	1	0.1	kg	
Thailand	PIS	PM	Bulbophyllum sp.	4	35	Flask	
Thailand	PIS	PM	Cabomba sp.	1	575	Plant unit	
Thailand	PIS	PM	Caladium sp.	4	14	Plant unit	
Thailand	PIS	PM	Calamus sp.	1	0.1	kg	
Thailand	PIS	PM	Calathea sp.	1	1	Plant unit	
Thailand	PIS	PM	Calliandra sp.	1	2	Plant unit	
Thailand	PIS	PM	Calotropis sp.	1	6	Plant unit	
Thailand	PIS	PM	Calyptrocalyx sp.	1	0.3	kg	
Thailand	PIS	PM	Calyptrocalyx sp.	not given	10	Plant unit	
Thailand	PIS	PM	Cananga sp.	3	114	Plant unit	
Thailand	PIS	PM	Capsicum sp.	2	0.3	kg	
Thailand	PIS	PM	Carica papaya	2	0.04	kg	
Thailand	PIS	PM	Carmona sp.	1	1	Plant unit	
Thailand	PIS	PM	Caryota sp.	1	3.2	kg	
Thailand	PIS	PM	Caryota sp.	not given	4	Plant unit	
Thailand	PIS	PM	<i>Cassia</i> sp.	1	0.2	kg	
Thailand	PIS	PM	Cattleya sp.	78	21,656	Flask	
Thailand	PIS	PM	Cattleya sp.	not given	21,680	Plant unit	
Thailand	PIS	PM	Cattleya sp.	76	563,532	Plant unit	
Thailand	PIS	PM	Ceratopteris sp.	1	25	Plant unit	
Thailand	PIS	PM	Cerbera sp.	1	0.1	kg	
Thailand	PIS	PM	Cestrum sp.	1	10	Plant unit	
Thailand	PIS	PM	Chamaedorea sp.	1	0.4	kg	

Origin	Pathway	Ctype ^a	Commodity	# of ship. ^b	Quantity	Units	Reportable Pests Intercepted ^c
Thailand	PIS	PM	Chiloschista sp.	1	24	Plant unit	
Thailand	PIS	PM	Chlorophytum sp.	2	17	Plant unit	
Thailand	PIS	PM	<i>Chrysalidocarpus</i> sp.	1	210	Plant unit	
Thailand	PIS	PM	<i>Chrysophyllum</i> sp.	1	60	Plant unit	Baggage: species of Pseudococcidae (arthropod)
Thailand	PIS	PM	Citrullus sp.	1	23	kg	
Thailand	PIS	PM	Citrus sp.	1	78	Plant unit	Baggage: <i>Parlatoria ziziphi</i> (arthropod)
Thailand	PIS	PM	Clerodendrum sp.	2	26	Plant unit	
Thailand	PIS	PM	Coccoloba sp.	1	0.1	kg	
Thailand	PIS	PM	<i>Codiaeum</i> sp.	2	73	Plant unit	Baggage: Planococcus minor (arthropod on C. variegatum)
Thailand	PIS	PM	Coelogyne sp.	1	3	Flask	
Thailand	PIS	PM	Colmanara sp.	1	800	Plant unit	
Thailand	PIS	PM	Colmanara sp.	2	148	Flask	
Thailand	PIS	PM	Colocasia sp.	2	70	Plant unit	
Thailand	PIS	PM	Copernicia sp.	1	0.1	kg	
Thailand	PIS	PM	Cordyline sp.	10	213	Plant unit	
Thailand	PIS	PM	Corypha sp.	1	14.2	kg	
Thailand	PIS	PM	Costus sp.	8	67	Plant unit	
Thailand	PIS	PM	Crassula sp.	1	50	Plant unit	
Thailand	PIS	PM	Crinum sp.	1	0.1	kg	
Thailand	PIS	PM	Crinum sp.	2	34	Plant unit	
Thailand	PIS	PM	Croton sp.	3	211	Plant unit	Permit cargo: species of Pseudococcidae (arthropod)
Thailand	PIS	PM	Cryptocoryne sp.	2	585	Plant unit	
Thailand	PIS	PM	<i>Curcuma</i> sp.	12	8,981	Plant unit	
Thailand	PIS	PM	Cycas debaoensis	1	8.5	kg	
Thailand	PIS	PM	<i>Cycas</i> sp.	1	1	Plant unit	
Thailand	PIS	PM	Cycas sp.	2	25.6	kg	
Thailand	PIS	PM	Cymbidium sp.	4	7,420	Plant unit	
Thailand	PIS	PM	Cymbidium sp.	7	158	Flask	
Thailand	PIS	PM	Cyperus sp.	1	30	Plant unit	
Thailand	PIS	PM	Cyrtostachys sp.	2	0.11	kg	
Thailand	PIS	PM	Cyrtostachys sp.	21	7,792	Plant unit	
Thailand	PIS	PM	Degarmoara sp.	1	25	Flask	
Thailand	PIS	PM	Dendrobium sp.	63	23,028	Flask	
Thailand	PIS	PM	Dendrobium sp.	not	3	Plant unit	

Origin	Pathway	Ctype ^a	Commodity	# of ship. ^b	Quantity	Units	Reportable Pests Intercepted ^c
				given			
Thailand	PIS	PM	Dendrobium sp.	132	2,577,629	Plant unit	
Thailand	PIS	PM	Desmos sp.	2	200	Plant unit	
Thailand	PIS	PM	<i>Dieffenbachia</i> sp.	6	55	Plant unit	
Thailand	PIS	PM	Dischidia sp.	2	9	Plant unit	
Thailand	PIS	PM	Dombeya sp.	1	30	Plant unit	
Thailand	PIS	PM	Doritaenopsis sp.	1	9	Flask	
Thailand	PIS	PM	Doritis sp.	1	1	Plant unit	
Thailand	PIS	PM	Doritis sp.	6	148	Flask	
Thailand	PIS	PM	Doryopteris sp.	1	1	Plant unit	
Thailand	PIS	PM	Dracaena sanderiana	2	902	Plant unit	
Thailand	PIS	PM	Dracaena sp.	12	12,613	Plant unit	
Thailand	PIS	PM	Drymoglossum sp.	1	19	Plant unit	
Thailand	PIS	PM	Drymophloeus sp.	1	128	Plant unit	
Thailand	PIS	PM	Drynaria sp.	5	241	Plant unit	
Thailand	PIS	PM	Durio sp.	1	1	kg	
Thailand	PIS	PM	Dyakia sp.	1	100	Plant unit	
Thailand	PIS	PM	Dypsis sp.	1	5	Plant unit	
Thailand	PIS	PM	Echinodorus sp.	3	126	Plant unit	Quarters: Cercospora sp. (pathogen on E. cordifolius)
Thailand	PIS	PM	Ehretia sp.	1	50	Plant unit	
Thailand	PIS	PM	Elaeis sp.	1	5.4	kg	
Thailand	PIS	PM	Elaeis sp.	not given	43	Plant unit	
Thailand	PIS	PM	Elaeocarpus sp.	1	3	Plant unit	
Thailand	PIS	PM	Elaphoglossum sp.	1	3	Plant unit	
Thailand	PIS	PM	Eleocharis sp.	1	115	Plant unit	
Thailand	PIS	PM	Elodea sp.	1	100	Plant unit	
Thailand	PIS	PM	Embothrium sp.	1	4	Plant unit	
Thailand	PIS	PM	Entada sp.	1	1	kg	1
Thailand	PIS	PM	Epidendrum sp.	3	11,520	Plant unit	
Thailand	PIS	PM	<i>Epidendrum</i> sp.	4	505	Flask	1
Thailand	PIS	PM	<i>Epipremnum</i> sp.	2	2	Plant unit	1
Thailand	PIS	PM	Erythrina sp.	1	0.1	kg	Baggage: Andaspis sp. (arthropod)
Thailand	PIS	PM	Etlingera sp.	10	57	Plant unit	Baggage: <i>Thrips</i> sp. (arthropod)
Thailand	PIS	PM	<i>Eucrosia</i> sp.	1	7	Plant unit	
Thailand	PIS	PM	Eugenia sp.	1	0.1	kg	
Thailand	PIS	PM	Eugenia sp.	not given	10	Plant unit	

Origin	Pathway	Ctype ^a	Commodity	# of ship. ^b	Quantity	Units	Reportable Pests Intercepted ^c
Thailand	PIS	PM	Euonymus sp.	1	100	Plant unit	
Thailand	PIS	PM	Euphorbia sp.	147	212,316	Plant unit	Permit cargo: species of Thripidae (arthropod); Baggage: <i>Succinea tenella</i> (mollusc), species of Thysanoptera (arthropod)
Thailand	PIS	PM	Fagraea sp.	1	10	Plant unit	
Thailand	PIS	PM	Fatshedera sp.	1	2	Plant unit	
Thailand	PIS	PM	Ficus sp.	1	5	Plant unit	
Thailand	PIS	PM	Fittonia sp.	1	50	Plant unit	
Thailand	PIS	PM	Flacourtia sp.	1	0.1	kg	
Thailand	PIS	PM	Garcinia mangostana	6	1,348	Plant unit	Baggage: species of Pseudococcidae (arthropod)
Thailand	PIS	PM	Garcinia mangostana	4	8.9	kg	
Thailand	PIS	PM	Garcinia sp.	1	0.5	kg	
Thailand	PIS	PM	<i>Garcinia</i> sp.	not given	3	Plant unit	
Thailand	PIS	PM	Gardenia sp.	2	1	kg	
Thailand	PIS	PM	<i>Gardenia</i> sp.	not given	11	Plant unit	
Thailand	PIS	PM	Globba sp.	4	175	Plant unit	
Thailand	PIS	PM	Glossostigma sp.	1	10	Plant unit	
Thailand	PIS	PM	Grammatophyllu m sp.	11	29,094	Plant unit	
Thailand	PIS	PM	Grammatophyllu m sp.	6	730	Flask	
Thailand	PIS	PM	Gronophyllum sp.	1	0.1	kg	
Thailand	PIS	PM	Gulubia sp.	1	70.8	kg	
Thailand	PIS	PM	<i>Gymnocoronis</i> sp.	1	25	Plant unit	
Thailand	PIS	PM	Haworthia sp.	1	2	Plant unit	
Thailand	PIS	PM	Hedychium sp.	2	26	Plant unit	
Thailand	PIS	PM	Heliconia sp.	1	0.1	kg	
Thailand	PIS	PM	Heliconia sp.	not given	7	Plant unit	
Thailand	PIS	PM	Heliconia sp.	14	680	Plant unit	
Thailand	PIS	PM	Heteranthera sp.	1	50	Plant unit	
Thailand	PIS	PM	Hippeastrum sp.	3	23	Plant unit	
Thailand	PIS	PM	Homalomena sp.	3	7	Plant unit	
Thailand	PIS	PM	Howea sp.	1	270	Plant unit	
Thailand	PIS	PM	<i>Hoya</i> sp.	9	10,148	Plant unit	

Origin	Pathway	Ctype ^a	Commodity	# of ship. ^b	Quantity	Units	Reportable Pests Intercepted ^c
Thailand	PIS	PM	Hydrocleys sp.	1	4	Plant unit	
Thailand	PIS	PM	Hydrocotyle sp.	2	52	Plant unit	
Thailand	PIS	PM	Hygrophila sp.	1	525	Plant unit	
Thailand	PIS	PM	Hymenocallis sp.	1	40	Plant unit	
Thailand	PIS	PM	Iguanura sp.	1	200	Gram	
Thailand	PIS	PM	Iguanura sp.	not	12.2	kg	
			5	given		0	
Thailand	PIS	PM	<i>Iguanura</i> sp.	2	31	Plant unit	
Thailand	PIS	PM	Impatiens sp.	1	0.001	kg	
Thailand	PIS	PM	Impatiens sp.	not given	4	Plant unit	
Thailand	PIS	PM	<i>Intsia</i> sp.	1	1	Plant unit	
Thailand	PIS	PM	Ixora sp.	4	328	Plant unit	Baggage: species of Aphididae (arthropod)
Thailand	PIS	PM	Jasminum sp.	1	2	Plant unit	Baggage: Hendecasis duplifascialis, species of Pyralidae (arthropods on J. sambac)
Thailand	PIS	PM	Johannesteijsma nnia sp.	1	127.5	kg	
Thailand	PIS	PM	Kaempferia sp.	4	55	Plant unit	
Thailand	PIS	PM	<i>Kagawara</i> sp.	1	10	Flask	
Thailand	PIS	PM	<i>Kagawara</i> sp.	3	830	Plant unit	
Thailand	PIS	PM	Kerriodoxa elegans	1	100	Plant unit	
Thailand	PIS	PM	Kingidium sp.	1	2	Plant unit	
Thailand	PIS	PM	Lagerstroemia sp.	1	3	Plant unit	
Thailand	PIS	PM	Lansium domesticum	1	50	Plant unit	
Thailand	PIS	PM	Lansium sp.	1	0.5	kg	
Thailand	PIS	PM	Lasia sp.	1	1	Plant unit	
Thailand	PIS	PM	Lea sp.	1	1	Plant unit	
Thailand	PIS	PM	Lecanopteris sp.	1	1	Plant unit	
Thailand	PIS	PM	Lepisanthes sp.	1	0.1	kg	
Thailand	PIS	PM	Leucothoe sp.	1	14	Plant unit	
Thailand	PIS	PM	Licuala sp.	1	200	Gram	
Thailand	PIS	PM	Licuala sp.	4	17.1	kg	
Thailand	PIS	PM	Licuala sp.	not given	612	Plant unit	
Thailand	PIS	PM	Lilaeopsis sp.	1	325	Plant unit	
Thailand	PIS	PM	Lilium sp.	2	34	Plant unit	
Thailand	PIS	PM	Limnocharis sp.	1	6	Plant unit	
Thailand	PIS	PM	Limnophila sp.	1	25	Plant unit	
Thailand	PIS	PM	Lindernia sp.	1	200	Plant unit	

Origin	Pathway	Ctype ^a	Commodity	# of ship. ^b	Quantity	Units	Reportable Pests Intercepted ^c
Thailand	PIS	PM	Liriope sp.	1	4	Plant unit	intercepted
Thailand	PIS	PM	Lithocarpus sp.	1	1	kg	
Thailand	PIS	PM	Livistona sp.	2	2.525	kg	
Thailand	PIS	PM	Lobelia sp.	1	10	Plant unit	
Thailand	PIS	PM	Ludwigia sp.	2	54	Plant unit	
Thailand	PIS	PM	Lycopodium sp.	5	94	Plant unit	Permit cargo:
							Adoretus sp. (arthropod), species of Rutelinae (arthropod)
Thailand	PIS	PM	Lysimachia sp.	1	100	Plant unit	
Thailand	PIS	PM	Macodes sp.	2	105	Flask	
Thailand	PIS	PM	Magnolia sp.	1	25	Plant unit	
Thailand	PIS	PM	Malpighia sp.	1	6	Plant unit	
Thailand	PIS	PM	Mammea sp.	1	0.1	kg	
Thailand	PIS	PM	Manettia sp.	1	1	Plant unit	
Thailand	PIS	PM	Mangifera indica	5	143	Plant unit	
Thailand	PIS	PM	Manilkara sp.	3	54	Plant unit	
Thailand	PIS	PM	Marsilea sp.	1	1	Plant unit	
Thailand	PIS	PM	Mayaca sp.	1	65	Plant unit	
Thailand	PIS	PM	Medinilla sp.	1	2	Plant unit	
Thailand	PIS	PM	Melianthus sp.	1	0.1	kg	
Thailand	PIS	PM	Melientha sp.	1	25	Plant unit	
Thailand	PIS	PM	Memecylon sp.	1	5	Plant unit	
Thailand	PIS	PM	Mesua sp.	1	0.1	kg	
Thailand	PIS	PM	Michelia sp.	4	101	Plant unit	
Thailand	PIS	PM	<i>Micranthemum</i> Sp.	1	175	Plant unit	
Thailand	PIS	PM	Microsorum sp.	8	1,218	Plant unit	
Thailand	PIS	PM	Mokara sp.	3	425	Flask	
Thailand	PIS	PM	Mokara sp.	5	9,550	Plant unit	
Thailand	PIS	PM	Monochoria sp.	1	4	Plant unit	
Thailand	PIS	PM	Mussaenda sp.	1	3	Plant unit	
Thailand	PIS	PM	Myriophyllum sp.	2	151	Plant unit	
Thailand	PIS	PM	Myrmecodia sp.	1	1	Flask	
Thailand	PIS	PM	Nelumbo nucifera	1	0.01	kg	
Thailand	PIS	PM	Nelumbo nucifera	not given	20	Plant unit	Permit cargo: Spodoptera litura (arthropod)
Thailand	PIS	PM	Nelumbo nucifera	2	65	Plant unit	
Thailand	PIS	PM	Nelumbo sp.	3	5.28	kg	
Thailand	PIS	PM	Nelumbo sp.	6	433	Plant unit	
Thailand	PIS	PM	Nenga sp.	1	25	Plant unit	1
Thailand	PIS	PM	Neofinetia falcata	2	200	Plant unit	

Origin	Pathway	Ctype ^a	Commodity	# of ship. ^b	Quantity	Units	Reportable Pests Intercepted ^c
Thailand	PIS	PM	Neostylis sp.	1	10	Plant unit	•
Thailand	PIS	PM	Nepenthes sp.	2	89	Plant unit	
Thailand	PIS	PM	Nephelium	4	650	Plant unit	Baggage: species
			lappaceum				of
							Pseudococcidae
							(arthropod)
Thailand	PIS	PM	Nephrolepis sp.	2	2	Plant unit	
Thailand	PIS	PM	Nesaea sp.	1	125	Plant unit	
Thailand	PIS	PM	Nymphaea sp.	1	1	kg	
Thailand	PIS	PM	Nymphaea sp.	21	6,566	Plant unit	
Thailand	PIS	PM	Nymphoides sp.	1	5	Plant unit	
Thailand	PIS	PM	Odontocidium	1	32	Plant unit	
			sp.				
Thailand	PIS	PM	Odontonia sp.	1	1	Plant unit	
Thailand	PIS	PM	Oncidium sp.	70	45,253	Flask	
Thailand	PIS	PM	Oncidium sp.	22	80,201	Plant unit	
Thailand	PIS	PM	Ophioglossum	1	8	Plant unit	
			sp.				
Thailand	PIS	PM	Ophiopogon sp.	2	55	Plant unit	
Thailand	PIS	PM	Orchidantha sp.	1	13	Plant unit	
Thailand	PIS	PM	Oroxylum sp.	1	0.1	kg	
Thailand	PIS	PM	Osmanthus sp.	1	10	Plant unit	
Thailand	PIS	PM	Pachira aquatica	1	2	Plant unit	
Thailand	PIS	PM	Pachira sp.	2	1.5	kg	
Thailand	PIS	PM	Pandanus sp.	1	2	kg	
Thailand	PIS	PM	Pandanus sp.	4	31	Plant unit	
Thailand	PIS	PM	Paphiopedilum sp.	14	6,007	Flask	
Thailand	PIS	PM	Papilionanthe sp.	1	1	Plant unit	
Thailand	PIS	PM	Paraphalaenopsi	1	5	Flask	
			s sp.				
Thailand	PIS	PM	Paris sp.	1	10	Plant unit	
Thailand	PIS	PM	Passiflora sp.	1	1	Plant unit	
Thailand	PIS	PM	Pelatantheria sp.	1	14	Plant unit	
Thailand	PIS	PM	Pellaea sp.	1	2	Plant unit	
Thailand	PIS	PM	Peperomia sp.	2	5	Plant unit	
Thailand	PIS	PM	Phalaenopsis sp.	7	29,777	Plant unit	
Thailand	PIS	PM	Phalaenopsis sp.	20	3,274	Flask	
Thailand	PIS	PM	Phaseolus sp.	1	0.1	kg	
Thailand	PIS	PM	Philodendron sp.	5	44	Plant unit	
Thailand	PIS	PM	Philodendron sp.	4	25	Plant unit	
Thailand	PIS	PM	Phoenix sp.	1	1.8	kg	1
Thailand	PIS	PM	Phoenix sp.	not given	10	Plant unit	
Thailand	PIS	PM	Phyllanthus sp.	1	66	Plant unit	1
Thailand	PIS	PM	Phyllanthus sp.	2	0.6	kg	
Thailand	PIS	PM	Pieris formosa x	1	23	Ng Plant unit	
mananu			japonica		23		

Origin	Pathway	Ctype ^a	Commodity	# of ship. ^b	Quantity	Units	Reportable Pests Intercepted ^c
Thailand	PIS	PM	Pieris japonica	1	2	Plant unit	•
Thailand	PIS	PM	Pilea sp.	1	2	Plant unit	
Thailand	PIS	PM	Pinanga sp.	1	200	Gram	
Thailand	PIS	PM	Pinanga sp.	not given	183	Plant unit	
Thailand	PIS	PM	Pinanga sp.	3	1.11	kg	
Thailand	PIS	PM	Pisonia sp.	1	5	Plant unit	
Thailand	PIS	PM	Pithecellobium sp.	1	30	Plant unit	
Thailand	PIS	PM	Platycerium sp.	6	249	Plant unit	
Thailand	PIS	PM	Plumeria sp.	15	377	Plant unit	
Thailand	PIS	PM	Pogostemon sp.	1	50	Plant unit	
Thailand	PIS	PM	Polianthes sp.	1	1,350	Plant unit	
Thailand	PIS	PM	Polyalthia sp.	1	6	kg	
Thailand	PIS	PM	Polyalthia sp.	8	13,025	Plant unit	Baggage: Araecerus sp. (arthropod on P. longifolia)
Thailand	PIS	PM	Polypodium sp.	2	62	Plant unit	
Thailand	PIS	PM	Polyscias sp.	2	5	Plant unit	
Thailand	PIS	PM	Pontederia sp.	1	4	Plant unit	
Thailand	PIS	PM	Potamogeton sp.	1	100	Plant unit	
Thailand	PIS	PM	Pseuderanthemu m sp.	1	5	Plant unit	
Thailand	PIS	PM	Psidium guajava	4	103	Plant unit	
Thailand	PIS	PM	Pterocarpus sp.	1	20	Plant unit	
Thailand	PIS	PM	Ptychosperma sp.	2	459	Plant unit	
Thailand	PIS	PM	Ptychosperma sp.	4	130.6	kg	
Thailand	PIS	PM	Punica granatum	1	12	Plant unit	
Thailand	PIS	PM	Pyrrosia sp.	3	92	Plant unit	
Thailand	PIS	PM	Randia culeata	1	0.5	kg	
Thailand	PIS	PM	Raphia sp.	1	1.1	kg	
Thailand	PIS	PM	Ravenea sp.	1	2	Plant unit	
Thailand	PIS	PM	Renanthera sp.	1	109	Flask	
Thailand	PIS	PM	Renanthera sp.	5	67	Plant unit	
Thailand	PIS	PM	Rhapis sp.	8	2,077	Plant unit	
Thailand	PIS	PM	Rhipsalis sp.	1	7	Plant unit	
Thailand	PIS	PM	Rhododendron sp.	1	27	Plant unit	
Thailand	PIS	PM	Rhoeo sp.	1	20	Plant unit	
Thailand	PIS	PM	Rhynchocentrum sp.	2	405	Plant unit	
Thailand	PIS	PM	Rhynchostylis gigantea	2	26	Flask	
Thailand	PIS	PM	Rhynchostylis gigantea	3	1,080	Plant unit	
Thailand	PIS	PM	Rhynchostylis sp.	5	2,420	Plant unit	

Origin	Pathway	Ctype ^a	Commodity	# of ship. ^b	Quantity	Units	Reportable Pests Intercepted ^c
Thailand	PIS	PM	Rhynchostylis sp.	8	264	Flask	
Thailand	PIS	PM	Rhynchovandant he sp.	1	20	Plant unit	
Thailand	PIS	PM	Rorippa sp.	1	75	Plant unit	
Thailand	PIS	PM	Rotala sp.	1	290	Plant unit	
Thailand	PIS	PM	Sagittaria sp.	3	260	Plant unit	
Thailand	PIS	PM	Salacca sp.	1	0.5	kg	
Thailand	PIS	PM	Sanchezia sp.	1	5	Plant unit	
Thailand	PIS	PM	Sandoricum sp.	1	0.5	kg	
Thailand	PIS	PM	Sansevieria sp.	2	6	Plant unit	
Thailand	PIS	PM	Saraca sp.	5	2,110	Plant unit	
Thailand	PIS	PM	Satakentia sp.	3	376	Plant unit	
Thailand	PIS	PM	Sauropus sp.	1	0.1	kg	
Thailand	PIS	PM	Schefflera sp.	1	0.1	kg	
Thailand	PIS	PM	Selaginella sp.	2	121	Plant unit	
Thailand	PIS	PM	Sesbania sp.	1	1	Plant unit	
Thailand	PIS	PM	Siphokentia sp.	1	0.1	kg	
Thailand	PIS	PM	Solandra sp.	1	1	Plant unit	
Thailand	PIS	PM	Solanum	1	0.35	kg	
			melongena			0	
Thailand	PIS	PM	Solanum	not	2	Plant unit	
			melongena	given			
Thailand	PIS	PM	Spathiphyllum	3	31	Plant unit	
			sp.				
Thailand	PIS	PM	Spathoglottis sp.	1	1	Flask	
Thailand	PIS	PM	Spathoglottis sp.	not	8	Plant unit	
				given			
Thailand	PIS	PM	Spondias sp.	1	0.1	kg	
Thailand	PIS	PM	Spondias sp.	not given	10	Plant unit	
Thailand	PIS	PM	Sterculia sp.	1	0.05	kg	
Thailand	PIS	PM	Streblus sp.	1	8	Plant unit	
Thailand	PIS	PM	Strobilanthes sp.	1	1	Plant unit	
Thailand	PIS	PM	Strophanthus sp.	1	1	Plant unit	
Thailand	PIS	PM	Suregada sp.	1	1	Plant unit	
Thailand	PIS	PM	Syagrus sp.	1	10.2	kg	
Thailand	PIS	PM	<i>Syagrus</i> sp.	not given	31	Plant unit	
Thailand	PIS	PM	Syngonium sp.	2	900	Plant unit	
Thailand	PIS	PM	Syzygium sp.	1	3	Plant unit	
Thailand	PIS	PM	Tabernaemonta	1	6	Plant unit	
			na sp.				
Thailand	PIS	PM	Tacca sp.	4	92	Plant unit	
Thailand	PIS	PM	Talauma – Use (=) Magnolia	not given	25	Plant unit	
Thailand	PIS	PM	Tamarindus indica	1	0.5	kg	
Thailand	PIS	PM	Tapeinochilos sp.	1	0.1	kg	1
Thailand	PIS	PM	Thalia sp.	1	4	Plant unit	

Origin	Pathway	Ctype ^a	Commodity	# of ship. ^b	Quantity	Units	Reportable Pests Intercepted ^c
Thailand	PIS	PM	Thevetia sp.	1	6	Plant unit	
Thailand	PIS	PM	<i>Tonina</i> sp.	1	25	Plant unit	
Thailand	PIS	PM	Trachycarpus sp.	1	200	Plant unit	
Thailand	PIS	PM	Tradescantia sp.	1	10	Plant unit	
Thailand	PIS	PM	Trapa sp.	1	1	kg	
Thailand	PIS	PM	Trapa sp.	not	8	Plant unit	
				given			
Thailand	PIS	PM	Trichocoronis sp.	2	60	Plant unit	
Thailand	PIS	PM	Trichomanes sp.	1	80	Plant unit	
Thailand	PIS	PM	Tristellateia sp.	1	3	Plant unit	
Thailand	PIS	PM	Vallisneria sp.	1	735	Plant unit	
Thailand	PIS	PM	Vanda sp.	31	19,067	Plant unit	
Thailand	PIS	PM	Vanda sp.	17	1,008	Flask	
Thailand	PIS	PM	Vandachostylis sp.	3	45	Plant unit	
Thailand	PIS	PM	Vanilla sp.	1	5	Plant unit	
Thailand	PIS	PM	Vascostylis sp.	1	65	Plant unit	
Thailand	PIS	PM	Veitchia sp.	3	78	Plant unit	
Thailand	PIS	PM	<i>Vesicularia</i> – Use	1	1	kg	
			Moss – Bryophyta		_		
Thailand	PIS	PM	<i>Vigna</i> sp.	1	15	kg	
Thailand	PIS	PM	<i>Wallichia</i> sp.	4	386	Plant unit	Permit cargo: species of Psyllidae (arthropod); Baggage: species of Pseudococcidae (arthropod)
Thailand	PIS	PM	Wodyetia bifurcata	2	1.33	kg	
Thailand	PIS	PM	Wrightia sp.	5	637	Plant unit	
Thailand	PIS	PM	Xanthosoma sp.	1	5	Plant unit	
Thailand	PIS	PM	Xiphidium sp.	1	5	Plant unit	
Thailand	PIS	PM	Zamia sp.	1	2	Plant unit	
Thailand	PIS	PM	Zamioculcas sp.	1	2	Plant unit	
Thailand	PIS	PM	Zamioculcas zamiifolia	1	10	Plant unit	
Thailand	PIS	PM	Zephyranthes sp.	1	1	Plant unit	
Thailand	PIS	PM	Zingiber sp.	1	0.1	kg	
Thailand	PIS	PM	Zingiber sp.	11	173	Plant unit	
Thailand	PIS	PM	Zygopetalum sp.	10	569	Flask	
Thailand	USPS	PM	Adenium sp.	1	1	kg	
Thailand	USPS	PM	Adenium sp.	not given	600	Plant unit	
Thailand	USPS	PM	Brassica sp.	1	1	kg	
Thailand	USPS	PM	Capsicum sp.	2	4	kg	1
Thailand	USPS	PM	Citrullus sp.	1	4	kg	1

Origin	Pathway	Ctype ^a	Commodity	# of ship. ^b	Quantity	Units	Reportable Pests Intercepted ^c
Thailand	USPS	PM	Cucumis melo	1	1	kg	
Thailand	USPS	PM	Garcinia mangostana	1	1	kg	
Thailand	USPS	PM	<i>Luffa</i> sp.	1	1	kg	
Thailand	USPS	PM	Solanum sp.	2	2	kg	
Tonga	Airport	CF	Alyxia sp.	84	9,543	Stems	Baggage: Adoretus sp. (arthropod), Ceroplastes rubens (arthropod), Coccus sp. (arthropod), Elsinoe alyxiae (pathogen), (arthropod), species of Orchamoplatus mammaeferus Diaspididae, species of Tortricidae
Tonga	Airport	FV	Dasheen	1	93	kg	Tortricidae
Tonga	Airport	FV	Kava	2	250	kg	
Tonga	Airport	FV	Yam	1	60	kg	
Tonga	Airport	PM	Vanilla sp.	1	208	kg	
Tonga	Maritime	FV	Yam	1	9,240	kg	
Tonga	PIS	PM	Alocasia sp.	1	13	Plant unit	
United	PIS	PM	Calochortus sp.	1	0.001	kg	
Kingdom	FIJ	FIVI	culochortus sp.	1	0.001	×в	
United Kingdom	PIS	PM	<i>Cyclamen</i> sp.	1	0.001	kg	
United Kingdom	PIS	PM	<i>Lilium</i> sp.	1	0.025	kg	
United Kingdom	PIS	PM	<i>Rhodophiala</i> sp.	1	0.001	kg	
Vanuatu	Airport	FV	Kava	3	870	kg	
Viet Nam	PIS	PM	Annona sp.	1	50	Plant unit	Baggage: species of Pseudococcidae (arthropod on A. cherimola)
Viet Nam	PIS	PM	Artocarpus heterophyllus	1	25	Plant unit	
Viet Nam	PIS	PM	Artocarpus sp.	1	50	Plant unit	
Viet Nam	PIS	РМ	Chrysophyllum sp.	1	50	Plant unit	
Viet Nam	PIS	PM	Lansium domesticum	1	50	Plant unit	

Origin	Pathway	Ctype ^a	Commodity	# of ship. ^b	Quantity	Units	Reportable Pests Intercepted ^c
Viet Nam	PIS	PM	Lansium sp.	1	40	Plant unit	_
Viet Nam	PIS	PM	Mangifera indica	1	25	Plant unit	
Viet Nam	PIS	PM	Mangifera sp.	1	49	Plant unit	
Viet Nam	PIS	PM	Nephelium Iappaceum	1	50	Plant unit	Baggage: Araecerus sp. (arthropod on Nephelium sp.), species of Pseudococcidae (arthropod)
Viet Nam	PIS	PM	<i>Psidium</i> sp.	1	53	Plant unit	Baggage: <i>Tetraleurodes</i> sp. (arthropod)
Viet Nam	PIS	PM	Sandoricum sp.	1	50	Plant unit	

1 Source: AQAS 2007

а CType: CF = cut flowers; FV = fruit or vegetable; PM = plant material

2 3 b # of ship. = total number of shipments regardless of weight or amount.

с 4 Reportable pests intercepted are pests that were intercepted on plant hosts entering Hawai'i between 2004 5 and 2006 that match plant hosts that were imported into Hawai'i during those years. Only pests reported as

6 being intercepted on permit or general cargo were affiliated with commodity imports. This is not a

7 comprehensive list of reportable pests intercepted, e.g., pests intercepted only in baggage, ship's stores,

8 quarters, or other situations are not included.

9

10

Table A25-2: Reportable Pests Intercepted on the Commodities Entering as Permit orGeneral Cargo

		Where	
Country	Commodity	Intercepted	Reportable Pest
Australia	Rhopalobaste sp.	Permit cargo	Palmicultor browni (arthropod)
	Pinus sp.	Permit cargo	species of Pseudococcidae (arthropod)
Fiji	Colocasia esculenta	Permit cargo	Paraputo leveri (arthropod), species of
			Pseudococcidae (arthropod)
		Baggage	species of Pseudococcidae (arthropod)
Malaysia	<i>Exocaria</i> sp.	Permit cargo	Conchaspis sp. (arthropod)
Thailand	Orchidaceae	Permit cargo	Cladosporium sp. (pathogen), Succinea tenella
			(mollusc), species of Lepidoptera (arthropod), species
			of Noctuidae (arthropod)
		General cargo	Fromundus pygmaeus (arthropod), Spodoptera litura
			(arthropod), Succinea tenella (mollusc)

3 Source: USDA 2007a

1 2

4 Note: The commodities were not listed in the PPQ280 database (possibly not entered into the database or listed

5 under a different host name).

Table A25-3: Fresh Fruits and Vegetables, with Accompanying Pests, from the U.S. Mainland Entered Hawai'i during the PeriodJanuary 1, 2004 to December 31, 2006

	Shipments	Shipments	Shipments	Pests not known to occur in Hawai'i that were intercepted on shipments of the
Commodity	(lbs) in 2004	(lbs) in 2005	(lbs) in 2006	commodity ^a
Apple				Air baggage: Aonidiella aurantii (arthropod); Air cargo: Schizothyrium pomi
	8,792,614	10,383,099	10,147,479	(pathogen), Venturia inaequalis (pathogen)
Apricot	75,398	88,128	59,160	Air cargo: Hemerobius sp. (arthropod)
Artichoke	275,063	409,903	356,354	Air cargo: Pamlaria cynarae (pathogen)
Asparagus				Air cargo: <i>Delia</i> sp. (arthropod), <i>Harmonia axyridis</i> (arthropod - shipment originated
	1,324,432	1,273,647	1,515,540	in Mexico, but was shipped domestically from CA)
Avocado	1,297,942	1,549,132	1,696,165	Air cargo: Avocado scab disease
Banana				Air cargo: Dysmicoccus sp. nr. bispinosus (arthropod - three interceptions made on
				shipments originating in Ecuador, but shipped domestically from CA); Unspecified
				pathway: D. texensis (arthropod - three interceptions made on shipments originating
				from Ecuador or South/Central America, but shipped domestically).
Banana: Apple	36,495	41,058	31,013	
Banana: Cavendish	13,439,028	12,440,183	14,735,130	
Banana: Specialty	107,420	101,158	113,030	
Basil				Air cargo: Liriomyza sp. (arthropod), Macrosteles sp. (arthropod), Alternaria sp.
	2,397	3,995	4,560	(pathogen)
Beans: Green	443,039	514,908	489,938	
Beans: Long	24,145	28,085	29,236	
Beans: Specialty	23,705	35,628	137,131	Air baggage: Cydia dehaisiana (arthropod)
Berries: Other	566,858	594,764	667,049	
Bittermelon	57,695	129,544	90,890	Air cargo: Alternaria sp. (pathogen - origin was Mexico)
Broccoli	4,541,738	4,783,896	4,790,831	
Broccoli: Process	130	30,319	94,624	
Burdock	75,978	87,957	73,373	
Cabbage: Chinese				Air cargo: Aceratagallia sp. (arthropod), Ceraphron sp. (arthropod), Lygus lineolaris
	1,456,083	979,193	903,781	(arthropod), Microtheca ochroloma (arthropod), Nysius raphanus (arthropod)
Cabbage: Green	3,769,169	2,838,283	2,641,604	Air cargo: Aceratagalia sp. (arthropod), Deroceras reticulatum (arthropod)
Cabbage: Kai Choi	21,052	28,021	25,011	

Commodity	Shipments (lbs) in 2004	Shipments (lbs) in 2005	Shipments (lbs) in 2006	Pests not known to occur in Hawai'i that were intercepted on shipments of the commodity ^a
Cabbage: Other				Air cargo: Aceratagallia californica (arthropod), Aceratagallia sp. (arthropod),
				Autographa californica (arthropod), Bactericera cockerelli (arthropod), Delia sp.
				(arthropod), Geocoris tristicolor (arthropod), Geocoris sp. (Arthropod), Hellula sp.
				(arthropod), Hemerobius sp. (arthropod), Lygus elisus (arthropod), Lygus lineolaris
				(arthropod), <i>Lygus</i> sp. (arthropod), <i>Macrosteles</i> sp. (arthropod), <i>Microtheca</i> orchrolama (arthropod), <i>Nysius raphanus</i> (arthropod - at least one interception was
				on a shipment originating from Mexico but shipped domestically from CA), Myzus
				ascalonicus (arthropod), Nysius sp. (arthropod), Schwenkfeldina sp. (arthropod),
				Spodoptera praefica (arthropod), Syrphus sp. (arthropod), Thaumatomyia sp.
				(arthropod); Pathway unspecified: Agrotis subteraneae (arthropod), Chrysopius sp.
	62,588	74,232	74,403	(arthropod)
Cabbage: Pak Choi	103,527	110,268	129,232	
Cabbage: Process	52,245	58,174	36,425	
Cabbage: Red	243,036	236,853	237,610	Air cargo: Aceratagallia sp. (arthropod), Syrphus sp. (arthropod)
Caimito	0	140	570	
Carrot	8,675,563	9,530,519	9,584,213	
Cauliflower	864,086	688,424	741,177	
Celery				Air cargo: Diabrotica balteata (arthropod), Hemerobius sp. (arthropod - shipment
				originated from Mexico but shipped domestically from CA), Lygus elisus (arthropod -
				shipment originated from Mexico but shipped domestically from CA), Nysius
	4,305,277	4,182,800	4,636,244	raphanus (arthropod), Nysius sp. (arthropod); Ship cargo: Delia sp. (arthropod)
Cherimoya	10,587	3,497	32,427	
Cherry	1,011,305	1,162,220	1,621,675	
Chestnut	48,228	72,141	47,050	
Citrus: Other				Air cargo: Aonidiella aurantii (arthropod), Marmara gulosa (arthropod); Ship cargo:
	63,374	65,681	44,278	Marmara gulosa (arthropod)
Corn: Sweet				Air cargo: Puccinia polygoni (pathogen); Air baggage: Melanaphis sorghi (arthropod);
	1,208,968	1,015,046	615,948	Pathway unspecified: Rhopalosiphum padi (arthropod - Mexico origin)
Cucumber	521,340	890,103	663,745	
Cucumber: English	142,690	143,426	146,922	
Cucumber:				
Japanese	27,444	22,663	20,707	
Daikon: General				Air cargo: Fusarium sp. (pathogen)
Daikon: Chinese	2,750	1,500	870	
Daikon: Japanese	600	30	300	

Commodity	Shipments (lbs) in 2004	Shipments (lbs) in 2005	Shipments (lbs) in 2006	Pests not known to occur in Hawai'i that were intercepted on shipments of the commodity ^a
Daikon: Korean	0	849,923	4,639	
Daikon: Process	0	16,525	0	
Dasheen	71,672	52,915	83,755	
Durian	6,000	0	0	
Eggplant: General				Air cargo: Lygus elisius (arthropod)
Eggplant: Long	314,163	568,246	500,894	
Eggplant: Round	225,932	240,185	174,883	
Endive/Escarole	147,182	178,317	159,623	Air cargo: Aceratagallia sp. (arthropod), Delia radicum (arthropod), Lygus hesperus (arthropod), Lygus linedaris (arthropod), Macrosteles sp. (arthropod), Microtheca ochroloma (arthropod), Nysius raphanus (arthropod), Nysius sp. (arthropod); Ship cargo: Geocoris sp. (arthropod), Macrosteles sp. (arthropod), Nysius raphanus (arthropod), Nysius sp. (arthropod); Pathway unspecified: Hemerobius sp. (arthropod)
Fruit: Other	163,323	147,340	77,064	
Fruit: Tropical	134,908	131,895	130,336	
Garlic	1,004,340	1,262,456	1,416,686	
Ginger root	278,049	109,051	49,133	
Grape	6,925,406	8,108,539	7,808,816	Air cargo: Planococcus ficus (arthropod)
Grapefruit	1,382,696	1,184,107	1,236,088	Air cargo: <i>Marmara gulosa</i> (arthropod); Ship cargo: <i>Aonidiella aurantii</i> (arthropod); Air baggage: <i>Aonidiella aurantii</i> (arthropod)
Greens: Oriental	201,051	138,154	168,729	
Greens: Other	308,046	389,958	393,366	Air cargo: Autographa californica (arthropod), Acrosternum hilare (arthropod), Bactericera cockerelli (arthropod), Cameraria gaultheriella (arthropod), Delia sp. (arthropod), Lygus lineolaris (arthropod), Myzus ascalonicus (arthropod), Nysius raphanus (arthropod), Nysius sp. (arthropod), Syrphus sp. (arthropod); Ship cargo: Bactericera cockerelli (arthropod), Nysius raphanus (arthropod); Federal Express: Cameraria gaultheriella; Pathway unspecified: Autographa californica (arthropod)
Guava: Process	130	0	100	
Herbs and Spices	65,076	79,101	81,299	Air cargo: Aphis menthaeradicis (arthropod), Erisiphe sp. (pathogen), Limax marginatus (mollusc), Oidium sp. (pathogen), Orthosia hibisci (arthropod), Peronospora Iamii (pathogen), Puccinia sp. (pathogen), Succinea sp. (mollusc)
Kiwi	366,239	463,156	619,042	
Leek	119,864	158,660	176,493	Air cargo: <i>Empoasca</i> sp. (arthropod)

Commodity	Shipments (lbs) in 2004	Shipments (lbs) in 2005	Shipments (Ibs) in 2006	Pests not known to occur in Hawai'i that were intercepted on shipments of the commodity ^a
Lemon				Air cargo: Aonidiella aurantii (arthropod); Air baggage: Aonidiella aurantii
				(arthropod), Marmara gulosa (arthropod); Ship cargo: Aonidiella aurantii
	2,930,645	3,122,685	3,063,077	(arthropod); Pathway unspecified: <i>Lygus</i> sp. (arthropod)
Lettuce: Head	7,299,718	6,431,618	6,526,409	
Lettuce: Manoa	0	120	0	
Lettuce: Other				Air cargo: Acalymna vittatus (arthropod), Aceratagallia californica (arthropod), Aceratagallia sp. (arthropod), Acyrthosiphon lactucae (arthropod), Acyrthosiphon euphorbiae (arthropod), Aeolothrips sp. (arthropod), Aphis sp. (arthropod), Autographa californica (arthropod), Bactericera cockerelli (arthropod), Berytinus sp. (arthropod), Centorhynchus sp. (arthropod), Ceroxys latusculus (arthropod), Chlorochroa sayi (arthropod), Chrysopa sp. (arthropod), Delia sp. (arthropod), Deltocephalinus sp. (arthropod), Empoasca sp. (arthropod), Erythroneura sp. (arthropod), Evania sp. (arthropod), Frankliniella aztecus (arthropod), Geocoris tristicolor (arthropod), Geocoris sp. (arthropod), Hemerobius sp. (arthropod), Lestremia sp. (arthropod), Lordithon sp. (arthropod), Lygus elisus (arthropod), Lygus hesperas (arthropod), Lygus lineolaris (arthropod), Macrosiphum sp. (arthropod), Macrosteles sp. (arthropod), Microdochium panattonianum (pathogen),
Lettuce: Processed	178,761 6,046,469	145,171 5,673,346	152,590 6,633,087	Misumenops sp. (arthropod), Nabis sp. (arthropod), Notoxus sp. (arthropod)
Lettuce: Red/Green	2,261,322	2,076,540	2,420,695	
Lettuce: Specialty	638,825	557,108	548,530	
Lime	957,652	1,101,241	1,137,461	Air cargo: <i>Aonidiella aurantii</i> (arthropod), <i>Marmara gulosa</i> (arthropod - shipment originated from Mexico but shipped domestically from CA); Pathway unspecified: <i>Nysius raphanus</i> (arthropod - shipment originated from Mexico but shipped domestically from CA)
Longan	8,755	732	0	
Lotus root	48,449	53,230	64,133	
Luau leaf	0	0	869	
Lychee	89,788	23,326	95,680	
Mandarin	287,036	600,645	389,938	
Mango	994,361	1,445,970	1,469,309	Air cargo: Aonidiella aurantii (arthropod), Aulacaspis tubercularis (arthropod), Greenidea mangiferae (arthropod), Pseudocaecilius sp. (arthropod); Ship cargo: Aonidiella aurantii (arthropod); Pathway unspecified: Phoma sp. (pathogen)
Melon: Cantaloupe	4,985,144	6,181,700	6,215,944	
Melon: Honeydew	2,096,839	1,937,565	2,855,238	

	Shipments	Shipments	Shipments	Pests not known to occur in Hawai'i that were intercepted on shipments of the
Commodity	(lbs) in 2004	(lbs) in 2005	(lbs) in 2006	commodity ^a
Melon: Other	217,454	240,677	288,213	
Melon: Seedless				
Watermelon	1,532,397	1,800,206	2,405,572	
Melon:				
Watermelon	492,751	991,806	1,162,053	
Mushroom	0	2,398	3,217	
Mushroom: Button	2,533,675	2,719,336	2,340,266	
Mushroom: Special	414,608	444,685	423,881	
Nectarine	1,956,454	1,698,358	1,658,572	
Ong Choi	11,265	60	80	
Onion				Pathway unspecified: Nysius raphanus (arthropod)
Onion: Dry	13,133,405	16,156,408	15,378,400	
Onion: Green	320,493	204,969	264,866	Air cargo: Lestremia sp. (arthropod), Lygaeus kalmii (arthropod)
Onion: Specialty	106,857	101,815	126,195	
Orange				Air cargo: Aonidiella aurantii (arthropod), Chrysomphalus sp. (arthropod), Marmara
				gulosa (arthropod); Ship cargo: Aonidiella aurantii (arthropod), Marmara gulosa
	11,695,682	13,442,511	12,550,205	(arthropod); Pathway unspecified: Liriomyza sp. (arthropod)
Рарауа	3,394	11,406	5,602	Air cargo: Papaya ring spot virus (pathogen - shipment originated from Mexico)
Papaya: Processed	0	120	0	
Parsley				Air cargo: Aceratagallia sp. (arthropod), Aelothrips sp. (arthropod), Alternaria
				petroselini (pathogen), Alternaria radicina (pathogen), Delia sp. (arthropod),
				Chlorochroa ligata (arthropod), Dyaphis apiifolia (arthropod), Hemerobius sp.
				(arthropod), Hyadaphis foeniculi (arthropod), Macrosteles sp. (arthropod), Melagromyza sp. (arthropod), Microtheca ochroloma (arthropod), Nysius raphanus
				(arthropod), Puccinia nitida (pathogen), Syrphus sp. (arthropod)
Parsley: American	99,839	105,390	119,279	Air cargo: <i>Macrosteles</i> sp. (arthropod), <i>Zelus</i> sp. (arthropod)
Parsley: Chinese	59,330	68,375	103,488	
Passion fruit:	33,330	00,373	100,400	
Processed	123	0	40	
Pea: General	125	0		Air cargo: <i>Mayetiola</i> sp. (arthropod), <i>Nysius raphanus</i> (arthropod)
Pea: Chinese	214,084	216,481	210,460	
Pea: Sugar Snap	87,603	89,526	73,022	Air cargo: <i>Liriomyza</i> sp.
Peach	1,827,057	1,686,005	2,063,540	
Peanut	86,725	127,350	2,065,540	
reanut	00,725	127,550	110,530	1

Commodity	Shipments (lbs) in 2004	Shipments (lbs) in 2005	Shipments (lbs) in 2006	Pests not known to occur in Hawai'i that were intercepted on shipments of the commodity ^a
Pear	2,915,837	2,129,155	2,503,812	
Pepper: General				Air cargo: Alternaria sp. (pathogen), Aulacorthum magnoliae (arthropod), Bactericera cockerelli (arthropod), Chiposia sp. (arthropod), Geocoris tristicolor (arthropod), Hemerobius sp. (arthropod), Hyperaspis sp. (arthropod), Liriomyza sp. (arthropod - some shipments originated from Mexico but were shipped domestically through CA), Lygus sp. (arthropod), Macrosletes sp., Microtheca ochroloma (arthropod), Nysius sp. (arthropod), Orius sp. (arthropod), Rhizoecus sp. (arthropod), Theridia murarium (arthropod); Pathway unspecified: Syrphus sp.
Pepper: Hot	263,828	317,462	309,365	
Pepper: Sweet	1,747,046	2,091,414	2,353,883	
Persimmon	912,205	945,292	907,279	
Pineapple	160	0	380	
Plum	1,114,106	1,211,558	1,101,644	
Potato: Chipper	12,349,486	13,750,828	13,168,455	
Potato: Seed	0	0	300	
Potato: Table	17,956,886	20,308,283	20,811,710	
Pumpkin	592,457	256,650	142,973	
Radish	10,378	9,315	5,274	
Rambutan	250	0	0	
Romaine	7,106,544	7,922,485	7,792,587	See lettuce above
Roots: Other	215,542	289,556	328,136	
Soybean	564	2,001	4,301	
Spinach				Air cargo: Aceratagallia sp. (arthropod), Alternaria sp. (pathogen), Cladosporium macrocarpum (pathogen), Empoasca sp. (arthropod), Geocoris sp. (arthropod), Lygus sp. (arthropod), Nysius raphanus (arthropod)
Spinach: American	1,620,028	1,628,187	1,168,269	
Spinach: Chinese	1,640	60	400	
Sprouts	10,520	4,351	6,581	
Squash				Air cargo: Acalymma vittatum (arthropod)
Squash: Hechima	10,485	33,515	39,453	
Squash: Hyotan	42,056	96,255	44,745	
Squash: Italian	896,255	991,640	1,339,726	
Squash: Kabocha	265,916	368,056	308,038	
Squash: Other	837,945	908,791	946,499	

Courses a ditu	Shipments	Shipments	Shipments	Pests not known to occur in Hawai'i that were intercepted on shipments of the
Commodity	(lbs) in 2004	(lbs) in 2005	(lbs) in 2006	commodity ^a
Squash: Togan	180	2,918	35,090	
Starfruit	12,566	17,841	25,167	
Strawberry	2,573,679	3,617,952	3,523,209	Air cargo: Acyrthosiphon lactucae (arthropod), Acyrthosiphon rogersii (arthropod), Aphis ruborum (arthropod), Chaetosiphon fragaefolii (arthropod), Chaetosiphon jacobi (arthropod), Chaetosiphon minor (arthropod), Chaetosiphon thomasi (arthropod), Chaetosiphon sp. (arthropod), Myzus ascalonicus (arthropod), Nysius raphanus (arthropod), Nysius sp. (arthropod), Syrphus sp. (arthropod)
Sweet potato	, ,	, ,	, ,	Air cargo: Ferrisia sp. (arthropod), Nysius raphanus (arthropod), Pseudococcus sp.
·	1,064,294	1,052,929	1,200,585	(arthropod)
Tangelo	93,083	73,166	85,182	
Tangerine				Air cargo: <i>Aonidiella aurantii</i> (arthropod), <i>Marmara gulosa</i> (arthropod); Air baggage:
-	843,470	1,175,719	1,763,891	Aonidiella aurantii (arthropod)
Taro	823,921	554,745	476,272	
Taro: Chipper	160,696	137,061	466,929	
Taro: Process	360	585	44,788	
Tomato	2,957,402	4,894,736	4,267,350	Air cargo: Nysius raphanus (arthropod)
Tomato: Other	479,869	512,402	525,118	
Tomato: Plum	345,340	749,937	701,116	
Unavailable	0	850	7,445	
Unspecified	21,490,025	18,904,928	24,042,505	
Vegetables: Other	196,925	469,366	473,660	Air cargo: Nysius raphanus (arthropod)
Vegetables:				
Processed	270,423	308,570	174,904	
Watercress	33,060	30,319	43,896	Air cargo: Aleratagallia sp. (arthropod), Delia sp. (arthropod), Empoasca sp. (arthropod), Euschistus tristigmus (arthropod), Lygus sp. (arthropod), Macrosteles sp. (arthropod), Microtheca ochroloma (arthropod), Microtheca sp. (arthropod), Myzus ascalonicus (arthropod), Myzus sp. (arthropod), Nysius raphanus (arthropod), Nysius sp. (arthropod), Physella herterostropha (arthropod), Physella sp. (arthropod), Succinea sp. (mollusc), Syrphus sp. (arthropod)
Yam bean root	63,760	64,595	84,808	

Sources for produce shipments and intercepted pests: Vierra 2007 and HDOA 2007c, respectively. Data for exact origins of the commodites are not available.

^a Limited verification of pest status in Hawai'i was conducted using online databases, such as the Bishop Museum's Hawai'i Biological Survey Databases and the Crop Protection Compendium (CABI 2006), and scientific literature.

Table A25-4:Reportable Pests Intercepted for Hawai'i in Aircraft Cargo Holds and Cabins
between January 1, 1990 and June 16, 2007

Reportable Pest ^a	Number Intercepted
Acrididae, species of	6
Acroleucus vicinalis (Lygaeidae)	1
Acrolophidae, species of	1
Adoretus sinicus (Scarabaeidae)	1
Aeolus nigromaculatus (Elateridae)	1
Agrius sp. (Sphingidae)	1
Agromyzidae, species of	1
Agrotis sp. (Noctuidae)	1
Aleyrodidae, species of	1
Allonemobius sp. (Gryllidae)	1
Altica sp. (Chrysomelidae)	1
Alticinae, species of (Chrysomelidae)	2
Amphimallon solstitialis	
(Scarabaeidae)	1
Amphimallon sp. (Scarabaeidae)	1
Anastrepha sp. (Tephritidae)	2
Anaxipha sp. (Gryllidae)	6
Ancognatha scarabaeoides	
(Scarabaeidae)	6
Ancognatha sp. (Scarabaeidae)	49
Ancognatha ustulata (Scarabaeidae)	9
Anomala sp. (Scarabaeidae)	21
Aphididae, species of	2
Apioninae, species of (Curculionidae)	3
Archophileurus sp. (Scarabaeidae)	1
Arcte coerula (Noctuidae)	1
Arctiidae, species of	15
Athlia rustica (Scarabaeidae)	1
Atractomorpha sp.	
(Pyrgomorphidae)	1
Atta sexdens (Formicidae)	3
Atta sp. (Formicidae)	6
Aulacaspis tubercularis (Diaspididae)	1
Aulacophora indica (Chrysomelidae)	1
Aulacophora nigripennis	
(Chrysomelidae)	1
Banasa sp. (Pentatomidae)	1
Barybas sp. (Scarabaeidae)	1
Berecynthus hastator	
(Pentatomidae)	1
Blapstinus sp. (Tenebrionidae)	7
Blissus sp. (Blissidae)	1

	Number
Reportable Pest ^a	Intercepted
Blitopertha sp. (Scarabaeidae)	1
Bostrichidae, species of	3
Calligrapha sp. (Chrysomelidae)	1
Callopistria sp. (Noctuidae)	1
Cassidinae, species of	
(Chrysomelidae)	1
Caulopsis microprora (Tettigoniidae)	1
Caulopsis sp. (Tettigoniidae)	1
Cerambycidae, species of	4
Ceraspis centralis (Scarabaeidae)	1
Ceratitis capitata (Tephritidae)	1
Cercopidae, species of	1
Chlorotettix sp. (Cicadellidae)	3
Chrysomelidae, species of	6
Cicadellidae, species of	14
Cicadidae, species of	2
Cixiidae, species of	3
Cleogonus sp. (Curculionidae)	1
Colaspis sp. (Chrysomelidae)	9
Conocephalus saltator	
(Tettigoniidae)	1
Conocephalus sp. (Tettigoniidae)	11
Conoderus pictus (Elateridae)	2
Conoderus sp. (Elateridae)	3
Conotrachelus sp. (Curculionidae)	3
Cornu aspersum (Helicidae)	1
Crambidae, species of	3
Crambinae, species of (Crambidae)	1
Ctenuchidae, species of	3
Curculionidae, species of	12
Cyclocephala mafaffa (Scarabaeidae)	1
Cyclocephala sp. (Scarabaeidae)	28
Cydnidae, species of	14
Dallasiellus bacchinus (Cydnidae)	6
Delphacidae, species of	6
Deltocephalinae, species of	
(Cicadellidae)	1
Dichromorpha sp. (Acrididae)	1
Diplotaxis sp. (Scarabaeidae)	8
Draeculacephala clypeata	
(Cicadellidae)	1
Dynastinae, species of	16

Reportable Pest ^a	Number Intercepted
(Scarabaeidae)	
Dyscinetus sp. (Scarabaeidae)	1
Earias insulana (Noctuidae)	1
Ecpantheria sp. (Arctiidae)	1
Elateridae, species of	6
Endotricha sp. (Pyralidae)	1
Eneopterinae, species of (Gryllidae)	1
<i>Epitragus</i> sp. (Tenebrionidae)	3
Epitrix sp. (Chrysomelidae)	1
Erinnyis sp. (Sphingidae)	1
Euconocephalus sp. (Tettigoniidae)	2
Euetheola sp. (Scarabaeidae)	4
Eulepidotis guttata (Noctuidae)	3
Eumolpinae, species of	
(Chrysomelidae)	2
Euphoria sp. (Scarabaeidae)	4
Eurychilella sp. (Miridae)	1
Euschistus sp. (Pentatomidae)	2
Exitianus sp. (Cicadellidae)	1
Exophthalmus sp. (Curculionidae)	1
Flatidae, species of	1
Formicidae, species of	1
Galerucinae, species of	
(Chrysomelidae)	4
Gelechiidae, species of	16
Geniates sp. (Scarabaeidae)	3
Geometridae, species of	7
Gonodonta sp. (Noctuidae)	3
Gryllidae, species of	4
Gryllinae, species of (Gryllidae)	1
Gryllodes sp. (Gryllidae)	1
Gryllotalpa sp. (Gryllotalpidae)	2
Gryllus capitatus (Gryllidae)	1
Gryllus sp. (Gryllidae)	85
Herminiinae, species of (Noctuidae)	1
Herpetogramma sp. (Crambidae)	1
Horistonotus sp. (Elateridae)	1
Lagriinae, species of (Tenebrionidae)	1
Lepidoptera, species of	9
Leucania inconspicua (Noctuidae)	1
Leucothyreus sp. (Scarabaeidae)	2
Ligyrus sp. (Scarabaeidae)	9
Limacodidae, species of	1
Liogenys macropelma (Scarabaeidae)	2
Liogenys quadridens (Scarabaeidae)	1
Liogenys sp. (Scarabaeidae)	6
Lycaenidae, species of	1

Reportable Pest ^a	Number
Lygaeidae, species of	Intercepted 9
Macropygium sp. (Pentatomidae)	9 1
Malacorhinus irregularis	1
(Chrysomelidae)	1
Maladera sp. (Scarabaeidae)	1
Manopus sp. (Scarabaeidae)	3
Melanaethus spinolai (Cydnidae)	2
Melipotis sp. (Noctuidae)	3
	1
Meloidae, species of	1
Melolontha sp. (Scarabaeidae)	L
Melolonthinae, species of (Scarabaeidae)	13
Membracidae, species of	2
Membracidae, species of Messor sp. (Formicidae)	1
Metaleptea brevicornis (Acrididae)	1
Metamasius hemipterus	
(Dryophthoridae)	2
Miogryllus convolutus (Gryllidae)	1
Miridae, species of	11
Myrmicinae, species of (Formicidae)	6
Neochetina eichhorniae (Erirhinidae)	1
· · · · · ·	I
Neoconocephalus punctipes (Tettigoniidae)	3
Neoconocephalus sp. (Tettigoniidae)	28
Noctuidae, species of	236
Nymphalidae, species of	1
Nysius sp. (Lygaeidae)	5
Oecophoridae, species of	1
	I
Olethreutinae, species of (Tortricidae)	1
Oncometopia sp. (Cicadellidae)	1
Orphulella punctata (Acrididae)	1
	1
Orthoptera, species of Palpita sp. (Crambidae)	1
Paragonatas divergens	1
(Rhyparochromidae)	1
Pareuchaetes insulata (Arctiidae)	1
Parlatoria ziziphi (Diaspididae)	2
Pentatomidae, species of	9
Phaneroptera furcifera	2
(Tettigoniidae)	1
Pheidole sp. (Formicidae)	1
Phelypera distigma (Curculionidae)	1
Phyllobius sp. (Curculionidae)	1
Phyllophaga sp. (Scarabaeidae)	105
Physonota attenuata	103
(Chrysomelidae)	1
(e ; comendae;	±

Reportable Pest ^a	Number Intercepted
Physonota sp. (Chrysomelidae)	1
Pintalia sp. (Cixiidae)	2
Plautia stali (Pentatomidae)	1
Plectris sp. (Scarabaeidae)	14
	14
Plusiinae, species of (Noctuidae)	1
Pococera sp. (Pyralidae)	1
Prepops latipennis (Miridae)	
Prosapia sp. (Cercopidae)	1
Protaetia orientalis (Scarabaeidae)	1
Psylla sp. (Psyllidae)	1
Pteronemobius sp. (Gryllidae)	1
Pycnoderes sp. (Miridae)	1
Pyralidae, species of	83
Pyraustinae, species of (Crambidae)	1
<i>Pyrgocorypha</i> sp. (Tettigoniidae)	1
Pyrrhocoridae, species of	2
Rhabdopterus sp. (Chrysomelidae)	1
Rhopalidae, species of	2
Rhynchophorinae, species of	
(Curculionidae)	2
Rhyparochromidae, species of	5
Rutelinae, species of (Scarabaeidae)	3
Samea ecclesialis (Crambidae)	1
Saturniidae, species of	1
Scarabaeidae, species of	6
Solenopsis sp. (Formicidae)	1
Sphingidae, species of	29
Sphingonotus sp. (Acrididae)	1
Spodoptera cosmioides (Noctuidae)	1
Spodoptera sp. (Noctuidae)	3
Stenacris vitreipennis (Acrididae)	1
Strategus sp. (Scarabaeidae)	1
Systena s-littera (Chrysomelidae)	1
Tenebrionidae, species of	2
Tetrigidae, species of	1
Tettigoniidae, species of	6
Texananus sp. (Cicadellidae)	1
Tineidae, species of	4
Tomarus sp. (Scarabaeidae)	15
Trachea atriplicis (Noctuidae)	1
Typhlocybinae, species of	
(Cicadellidae)	1
Typophorus sp. (Chrysomelidae)	1
Grand Total	1,205

Source: USDA 2007a

^a Records exclude pest interceptions made on military aircraft and those for which discrepancies in the data are suspected (i.e., in cases in which it is questionable that the pest was actually intercepted in an aircraft cargo hold or cabin).